# COVID-19: summary of cases and monitoring

Data through Oct 29, 2020 verified as of Oct 30, 2020 at 09:25 AM

Data in this report are provisional and subject to change.

_		
Cases: p	eople with positive PCR or antigen test res	sult
Total cas	ses	800,21
Flor	ida residents	789,71
Non	-Florida residents	10,50
Гуре of t	esting	
Flor	ida residents	789,71
	Positive by BPHL/CDC	29,22
	Positive by commercial/hospital lab	760,49
	PCR positive	755,74
	Antigen positive	33,96
Non	-Florida residents	10,50
	Positive by BPHL/CDC	30
	Positive by commercial/hospital lab	10,19
	PCR positive	9,50
	Antigen positive	99
Characte	eristics	
Flor	ida residents hospitalized	49,18
Flor	ida resident deaths	16,72
Non	-Florida resident deaths	20
	italized counts include anyone who was hospitalized illness. It does not reflect the number of people curre	
avail	information on deaths identified through death certif able on the National Center for Health Statistics webs .cdc.gov/nchs/nvss/vsrr/COVID19/index.htm.	

Cases: people with positive PCR or antigen test result	
Risk factors for Florida residents	
Traveled	7,123
Contact with a known case	299,349
Traveled and contact with a known case	7,874
Neither	475,368
No travel and no contact	105,717
Travel is unknown	254,921
Contact is unknown	206,267
Contact is pending	142,456
Travel can be unknown and contact can be unknown or po the same case, these numbers will sum to more than the	-

#### **COVID-19: summary of laboratory testing**

Data through Oct 29, 2020 verified as of Oct 30, 2020 at 09:25 AM

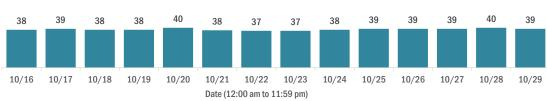
Data in this report are provisional and subject to change.

#### Cases in Florida residents per day for the past 2 weeks

Number of cases per day



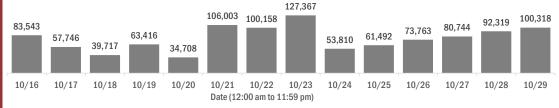
#### Median age of cases by day



#### Laboratory testing for Florida residents over the past 2 weeks

#### Number of Florida residents tested per day

These counts include the number of people for whom the Department received PCR or antigen laboratory results by day. People tested on multiple days will be included for each day a new result was received. A person is only counted once for each day they are tested, regardless of whether multiple specimens are tested or multiple results are received.



#### Number and percent of Florida residents with positive test results

#### The percent of positive results ranged from 4.64% to 8.01% over the past 2 weeks and was 7.22% yesterday.

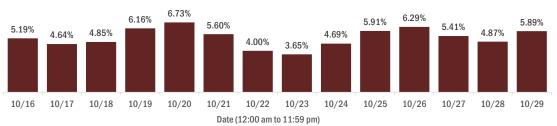
These counts include the number of people for whom the Department received PCR or antigen laboratory results by day. People tested on multiple days will be included for each day a new result was received. A person is only counted once for each day they are tested, regardless of whether multiple specimens are tested or multiple results are received. If a person has a positive specimen and a negative specimen in the same day, only the positive result is counted.



#### Percent positivity for new cases in Florida residents

#### The percent of positive results ranged from 3.65% to 6.73% over the past 2 weeks and was 5.89% yesterday.

This percent is the number of people who test PCR- or antigen-positive for the first time divided by all the people tested that day, excluding people who have previously tested positive.



Data through Oct 29, 2020 verified as of Oct 30, 2020 at 09:25 AM

Data in this report are provisional and subject to change.

Age group	Cases		Hospitaliza	ations	Deaths	
0-4 years	13,324	2%	320	1%	0	0%
5-14 years	35,031	4%	299	1%	5	0%
15-24 years	128,700	16%	1,307	3%	31	0%
25-34 years	143,838	18%	2,734	6%	97	1%
35-44 years	125,251	16%	4,135	8%	285	2%
45-54 years	123,460	16%	6,116	12%	678	4%
55-64 years	102,515	13%	8,632	18%	1,843	11%
65-74 years	61,411	8%	9,799	20%	3,571	21%
75-84 years	35,218	4%	9,207	19%	4,857	29%
85+ years	19,957	3%	6,628	13%	5,352	32%
Unknown	1,009	0%	8	0%	1	0%
Total	789,714		49,185		16,720	

Gender	Cases	
Female	406,249	51%
Male	379,516	48%
Unknown	3,949	1%
Total	789,714	

Ethnicity	Cases		Hospitaliza	ations	Deaths	
Hispanic	231,957	29%	13,961	28%	4,277	26%
Non-Hispanic	346,607	44%	32,492	66%	11,202	67%
Unknown	211,150	27%	2,732	6%	1,241	7%
Total	789,714		49,185		16,720	

Race and ethnicity	Cases		Hospitaliza	ations	Deaths	
White	375,989	48%	30,109	61%	11,683	70%
Hispanic	152,972	19%	9,763	20%	3,387	20%
Non-Hispanic	198,171	25%	19,334	39%	7,714	46%
Unknown	24,846	3%	1,012	2%	582	3%
Black	119,062	15%	11,374	23%	3,144	19%
Hispanic	5,701	1%	481	1%	127	1%
Non-Hispanic	103,732	13%	10,580	22%	2,893	17%
Unknown	9,629	1%	313	1%	124	1%
Other race	108,398	14%	6,101	12%	1,315	8%
Hispanic	55,080	7%	3,370	7%	640	4%
Non-Hispanic	37,017	5%	2,432	5%	552	3%
Unknown	16,301	2%	299	1%	123	1%
Unknown race	186,265	24%	1,601	3%	578	3%
Hispanic	18,204	2%	347	1%	123	1%
Non-Hispanic	7,687	1%	146	0%	43	0%
Unknown	160,374	20%	1,108	2%	412	2%
Total	789,714		49,185		16,720	

Hospitalization counts include anyone who was hospitalized at some point during their illness. It does not reflect the number of people currently hospitalized. Other race includes any person with a race of American Indian/Alaskan native, Asian, native Hawaiian/Pacific Islander, or other.

# **COVID-19:** deaths in Florida residents and staff of long-term care facilities

Data through Oct 29, 2020 verified as of Oct 30, 2020 at 09:25 AM

Data in this report are provisional and subject to change.

For current cases in residents or staff of long-term care facilities, please visit: https://floridahealthcovid19.gov/

County	Deaths		County	Deaths		County	Deaths	
Dade	846	13%	Osceola	73	1%	Washington	12	09
Palm Beach	721	11%	Charlotte	71	1%	Gadsden	11	09
Pinellas	574	9%	Indian River	64	1%	Gilchrist	11	09
Broward	443	7%	Okaloosa	64	1%	Baker	8	09
Hillsborough	375	6%	Clay	62	1%	Lafayette	8	0%
Polk	325	5%	Jackson	60	1%	Calhoun	6	0%
Lee	258	4%	Citrus	58	1%	Jefferson	6	0%
Brevard	224	3%	Suwannee	52	1%	Flagler	3	0%
Duval	221	3%	Highlands	40	1%	Holmes	3	0%
Sarasota	201	3%	St. Johns	40	1%	Monroe	3	0%
Orange	191	3%	Leon	39	1%	Taylor	3	0%
St. Lucie	167	2%	Bay	35	1%	Bradford	2	0%
Volusia	166	2%	Alachua	33	0%	Hardee	2	0%
Marion	157	2%	Sumter	27	0%	Levy	2	0%
Seminole	157	2%	Columbia	24	0%	Desoto	1	0%
Manatee	141	2%	Nassau	24	0%	Dixie	1	0%
Escambia	126	2%	Santa Rosa	20	0%	Gulf	1	0%
Collier	114	2%	Hendry	19	0%	Liberty	1	0%
Pasco	108	2%	Putnam	18	0%	Total	6,748	
Martin	102	2%	Madison	16	0%			
Lake	98	1%	Okeechobee	15	0%			
Hernando	81	1%	Walton	14	0%			

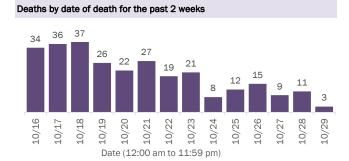
**Note:** cases are summarized by the county of usual residence. Residents and staff may be cases associated with facilities that are n ot in their county of usual residence, resulting in cases being included below for counties that do not have facilities with known cases.

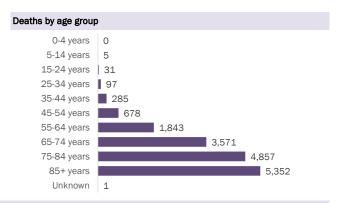
#### COVID-19: cases in Florida residents who have died

Data through Oct 29, 2020 verified as of Oct 30, 2020 at 09:25 AM

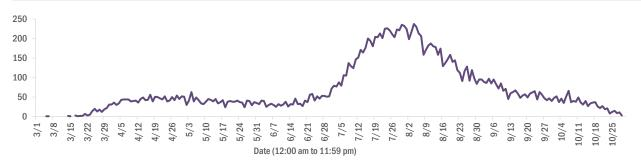
Data in this report are provisional and subject to change.

Demographics for all identified COVID-19 deaths: 16,720





#### Deaths by date of death since March 2020



Age group	Deaths	Cases	Case fatality rate	Mortality rate per 100,000 population
0-4 years	0	13,324	0.0%	0.0
5-14 years	5	35,031	0.0%	0.2
15-24 years	31	128,700	0.0%	1.2
25-34 years	97	143,838	0.1%	3.4
35-44 years	285	125,251	0.2%	10.9
45-54 years	678	123,460	0.5%	24.3
55-64 years	1,843	102,515	1.8%	63.7
65-74 years	3,571	61,411	5.8%	147.2
75-84 years	4,857	35,218	13.8%	345.9
85+ years	5,352	19,957	26.8%	926.7
Unknown	1	1,009	0.1%	
Total	16,720	789,714	2.1%	77.4

Race	Deaths	Cases	Case fatality rate	Mortality rate per 100,000 population
White	11,683	375,989	3.1%	70.0
Black	3,144	119,062	2.6%	86.0
Other	1,315	108,398	1.2%	105.7
Unknown	578	186,265	0.3%	
Total	16,720	789,714	2.1%	77.4

Gender	Deaths	Cases	Case fatality rate	Mortality rate per 100,000 population
Male	9,238	379,516	2.4%	87.5
Female	7,482	406,249	1.8%	67.8
Unknown	0	3,949	0.0%	
Total	16,720	789,714	2.1%	77.4

Ethnicity	Deaths	Cases	Case fatality rate	Mortality rate per 100,000 population
Hispanic	4,277	231,957	1.8%	75.3
Non-Hispanic	11,202	346,607	3.2%	70.4
Unknown	1,241	211,150	0.6%	
Total	16,720	789,714	2.1%	77.4

## COVID-19: characteristics of 800,216 cases

Data through Oct 29, 2020 verified as of Oct 30, 2020 at 09:25 AM

Data in this report are provisional and subject to change.

Tables below include cases in Florida residents and non-Florida residents.

All 67 Florida counties have cases:

County	FL resident ca		Non-FL resident cases	Total cases	FL resident deaths	FL death rate
Dade	184,112	23%	1,440	185,552	3,643	2.0%
Broward	85,298	11%	793	86,091	1,522	1.8%
Palm Beach	51,686	7%	498	52,184	1,586	3.1%
Hillsborough	47,877	6%	271	48,148	820	1.7%
Orange	45,752	6%	672	46,424	559	1.2%
Duval	34,739	4%	432	35,171	516	1.5%
Pinellas	25,729	3%	192	25,921	821	3.2%
Lee	23,154	3%	363	23,517	515	2.2%
Polk	22,977	3%	111	23,088	620	2.7%
Collier	14,358	2%	184	14,542	256	1.8%
Osceola	14,151	2%	101	14,252	204	1.4%
Escambia	12,213	2%	1,371	13,584	271	2.2%
Manatee	13,256	2%	147	13,403	330	2.5%
Volusia	12,771	2%	105	12,876	318	2.5%
Leon	12,016	2%	355	12,371	116	1.0%
Brevard	11,581	1%	56	11,637	375	3.2%
Pasco	10,835 l	1%	88	10,923	244	2.3%
Marion	10,878	1%	24	10,902	347	3.2%
Alachua	10,442	1%	91	10,533	75	0.7%
Seminole	10,316	1%	41	10,357	241	2.3%
Sarasota	9,597	1%	109	9,706	344	3.6%
St. Lucie	9,063	1%	36	9,099	335	3.7%
Lake	8,603	1%	59	8,662	228	2.7%
Bay	6,648	1%	210	6,858	134	2.0%
St. Johns	6,443	1%	121	6,564	82	1.3%
Okaloosa	6,412	1%	61	6,473	130	2.0%
Clay	6,123	1%	16	6,139	127	2.1%
Santa Rosa	5,900	1%	68	5,968	88	1.5%
Martin	5,351	1%	40	5,391	165	3.1%
Columbia	4,267	1%	14	4,281	80	1.9%
Indian River	3,849	0%	33	3,882	125	3.2%
Hernando	3,732	0%	25	3,757	173	4.6%
Charlotte	3,672	0%	17	3,689	157	4.3%
Citrus	3,246	0%	14	3,260	135	4.2%
Jackson	3,105	0%	38	3,143	84	2.7%

			Non-FL		FL	FL
County	FL resident ca	ases	resident	Total cases	resident	death
			cases		deaths	rate
Gadsden	3,055	0%	10	3,065	56	1.8%
Suwannee	2,992	0%	18	3,010	77	2.6%
Sumter	2,917	0%	11	2,928	86	2.9%
Highlands	2,657	0%	14	2,671	114	4.3%
Walton	2,218	0%	273	2,491	30	1.4%
Nassau	2,299	0%	186	2,485	52	2.3%
Putnam	2,395	0%	3	2,398	50	2.1%
Monroe	2,241	0%	49	2,290	25	1.1%
Hendry	2,225	0%	2	2,227	44	2.0%
Flagler	2,130	0%	18	2,148	38	1.8%
Baker	1,787	0%	6	1,793	23	1.3%
Unknown	193	0%	1,593	1,786	0	0.0%
Okeechobee	1,743	0%	5	1,748	38	2.2%
Desoto	1,671	0%	3	1,674	29	1.7%
Hardee	1,607	0%	7	1,614	16	1.0%
Taylor	1,483	0%	4	1,487	18	1.2%
Wakulla	1,314	0%	8	1,322	11	0.8%
Lafayette	1,278	0%	0	1,278	16	1.3%
Washington	1,233	0%	11	1,244	24	1.9%
Bradford	1,238	0%	1	1,239	15	1.2%
Levy	1,140	0%	7	1,147	12	1.1%
Union	1,138	0%	0	1,138	45	4.0%
Madison	1,065	0%	17	1,082	25	2.3%
Gulf	930	0%	11	941	15	1.6%
Holmes	908	0%	16	924	12	1.3%
Hamilton	898	0%	8	906	10	1.1%
Dixie	900	0%	3	903	11	1.2%
Franklin	767	0%	6	773	4	0.5%
Calhoun	721	0%	2	723	14	1.9%
Jefferson	664	0%	13	677	9	1.4%
Gilchrist	610	0%	0	610	18	3.0%
Glades	607	0%	0	607	6	1.0%
Liberty	538	0%	1	539	11	2.0%
Total	789,714		10,502	800,216	16,720	2.1%

Data through Oct 29, 2020 verified as of Oct 30, 2020 at 09:25 AM

Data in this report are provisional and subject to change.

The table below includes the cities and counties of residence for cases in Florida residents based on the patient's ZIP Code.

City and county	Cases
Miami, Dade	104,723
Orlando, Orange	33,935
Jacksonville, Duval	31,839
Tampa, Hillsborough	28,139
Hialeah, Dade	25,337
Fort Lauderdale, Broward	18,110
Hollywood, Broward	15,748
West Palm Beach, Palm Beach	12,574
Homestead, Dade	11,727
Tallahassee, Leon	11,042
Kissimmee, Osceola	11,042
Naples, Collier	10,777
Saint Petersburg, Pinellas	10,293
Pensacola, Escambia	9,898
Fort Myers, Lee	9,402
Pompano Beach, Broward	9,368
Bradenton, Manatee	8,913
Gainesville, Alachua	8,590
Ocala, Marion	8,274
Boca Raton, Palm Beach	7,906
Lakeland, Polk	7,610
Lake Worth, Palm Beach	6,812
Sarasota, Sarasota	6,486
Miramar, Broward	5,463
Port Saint Lucie, St. Lucie	5,353
Cape Coral, Lee	5,328
Miami Gardens, Dade	5,115
Clearwater, Pinellas	5,062
Boynton Beach, Palm Beach	4,602
Winter Haven, Polk	4,232
Panama City, Bay	4,189
Lehigh Acres, Lee	4,104
Missing, Broward	4,036
Lake City, Columbia	3,933
Coral Springs, Broward	3,913
Miami Beach, Dade	3,866
Delray Beach, Palm Beach	3,537
Melbourne, Brevard	3,419
Davie, Broward	3,267
Saint Augustine, St. Johns	3,266
Sunrise, Broward	3,223
Coral Gables, Dade	3,097
Riverview, Hillsborough	3,082
Fort Pierce, St. Lucie	3,075
Miami Lakes, Dade	3,007
Milton, Santa Rosa	3,007
Plant City, Hillsborough	2,984
Brandon, Hillsborough	2,956
Daytona Beach, Volusia	2,926
Missing, Dade	2,909
Apopka, Orange	2,748
Vero Beach, Indian River	2,691
Cutler Ridge, Dade	2,646
Largo, Pinellas	2,638
Plantation, Broward Stuart, Martin	2,508 2,483
North Miami Beach, Dade	2,483
Orange Park, Clay	2,443
orango rain, olay	2,443

Data through Oct 29, 2020 verified as of Oct 30, 2020 at 09:25 AM

Data in this report are provisional and subject to change.

The table below includes the cities and counties of residence for cases in Florida residents based on the patient's ZIP Code.

City and county	Cases
Palm Bay, Brevard	2,437
Saint Cloud, Osceola	2,437
Sanford, Seminole	2,419
Live Oak, Suwannee	2,419
Deerfield Beach, Broward	2,410
Immokalee, Collier	2,377
New Port Richey, Pasco	2,322
Tamarac, Broward	2,302
Jupiter, Palm Beach	2,300
Weston, Broward	2,231
Doral. Dade	2,227
Opa Locka, Dade	2,218
Clermont, Lake	2,168
Deltona, Volusia	2,116
Fort Walton Beach, Okaloosa	2,014
Spring Hill, Hernando	1,915
Port Charlotte, Charlotte	1,912
Palmetto, Manatee	1,909
Deland, Volusia	1,898
Margate, Broward	1,856
Davenport, Polk	1,849
Winter Park, Orange	1,811
Palm Beach Gardens, Palm Beach	1,742
Lake Worth Beach, Palm Beach	1,724
Oviedo, Seminole	1,723
Coconut Creek, Broward	1,703
Haines City, Polk	1,701
Winter Garden, Orange	1,655
Okeechobee, Okeechobee	1,614
Palm Coast, Flagler	1,591
Hallandale, Broward	1,579
Altamonte Springs, Seminole	1,578
Ocoee, Orange	1,554
North Lauderdale, Broward	1,553
Palm Harbor, Pinellas	1,548
Missing, Palm Beach	1,544
Wellington, Palm Beach	1,529
Land O Lakes, Pasco	1,491
Wesley Chapel, Pasco	1,473
Arcadia, Desoto	1,469
Bonita Springs, Lee	1,453
North Miami, Dade	1,435
Leesburg, Lake	1,428
Quincy, Gadsden	1,425
Ruskin, Hillsborough	1,370
Middleburg, Clay	1,357
Valrico, Hillsborough	1,347
Lutz, Hillsborough	1,333
Punta Gorda, Charlotte	1,329
Seminole, Pinellas	1,321
Perry, Taylor	1,310
Brooksville, Hernando	1,309
Crestview, Okaloosa	1,309
Pinellas Park, Pinellas	1,285
Oakland Park, Broward	1,277
North Port, Sarasota	1,276
Crossings, Dade	1,246
Mayo, Lafayette	1,231
Royal Palm Beach, Palm Beach	1,223

Data through Oct 29, 2020 verified as of Oct 30, 2020 at 09:25 AM

Data in this report are provisional and subject to change.

The table below includes the cities and counties of residence for cases in Florida residents based on the patient's ZIP Code.

City and county	Cases
Carol City, Dade	1,208
Pembroke Pines, Broward	1,195
Ormond Beach, Volusia	1,187
Coconut Grove, Dade	1,180
Sebring, Highlands	1,166
Longwood, Seminole	1,158
Casselberry, Seminole	1,131
Jacksonville Beach, Duval	1,123
Clewiston, Hendry	1,120
Palatka, Putnam	1,107
Bartow, Polk	1,094
Key West, Monroe	1,076
Windermere, Orange	1,073
Cocoa, Brevard	1,073
Port Orange, Volusia	1,071
Crawfordville, Wakulla	1,062
Green Cove Springs, Clay	1,059
Belle Glade, Palm Beach	1,058
Wimauma, Hillsborough	1,053
Missing, Hillsborough	1,023
Lynn Haven, Bay	998
Biscayne Park, Dade	995
Cantonment, Escambia	994
Kissimmee, Polk	992
Venice, Sarasota	985
Indiantown, Martin	984
Auburndale, Polk	975
Lake Mary, Seminole	961
Lake Wales, Polk	956
Century, Escambia	944
Marianna, Jackson	922
Dade City, Pasco	918
Chipley, Washington	914
Hudson, Pasco	904
Missing, Duval	896
Starke, Bradford	873
Gulf Breeze, Santa Rosa	873
Graceville, Jackson	872
Zephyrhills, Pasco	867
Panama City Beach, Bay	863
Port Richey, Pasco	862
Everglades National Park, Dade	859
North Fort Myers, Lee	850
Saint Johns, St. Johns	847
Florida City, Dade	838
Tarpon Springs, Pinellas	824
Merritt Island, Brevard	823
Niceville, Okaloosa	803
Ponte Vedra Beach, St. Johns	803
Missing, Orange	800
Navarre, Santa Rosa	794
El Portal, Dade	792
Tavares, Lake	790
Fernandina Beach, Nassau	788
Inverness, Citrus	784
Destin, Okaloosa	781
The Villages, Sumter	778
Aventura, Dade	766
Missing, Collier	764
J	

Data through Oct 29, 2020 verified as of Oct 30, 2020 at 09:25 AM

Data in this report are provisional and subject to change.

The table below includes the cities and counties of residence for cases in Florida residents based on the patient's ZIP Code.

City and county	Cases
Lake Butler, Union	762
Mulberry, Polk	758
Avon Park, Highlands	755
Labelle, Hendry	751
Santa Rosa Beach, Walton	749
Loxahatchee, Palm Beach	743
Cooper City, Broward	742
Seffner, Hillsborough	741
Fleming Island, Clay	727
Titusville, Brevard	725
Wauchula, Hardee	718
Sarasota, Manatee	716
Riviera Beach, Palm Beach	705
Sanderson, Baker	705
Maitland, Orange	701
Winter Springs, Seminole	697
Missing, Pasco	695
Eustis, Lake	689
Holiday, Pasco	680
Coleman, Sumter	679
Dunedin, Pinellas	677
Defuniak Springs, Walton	677
Uleta, Dade	676
Palm City, Martin	666
Parrish, Manatee	663
Mount Dora, Lake	662
Missing, Polk	661
Orange City, Volusia	660
Rockledge, Brevard	657
New Smyrna Beach, Volusia	657
Olympia Heights, Dade	656
Missing, St. Johns	651
Coral, Dade	641
Macclenny, Baker	639
Bonifay, Holmes	634
Dover, Hillsborough	633
Estero, Lee	632
Key Biscayne, Dade	631
Parkland, Broward	630
Jasper, Hamilton	628
Missing, St. Lucie	610
Madison, Madison	595
Groveland, Lake	595
Missing, Brevard	588
Dania, Broward	577
Odessa, Hillsborough	577
Gibsonton, Hillsborough	566
Havana, Gadsden	566 562
Monticello, Jefferson	
South Bay, Palm Beach Moore Haven, Glades	551 546
Hobe Sound, Martin	545
Lantana, Palm Beach	540
	531
Missing, Santa Rosa Missing, Volusia	529
Chattahoochee, Gadsden	529
Lithia, Hillsborough	523
Atlantic Beach, Duval	517
Cross City, Dixie	506
J. J	500

Data through Oct 29, 2020 verified as of Oct 30, 2020 at 09:25 AM

Data in this report are provisional and subject to change.

The table below includes the cities and counties of residence for cases in Florida residents based on the patient's ZIP Code.

City and county	Cases
Pace, Santa Rosa	503
Wewahitchka, Gulf	503
Pahokee, Palm Beach	489
Palm Springs, Palm Beach	484
Missing, Osceola	477
	477
Alachua, Alachua	471
Oldsmar, Pinellas	465
Wildwood, Sumter Sun City Center, Hillsborough	461
	455
Missing, Okaloosa Frostproof, Polk	455
Missing, Marion	455
	452
Yulee, Nassau Debary, Volusia	449
Summerfield, Marion	449
Blountstown, Calhoun	446
	438
Crystal River, Citrus	434
Fellsmere, Indian River	434
Sebastian, Indian River	428
Lake Placid, Highlands	428
Crescent City, Putnam	
Lauderdale Lakes, Broward	425 423
Apollo Beach, Hillsborough	
Bristol, Liberty South Miami, Dade	421
	417
Polk City, Polk	414
Ponte Vedra, St. Johns	414
North Palm Beach, Palm Beach	413
Carrabelle, Franklin	413
Pinecrest, Dade	410
Missing, Lee	399
Belleview, Marion	398
Callahan, Nassau	396
Missing, Citrus	393
Newberry, Alachua	390
Lauderhill, Broward	389
Ellenton, Manatee	385
Fisher Island, Dade	384
Bowling Green, Hardee	384
Dunnellon, Marion	382
Homosassa, Citrus	382
Lady Lake, Lake	380
Trenton, Gilchrist	380
Sweetwater, Dade	376
Centerville, Leon	367
Jensen Beach, Martin	365
Safety Harbor, Pinellas	364
Florida State University, Leon	358
Fort Meade, Polk	357
Williston, Levy	355
Wilton Manors, Broward	354
Missing, Hernando	347
Bushnell, Sumter	345
Hilliard, Nassau	338
Missing, Seminole	326
Edgewater, Volusia	316
Missing, Hardee	307
Mary Esther, Okaloosa	307
Old Town, Dixie	307

Data through Oct 29, 2020 verified as of Oct 30, 2020 at 09:25 AM

Data in this report are provisional and subject to change.

The table below includes the cities and counties of residence for cases in Florida residents based on the patient's ZIP Code.

City and county	Cases
Lecanto, Citrus	305
Freeport, Walton	304
Keystone Heights, Clay	301
Sneads, Jackson	300
Missing, Hendry	299
Beverly Hills, Citrus	298
Satellite Beach, Brevard	297
Missing, Sarasota	296
Chiefland, Levy	295
Port Saint Joe, Gulf	295
Key Largo, Monroe	294
Missing, Lake	292
Shalimar, Okaloosa	283
Raiford, Union	282
Missing, Highlands	280
Missing, Indian River	273
Lake Alfred, Polk	271
Glen Saint Mary, Baker	270
Malone, Jackson	262
Marco Island, Collier	260
Southwest Ranches, Broward	256
Cocoa Beach, Brevard	255
Dunnellon, Citrus	253
Thonotosassa, Hillsborough	251
Missing, Nassau	250
Missing, Monroe	245
Nokomis, Sarasota	245
Neptune Beach, Duval	242
Missing, Madison	241
Palmetto Bay, Dade	240
Bronson, Levy	238
Jacksonville, St. Johns	238
Missing, Martin	238
Mascotte, Lake	233
Indialantic, Brevard	232
Minneola, Lake	231
Marathon, Monroe	230
Spring Hill, Pasco	229
Missing, Pinellas	226
High Springs, Alachua	226
Miramar Beach, Walton	224
Missing, Flagler Belle Isle, Orange	223
, 3	222
Lehigh, Lee West Melbourne, Brevard	213
Missing, Clay	213
Oakland, Orange	213
Englewood, Charlotte	211
Cottondale, Jackson	211
Midway, Gadsden	210
Fort White, Columbia	207
Hernando, Citrus	204
Citra, Marion	200
Myakka City, Manatee	195
Fruitland Park, Lake	195
Missing, Manatee	195
Clearwater Beach, Pinellas	194
Missing, Leon	192
Pierson, Volusia	192
. 10.001/j vordola	102

Data through Oct 29, 2020 verified as of Oct 30, 2020 at 09:25 AM

Data in this report are provisional and subject to change.

The table below includes the cities and counties of residence for cases in Florida residents based on the patient's ZIP Code.

City and county	Caece
City and county	Cases
Sorrento, Lake	189
Missing, Bay	182
De Leon Springs, Volusia	179
Zolfo Springs, Hardee	179
Gulfport, Pinellas	176
Umatilla, Lake	176
Lake Park, Palm Beach	174
South Daytona, Volusia	171
Missing, Baker	171
Silver Springs, Marion	170
Missing, Alachua	169
Missing, Desoto	168
Missing, Wakulla	165
Missing, Jackson	164
Jennings, Hamilton	164
Bay Harbor Islands, Dade	163 163
Englewood, Sarasota	163
Bunnell, Flagler	163
Holly Hill, Volusia	161
Bell, Gilchrist Hawthorne, Alachua	160
Jay, Santa Rosa	160
Palm Beach, Palm Beach	160
Molino, Escambia	157
Trinity, Pasco	156
Haverhill, Palm Beach	156
Tavernier, Monroe	155
Apalachicola, Franklin	153
Tequesta, Palm Beach	151
Missing, Sumter	150
Flagler Beach, Flagler	150
Youngstown, Bay	150
Oxford, Sumter	149
Interlachen, Putnam	149
Edgewood, Orange	147
Branford, Suwannee	146
Weeki Wachee, Hernando	146
Medley, Dade	145
Missing, Gadsden	145
Lawtey, Bradford	145
Ocklawaha, Marion	142
Gretna, Gadsden	139
Archer, Alachua	138
Kenneth City, Pinellas	137
Greenville, Madison	135
Cape Canaveral, Brevard	135
Montverde, Lake	133
Missing, Bradford	133
Missing, Washington	132
Baker, Okaloosa	132
East Palatka, Putnam	131
Alva, Lee	130
Missing, Gulf	130
Eagle Lake, Polk	129
Ave Maria, Collier	128
Mims, Brevard	124
Missing, Okeechobee	124
Greenwood, Jackson	124
Missing, Suwannee	123

Data through Oct 29, 2020 verified as of Oct 30, 2020 at 09:25 AM

Data in this report are provisional and subject to change.

The table below includes the cities and counties of residence for cases in Florida residents based on the patient's ZIP Code.

City and county	Cases
Altha, Calhoun	123
,	123
Missing, Walton Melbourne Beach, Brevard	120
	118
Missing, Levy O Brien, Suwannee	118
Osprey, Sarasota	118
South Pasadena, Pinellas	117
Rotunda West, Charlotte	117
Dundee, Polk	117
Floral City, Citrus	116
Eastpoint, Franklin	114
Indian Harbour Beach, Brevard	114
Hastings, St. Johns	112
Melrose, Putnam	111
Missing, Taylor	110
Satsuma, Putnam	108
Webster, Sumter	108
Clair-Mel City, Hillsborough	107
White Springs, Hamilton	105
Missing, Columbia	104
Hiawassee, Orange	103
Gotha, Orange	102
Fort Myers Beach, Lee	101
Southport, Bay	99
Missing, Calhoun	98
Azalea Park, Orange	98
Chuluota, Seminole	98
Grand Ridge, Jackson	97
Vernon, Washington	97
Missing, Holmes	96
Geneva, Seminole	95
University Of Central Florida, Orange	93
Wellborn, Suwannee	91
Alford, Jackson	91
South Fort Myers, Lee	90
Malabar, Brevard	90
Grand Island, Lake	90
Westville, Holmes	89
Eglin Air Force Base, Okaloosa	87
Zellwood, Orange	87
Lake Panasoffkee, Sumter	86
Mcalpin, Suwannee	86
Indian Rocks Beach, Pinellas	85
Matlacha, Lee	84
Pomona Park, Putnam	84
Reddick, Marion	84
Ponce De Leon, Holmes	82
Missing, Putnam	81
San Antonio, Pasco	81
Missing, Franklin	80
Surfside, Dade	79
Celebration, Osceola	79
Lakewood Ranch, Manatee	79
Elkton, St. Johns	78
University Of FI, Alachua	78
Missing, Escambia	78
Weirsdale, Marion	78
Lockhart, Orange	76
Mcdavid, Escambia	75

Data through Oct 29, 2020 verified as of Oct 30, 2020 at 09:25 AM

Data in this report are provisional and subject to change.

The table below includes the cities and counties of residence for cases in Florida residents based on the patient's ZIP Code.

City and county	Cases
Valparaiso, Okaloosa	75 74
West Miami, Dade	74
Fountain, Bay	73
Anthony, Marion	72
Lee, Madison	72
Bryceville, Nassau	71
Missing, Union	70
Fort Mccoy, Marion	69
Temple Terrace, Hillsborough	68
Missing, Dixie	68
Juno Beach, Palm Beach	67
Inlet Beach, Walton	67
Morriston, Levy	67
Sebastian, Brevard	67
Avon Park, Polk	66
Babson Park, Polk	66
Missing, Jefferson	66
Micanopy, Alachua	65
Laurel Hill, Okaloosa	64
Bay Lake, Orange	64
Astatula, Lake	63
Howey-In-The-Hills, Lake	63
Belleair, Pinellas	63
Sanibel, Lee	62
Greenacres, Palm Beach	62
Missing, Gilchrist	61 61
Poinciana, Polk	
Bal Harbour, Dade	60
Bokeelia, Lee	60 59
F M, Lee	58
Eatonville, Orange	
Center Hill, Sumter	57 57
Mangonia Park, Palm Beach	57 57
Islamorada, Monroe	57
Missing, Liberty	57
Air Mail Facility, Dade Viera, Brevard	56
	56
Dinsmore, Duval Hosford, Liberty	56
Sumterville, Sumter	56
Fern Park, Seminole	55
Cloud Lake, Palm Beach	55
Seville. Volusia	55
Lake Helen, Volusia	55
Caryville, Washington	54
Stock Island, Monroe	54
Missing, Charlotte	52
Steinhatchee, Taylor	52
Citrus Springs, Citrus	52
Hallandale Beach, Broward	52
University Of Central FI, Orange	51
Madeira Beach, Pinellas	51
Atlantis, Palm Beach	50
Carrollwood, Hillsborough	50
University Of South Florida, Hillsborough	49
Cutler Bay, Dade	48
Lake Hamilton, Polk	48
Christmas, Orange	47
Summerland Key, Monroe	47
Samuelland Noj, Monioc	71

Data through Oct 29, 2020 verified as of Oct 30, 2020 at 09:25 AM

Data in this report are provisional and subject to change.

The table below includes the cities and counties of residence for cases in Florida residents based on the patient's ZIP Code.

City and county	Cases
Odessa, Pasco	46
Lauderdale By The Sea, Broward	46
Osteen, Volusia	46
San Mateo, Putnam	46
Bonita Beach, Lee	45
Holt, Okaloosa	45
Waldo, Alachua	44
Lady Lake, Sumter	44
Winter Park, Seminole	43
Canal Point, Palm Beach	43
Hypoluxo, Palm Beach	42
Grant-Valkaria, Brevard	42
Astor, Lake	41
The Villages, Lake	41
Brooker, Bradford	41
Greensboro, Gadsden	41
Big Pine Key, Monroe	40
Altoona, Lake	39
Welaka, Putnam	39
Barefoot Bay, Brevard	38
Florida Gulf Coast Univ, Lee	38
Alafaya, Orange	37
Sewalls Point, Martin	37
Golden Beach, Dade	37
Sopchoppy, Wakulla	37
Missing, Lafayette	37
Princeton, Dade	36
Clarksville, Calhoun	36
Lamont, Jefferson	36
Panacea, Wakulla	35
Hampton, Bradford	35
Paisley, Lake	35
Cinco Bayou, Okaloosa	35
Holmes Beach, Manatee	35
Sunny Isles Beach, Dade	33
Yalaha, Lake	33
Saint James City, Lee	33
Patrick Air Force Base, Brevard	33
Flemington, Marion	33
Missing, Glades	32
Belleair Beach, Pinellas	32
Ochopee, Collier	32
Destin, Walton	32
Inglis, Levy	32
Longboat Key, Manatee	32
Crystal Beach, Pinellas	31
Hollister, Putnam	31
Bradenton Beach, Manatee	31
Manalapan, Palm Beach	31
Ponce Inlet, Volusia	31
Oak Hill, Volusia	31
Kendall, Dade	31
Felda, Hendry	31
Placida, Charlotte	30
Kindred, Osceola	30
Bascom, Jackson	30
Campbellton, Jackson	29
Missing, Unknown	29
Callaway, Bay	29
Sanarray, Day	23

Data through Oct 29, 2020 verified as of Oct 30, 2020 at 09:25 AM

Data in this report are provisional and subject to change.

The table below includes the cities and counties of residence for cases in Florida residents based on the patient's ZIP Code.

City and county	Cases
	28
University Of Tampa, Hillsborough Palm Beach Shores, Palm Beach	28
Lutz, Pasco	28
Palma Ceia, Hillsborough	27
Naranja, Dade	26
Baldwin, Duval	26
Fruit Cove, St. Johns	26
Florida State, Leon	25
Univ Of FI Student Dorms, Alachua	25
Harmony, Osceola	25
Georgetown, Putnam	24
Fort Denaud, Hendry	24
Florahome, Putnam	24
South Miami Heights, Dade	24
Singer Island, Palm Beach	23
North Redington Beach, Pinellas	23
Jupiter, Martin	23
Village Of Wellington, Palm Beach	23
Tierra Verde, Pinellas	22
Waverly, Polk	22
Florida Dept Of Corrections, Union	22
Pinetta, Madison	22
Saint Leo, Pasco	21
University Of Miami, Dade	21
Terra Ceia, Manatee	20
Tioga, Alachua	20
Miami Springs, Dade	20
North Bay Village, Dade	20
Miami, Unknown	20
Highland Beach, Palm Beach	20
Lighthouse Point, Broward	20
Saint Pete Beach, Pinellas	19
Hialeah Gardens, Dade	19
Bellview, Escambia	19
Tice, Lee	19
Buena Ventura Lakes, Osceola	19
Santa Fe, Alachua	19
Ona, Hardee	19
Walnut Hill, Escambia	18
West Park, Broward	18
Lorida, Highlands	18
Okahumpka, Lake	18
Ebro, Washington	18
Miami Shores, Dade	17
Intercession City, Osceola West Panama City Beach, Bay	17 17
Palm Shores, Brevard	16
,	16
Tangerine, Orange Bay Pines, Pinellas	16
Sydney, Hillsborough	16
Penney Farms, Clay	16
Pensacola Beach, Santa Rosa	16
Ocean Ridge, Palm Beach	16
Balm, Hillsborough	16
Eaton Park, Polk	16
Dania Beach, Broward	16
Nocatee, Desoto	16
Treasure Island, Pinellas	15
Highland City, Polk	15
ba. org, i om	10

Data through Oct 29, 2020 verified as of Oct 30, 2020 at 09:25 AM

Data in this report are provisional and subject to change.

The table below includes the cities and counties of residence for cases in Florida residents based on the patient's ZIP Code.

City and county	Cases
	15
Kenansville, Osceola Lake Suzy, Desoto	15
South Palm Beach, Palm Beach	15
Labelle, Glades	15
Florida A And M University, Leon	15
Kinard, Calhoun	15
Bagdad, Santa Rosa	14
La Crosse, Alachua	14
North Venice, Sarasota	14
Paxton, Walton	14
Palmdale, Glades	14
Mexico Beach, Bay	14
Cedar Key, Levy	14
Village Of Palmetto Bay, Dade	13
Sun City, Hillsborough	13
Salt Springs, Marion	13
Lacoochee, Pasco	13
Lulu, Columbia	13
Kathleen, Polk	13
Tyndall Air Force Base, Bay	13
Horseshoe Beach, Dixie	12
Hurlburt Field, Okaloosa	12
Reunion, Osceola	12
Boca Grande, Lee	12
Micco, Brevard	12
Indian Lake Estates, Polk	12
Orange Lake, Marion	12
Homosassa Springs, Citrus	12
Bayonet Point, Pasco	12
Babcock Ranch, Lee	12
Goulds, Dade	12
Key Colony Beach, Monroe	11
Enterprise, Volusia	11
Bradley, Polk Florida International Univ, Dade	11
Jacksonville, Unknown	10
Hawthorne, Putnam	10
Plymouth, Orange	10
Unknown, Dade	10
Bostwick, Putnam	10
Branford, Lafayette	10
Dowling Park, Suwannee	10
Perdido Key, Escambia	10
New Smyrna, Volusia	9
Venus, Highlands	9
Pasadena, Pinellas	9
Heathrow, Seminole	9
Aloma, Orange	9
Earleton, Alachua	9
Saint Marks, Wakulla	9
Hernando Beach, Hernando	9
White Springs, Columbia	9
Wabasso, Indian River	9
Homeland, Polk	9
Hialeah, Unknown	8
Anna Maria, Manatee	8
Maitland, Seminole	8
Sparr, Marion	8
Loughman, Polk	8

Data through Oct 29, 2020 verified as of Oct 30, 2020 at 09:25 AM

Data in this report are provisional and subject to change.

The table below includes the cities and counties of residence for cases in Florida residents based on the patient's ZIP Code.

City and county	Cases
Lake City, Suwannee	8
Palma Sola, Manatee	8
Ridge Manor, Pasco	8
Hallandle Beach, Broward	8
Cortez, Manatee	8
Stetson University, Volusia	8
Poinciana, Osceola	8
Gulf Breeze, Escambia	8
Eloise, Polk	8
Mcintosh, Marion	8
Perrine, Dade	8
Wahneta, Polk	7
Northdale, Hillsborough	7
West Delray Beach, Palm Beach	7
Florida International University, Dade Goodland, Collier	7
	7
Rosemary Beach, Walton Tallevast, Manatee	7
Gonzalez, Escambia	7
Candler, Marion	7
Parker, Bay	7
Lake Como, Putnam	7
Long Boat Key, Manatee	7
Champions Gate, Polk	7
Yankeetown, Levy	7
Bayshore Gardens, Manatee	7
Duette, Manatee	7
Cudjoe Key, Monroe	6
Trilby, Pasco	6
Bonifay, Washington	6
Green Acres, Palm Beach	6
Murdock, Charlotte	6
Wausau, Washington	6
Woodville, Leon	6
Lake Monroe, Seminole	6
Little Torch Key, Monroe	6
Lowell, Marion	6
University Park, Manatee	6
Siesta Key, Sarasota	6
Pine Hills, Orange	6
Steinhatchee, Dixie	6
Rubonia, Manatee	6
Gulf Hammock, Levy	6
Mayport Naval Station, Duval	6
Nichols, Polk	6
Passport, Unknown	6
Evinston, Alachua	6
Indian River Shores, Indian River	6
Graham, Bradford	5
Gulf Stream, Palm Beach	5
Miromar Lakes, Lee	5
Westchase, Hillsborough	5
Roseland, Indian River	5
Port Saint John, Brevard Florida State Univ Admin, Leon	5
,	5
Maxville, Duval	5
Pine Castle, Orange	5 5
Nalcrest, Polk	5
Psl, Unknown	5

Data through Oct 29, 2020 verified as of Oct 30, 2020 at 09:25 AM

Data in this report are provisional and subject to change.

The table below includes the cities and counties of residence for cases in Florida residents based on the patient's ZIP Code.

City and county	Cases
Shady Hills, Pasco	5
Morriston, Marion	5
Pembroke Park, Broward	5
Mango, Hillsborough	5
Saint Lucie West, St. Lucie	5
The Villages, Marion	5
Ponte Vedra, Duval	5
Jensen Beach, St. Lucie	5
Belleair Bluffs, Pinellas	5
Apopka, Seminole	5
Ferndale, Lake	5
Westlake, Palm Beach	5
Saint George Island, Franklin	5
Forest City, Orange	5
Bonita Springs, Collier	5
Ponce De Leon, Walton	5
Long Key, Monroe	5
Lealman, Pinellas	4
Redington Shores, Pinellas	4
Crystal Springs, Pasco	4
East Lake, Marion	4
Fort Charlotte, Charlotte	4
Grove City, Charlotte	4
Alturas, Polk	4
Orlando, Brevard	4
Brooksville, Pasco	4
Laud-By-The-Sea, Broward	4
Quail Heights, Dade	4
Ramrod Key, Monroe	4
Valkaria, Brevard	4
Mayport, Duval	4
Kissimmee, Orange	4
Shady Grove, Taylor	4
Buckingham, Lee	4
Pensacola, Unknown	4
Ybor City, Hillsborough	4
Ft Pierce, St. Lucie	4
Mount Dora, Orange	4
Leisure City, Dade	4
Durant, Hillsborough	4
Citrus Hills, Citrus	4
Virginia Gardens, Dade	4
Wakulla Springs, Wakulla	4
Oneco, Manatee	4
International Service Center, Dade	4
Holder, Citrus	4
Fanning Springs, Gilchrist	4
City Of Sunrise, Broward	4
Braden River, Manatee	4
Cypress Gardens, Polk	3
Elfers, Pasco	3
Hollywood, Unknown	3
Indian Rock Beach, Pinellas	3
Mayport Naval Housing, Duval	3
Hillsboro Beach, Broward	3
Fpo, Duval	3
Seacrest, Walton	3
Salem, Taylor	3
San Fernando, Unknown	3
	J

Data through Oct 29, 2020 verified as of Oct 30, 2020 at 09:25 AM

Data in this report are provisional and subject to change.

The table below includes the cities and counties of residence for cases in Florida residents based on the patient's ZIP Code.

City and county	Cases
Mount Plymouth, Lake	3
Union Park, Orange	3
Vernon, Bay	3
Basinger, Okeechobee	3
Bella Collina, Lake	3
El Jobean, Charlotte	3
Laurel Hill, Walton	3
Lauderhill, Unknown	3
Lake Butler, Bradford	3
Point Washington, Walton	3
Cypress, Jackson	3
Clarcona, Orange	3
Milligan, Okaloosa	3
Hutchinson Island, St. Lucie	
High Springs, Gilchrist	3
Sugarloaf, Monroe	3
Ozona, Pinellas Rocky Point, Hillsborough	3
Orchid, Indian River	3
Miami Gardens, Unknown	3
Longboat Key, Sarasota	3
Lakeshore, Polk	3
San Carlos Park, Lee	3
Florence Villa, Polk	3
Graceville, Holmes	3
Grandin, Putnam	3
Jacksonville, Clay	3
Sunny Hills, Washington	3
Watersound, Walton	3
West Bradenton, Manatee	3
Putnam Hall, Putnam	3
Trenton, Levy	3
Orlando, Unknown	3
Loxahatchee Groves, Palm Beach	3
Lynbrook, Broward	3
Indian Shores, Pinellas	3
Hallandale Beach, Unknown	3
Captiva, Lee	3
Archer, Levy	3
Fort Lauderdale, Unknown	3
Telogia, Liberty	3
Caryville, Holmes	3
Chokoloskee, Collier	3
Fort Ogden, Desoto	3
Davenport, Osceola	3
Eglin, Okaloosa	3
Everglades City, Collier	3
Daytona Beach Shores, Volusia	3
Deer Island, Lake	3
Cottondale, Washington	3
Redington Beach, Pinellas	3
Port Salerno, Martin	3
Margate, Unknown	3
Madison, Unknown	2
Destin, Unknown Alligator Point, Wakulla	2
9 ,	2
Florida Power & Light Co, Dade Gibsonia, Polk	2
Town N Country, Hillsborough	2
Town is Country, Thisborough	2

Data through Oct 29, 2020 verified as of Oct 30, 2020 at 09:25 AM

Data in this report are provisional and subject to change.

The table below includes the cities and counties of residence for cases in Florida residents based on the patient's ZIP Code.

City and county	Cases
Wewahitchka, Calhoun	2
Winter Garden, Lake	2
Brewton, Escambia	2
Cassadaga, Volusia	2
Goldenrod, Seminole	2
Lanark Village, Franklin	2
Lake Harbor, Palm Beach	2
Scottsmoor, Brevard	2
Passport, Dade	2
Fairfield, Marion	2
Cross Creek, Alachua	2
Choctaw Beach, Okaloosa	2
Niceville, Walton	2
None, Dade	2
Saint Augustine Beach, St. Johns	2
Seven Springs, Pasco	2
River Ranch, Polk	2
Port Charlotte, Unknown	2
Palm City, St. Lucie	2
Upper Key Largo, Monroe	2
White City, Gulf	2
Worthington Springs, Union	2
Switzerland, St. Johns	2
	2
Tarpon Springs, Pasco Tampa, Pinellas	2
Oklawaha, Marion	2
	2
Ludlam Dado	2
Ludlam, Dade	2
Hollywood, Dade	2
Inlet Beach, Bay	2
Gainsville, Alachua	
Clermont, Polk	2
Doctors Inlet, Clay	2
Aripeka, Pasco	2
Sorrento, Orange	2
Pompano Beach, Unknown	2
Ormond Beach, Flagler	2
Mesa, Unknown	2
Kingsley Lake, Bradford	2
Clewiston, Palm Beach	
Jacksonville Naval Hospital, Duval 000000, Unknown	2
Bayou George, Bay	2
	2
Cape Haze, Charlotte	2
Yeehaw, Okeechobee Westville, Walton	2
Miccosukee, Leon	2
Lamont, Taylor	2
Carl Fisher, Dade	
Glenwood, Volusia	2
Sand Lake, Orange	2
Nobleton, Hernando	2
West Palm Beach, Unknown	2
Sugarloaf Key, Monroe	2
Jonesville, Alachua	2
Julington Creek, St. Johns	2
Jupiter Island, Martin	2
Miramar, Unknown	2
Miami, Martin	2

Data through Oct 29, 2020 verified as of Oct 30, 2020 at 09:25 AM

Data in this report are provisional and subject to change.

The table below includes the cities and counties of residence for cases in Florida residents based on the patient's ZIP Code.

City and county	Cases
Dade City, Hernando	2
Oakland Park, Unknown	2
Samoset, Manatee	2
Sunrise, Unknown	2
Orange Springs, Marion	2
Panomo City, Bay	1
Pensacola, Dade	1
Plantation, Leon	1
Pooler, Broward	1
Suwannee, Dixie	1
Syracuse, Unknown	1
St Cloud, Orange	1
San Marcos, Unknown	1
Sarasota, Unknown	1
Seguin, Unknown	1
Okeechobi, Unknown	1
North Porte, Unknown	1
Notrealville, Polk	1
North Port, Manatee	1
Mount, Lake	1
Mulberry, Hillsborough	1
North Lauderdale, Unknown Miami, Broward	1
Miamksaohes. Dade	1
Metter, Manatee	1
Mexico Beach, Gulf	1
Miami Dade, Unknown	1
Gig Harbor, Hillsborough	1
Greenville, Taylor	1
Kilgore, Dade	1
Jupiter Inlet, Palm Beach	1
Island Grove, Alachua	1
Jacksonville, Baker	1
Fernandina, Nassau	1
Dade City, Unknown	1
Crestview, Walton	1
Callahan, Duval	1
Bogota, Unknown	1
Vernon, Walton	1
Village Wellington, Palm Beach	1
Unknown, Manatee	1
Twentynine Palms, Broward	1
Windermere, Unknown	1
Xifamk, Dade	1
Crestview, Unknown	1
East Rockland Key, Monroe	1
Fort Lauderdale, Dade	1
Arcadia, Unknown	1
Austin, Dade	1
Big Torch Key, Monroe	1
Bonifay, Unknown	1
Clearwater, Hillsborough	1
Celebration, Orange	1
Apo, Collier	1
Milford, Bay	1
Mims, Volusia	1
Litchfield Park, Unknown	1
Los Angeles, Orange	1
Marathon Shores, Monroe	1

Data through Oct 29, 2020 verified as of Oct 30, 2020 at 09:25 AM

Data in this report are provisional and subject to change.

The table below includes the cities and counties of residence for cases in Florida residents based on the patient's ZIP Code.

City and county	Cases
Jena, Taylor	1
Lake Worth, Unknown	1
Surfside Beach, Orange	1
Tavares, Unknown	1
Temple, Palm Beach	1
Webster, Hernando	1
Unknown, Duval	1
Venice, Dade	1
West Hollywood, Broward	1
Weston, Unknown	1
Winnetka, Dade	1
Okeechobee, Highlands	1
Orange Park, Duval	1
Orlando, Osceola	1
Palatka, Marion	1
Na, Dade	1
Seacrest, Bay	1
Stiamk, Dade	1
Port St Luice, Unknown	1
Port St. Lucie, St. Lucie	1
Pensacola Naval Hospital, Escambia	1
Garden City, Alachua	1
Hallandale, Unknown	1
Franklin, Unknown	1
Deerfield Beach, Unknown	1
Downingtown, Hillsborough	1
Alpharetta, Broward	1
Coconut Ck, Unknown	1
Caracas, Dade	1
Brooklyn, Lee	1
Los Angeles, Dade	1
Micanopy, Marion	1
Mckinney, Broward	1
Miamc, Dade	1
Hoclywsod, Dade	1
Homeless, Hillsborough	1
Homeless, Pinellas	1
Kenilworth, Leon	1
Lakeland, Unknown	1
Venetian Islands, Dade	1
Venice, Manatee	1
Syracuse, Polk	1
Tamarac, Dade	1
Town Of Nocatee, St. Johns	1
Unkn, Duval	1
Unknown, Volusia	1
Orlando, Dade	1
Orlo Vista, Orange	1
Other, Dade	
Northport, Sarasota Saint Johns, Duval	1
,	1
Red Bay, Holmes Pass-A-Grille Beach, Pinellas	1
Pensacola Beach, Escambia	1
Uknown, Unknown	1
Unk, Alachua	1
Unk, Duval	1
Watersound, Bay	1
Vero Beach, Unknown	1

Data through Oct 29, 2020 verified as of Oct 30, 2020 at 09:25 AM

Data in this report are provisional and subject to change.

The table below includes the cities and counties of residence for cases in Florida residents based on the patient's ZIP Code.

City and county	Cases
Wtixrat, Dade	1
Branford, Gilchrist	1
Davie, Unknown	1
Champions Gate, Osceola	1
Cincinnati, Dade	1
Belmont, Santa Rosa	1
Alva, Escambia	1
Babcock Ranch, Charlotte	1
Baker, Santa Rosa	1
Jacksonville, Nassau	1
Interlachen, Duval	1
Jacksonville Naval Air Station, Duval Hialeahgardens, Dade	1
Hosford, Calhoun	1
Indian Creek Village, Dade	1
Duck Key, Monroe	1
Kissimmee, Unknown	1
Lucedale, St. Lucie	1
Lakewood Ranch, Sarasota	1
Mayaguez, Dade	1
Miramar, Dade	1
North Fort Myers, Charlotte	1
North Laud, Unknown	1
Oldsrav, Manatee	1
Monroe, Hillsborough	1
Panama City, Unknown	1
Perth Amboy, Hillsborough	1
Puerto Rico, Unknown	1
Punta Gorda, Unknown	1
Sunrtise, Dade	1
Sharpes, Brevard	1
Saint Lucie Village, St. Lucie	1
Aollywoss, Dade	1
, Alachua	1
99, Unknown	1
Boca Raton, Unknown	1
Beverly Beach, Flagler	1
Blowing Rock, Polk	1
Carol Stream, Orange	1
Clermont, Orange	1
Dallas, Lee	1
Deland, Lake	1
Dade City, Hillsborough	1
Estero, Collier	1
Fort Pierce, Martin	1
Hispanic, St. Lucie	1
Lecanto, Marion	1
Kissimmee, Brevard	1
Miamf, Dade	1
Okeechobee, St. Lucie	1
Olustee, Baker	1
Opalocka, Dade	1
Pine Ridge, Citrus Pineland, Lee	1
Polk, Polk	1
San Antonio, Unknown	1
Tewksbury, Orange	1
Tampa Palms, Hillsborough	1
Wesley Chapel, Alachua	1
, onapoi, maonaa	_

Data through Oct 29, 2020 verified as of Oct 30, 2020 at 09:25 AM

Data in this report are provisional and subject to change.

The table below includes the cities and counties of residence for cases in Florida residents based on the patient's ZIP Code.

City and county	Cases
Weston, Dade	1
West Villages, Sarasota	1
Washington, Unknown	1
Wekiva Springs, Seminole	1
Peoria, Unknown	1
Port Everglades, Broward	1
Saint Augusaintine Beach, St. Johns	1
Port Saint Lucie, Martin	1
South Miami, Unknown	1
Spring Hill , Hernando	1
Unknown, Broward	1
Tallahassee, Duval	1
Navarre, Okaloosa	1
Newark, Broward	1
Orlando, Lake	1
Oooooo, Unknown	1
Middlesburg, Duval	1
Miami, Palm Beach	1
Mount Pleasant, Gadsden	1
Coconut Creek, Unknown	1
Fort Myers, Unknown	1
Fort Pierce, Unknown	1
Harrison, Pinellas	1
Hailandale, Unknown	1
Immokalee, Lee	1
Homeless, Polk	1
Los Angeles Ca, Unknown	1
Lake Geneva, Clay	1
Otter Creek, Levy	1
Opa Locka, Unknown	1
New York, Broward	1
Sea Ranch Lakes, Broward	1
Sumatra, Liberty	1
Saint Petersburg, Dade	1
San Pedro Sula, Dade	1
Rosemary Beach, Bay	1
Port Charlotte FI, Unknown	1
Wildlight, Nassau	1
Wimauma, Manatee	1
Windemere, Orange	1
Wayne, Dade	1
Los Angeles, Polk	1
Miami Granders, Dade	1
Grand Island, Unknown	1
Green, Clay	1
Fwb, Unknown	1
Gastonia, Polk	1
Glen Ridge, Palm Beach	1
Labelle, Lee	1
Hialean, Unknown	1
Hilliard, Dade	1
Holt, Unknown	1
Bartow, Unknown	1
Boca Rotan, Unknown	1
Clermont, Unknown	1
Coral Springs, Unknown	1
Cornelius, Leon	1
Crestview, Dade	1
Dania, Unknown	1

Data through Oct 29, 2020 verified as of Oct 30, 2020 at 09:25 AM

Data in this report are provisional and subject to change.

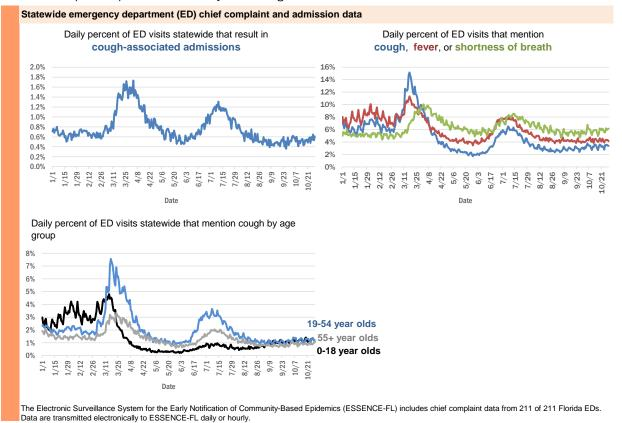
The table below includes the cities and counties of residence for cases in Florida residents based on the patient's ZIP Code.

City and county	Cases
Darien, Pasco	1
Deltona , Volusia	1
Duke Field Air Force Station, Okaloosa	1
Dunnellon, Levy	1
Winterpark, Unknown	1
Wilbur By The Sea, Volusia	1
Westerville, Hillsborough	1
Unknown Out Of Area, Duval	1
Village Of Palm Springs, Palm Beach	1
Hallandate Ben, Unknown	1
Hickory, Lee	1
Hialeah, Broward	1
Homeless, Dade	1
FI State Lot, Leon	1
Fort Walton Beac, Alachua	1
Fortlauderdale, Unknown	1
Ft Pierce, Unknown	1
Garland, Orange	1
El Paso, Unknown	1
Eustic, Unknown	1
Everett, Dade	1
Ebro, Bay	1
Alys Beach, Bay	1
Amelia City, Nassau	1
Apopka, Unknown	1
333, Unknown	1
Bryn Mawr, Palm Beach	1
Chattanooga, Dade	1
Melrose, Bradford	1
Miamt, Dade	1
Mid Florida, Seminole	1
Missing, Hamilton	1
N/A, Duval	1
Jacksonville, Dade	1
Innovation, Pasco	1
Lauderdale Hill, Unknown	1
Live Oak, Columbia	1
Pt St Lucie, St. Lucie	1
San Diego, Unknown	1
Russellville, Hillsborough	1
Ocala, Unknown	1
Ocean Breeze, Martin	1
Palm City, Unknown	1
Total 7	89,714

#### **COVID-19: additional surveillance information**

Data through Oct 29, 2020 verified as of Oct 30, 2020 at 09:25 AM

Data in this report are provisional and subject to change.



Data in this report are provisional and subject to change.

Reporting lab	Inconclusive	Negative	Positive	Percent positive	Total
LABORATORY CORPORATION OF AMERICA	1,738	1,062,128	130,286	11%	1,194,152
QUEST DIAGNOSTICS - TAMPA	7,787	900,541	125,801	12%	1,034,129
BIO REFERENCE LABORATORIES, INC	7,149	605,347	112,148	15%	724,644
CURATIVE LABS	6,143	453,933	46,693	9%	506,769
GENETWORX	661	390,589	32,890	8%	424,140
REALTOX LABS LLC	3,561	291,347	47,865	14%	342,773
ELABNETWORK	1,056	127,964	10,506	8%	139,526
RCA LABORATORY SERVICES, LLC		125,904	5,694	4%	131,598
MAKO GENOMICS	5,550	104,642	16,672	13%	126,864
NORTHWEST LABORATORY	243	119,501	6,462	5%	126,206
HELIX	1,147	110,523	13,644	11%	125,314
ADVENT HEALTH LAB	112	101,624	14,195	12%	115,931
MEDICAL DIAGNOSTIC LABORATORIES	960	96,420	13,780	12%	111,160
IMPACT HEALTH BIOMETRIC TESTING, INC	688	101,936	8,433	8%	111,057
MAYO CLINIC LABORATORIES	248	92,914	9,051	9%	102,213
KORVALABS, INC	1,245	89,307	4,507	5%	95,059
BPHL-JACKSONVILLE	18	77,658	12,220	14%	89,896
BAYCARE LABORATORIES LLC	406	81,852	6,962	8%	89,220
BIOCOLLECTIONS WORLDWIDE, INC	514	76,805	10,595	12%	87,914
MEMORIAL REGIONAL HOSPITAL SOUTH	22	69,998	14,464	17%	84,484
Florida_Hospital	89	74,830	7,067	9%	81,986
ORLANDO HEALTH SYSTEM	547	72,414	7,143	9%	80,104
SACRED HEART HOSPITAL LABORATORY	2	70,867	8,223	10%	79,092
QUEST DIAGNOSTICS NICHOLS INSTITUTE, INC.	364	69,821	8,687	11%	78,872
BPHL-MIAMI	225	61,397	10,391	14%	72,013
SUNPATH MEDICAL DIAGNOSTICS LABORATORY	610	58,492	8,269	12%	67,371
TAMPA GENERAL HOSPITAL	4	58,869	4,351	7%	63,224
UF PATHLABS	33	57,980	4,454	7%	62,467
DIATHERIX LABORATORIES		54,203	7,248	12%	61,451
TESTING MATTERS INC		49,756	5,973	11%	55,729
BPHL-TAMPA (SPECTRUM BLVD)	45	45,601	7,122	13%	52,768
ARUP LABORATORIES	11	46,419	2,756	6%	49,186
AMERICAN HEALTH ASSOCIATES	8	44,131	3,236	7%	47,375
JACKSON MEMORIAL HOSPITAL CLINICAL LAB	79	38,426	7,624	17%	46,129
ST VINCENT'S MEDICAL CENTER - RIVERSIDE	1	40,617	4,388	10%	45,006
SHANDS AT THE UNIVERSITY OF FLORIDA	265	40,274	2,260	5%	42,799
VIRACOR-EUROFINS LABORATORIES		32,865	9,337	22%	42,202
LAKELAND REGIONAL MEDICAL CENTER	100	36,840	3,978	10%	40,918
AKESOGEN		34,280	5,023	13%	39,303
BioRef	38	34,137	3,663	10%	37,838
AIT LABORATORIES		33,939	3,687	10%	37,626
FULGENT DIAGNOSTICS LABORATORY	539	34,058	2,028	6%	36,625
TALLAHASSEE MEMORIAL HOSPITAL	113	27,538	3,107	10%	30,758
BAPTIST HOSPITAL OF MIAMI CLINICAL LABORATORY	74	26,188	3,989	13%	30,251
BAPTIST MEDICAL CENTER JACKSONVILLE	4	27,285	1,707	6%	28,996
LEE HEALTH - CAPE CORAL HOSPITAL	3	23,131	3,595	13%	26,729

Data in this report are provisional and subject to change.

Reporting lab	Inconclusive	Negative	Positive	Percent positive	Total
WALGREENS	20	22,134	4,012	15%	26,166
APPLIED INGENUITY DIAGNOSTICS LLC		24,383	1,256	5%	25,639
BROWARD GENERAL MEDICAL CENTER-CLINICAL LAB	2	21,887	2,300	10%	24,189
ORANGE COUNTY CONVENTION CENTER		20,394	2,319	10%	22,713
SARASOTA MEMORIAL HOSPITAL MAIN LAB	12	21,076	1,445	6%	22,533
SHANDS JACKSONVILLE MEDICAL CENTER INC	33	20,612	1,759	8%	22,404
MILLENNIUM PHYSICIAN GROUP	12	18,769	2,745	13%	21,526
CURATIVE TEXAS	80	19,591	1,636	8%	21,307
UNIVERSITY OF MIAMI HOSPITAL	10	19,112	2,102	10%	21,224
ECCO LAB GROUP CO	338	16,588	3,334	16%	20,260
FLORIDA HOSPITAL - TAMPA	37	18,271	1,564	8%	19,872
ADVENTHEALTH DAYTONA BEACH	32	18,500	1,321	7%	19,853
NICKLAUS CHILDREN'S HOSPITAL	44	16,989	2,700	14%	19,733
SOUTH MIAMI HOSPITAL LAB	51	16,964	1,899	10%	18,914
STATLAB_MOBILE	1	16,886	1,693	9%	18,580
ACCESS DX LABORATORY	176	16,328	1,669	9%	18,173
NORTH FLORIDA REGIONAL MEDICAL CENTER		16,178	1,596	9%	17,774
NEW YORK STATE ELR - LABORATORY CORPORATION OF AMERICA	11	16,502	1,238	7%	17,751
MOUNT SINAI MEDICAL CENTER	7	16,173	1,542	9%	17,722
BIOCERNA LABS	461	14,582	2,113	12%	17,156
LAB DIAGNOSTICS LLC	352	11,703	5,070	30%	17,125
BRANDON REGIONAL HOSPITAL		14,995	1,837	11%	16,832
PALMETTO GENERAL HOSPITAL LAB	3	13,666	3,109	19%	16,778
ST JOSEPHS HOSPITAL LABORATORY	12	14,512	1,931	12%	16,455
NAPLES COMMUNITY HOSPITAL	52	14,687	1,539	9%	16,278
JFK MEDICAL CENTER LAB	1	14,149	1,816	11%	15,966
PATIENTS FIRST LAKE ELLA MEDICAL CENTER PA		12,405	2,191	15%	14,596
PANCARE OF FLORIDA INC		13,685	903	6%	14,588
JUPITER MEDICAL CENTER LAB	43	13,086	1,247	9%	14,376
ABL MEDICAL CARE LLC	9	12,713	1,404	10%	14,126
	<u> </u>				13,672
INTEGRATED REGIONAL LABORATORIES LLP	95	11,891	1,781	13%	
INGENIOUS PERSONALIZED MEDICINE		11,227	2,071	15%	13,393
SAINT MARY'S MEDICAL CENTER	19	11,735	1,473	11%	13,227
DRS CLACK SPENCER WHITE & MCCORMACK PA D/B/A		12,055	1,067	8%	13,122
INDIAN RIVER MEDICAL CENTER LAB		12,397	706	5%	13,103
CLEVELAND CLINIC HOSPITAL LAB	4	11,132	1,269	10%	12,405
MORTON PLANT HOSPITAL-ADLER INSTITUTE	8	11,182	938	8%	12,128
FLORIDA HOSPITAL WATERMAN LABORATORY	70	10,802	838	7%	11,710
ST MARKS HOSPITAL LABORATORY B	78	10,627	1,002	9%	11,707
WELLINGTON REGIONAL MED CTR LAB	5	10,205	1,289	11%	11,499
QUEST DIAGNOSTICS INFECTIOUS DISEASE INC	70	9,441	1,912	17%	11,423
LEESBURG REGIONAL MEDICAL CENTER		10,064	1,026	9%	11,090
QUEST NEW ENGLAND	35	9,620	1,027	10%	10,682
LARKIN COMMUNITY HOSPITAL INC DBA CARDIOTROPIC		6,820	3,623	35%	10,443

Data in this report are provisional and subject to change.

Reporting lab	Inconclusive	Negative	Positive	Percent positive	Total
OSCEOLA REGIONAL MEDICAL CENTER	1	9,120	1,280	12%	10,401
HOMESTEAD HOSPITAL CLINICAL LABORATORY	20	8,420	1,856	18%	10,296
MEMORIAL HOSPITAL JACKSONVILLE	8	8,380	1,589	16%	9,977
MEMORIAL REGIONAL HOSPITAL CLINICAL LABORATORY	10	9,060	632	7%	9,702
EXACT SCIENCES LABORATORIES		9,083	584	6%	9,667
QUEST TAMPA (NEW YORK ELR)	48	8,502	824	9%	9,374
WEST KENDALL BAPTIST HOSPITAL LABORATORY	7	7,627	1,679	18%	9,313
DELRAY MEDICAL CENTER	3	8,335	854	9%	9,192
LAWNWOOD REGIONAL MEDICAL CENTER	1	8,049	1,127	12%	9,177
RUTGERS CLINICAL GENOMICS LABORATORY	37	8,786	290	3%	9,113
COAST DIAGNOSTICS LLC	25	8,459	598	7%	9,082
GENESIS REFERENCE LABORATORIES		8,403	640	7%	9,043
LABCORP BURLINGTON (LPP)	5	8,524	472	5%	9,001
ORANGE PARK MEDICAL CENTER	9	7,375	1,395	16%	8,779
LARKIN COMMUNITY HOSPITAL	10	7,521	1,196	14%	8,727
ST ANTHONY'S HOSPITAL LAB	12	7,706	886	10%	8,604
NORTHWEST MEDICAL CENTER	1	7,402	1,122	13%	8,525
BAPTIST MEDICAL CENTER SOUTH		7,953	554	7%	8,507
WINTER HAVEN HOSPITAL CLINICAL LABORATORY	3	7,262	1,223	14%	8,488
PRIVA PATH LABS	24	8,022	311	4%	8,357
Lee Memorial Hospital		6,503	1,824	22%	8,327
BETHESDA HOSPITAL EAST		7,576	696	8%	8,272
BOSTON HEART DIAGNOSTICS CORP		7,068	1,109	14%	8,177
DAK HILL HOSPITAL		7,436	701	9%	8,137
GOOD SAMARITAN MEDICAL CENTER LAB	1	6,944	1,072	13%	8,017
PWN HEALTH	15	6,445	1,518	19%	7,978
LARGO MEDICAL CENTER		7,173	734	9%	7,907
QUEST DIAGNOSTICS	5	7,325	525	7%	7,855
MEASE COUNTRYSIDE LAB	1	7,015	644	8%	7,660
ST JOSEPHS HOSPITAL	7	6,772	857	11%	7,636
AVECINA MEDICAL OAKLEAF	3	6,839	773	10%	7,615
AEGIS SCIENCES CORPORATION	32	6,825	651	9%	7,508
WESTSIDE REGIONAL MED CTR	2	6,448	1,047	14%	7,497
AVECINA MEDICAL - SOUTHSIDE BLVD	17	7,068	327	4%	7,412
MERCY HOSPITAL A CAMPUS OF PLANTATION GEN HOSP LAB	1	6,148	1,248	17%	7,397
GULF COAST MEDICAL CENTER MICROLAB		5,730	1,585	22%	7,315
REAL DIAGNOSTICS	77	6,591	494	7%	7,162
THE VILLAGES REGIONAL HOSPITAL		6,665	473	7%	7,138
HALIFAX MEDICAL CENTER LAB	32	6,090	960	14%	7,082
PALMS WEST HOSPITAL LAB	2	6,061	1,000	14%	7,063
FLORIDA HOSPITAL HEARTLAND MED CTR CLINICAL LAB	33	6,250	735	10%	7,018
QUEST DIAGNOSTICS - WEST HILLS	21	6,713	271	4%	7,005
CORAL GABLES HOSPITAL CLINICAL LABORATORY		5,815	1,189	17%	7,004
WEST BOCA MEDICAL CENTER LAB		6,385	560	8%	6,945

# **COVID-19: testing by laboratory**

Data through Oct 29, 2020 verified as of Oct 30, 2020 at 09:25 AM

Data in this report are provisional and subject to change.

Reporting lab	Inconclusive	Negative	Positive	Percent positive	Total
WEST FLORIDA HOSPITAL LAB		5,688	1,237	18%	6,925
MANATEE MEMORIAL HOSPITAL		6,356	564	8%	6,920
MEDICAL CENTER OF TRINITY CLINICAL LABORATORY		6,250	614	9%	6,864
BAPTIST HOSPITAL OF MIAMI MOLECULAR DIAGNOSTICS	58	5,901	847	12%	6,806
ADVENTHEALTH WESLEY CHAPEL	14	6,306	467	7%	6,787
UHEALTH CORAL GABLES/LENNAR MED CTR	2	6,395	285	4%	6,682
Capital Regional Medical Ctr		5,473	1,192	18%	6,665
REGIONAL MEDCIAL CENTER BAYONET POINT	2	6,263	384	6%	6,649
STS LAB 2 LLC	6	6,546	64	1%	6,616
LUMINUS DIAGNOSTICS		6,086	526	8%	6,612
HOLY CROSS HOSPITAL CLINICAL LAB	1	6,343	220	3%	6,564
PALM BEACH GARDENS MEDICAL CTR LAB		6,026	535	8%	6,561
AVENTURA HOSPITAL LAB		5,299	1,233	19%	6,532
BAPTIST HOSPITAL LABORATORY	4	5,546	949	15%	6,499
BLAKE MEDICAL CENTER		5,629	842	13%	6,471
NCH NORTH NAPLES HOSPITAL LAB	13	5,707	740	11%	6,460
HEALTH PARK MEDICAL CENTER CLINICAL LAB		5,408	1,026	16%	6,434
DOCTORS HOSPITAL	3	5,356	1,016	16%	6,375
WATSON CLINIC LLP MAIN		5,475	785	13%	6,260
FLORIDA HOSPITAL FLAGLER	29	5,788	376	6%	6,193
CLEVELAND CLINIC TRADITION HOSPITAL		5,791	347	6%	6,138
QUEST DIAGNOSTICS NICHOLS INSTITUTE - SJC (ELR)	35	5,168	791	13%	5,994
INFORM DIAGNOSTICS, INC		5,571	274	5%	5,845
AVECINA MEDICAL JULINGTON	5	4,965	811	14%	5,781
FLORIDA MEDICAL CENTER - A CAMPUS OF NORTH SHORE	2	4,974	691	12%	5,667
NORTH SHORE MEDICAL CENTER		4,626	1,014	18%	5,640
LAKE CITY MEDICAL CENTER		4,520	1,107	20%	5,627
FLORIDA HOSPITAL ZEPHYRHILLS	10	5,219	378	7%	5,607
CORAL SPRINGS MED CTR		5,101	502	9%	5,603
PLANTATION GENERAL HOSPITAL		4,586	946	17%	5,532
FLORIDA HOSPITAL DELAND	10	4,776	721	13%	5,507
FLORIDA HOSPITAL OF CARROLLWOOD	22	4,892	582	11%	5,496
BROWARD HEALTH NORTH CLINICAL LABORATORY		4,818	636	12%	5,454
NORTHSIDE HOSPITAL AND HEART INSTITUTE		4,903	548	10%	5,451
ACCESS MEDICAL LABORATORIES		3,713	1,721	32%	5,434
NEMOURS CHILDRENS HOSPITAL		5,252	162	3%	5,414
MARTIN HOSPITAL SOUTH LAB		4,966	279	5%	5,245
ALL CHILDREN'S HOSPITAL LAB		4,882	253	5%	5,135
CENTRAL FLORIDA REGIONAL HOSPITAL		4,596	475	9%	5,071
CLEVELAND CLINIC MARTIN SOUTH HOSPITAL	1	4,645	410	8%	5,056
VISTA CLINICAL	4	2,772	2,196	44%	4,972
UNITED CLINICAL LABORATORY LLC	2	4,129	839	17%	4,970
NIGHT LITE PEDIATRICS URGENT CARE	1	4,312	627	13%	4,940
NIGHT LITE PEDIATRICS	4	3,727	1,202	24%	4,933
OCALA REGIONAL MEDICAL CENTER		4,348	531	11%	4,879
NONA SCIENTIFIC	4	3,977	765	16%	4,746

# **COVID-19: testing by laboratory**

Data through Oct 29, 2020 verified as of Oct 30, 2020 at 09:25 AM

Data in this report are provisional and subject to change.

Reporting lab	Inconclusive	Negative	Positive	Percent positive	Total
BAPTIST MEDICAL CENTER - BEACHES		4,362	293	6%	4,655
WEST PALM HOSPITAL LAB		4,238	385	8%	4,623
GULF COAST MEDICAL CENTER LAB		3,809	805	17%	4,614
LEON MEDICAL CENTERS LLC		3,761	735	16%	4,496
BAYFRONT MEDICAL CENTER	13	3,440	1,027	23%	4,480
FULGENT DIAGNOSTICS	92	4,102	255	6%	4,449
MEMORIAL HOSPITAL WEST LABORATORY SERVICES	13	3,948	441	10%	4,402
MORTON PLANT-MEASE	1	3,942	291	7%	4,234
LAKEWOOD RANCH MEDICAL CENTER		3,903	303	7%	4,206
MOFFITT CANCER CENTER	6	4,119	79	2%	4,204
ST JOSEPHS NORTH HOSPITAL LAB		3,700	408	10%	4,108
POINCIANA MEDICAL CENTER		3,193	890	22%	4,083
MEMORIAL HOSPITAL MICRO		3,754	274	7%	4,028
WEST MARION COMMUINITY HOSPTIAL LAB		3,558	466	12%	4,024
IMPERIAL POINT MEDICAL CENTER		3,673	311	8%	3,984
HEALTHQUEST ESOTERICS		2,868	1,104	28%	3,972
FLORIDA HOSPITAL FISH MEMORIAL	18	3,501	444	11%	3,963
CARDIOTROPIC LABS	83	3,123	724	18%	3,930
ANNE BATES LEACH EYE HOSPITAL/ ABLEH MICROBIOLOGY LABORATORY		3,851	64	2%	3,915
ST LUCIE MEDICAL CENTER		3,140	685	18%	3,825
LABSTAT LLC	1	3,667	62	2%	3,730
BAPTIST MEDICAL CENTER - NASSAU		3,523	161	4%	3,684
SOUTH FLORIDA BAPTIST HOSPITAL MICRO	2	3,142	487	13%	3,631
AVERO DIAGNOSTICS - IRVING		3,390	204	6%	3,594
WALGREENS OAKLAND PARK	6	3,243	332	9%	3,581
OVIEDO MEDICAL CENTER		3,085	362	11%	3,447
NEW YORK STATE ELR - SUNRISE MEDICAL LABORATORIES		3,364	79	2%	3,443
CLEVELAND CLINIC MARTIN NORTH HOSPITAL		3,119	315	9%	3,434
FLORIDA HOSPITAL NORTH PINELLAS	11	3,118	213	6%	3,342
FORT WALTON BEACH MEDICAL CENTER		2,946	391	12%	3,337
FLORIDA LABORATORY ANALYSIS		2,964	327	10%	3,291
ST PETERSBURG GENERAL HOSPITAL		2,685	555	17%	3,240
HIALEAH HOSPITAL	4	2,636	600	19%	3,240
PHYSICIANS REGIONAL MEDICAL CENTER - PINE RIDGE RD		2,665	556	17%	3,221
WESTCHESTER HOSPITAL	23	2,627	491	16%	3,141
QUEST DIAGNOSTICS - ATLANTA	4	2,785	347	11%	3,136
HOLIDAY CVS LLC		2,981	116	4%	3,097
UNIVERSITY HOSPITAL AND MEDICAL CENTER		2,385	696	23%	3,081
GENOVA DIAGNOSTICS LABORATORY	8	2,848	143	5%	2,999
GENE BY GENE, GENOMICS RESEARCH CENTER LAB	34	2,847	75	3%	2,956
SOUTH BAY HOSPITAL CLINICAL LAB		2,597	317	11%	2,914
ARCPOINT LABS - FORT MYERS	2	2,554	272	10%	2,828
CARDIOPATH	1	2,612	145	5%	2,758
UNKNOWN	3	1,935	797	29%	2,735
KD MEDICAL CHOICE LLC		2,462	254	9%	2,716
BAPTIST NORTH EMERGENCY CENTER		2,116	581	22%	2,697

Data in this report are provisional and subject to change.

Reporting lab	Inconclusive	Negative	Positive	Percent positive	Total
MEASE DUNEDIN HOSPITAL	4	2,427	219	8%	2,650
PUTNAM COMMUNITY MEDICAL CENTER		2,368	279	11%	2,647
WALGREEN CO	2	2,297	307	12%	2,606
MEDCOMP SCIENCES LLC	29	1,308	1,254	48%	2,591
RAULERSON HOSPITAL		2,185	396	15%	2,581
MEMORIAL HOSPITAL- MIRAMAR	12	2,345	189	7%	2,546
P4 CLINICAL, LLC	31	2,273	230	9%	2,534
ADVENTHEALTH OCALA LABORATORY		2,124	386	15%	2,510
PALMS OF PASADENA HOSPITAL		2,240	267	11%	2,507
DOCTORS HOSPITAL OF SARASOTA CLINICAL LABORATORY		2,236	245	10%	2,481
QUEST DIAGNOSTICS LENEXA	19	2,220	224	9%	2,463
BAYFRONT HEALTH - ST PETERSBURG CLINICAL LAB	2	2,328	120	5%	2,450
INDIAN RIVER PATHOLOGY LLC		2,170	190	8%	2,360
CITRUS MEMORIAL HOSPITAL LABORATORY		2,076	208	9%	2,284
MIDWAY SPECIALTY CARE CENTER DIAGNOSTICS	27	2,083	161	7%	2,271
WALGREENS ORLANDO	1	1,989	265	12%	2,255
SYNERGY LABORATORIES	7	2,047	195	9%	2,249
BAPTIST MEDICAL PLAZA AT WEST KENDALL		1,979	237	11%	2,216
TWIN CITIES HOSPITAL	1	1,989	204	9%	2,194
BETHESDA HOSPITAL WEST		1,986	177	8%	2,163
AVENTUS BIOLABS	1	1,605	550	26%	2,156
LEE HEALTH COCONUT POINT CLINICAL LAB	2	1,674	385	19%	2,061
MEMORIAL HOSPITAL PEMBROKE	3	1,822	224	11%	2,049
SELECT LABORATORIES MARION COUNTY, LLC.	3	1,853	109	6%	1,965
UNIVERSITY OF MIAMI HOSPITAL & CLINICS	2	1,877	78	4%	1,957
BARTOW REGIONAL MEDICAL CENTER	1	1,672	248	13%	1,921
CLARITY LAB SOLUTIONS		1,702	200	11%	1,902
DOC SMILEY'S URGENT CARE		1,705	193	10%	1,898
LAKESIDE MEDICAL CENTER		1,467	424	22%	1,891
LOWER KEYS MEDICAL CENTER		1,642	176	10%	1,818
ADVENTHEALTH LAB	1	1,459	358	20%	1,818
ACUTIS DIAGNOSTICS	15	1,584	188	11%	1,787
PHYSICIANS REGIONAL MEDICAL CENTER - COLLIER BLVD	1	1,322	383	22%	1,706
ENGLEWOOD COMMUNITY HOSPITAL		1,603	101	6%	1,704
SACRED HEART-EMERALD COAST		1,463	239	14%	1,702
BMCT Molecular Diagnostics Subsection		1,394	277	17%	1,671
AMELIA URGENT CARE		1,185	479	29%	1,664
QUEST DIAGNOSTICS WOOD DALE	5	1,539	118	7%	1,662
BAPTIST MEDICAL PLAZA AT COUNTRY WALK		1,479	174	11%	1,653
THE CENTER FOR URGENT CARE	2	1,346	268	17%	1,616
MINUTECLINIC LLC #3703		1,412	184	12%	1,596
HOLIDAY CVS LLC DBA CVS PHARMACY #5154		1,570	15	1%	1,585
HIGHLANDS REGIONAL MEDICAL CENTER		1,307	273	17%	1,580
LABCORP RTP	1	715	853	54%	1,572
	4	0		0 170	1,012
CernerELR_Advent	4	1,489	73	5%	1,562

# **COVID-19: testing by laboratory**

Data through Oct 29, 2020 verified as of Oct 30, 2020 at 09:25 AM

Data in this report are provisional and subject to change.

Reporting lab	Inconclusive	Negative	Positive	Percent positive	Total
OPTEO LABORATORY		1,506	31	2%	1,537
MEDEXPRESS URGENT CARE	1	1,079	435	29%	1,515
GULF BREEZE HOSPITAL LAB	3	1,314	177	12%	1,494
URGENT CARE CURE	2	1,358	118	8%	1,478
BAYFRONT HEALTH SEVEN RIVERS		1,417	51	3%	1,468
TALLAHASSEE PRIMARY CARE ASSOCIATES		1,351	114	8%	1,465
MARINERS HOSPITAL		1,335	121	8%	1,456
CENTRA CARE - WATERFORD LAKES		1,100	355	24%	1,455
LABCORP	2	920	515	36%	1,437
BAYFRONT HEALTH PORT CHARLOTTE CLINICAL LAB		1,370	66	5%	1,436
QUEST DIAGNOSTICS - MIRAMAR	7	381	1,045	73%	1,433
SPORTS DRUG TESTING LABORATORY	11	1,377	27	2%	1,415
ANGEL KIDS PEDIATRICS		1,353	37	3%	1,390
PATIENTS CHOICE LABORATORIES		821	568	41%	1,389
FLORIDA HOSPITAL OCALA		1,321	46	3%	1,367
BAYFRONT HEALTH VENICE REGIONAL MEDICAL LAB SERVICES		1,274	82	6%	1,356
BAPTIST MEDICAL PLAZA AT MIAMI LAKES		1,135	220	16%	1,355
SANTA ROSA MEDICAL CENTER CLINICAL LAB		1,284	59	4%	1,343
ISPM LABS, LLC DBA CAPSTONE DIAGNOSTICS, LLC		1,326	14	1%	1,340
ST VINCENT'S MEDICAL CENTER - SOUTHSIDE		1,308	32	2%	1,340
GENUS3		1,289	51	4%	1,340
BAPTIST MEDICAL PLAZA AT WESTCHESTER		1,183	152	11%	1,335
VIKOR SCIENTIFIC	2	823	508	38%	1,333
DESOTO MEMORIAL HOSPITAL CLINICAL LABORATORY	3	1,151	176	13%	1,330
BAPTIST EMERGENCY CENTER OAKLEAF		1,103	212	16%	1,315
BAYFRONT HEALTH BROOKSVILLE		1,107	202	15%	1,309
BAPTIST MEDICAL PLAZA AT DORAL URGENT CARE CENTER		1,123	175	13%	1,298
UHEALTH DEERFIELD BEACH/UMSYLVESTER DEERFIELD BEACH LABORATORY	3	1,246	46	4%	1,295
MINUTECLINIC		1,151	135	10%	1,286
ATLANTIS URGENT CARE	1	661	593	47%	1,255
BAPTIST EMERGENCY CENTER CLAY		1,106	141	11%	1,247
FLOWERS HOSPITAL		1,130	112	9%	1,242
BAPTIST HEALTH EMERGENCY CENTER COUNTRY WALK	1	1,038	184	15%	1,223
CLINICORE		1,124	91	7%	1,215
CENTRA CARE SAINT CLOUD		1,053	143	12%	1,196
TAMPA COMMUNITY HOSPITAL		994	201	17%	1,195
BAPTIST MEDICAL PLAZA AT PEMBROKE PINES		1,029	99	9%	1,128
ORLANDO VA MEDICAL CENTER		859	246	22%	1,105
JACKSON HOSPITAL CLINICAL LABORATORY		967	137	12%	1,104
PHYSICIANS STAT LAB		319	765	71%	1,084
ADVANCE MEDICAL OF NAPLES		265	801	75%	1,066
AMERICAN FAMILY CARE		771	285	27%	1,056
BAPTIST HEALTH MEDICAL PLAZA AT CORAL SPRINGS		949	103	10%	1,052
ACCESS MEDICAL LABS		709	342	33%	1,051
ASSOCIATED PATHOLOGISTS, LLC	3	879	163	16%	1,045
ASSURANCE SCIENTIFIC LABORATORIES	1	844	199	19%	1,044

# **COVID-19: testing by laboratory**

Data through Oct 29, 2020 verified as of Oct 30, 2020 at 09:25 AM

Data in this report are provisional and subject to change.

Reporting lab	Inconclusive	Negative	Positive	Percent positive	Total
BAPTIST MEDICAL PLAZA AT TAMIAMI TRAIL		901	136	13%	1,037
PATHNOSTICS	1	114	904	89%	1,019
NEW YORK STATE ELR - NORTH SHORE LONG ISLAND JEWISH HEALTH		973	40	4%	1,013
Lake City HM		963	39	4%	1,002
AVECINA MEDICAL		738	261	26%	999
LMHS		902	85	9%	987
MINUTECLINIC LLC		860	122	12%	982
NXGEN MDX LLC	3	892	77	8%	972
CLINICAL REFERENCE LABORATORY		909	30	3%	939
BAPTIST HEALTH URGENT CARE AT WESTON		850	80	9%	930
BAPTIST HEALTH URGENT CARE AT PINECREST		853	74	8%	927
MEMORIAL HOSPITAL WEST	1	889	33	4%	923
SPARROW HEALTHCARE	2	739	160	18%	901
BAYCARE COMMUNITY HEALTH		887	12	1%	899
BAYFRONT HEALTH PUNTA GORDA CLINICAL LABORATORY		869	29	3%	898
CAPSTONE HEALTHCARE		605	291	32%	896
EGLIN AIRFORCE BASE LAB		510	382	43%	892
SANTA ROSA MEDICAL CENTER		625	259	29%	884
MARTIN MEMORIAL LABORATORY AT ST LUCIE WEST		791	82	9%	873
BARDMOOR LABORATORY	1	764	107	12%	872
BAPTIST MEDICAL PLAZA AT DAVIE URGENT CARE CENTER		769	103	12%	872
BAPTIST MEDICAL PLAZA AT BRICKELL		769	100	12%	869
LAB24 INC	3	224	632	74%	859
JW PLASTIC SURGERY		755	89	11%	844
EPN URGENT CARE NAPLES	2	718	115	14%	835
NEW YORK STATE ELR - NYU HOSPITALS CENTER CLINICAL LABORATORIES		815	19	2%	834
BAPTIST MEDICAL PLAZA AT CORAL GABLES URGENT CARE		756	74	9%	830
TOM LEE COMMUNITY HEALTH CENTER		533	294	36%	827
NCH NORTHEAST	5	599	222	27%	826
FLORIDA HOSPITAL ORLANDO		743	74	9%	817
AVECINA JULINGTON CREEK		768	43	5%	811
BAPTIST HEALTH URGENT CARE AT UNIVERSITY CENTRE		736	73	9%	809
VAMC ORLANDO		372	436	54%	808
ST VINCENTS CLAY COUNTY		775	26	3%	801
LABTECH DIAGNOSTIC		574	214	27%	788
COMMUNITY HEALTH NORTHWEST FLORIDA	2	623	151	19%	776
SCION LAB SERVICES LLC	2	742	27	4%	771
BAYFRONT HEALTH SPRING HILL		710	57	7%	767
EMERGENCY PHYSICIANS MEDICAL CENTER		28	709	96%	737
STEWARD REFERENCE LABORATORY		469	268	36%	737
QUEST	5	230	493	68%	728
DYNIX DIAGNOSTICS	2	518	204	28%	724
HEALTHLINK DIAGNOSTIC LABORATORIES		576	143	20%	719
BAPTIST MEDICAL PLAZA AT PALMETTO BAY		637	81	11%	718
NORTH FLORIDA PEDIATRICS-TALLAHASSEE		663	50	7%	713
DISNEY COVID TEST SITE		703	8	1%	711

Data through Oct 29, 2020 verified as of Oct 30, 2020 at 09:25 AM

Data in this report are provisional and subject to change.

Reporting lab	Inconclusive	Negative	Positive	Percent positive	Total
PHAROS HEALTH		550	159	22%	709
AMELIA EXPRESS CARE		507	191	27%	698
MEDARBOR DIAGNOSTICS	1	141	545	79%	687
BAPTIST HEALTH URGENT CARE AT KENDALL LAKES		601	84	12%	685
FLORIDA MEDICAL CLINIC	1	538	141	21%	680
MEDEXPRESS		474	206	30%	680
MINI ER ADULT AND PEDIATRIC URGENT CARE		574	98	15%	672
HISTOPATHOLOGY SERVICES, LLC		594	77	11%	671
NONE		283	385	58%	668
ELLENTON URGENT CARE		489	178	27%	667
ARCPOINT LABS OF TAMPA		551	115	17%	666
LEE MEMORIAL HOSPITAL LAB			657	100%	657
SUNRISE MEDICAL LABORATORIES	2	433	203	32%	638
PREMIER MEDICAL LABORATORY SERVICES	1	434	199	31%	634
CENTRA CARE		410	223	35%	633
BAPTIST HEALTH URGENT CARE AT SAWGRASS		570	54	9%	624
COASTAL MED URGENT CARE		104	514	83%	618
COASTAL LABORATORIES		518	94	15%	612
VENICE REGIONAL MEDICAL CENTER		547	62	10%	609
NEW YORK STATE ELR - LENCO MEDICAL LABORATORY		585	17	3%	602
PATIENTS FIRST - MAHAN DRIVE		164	433	73%	597
NCH HEALTHCARE SYSTEM MICROBIOLOGY LAB		1	590	100%	591
HOLIDAY CVS LLC DBA CVSPHARMACY #5155		570	16	3%	586
NORTHWEST FLORIDA COMMUNITY HOSPITAL	6	226	347	60%	579
MAVERICK LABS		409	169	29%	578
LAB CORP	1	271	305	53%	577
UAB HIGHLANDS LABORATORY		573	4	1%	577
SARKIS CLINICAL TRIALS		502	73	13%	575
ADVENT HEALTH CENTRA CARE: WATERFORD LAKES		479	84	15%	563
NEW YORK STATE ELR - DEPARTMENT OF CLINICAL LABS		556	5	1%	561
SYNERGY DIAGNOSTIC LABORATORY	13	501	38	7%	552
NITE LITE PEDIATRICS		224	319	59%	543
EXPRESS GENE MOLECULAR DIAGNOSTIC LABORATORY		2	538	100%	540
PATIENTS FIRST - THOMASVILLE ROAD		483	52	10%	535
HOLY CROSS HOSPITAL LABORATORY			522	100%	522
MICROGEN DX		160	353	69%	513
QUEST DIAGNOSTICS - IRVING	10	353	148	29%	511
PRIMEHEALTH URGENT CARE		380	123	24%	503
SOUTHEAST ALABAMA MEDICAL CENT		454	46	9%	500
ORLANDO VETERANS AFFAIRS MEDICAL CENTER		166	334	67%	500
ECCOLAB GROUP	1	138	353	72%	492
POINT OF CARE TESTING SITE		464	15	3%	479
AMERICAN FAMILY CARE PACE		306	172	36%	478
NCF DIAGNOSTICS & DNA TECHNOLOGIES	14	171	293	61%	478
BAPTIST HEALTH URGENT CARE MIAMI BEACH		423	54	11%	477
JAY HOSPITAL CLINICAL LABORATORY		371	105	22%	476

Data through Oct 29, 2020 verified as of Oct 30, 2020 at 09:25 AM

Data in this report are provisional and subject to change.

Reporting lab	Inconclusive	Negative	Positive	Percent positive	Total
SUNCOAST PATHOLOGY ASSOCIATES		437	36	8%	473
TEMPUS CLINICAL LABORATORY	2	435	34	7%	471
GESSLER CLINIC		151	319	68%	470
HEALTHLINK DIAGNOSTIC LABORATORIES INC		430	38	8%	468
BAPTIST MD ANDERSON CANCER CENTER		452	3	1%	455
SHORELINE PHYSICIAN GROUP		327	126	28%	453
VERITOR		409	41	9%	450
PANCARE OF FLORIDA, INC			447	100%	447
GULF COAST MOLECULAR LABORATORIES	10	356	64	15%	430
CLARITY LABS		358	62	15%	420
MOLECULAR INFECTIOUS DISEASES		409	6	1%	415
NEW YORK STATE ELR - MOUNT SINAI LABORATORY		397	16	4%	413
WALGREENS COVID-19 TESTING	1	329	73	18%	403
ADVENT HEALTH CENTRA CARE		111	292	72%	403
TENNESSEE DOH - NASHVILLE	2	357	42	10%	401
QUEST DIAGNOSTICS NICHOLS INSTITUTE	5	374	17	4%	396
FLAGLER HOSPITAL	7	21	366	93%	394
MEMORIAL PEMBROKE 24/7 CARE CENTER		297	94	24%	391
LABCORP TAMPA	1	69	316	82%	386
DAVITA LABS		348	37	10%	385
NEW YORK STATE ELR - QUEST DIAGNOSTICS NICHOLS	3	337	34	9%	374
HOLMES REGIONAL MEDICAL CENTER		4	369	99%	373
MACDILL AFB 6TH MEDICAL GROUP		358	10	3%	368
ADVENTHEALTH CENTRA CARE MOUNT DORA		199	168	46%	367
NAPLES URGENT CARE	1	304	58	16%	363
BAYA URGENT CARE		5	355	99%	360
CARENOW URGENT CARE		250	107	30%	357
GARCIA CLINICAL LABORATORY		19	335	95%	354
HENDRY REGIONAL MEDICAL CENTER		106	248	70%	354
INFORM DIAGNOSTICS		349	5	1%	354
EMERALD COAST URGENT CARE, LLC		224	129	37%	353
THERADOC		152	193	56%	345
NEW YORK STATE ELR - NEW YORK HOSPITAL LABORATORIES	1	332	9	3%	342
DYNIX DIAGNOSTIX		311	31	9%	342
SELECT REFERENCE LABORATORIES, LLC	1	325	11	3%	337
BAY MEDICAL CENTER SACRED HEART HEALTH SYSTEM		245	90	27%	335
RIVER GARDEN HEBREW HOME FOR THE AGED		325	10	3%	335
MINUTECLINIC, LLC DBA MINUTECLINIC #4717		329	5	1%	334
BAYSHORE DIAGNOSTICS		296	34	10%	330
NEW PLANT CITY FAMILY CARE	1	170	158	48%	329
SMA SPECIALITY MEDICAL LAB		96	231	71%	327
VETERANS AFFAIRS MEDICAL CENTER LAB		13	312	96%	325
INTERLACHEN PEDIATRICS		309	13	4%	322
LEHIGH REGIONAL MEDICAL CENTER LAB		294	22	7%	316
MY CLINICAL LAB		222	91	29%	313
POINT OF CARE		191	121	39%	312

Data through Oct 29, 2020 verified as of Oct 30, 2020 at 09:25 AM

Data in this report are provisional and subject to change.

Reporting lab	Inconclusive	Negative	Positive	Percent positive	Total
NEW YORK STATE ELR - NEW YORK PRESBYTERIAN HOSPITAL CUMC CLINICAL		298	13	4%	311
NEW YORK STATE ELR - ENZO CLINICAL LABS INC	1	305	4	1%	310
SACRED HEART HOSPITAL ON THE GULF		236	72	23%	308
MINUTECLINIC LLC # 0709		261	47	15%	308
ADVENT HEALTH -TAMPA		109	198	64%	307
NEW YORK STATE ELR - ARUP LABORATORIES INC		300	7	2%	307
CAREFAST+		271	32	11%	303
CORE DIAGNOSTIC LABORATORIES LLC		220	77	26%	297
AMERICA FAMILY CARE		245	48	16%	293
QUEST DIAGNOSTIC CLINICAL LABORATORIES	2	273	17	6%	292
SANFORD REFERENCE LAB		279	11	4%	290
EUROFINS NTD, LLC		259	30	10%	289
AUBURN UNIVERSITY MEDICAL CLINIC		227	62	21%	289
GENESIS MEDICAL LABORATORY MIAMI FL.		80	205	72%	285
BAYFRONT HEALTH ER CITRUS HILLS		266	17	6%	283
FLO-MEDILAB SERVICES		81	202	71%	283
MID-FLORIDA PATHOLOGY		219	62	22%	281
EMERALD COAST URGENT CARE LLC		228	53	19%	281
ARCPOINT LABS OF WEST PALM BEACH		2	279	99%	281
SIPARADIGM, DIAGNOSTIC INFORMATICS		273	4	1%	277
NORTH OKALOOSA MEDICAL CENTER		184	93	34%	277
GENESIS DIAGNOSTICS		201	69	26%	270
DOCTOR'S MEMORIAL HOSPITAL		173	94	35%	267
LABSTAT		101	165	62%	266
MIDWAY SPECIALTY CARE CENTER	3	163	97	37%	263
BALDWIN PEDIATRICS	1	248	13	5%	262
UAB UNIVERSITY OF ALABAMA HOSPITAL LAB		254	8	3%	262
BAY PINES VAMC CLINICAL LABORATORY		11	250	96%	261
BOCA BIOLISTICS REFERENCE LABORATORY	2	180	78	30%	260
BIOCEPT		247	13	5%	260
ANGEL KIDS PEDIATRICS-BARTRAM PARK		257	3	1%	260
SEBASTIAN RIVER MEDICAL CENTER		186	73	28%	259
FLORIDA WOMAN CARE LABORATORY LLC		232	26	10%	258
PENSACOLA PEDIATRICS		234	23	9%	257
PALM GARDEN OF OCALA		255	1	0%	256
LIFE CARE CENTER OF OCALA		256			256
NCF DIAGNOSTICS & DNA TECHNOLOGIES LAB	5	197	54	21%	256
PRUITT HEALTH-SANTA ROSA		254	1	0%	255
CAREFAST MURABELLA		227	28	11%	255
JAMES A. HALEY VETERANS MICRO LAB			255	100%	255
TYNDALL AFB		231	24	9%	255
Community_Health		218	36	14%	254
LIFE CARE CENTER OF ORANGE PARK		252	1	0%	253
PALACE NURSING HOME & REHAB CENTER		252			252
TREE HOUSE PEDIATRICS		232	19	8%	251
FLORIDA HOSPITAL WAUCHULA		158	93	37%	251

Data in this report are provisional and subject to change.

Reporting lab	Inconclusive	Negative	Positive	Percent positive	Total
ANGEL KIDS PEDIATRICS-BEACH BLVD		241	8	3%	249
US BIOTEK LABORATORIES	2	130	117	47%	249
PHYSICIANS PRIMARY CARE		235	13	5%	248
HEALTH CENTER OF PLANT CITY, THE		246	1	0%	247
NCH HEALTHCARE BONITA		173	74	30%	247
UR MEDICINE LABS- CENTRAL LABORATORY		240	6	2%	246
LIFE CARE CENTER OF PENSACOLA		241	4	2%	245
BIOCERNA LLC	8	181	55	23%	244
QUALITOX LABORATORIES		105	137	57%	242
VAMC GAINESVILLE		2	240	99%	242
ROSEWOOD HEALTHCARE & REHABILITATION CENTER		239	2	1%	241
MARTIN MEMORIAL MEDICAL CENTER LAB		126	114	48%	240
SPECIALTY HEALTH AND REHABILITATION CENTER		216	23	10%	239
AURORA DIAGNOSTICS BERNHARDT LABORATORIES PATHOLOGY SERVICE		189	50	21%	239
PLANTATION BAY REHABILITATION CENTER		233	5	2%	238
PRIMARY CARE OF THE TREASURE COAST		210	26	11%	236
USAFSAM/PHE		137	99	42%	236
MEDSCAN LABORATORY INC		139	97	41%	236
MEDFAST URGENT CARE			235	100%	235
PALMS MEDICAL GROUP	1	188	44	19%	233
RUSKIN HEALTH CENTER		140	93	40%	233
CENTRA CARE - SOUTH ORANGE		141	91	39%	232
ASCEND CLINICAL		227	4	2%	231
SANTA ROSA CENTER FOR REHABILITATION AND HEALING		228	2	1%	230
SOLARIS DIAGNOSTICS		91	137	60%	228
CENTRA CARE WINTER PARK		197	31	14%	228
PENSACOLA PEDIATRICS PA		171	55	24%	226
GOOD SAMARITAN		226			226
SANTA ROSA MEDICAL GROUP - DR MICHAEL BARBER		196	30	13%	226
C.W. BILL YOUNG VA MEDICAL CENTER		8	217	96%	225
PARAMOUNT URGENT CARE - WINDERMERE		166	55	25%	221
LEHIGH VALLEY GENOMICS			219	100%	219
PALMETTO SUBACUTE CARE CENTER		218			218
MINI ER AND URGENT CARE		151	66	30%	217
LAKE WALES MEDICAL CENTER INC		186	31	14%	217
QDX PATHOLOGY SERVICES		115	100	47%	215
POCONO MEDICAL CENTER		212			212
ADVENT HEALTH CARE CENTER CELEBRATION		200	12	6%	212
FLORIDA HOSPITAL HEARTLAND MED CTR LAKE PLACID		160	52	25%	212
MINUTECLINIC LLC 5852		183	28	13%	211
VAVA PARTNERS LLC		21	190	90%	211
NAVAL HOSPITAL - JACKSONVILLE		38	168	82%	206
PHYSICIANS REGIONAL WALK-IN		172	31	15%	203
MANOR AT CARPENTERS		193	9	4%	202
VANC WEST DALM LAD					
VAMC WEST PALM LAB		5	196	98%	201

Data in this report are provisional and subject to change.

Reporting lab	Inconclusive	Negative	Positive	Percent positive	Total
ADVENT HEALTH CENTRA CARE PALM COAST		36	164	82%	200
UNIVERSITY OF ALABAMA		196	4	2%	200
NEW YORK STATE ELR - EMPIRECITY LABORATORIES		182	17	9%	199
EMERALD SHORES HEALTH AND REHABILITATION		161	36	18%	197
UNIVERSITY OF WEST FLORIDA STUDENT HEALTH SERVICES		149	48	24%	197
CONSULATE HEALTH CARE OF WINTER HAVEN		196			196
ST JUDE CHILDREN'S RESEARCH HOSPITAL		185	11	6%	196
PARAMOUNT URGENT CARE - OVIEDO		93	101	52%	194
LAKE PORT SQUARE		184	10	5%	194
STAGEZERO LIFE SCIENCES INC		180	13	7%	193
PATHGROUP LABS LLC		90	102	53%	192
SOLARIS HEALTHCARE PARKWAY	1	188	1	1%	190
ADVENTHEALTH CENTRA CARE		10	180	95%	190
MACDILL AIR FORCE BASE		166	22	12%	188
CLEWISTON NURSING AND REHABILITATION CENTER		188			188
CHARLES AIESI CONSULTING INC		176	12	6%	188
FAST TRACK URGENT CARE CENTER		1	187	99%	188
LIFEBRITE	1	63	123	66%	187
FLORIDA HOSPITAL MEDICAL GROUP		161	26	14%	187
FAST TRACK URGENT CARE CENTER - CARROLLWOOD		1	185	99%	186
BUREAU OF CLINICAL LABORATORIES		152	33	18%	185
MC DIAGNOSTIC OF CONNECTICUT, PC #2220		159	25	14%	184
LIFE CARE PONTE VEDRA INC		182	1	1%	183
ASAP LAB LLC		95	86	48%	181
VALENCIA HILLS HEALTH AND REHABILITATION CENTER		177	2	1%	179
EDEN SPRINGS NURSING AND REHAB CENTER		175	4	2%	179
FISHERMENS HOSPITAL CLINICAL LAB		169	9	5%	178
BAPTIST HEALTH EXPRESS CARE AT KEY BISCAYNE		159	19	11%	178
PARAMOUNT URGENT CARE - ORLANDO		137	40	23%	177
BAPTIST HEALTH SOUTH FLORIDA		6	171	97%	177
NORTH FLORIDA PEDIATRICS - LAKE CITY		88	85	49%	173
GENESIS LABORATORY MANAGEMENT	1	120	52	30%	173
FULGENT GENETICS	2	139	32	18%	173
NEO GENOMICS - FORT MYERS	1	167	4	2%	172
ST ANNES NURSING CENTER		171			171
MINUTECLINIC LLC #3631		137	33	19%	170
MACDILL AFB HOSPITAL		151	19	11%	170
COASTAL PEDIATRIC GROUP		150	20	12%	170
COASTAL URGENT CARE		143	26	15%	169
AVELLINO LAB USA, INC	1	162	5	3%	168
NEW YORK STATE ELR - BIO REFERENCE LABORATORIES INC		167			167
ST. JAMES BAY HEALTH AND REHABILITATION CENTER		163	1	1%	164
CLIFFORD CHESTER SIMS VA NURSING HOME		160	2	1%	162
BRADENTON HEALTH CARE		162			162
CVS PHARMACY NO 7881		158	3	2%	161
FLORIDA CLINICAL LABORATORY-BIOREFERENCE LABORATORIES		53	107	67%	160

Data through Oct 29, 2020 verified as of Oct 30, 2020 at 09:25 AM

Data in this report are provisional and subject to change.

Reporting lab	Inconclusive	Negative	Positive	Percent positive	Total
UNKNOWN - BAD FACILITY CODE		69	91	57%	160
ROSEN MEDICAL CENTER		144	15	9%	159
BLOCK, NATION, CHASE, AND SMOLEN FAMILY MEDICINE		125	33	21%	158
GATEWAY/ADVENT CENTRA CARE		2	156	99%	158
WUESTHOFF REF LABORATORY			158	100%	158
AVECINA OAKLEAF		131	26	17%	157
TIDE LABORATORIES		133	23	15%	156
BENTON PEDIATRICS INC		137	18	12%	155
THE MANOR AT CARPENTERS		123	32	21%	155
MED FAST URGENT CARE CENTER		3	151	98%	154
HEALTH FIRST-HOLMES REGIONAL		1	152	99%	153
ST ANDREWS BAY SKILLED NURSING &		153			153
COMMUNITY HEALTH CENTERS OF PINELLAS, INC.		3	149	98%	152
BLOUNTSTOWN REHABILITATION CENTER LLC		151	1	1%	152
ADVENTHEALTH CENTRA CARE WESLEY CHAPEL			151	100%	151
CHIPOLA HEALTH AND REHAB		151			151
VAMC BAY PINES		3	147	98%	150
PCB CLINIC		106	44	29%	150
PROTEUS MOLECULAR AND CLINICAL LAB	1	119	29	19%	149
DIAMOND RIDGE		147	1	1%	148
VAMC LAKE CITY		52	96	65%	148
MEDICAL VB		131	13	9%	144
BOND CLINIC		41	102	71%	143
USA HEALTH UNIVERSITY HOSPITAL CLINICAL LABORATORY	1	139	2	1%	142
MINUTECLINIC LLC #4415		119	22	16%	141
ADVENTHEALTH CENTRA CARE OVIEDO		63	77	55%	140
ENGLEWOOD HEALTHCARE AND REHABILITATION CENTER		140			140
WILLISTON CARE CENTER		139			139
MALABAR/ADVENT CENTRA CARE		3	135	98%	138
ACCU REFERENCE MEDICAL LAB			138	100%	138
PPC-LAB EDI ORCHARD BI		129	8	6%	137
LIFE CARE CENTER OF HILLIARD		131	4	3%	135
IRL MARKET LAB ALACHUA		104	31	23%	135
MEDONE URGENT CARE CENTER		39	96	71%	135
LABORATORY SPECIALISTS OF MICHIGAN		19	116	86%	135
VISTA		34	101	75%	135
FAWCETT MEMORIAL HOSPITAL-LAB		39	95	71%	134
LYNN HAVEN SPORTS COMPLEX-WALKON CLINIC		18	115	86%	133
DEPARTMENT OF VETERANS AFFAIRS JAMES A. HALEY VETERANS HOSPITAL			133	100%	133
PORT ST LUCIE REHABILITATION AND HEALTHCARE		98	35	26%	133
AMERICAN PATHOLOGY PARTNERS		132	1	1%	133
ADVENTHEALTH CENTRA CARE ALTAMONTE SPRINGS		77	55	42%	132
NIGHT LITE PEDIATRICS WINTER GARDEN		113	19	14%	132
INTEGRATED REGIONAL LABORATORIES		119	12	9%	131
Quest Diag Unspecifd		84	46	35%	130
BIOREFERENCE LABORATORIES	1	51	78	60%	130

Data in this report are provisional and subject to change.

Reporting lab	Inconclusive	Negative	Positive	Percent positive	Total
HOSPITAL FOR SPECIAL SURGERY		129	1	1%	130
MEMPHIS PATHOLOGY LABORATORY	1	124	5	4%	130
REHABILITATION CENTER OF LAKE CITY		127	2	2%	129
THE MANOR AT BLUE WATER BAY		129			129
KEYSTONE REHAB		129			129
CITRUS HEALTH AND REHAB		111	18	14%	129
BMHSI-AEL MICROBIOLOGY LABORATORY	2	102	25	19%	129
ADVENTHEALTH CENTRA CARE LAKE MARY		51	77	60%	128
KEY WEST HEALTH AND REHAB		124	4	3%	128
MANOR AT BLUEWATER BAY		128			128
NORTH SHORE LIJ URGENT CARE PC		122	4	3%	126
PALM BEACH COUNTY HEALTH DEPT LAB	1	122	2	2%	125
CENTRACARE		17	107	86%	124
LABCORP OF AMERICA	2	84	38	31%	124
GENE BY GENE		61	63	51%	124
REFUAH HEALTH CENTER LABORATORY		120	3	2%	123
LABORATORY OF FLORIDA		80	43	35%	123
LIFE CARE CENTER OF ALTAMONTE SPRINGS		102	20	16%	122
TITUSVILLE/ADVENT CENTRA CARE			121	100%	121
PARKVIEW HEALTH		121			121
CONSULATE HEALTHCARE OF KISSIMMEE		120	1	1%	121
THE CLUB AND REHABILITATION CENTER		119	1	1%	120
Point of Care Testing		74	46	38%	120
MIAMI VA HEALTHCARE SYSTEM			119	100%	119
BAYFRONT		75	44	37%	119
MILLENNIUM LAB SERVICES			116	100%	116
PREMIER PLACE AT THE GLENVIEW		110	5	4%	115
VILLAGE DOCTORS FAMILY MEDICAL CENTER OF		96	18	16%	114
GENETWORKX		16	98	86%	114
CENTRA CARE – AZALEA PARK		58	56	49%	114
ST JOHN'S NURSING CENTER		113	1	1%	114
APP-UNIPATH, LLC		112	2	2%	114
ELLENTON PEDIATRICS		105	8	7%	113
W FRANK WELLS NURSING HOME		112	1	1%	113
WOODLANDS MEDICAL SPECIALISTS		103	9	8%	112
ALLIED HEALTH FORT PIERCE		112			112
PRUITT HEALTH		110	2	2%	112
MEDICAL DIAGNOSTICS LABORATORIES,INC		18	93	84%	111
LEON MEDICAL CENTER		7	104	94%	111
COASTAL HEALTH AND REHAB		110			110
TIMBERRIDGE NURSING HOME & REHAB		83	26	24%	109
FLORIDA GULF COAST UNIVERSITY			108	100%	108
ADVANCED MEDICAL CENTER		86	22	20%	108
LONGWOOD HEALTH AND REHABILITATION CENTER		103	4	4%	107
CAYUGA MEDICAL CENTER AT ITHACA		103	3	3%	106
HERON POINTE HEALTH AND REHABILITATION		106			106

Data through Oct 29, 2020 verified as of Oct 30, 2020 at 09:25 AM

Data in this report are provisional and subject to change.

Reporting lab	Inconclusive	Negative	Positive	Percent positive	Total
UNITED CLINICAL LABORATORIES		104	1	1%	105
FHMG-FLORIDA HOSPITAL MEDICAL GROUP		88	17	16%	105
ADVENT HEALTH CENTRA CARE LONGWOOD		22	83	79%	105
ARCPOINT LABS OF ORANGE PARK		100	5	5%	105
TIMBER CREEK PEDIATRICS		104			104
PALM BAY HOSPITAL		2	102	98%	104
MAYFLOWER RETIREMENT CENTER		104			104
BAYFRONT HEALTH ER PINELLAS PARK	1	70	33	32%	104
BREVARD HEALTH ALLIANCE		5	98	95%	103
INTEGRITY LABORATORIES, LLC	1	25	77	75%	103
VAMC			103	100%	103
ORLANDO HEALTH EMERGENCY DEPARTMENT		97	6	6%	103
BAYSIDE HEALTH AND REHABILITATION CENTER		102			102
AMERICAN RESEARCH LABS		4	97	96%	101
BAY VIEW HEALTHCARE		82	19	19%	101
ADVENTHEALTH CENTRA CARE CARROLLWOOD		1	99	99%	100
GULF COAST VILLAGE		99	1	1%	100
ARCADIA HEALTH AND REHABILITATION CENTER		99			99
CONSULATE HEALTH CARE OF MELBOURNE		99			99
ALLSOUTH URGENT CARE			99	100%	99
UNIVERSITY MEDICAL CENTER SUITES		86	12	12%	98
PROHEALTH		1	97	99%	98
HEALTH CENTERS AT BRENTWOOD		96	1	1%	97
NEW YORK STATE ELR - QUEST DIAGNOSTICS INCORPORATED		91	6	6%	97
TGH		1	96	99%	97
UNIVERSITY OF TAMPA STUDENT HEALTH AND SHC CLINICAL LABORATORY		22	75	77%	97
NEIGHBORHOOD MEDICAL CENTER		92	5	5%	97
CAPE CANAVERAL HOSPITAL			96	100%	96
HEART OF FLORIDA REGIONAL MED CTR		32	64	67%	96
BRIDGEWATER PARK HEALTH AND REHAB		96			96
CENTRAL FLORIDA HEALTH CARE		46	49	52%	95
FLORIDA COMMUNITY HEALTH CENTERS INC			95	100%	95
FORT WALTON REHABILITATION CENTER		94	1	1%	95
GRAVITY DIAGNOSTICS, LLC		19	76	80%	95
THE TERRACE OF KISSIMMEE		79	15	16%	94
DIAGNOSTIC SOLUTIONS		3	91	97%	94
MINUTECLINIC DIAGNOSTIC OF RHODE ISLAND, LLC #729		91	3	3%	94
TREASURE COAST COMMUNITY HEALTH		88	6	6%	94
EMERALD COAST URGENT CARE		37	56	60%	93
GENE TOX WORLDWIDE	2	82	9	10%	93
AZALEA TRACE		89	2	2%	91
PALM GARDEN OF PORT SAINT LUCIE		90	1	1%	91
ADVENTHEALTH CENTRA CARE BRANDON		28	62	69%	90
SUWANNEE VALLEY NURSING CENTER		89			89
PARAMOUNT URGENT CARE VILLAGES		60	29	33%	89
REHABILITATION CENTER AT PARK PLACE		89			89

Data through Oct 29, 2020 verified as of Oct 30, 2020 at 09:25 AM

Data in this report are provisional and subject to change.

Reporting lab	Inconclusive	Negative	Positive	Percent positive	Total
GRAVITY DIAGNOSTICS		36	53	60%	89
AFC URGENT CARE ST. PETERSBURG		1	87	99%	88
AVERO DIAGNOSTICS		64	24	27%	88
BAYFRONT HEALTH PORT CHARLOTTE		22	65	75%	87
BAY BREEZE SENIOR LIVING AND REHABILITATION CENTER		87			87
PACIFIC ANALYTICS			86	100%	86
NORTH FLORIDA PEDIATRICS PA - SUWANNEE		41	45	52%	86
BAYA PHARMACY			86	100%	86
ADVENTHEALTH CARE CENTER WATERMAN		78	8	9%	86
ADVENTHEALTH CENTRA CARE SANFORD		27	59	69%	86
HARDEE MANOR HEALTH CARE CENTER		85	1	1%	86
NAVY HOSPITAL			85	100%	85
LEE COUNTY EMERGENCY MEDICAL SERVICE		79	6	7%	85
PROVIDENCE HOSPITAL LABORATORY		80	4	5%	84
SEMINOLE COUNTY HEALTH DEPARTMENT		66	17	20%	83
NORTH FLORIDA/SOUTH GEORGA VETERANS HEALTH SYSTEM			83	100%	83
FERNANDINA BEACH REHAB AND NURSING		83			83
WOMEN'S CARE FLORIDA LABORATORY		80	2	2%	82
MEDONE URGENT CARE AT ST. AUGUSTINE		2	80	98%	82
PADDOCK RIDGE		82			82
EXPRESS GENE MOLECULAR DIAGNOSTICS LABORATORY		1	81	99%	82
ROLLINS COLLEGE WELLNESS CENTER		5	77	94%	82
THE PAVILION FOR HEALTH CARE		72	10	12%	82
LABORATORY CORP OF AMERICA	2	32	47	58%	81
PERSONALIZED GENETIC TESTING		1	80	99%	81
WIMAUMA COMMUNITY HEALTH CENTER		64	16	20%	80
TRADITION MEDICAL CENTER LABORATORY		48	32	40%	80
ARTHREX MEDICAL CENTER		34	45	57%	79
NEW YORK STATE ELR - WESTCHESTER MEDICAL CENTER		78	1	1%	79
CLINICAL PATHOLOGY LABS		1	78	99%	79
HARDEE COUNTY HEALTH DEPARTMENT		55	23	29%	78
PPD	2	71	5	6%	78
BAPTIST PRIMARY CARE MANDARIN PEDIATRICS	1	75	2	3%	78
CRESTVIEW REHABILITATION CENTER		32	46	59%	78
NADAL PEDIATRICS - VICTORIA STREET (3385)		61	17	22%	78
FAST TRACK URGENT CARE CENTER - RIVERVIEW			78	100%	78
MINUTECLINIC DIAGNOSTIC OF MICHIGAN, PC #8029		76	1	1%	77
HURLBURT FIELD CLINIC		39	38	49%	77
QUEST INFECTIOUS DISEASE	1	72	4	5%	77
MEADOWCREST FAMILY PHYSICIANS		69	8	10%	77
NEW YORK STATE ELR - KALEIDA HEALTH CENTER FOR LABORATORY		73	4	5%	77
DEVANSH LAB WERKS INC		65	12	16%	77
ORANGE CITY NURSING AND REHAB		75	2	3%	77
DYNAMIC MEDICAL USA			76	100%	76
ADVENTHEALTH CENTRA CARE WINTER PARK		10	66	87%	76
325TH MEDICAL GROUP		19	57	75%	76

Data through Oct 29, 2020 verified as of Oct 30, 2020 at 09:25 AM

Data in this report are provisional and subject to change.

Reporting lab	Inconclusive	Negative	Positive	Percent positive	Total
NITE LITE PEDIATRICS - JACKSONVILLE		75			75
SUNPATH-MDL	4	36	35	47%	75
MAYO CLINIC LABS - ROCHESTER MAIN CAMPUS		72	3	4%	75
SMA SPECIALTY MEDICAL LAB		6	69	92%	75
LONGWOOD FAMILY PRACTICE		65	9	12%	74
EDGEWOOD NURSING CENTER		74			74
NEW YORK STATE ELR - MONTEFIORE MEDICAL CENTER LABORATORIES - MOSES		67	7	9%	74
DAVITA LABORATORY SERVICES		60	14	19%	74
CENTRA CARE HUNTER'S CREEK		30	44	59%	74
NOAH CLINICAL LABORATORY		63	11	15%	74
FAST TRACK URGENT CARE CENTER - WESTCHASE			73	100%	73
CONSULATE HEALTH CARE - LAKE MARY		72	1	1%	73
MOBILE INFIRMARY MED CENTER PATH LAB		65	8	11%	73
URGENT CARE OF THE PALM BEACHES, NORTH PALM BEACH			73	100%	73
OAKS OF KISSIMMEE HEALTH AND REHABILITATION CENTER		73			73
CONSULATE HEALTHCARE OF VERO BEACH	4	68	1	1%	73
HOLY CROSS HOSPITAL		1	72	99%	73
JEFFERY WEINZWEIG		2	70	97%	72
SHOAL CREEK REHABILITATION CENTER		71	1	1%	72
ADVENTHEALTH CENTRA CARE DAYTONA BEACH		33	39	54%	72
ABBOTT		50	21	30%	71
AFC URGENT CARE		3	68	96%	71
DOCTOR'S IN HOUSE LABORATORY		11	60	85%	71
ADVANCED LAB		67	4	6%	71
SCOTT LAKE HEALTH AND REHABILITATION CENTER		71			71
AMMON LABS		61	10	14%	71
COCOA BEACH/ADVENT CENTRA		6	65	92%	71
Highlands Regional Hospital		63	7	10%	70
CARENOW		51	19	27%	70
QPS, LLC		69	1	1%	70
THE PALACE NURSING AND REHABILITATION CENTER		70			70
ADVENTHEALTH CENTRA CARE DELAND		10	60	86%	70
LAB		25	45	64%	70
DONALD W ROBERTSON DO PA		51	19	27%	70
CBS LABORATORY		2	68	97%	70
FINLAY CLINICAL LABORATORY		24	46	66%	70
UNIVERSITY HEALTH SYSTEM INC		62	7	10%	69
SUNCOAST COMMUNITY HEALTH CENTERS PEDIATRICS		21	48	70%	69
KEYS AHEC SCHOOL MEDICAL CLINIC		66	3	4%	69
HIGHLANDS MEDICAL CENTER		67	2	3%	69
HERITAGE HEALTHCARE AND REHABILITATION CENTER		69			69
SPECTOR SCIENTIFIC LAB		3	66	96%	69
CAREMOUNT MEDICAL - PATHOLOGY		68			68
PARRISH MEDICAL CENTER		19	48	72%	67
BAPTIST PRIMARY CARE		47	20	30%	67
					67

Data through Oct 29, 2020 verified as of Oct 30, 2020 at 09:25 AM

Data in this report are provisional and subject to change.

Reporting lab	Inconclusive	Negative	Positive	Percent positive	Total
SIMED LABORATORY		55	11	17%	66
PINES OF SARASOTA GARDEN		66			66
SARAPATH DIAGNOSTICS			65	100%	65
SOUTH BALDWIN REGIONAL MEDICAL CENTER		62	3	5%	65
PRECISION HEALTH RESOURCES, LLC		57	8	12%	65
NEW YORK STATE ELR - WHITE PLAINS HOSPTIAL CENTER LAB		65			65
SIGNATURE HEALTHCARE OF NORTH FLORIDA		63	1	2%	64
BROWARD HEALTH MEDICAL CENTER		3	61	95%	64
HAVEN OF OUR LADY OF PEACE		64			64
HUNT CLUB PEDIATRIC ASSOCIATES, P.A.		48	15	24%	63
MEDEXPRESS CLEARWATER		2	61	97%	63
OUT OF STATE		40	23	37%	63
CENTRA CARE KIDS WINTER PARK		21	41	66%	62
EISENHOWER ARMY MEDICAL CENTER		58	4	6%	62
HIALEAH SHORES NURSING AND REHAB CENTER		62			62
PREMIER URGENT CARE OF BREVARD			62	100%	62
RIDGEWOOD DIAGNOSTIC LABORATORY		60	1	2%	61
HEALTH FIRST-PALM BAY		2	59	97%	61
STARKE FAMILY MEDICAL CENTER		53	8	13%	61
MEDIPATH		3	58	95%	61
DOH - INDIAN RIVER		58	3	5%	61
EXACT SCIENCES LABORATORIES, LLC		15	45	75%	60
LAB CORP TAMPA		3	57	95%	60
POINT WASHINGTON MEDICAL CLINIC		1	59	98%	60
MEDICAL FP - WHOLE FAMILY HEALTH CENTER		60			60
SMILEY MEDICAL GROUP		55	5	8%	60
NEW YORK STATE ELR - WADSWORTH HEALTH CENTER		56	3	5%	59
SOUTH GEORGIA MEDICAL CENTER		48	11	19%	59
PARKS HEALTHCARE & REHABILITATION CTR	3	55			58
RCA LABORATORY SERVICES – NEW YORK ELR		25	33	57%	58
GOLDEN GATE FAMILY CLINIC		1	57	98%	58
LABCORP BIRMINGHAM	1	7	50	86%	58
VA MEDICAL CENTER		7	51	88%	58
INTERNAL LAB		50	7	12%	57
LAB CORP RTP	1	3	53	93%	57
MINUTECLINIC LLC, #10357		56			56
ADVENTHEALTH CENTRA CARE TITUSVILLE		43	13	23%	56
MILLENIUM PHYSICIANS GROUP		1	55	98%	56
SEASIDE HEALTH AND REHABILITATION CENTER		1	55	98%	56
NEW YORK STATE ELR - STONY BROOK UNIVERSITY MEDICAL CENTER		52	4	7%	56
ADVENTHEALTH CENTRA CARE TEMPLE TERRACE		36	20	36%	56
EGLIN REGIONAL MEDICAL CENTER		15	40	73%	55
HUNTSVILLE HOSPITAL LABORATORY		42	13	24%	55
EMERALD COAST HOSPICE		55			55
VIERA HOSPITAL			55	100%	55
WHITE WILSON MEDICAL CENTER CLINIC		4	51	93%	55

Data through Oct 29, 2020 verified as of Oct 30, 2020 at 09:25 AM

Data in this report are provisional and subject to change.

Reporting lab	Inconclusive	Negative	Positive	Percent positive	Total
FAST TRACK URGENT CARE CENTER - SOUTH TAMPA			55	100%	55
QUICK CARE MED PL CR		52	2	4%	54
NORTH PORT REHAB, LLC		54			54
CLERMONT HEALTH AND REHAB		40	14	26%	54
CENTRAL BALDWIN IMMEDIATE CARE & FAMILY PRACTICE		40	13	25%	53
ED FRASER MEMORIAL HOSPITAL		23	30	57%	53
OPTUM LABS LLC		7	46	87%	53
MILLER BIOCONNECT		43	10	19%	53
ASCENSION SACRED HEART BAY LABORATORY		49	3	6%	52
JAMES A HALEY VETERAN'S HOSPITAL			52	100%	52
TIMBER RIDGE LABORATORY		49	3	6%	52
NEW YORK STATE ELR - NEW YORK CITY DEPARTMENT OF HEALTH & MENTAL		48	4	8%	52
FAST TRACK URGENT CARE CENTER - BRANDON			52	100%	52
VHA PUBLIC HEALTH REFERENCE LABORATORY- PALO ALTO		27	25	48%	52
SANFORD LABORATORIES		44	8	15%	52
LABFIRST - DEPARTMENT OF PATHOLOGY		51	1	2%	52
SARASOTA CO. HEALTH DEPT # 58		40	11	22%	51
NEW YORK STATE ELR - UNIVERSITY HOSPITAL, STONY BROOK SOUTHAMPTON		50	1	2%	51
CITRUS MEMORIAL HEALTH SYSTEM LAB		2	49	96%	51
LAB PLUS, LLC AT SAINT THOMAS WEST HOSPITAL		40	11	22%	51
PRIMECARE OF DOTHAN		35	15	30%	50
EAST ALABAMA MEDICAL CENTER LABORATORY		42	7	14%	49
P4 DIAGNOSTIX LABORATORY NETWORK		1	48	98%	49
DIAGNOSTIC LABORATORY OF OKLAHOMA		44	5	10%	49
ST VINCENT'S BIRMINGHAM LABORATORY		48	1	2%	49
MIAMI SHORES NURSING & REHAB		49			49
SOLARIS NORTH NAPLES		48	1	2%	49
UNIVERSITY OF MIAMI		1	48	98%	49
ADVENTHEALTH CENTRA CARE CITRUS PARK			49	100%	49
NXGEN MDX		19	30	61%	49
SPECIALITY LABORATORIES,INC		46	3	6%	49
PRIMARY CARE SERVICES AT INDIAN RIVER ESTATES		49			49
CENTRA CARE CONWAY		20	29	59%	49
LUTHERAN HAVEN		46	2	4%	48
ARCPOINT LABS		36	12	25%	48
SOUTH BALDWIN MEDICAL CENTER GULF SHORES		39	9	19%	48
FORT MYERS INTERNAL MEDICINE, LLC		44	4	8%	48
TACACHALE CLINICAL LABORATORY		48			48
BAY CENTER HURRICANE SHELTER		48			48
FIU-HEALTH AUXILIARY LABORATORY		43	5	10%	48
NITE LITE PEDIATRICS - PORT ST. LUCIE		42	6	13%	48
MD 365 MEDICAL CARE PLLC		47			47
ADVENT HEALTH CENTRA CARE- AZALEA PARK		46	1	2%	47
SUNCOAST OPTIMAL WELLNESS		3	44	94%	47
INTERLAB		1	46	98%	47
PREMIER PLACE HEALTHCARE AT THE GLENVIEW		46			46

Data in this report are provisional and subject to change.

Reporting lab	Inconclusive	Negative	Positive	Percent positive	Total
H LEE MOFFITT CANCER CENTER MICRO		46			46
ST. CLOUD MEDICAL GROUP		46			46
FLORIDA HEALTH CARE PLANS			46	100%	46
DOCTORS URGENT CARE		10	36	78%	46
AMELIA MEDICAL CARE		1	45	98%	46
EAST MANATEE FAMILY	1	1	44	96%	46
SOFT CELL LABORATORIES		44	2	4%	46
ASSOCIATED CLINICAL LABORATORIES		45	1	2%	46
FAST TRACK URGENT CARE CENTER - WESLEY CHAPEL			46	100%	46
WASHINGTON REHABILITATION AND NURSING CENTER		46			46
PRIMARY CARE SOUTH INC			45	100%	45
CSL PLASMA		15	30	67%	45
NEW YORK STATE ELR - ELMHURST HOSPITAL CENTER		43	2	4%	45
SOUTHPORT SQUARE HARBOUR HEALTH		45			45
ALLIANCE PEDIATRICS		24	21	47%	45
ADVENTHEALTH CENTRE CARE - KISSIMMEE		25	20	44%	45
GOVERNOR'S CREEK HEALTH & REHABILITATION		45			45
ACCU-REFERENCE MEDICAL LAB LLC		22	22	50%	44
NEW YORK STATE ELR - CATHOLIC HEALTH SYSTEM DEPT LABORATORY		43	1	2%	44
SOLARIS HEALTHCARE OSCEOLA		42	2	5%	44
ALLIANCE OF PHYSICIANS AGAINST COVID-19			44	100%	44
GENPATH			44	100%	44
ADVENT HEALTH CENTRA CARE LAKE MARY		1	43	98%	44
MOOSEHAVEN LIFE CARE CENTER		44			44
BIOREFERENCE LABORATORIES, INC.		23	20	47%	43
CHILDREN'S HOSPITAL OF ALABAMA		43			43
QUEST DIAGNOSTICS-N ST PETERSBURG-5TH			43	100%	43
SOLARIS HEALTHCARE IMPERIAL		43			43
ADVENT HEALTH CENTRA CARE - EAST ORLANDO		18	25	58%	43
ADVENT HEALTH CENTRA CARE- KID'S CARE		39	4	9%	43
SANDY RIDGE CENTER FOR REHABILITATION AND HEALING		42	1	2%	43
TIFFANY HALL NURSING AND REHAB		36	7	16%	43
BRANCH MEDICAL CLINIC			43	100%	43
AMERICAN FINNISH NURSING HOME		42			42
FLORIDA HOSPITAL NEW SMYRNA		4	37	90%	41
ADVENTHEALTH PALM COAST			41	100%	41
FHMG LAKE MARY PEDS		39	2	5%	41
QUOTIENT SCIENCES			41	100%	41
COMMUNITY HEALTH AND REHABILITATION CENTER		40	1	2%	41
SOLARIS HEALTHCARE DAYTONA		41			41
HEALTH FIRST CAPE CANAVERAL HOSPITAL			41	100%	41
CENTRA CRARE POINCIANA		19	22	54%	41
MIAMI BEACH COMMUNITY HEALTH CENTER			41	100%	41
PRIDE DIAGNOSTICS		24	16	40%	40
WEST GABLES HEALTH CARE CENTER		39	1	3%	40
AMERICAN FAMILY MEDICAL		34	6	15%	40

Data through Oct 29, 2020 verified as of Oct 30, 2020 at 09:25 AM

Data in this report are provisional and subject to change.

Reporting lab	Inconclusive	Negative	Positive	Percent positive	Total
NEW YORK STATE ELR - WILSON MEMORIAL REGIONAL MEDICAL CENTER		39	1	3%	40
ADVENTHEALTH CENTRA CARE LEE ROAD		20	20	50%	40
CLINICAL RESEARCH SEQUENCING PLATFORM		8	31	79%	39
MD LABS		18	21	54%	39
MEDEXPRESS VERO BEACH		16	23	59%	39
ARBOR TRAIL		39			39
HOPE HOSPICE AND COMMUNITY SERVICES INC	1	38			39
FINLAY CLINICAL LABORATORY INC		26	13	33%	39
ADVENTHEALTH CENTRA CARE ORMOND BEACH		20	19	49%	39
FIRST CHOICE PEDIATRICS SEMORAN		38			38
HEALTH CENTER AT BRENTWOOD		38			38
CHATHAM GLEN HEALTHCARE AND REHABILITATION CENTER		38			38
MAGNOLIA DIAGNOSTIC		1	37	97%	38
ARCPOINT LABS - BIRMINGHAM		32	6	16%	38
ASTON GARDENS AT PELICAN MARSH		37	1	3%	38
EXOSOME DIAGNOSTICS		36	2	5%	38
MEDICAL DIAGNOSTIC LAB		2	36	95%	38
QUEST DIAGNOSTICS INC.		6	31	84%	37
MINUTECLINIC DIAGNOSTIC OF SOUTH CAROLINA, LLC		34	3	8%	37
GENEDX		31	6	16%	37
ST FRANCIS HOSPITAL		31	6	16%	37
ADVENTHEALTH MEDICAL GROUP		35	2	5%	37
MEDFAST URGENT CARE CENTER			37	100%	37
NORTH SHORE UNIVERSITY HOSPITAL LABORATORY		35	2	5%	37
TROY REGIONAL MEDICAL CENTER		29	8	22%	37
CAPITAL REGIONAL MEDICAL CENTER		2	35	95%	37
ORLANDO HEALTH AND REHAB CENTER		4	33	89%	37
SIGNATURE HEALTHCARE AT THE COURTYARD		34	2	6%	36
AFC URGENT CARE SEMINOLE			36	100%	36
DOCTORS MEMORIAL FAMILY MEDICINE		1	35	97%	36
EXPRESS FAMILY CARE LAB			36	100%	36
SMA LAB		4	32	89%	36
ADVENTHEALTH CENTRA CARE ORANGE CITY		1	35	97%	36
NEW YORK STATE ELR - LENOX HILL HOSPITAL		32	4	11%	36
NEW YORK STATE ELR - ERIE COUNTY MEDICAL CTR CLINICAL LABS		36			36
NEW YORK STATE ELR - NEWYORK-PRESBYTERIAN/QUEENS DIAGNOSTIC		35	1	3%	36
SUNRISE DIAGNOSTIC LABORATORY			36	100%	36
LAKELAND REGIONAL HEALTH LAKE MIRIAM		3	32	91%	35
KENDALL REGIONAL MEDICAL CENTER LAB	3		32	91%	35
WELLNOW URGENT CARE PC		35			35
IRL		4	31	89%	35
ADVENT HEALTH FISH MEMORIAL		2	33	94%	35
FHMG_CTR FOR SENIOR HEALTH		30	5	14%	35
FIRST CHOICE URGENT CARE		10	25	71%	35
CENTRA CARE- WINTER GARDEN		4	31	89%	35
GROWING TOGETHER PEDIATRICS LLC		35			35

Data through Oct 29, 2020 verified as of Oct 30, 2020 at 09:25 AM

Data in this report are provisional and subject to change.

Reporting lab	Inconclusive	Negative	Positive	Percent positive	Total
BIODESIX, INC.		30	4	12%	34
MAKO MEDICAL LABORATORIES		7	27	79%	34
EXPERTUS LABORATORIES INC		13	21	62%	34
QUEST DIAGNOSTICS NICHOLS INSTITUTE- LPP		3	31	91%	34
JAMES A. HALEY VETERANS' HOSPITAL			34	100%	34
CVS PHARMACY			34	100%	34
LABCORP - MIAMI		4	30	88%	34
UNITED LABORATORY SERVICE		18	16	47%	34
PRIMARY CARE SERVICES AT ST ANDREWS ESTATES		33			33
BROAD INSTITUTE CLINICAL SEQUENCING RESEARCH PLATFORM	1	29	3	9%	33
AYERS NURSING AND REHABILITATION CENTER		33			33
PEDIATRIC CARE CENTER- JACKSONVILLE BEACH		11	22	67%	33
DOH-WEST PALM BEACH BRANCH LABORATORY		1	32	97%	33
PALM GARDEN OF VERO BEACH		33			33
PRECISION HEALTH SOLUTIONS LAB		7	26	79%	33
AHSE ROP		32	1	3%	33
DESOTO MEMORIAL HOSPITAL LAB			33	100%	33
ANY LAB TEST NOW		7	26	79%	33
BROWARD HEALTH CORAL SPRINGS EPIDEMIOLOGY DEPT			32	100%	32
MEDFAST URGENT CARE CENTERS		13	19	59%	32
RICARDO NAVARRO DO PA		30	2	6%	32
FHMG FLORIDA HOSPITAL MEDICAL GROUP		27	5	16%	32
RASHDA ALBIBI M.D. P.A.		30	2	6%	32
PEDIATRICS OF GREATER ORLANDO		27	5	16%	32
CLIFFORD CHESTER SIMS STATE VETERANS		32			32
BAYA PHARMACY EAST			32	100%	32
Diatherix Laboratories, LLC		17	15	47%	32
LIFE CARE CENTER AT WELLS CROSSING		19	13	41%	32
ALTAMONTE PEDIATRIC ASSOCIATES		30	2	6%	32
ST VINCENTS MEDICAL CENTER RIVERSIDE NURSING		4	28	88%	32
NEXT MOLECULAR ANALYTICS		2	30	94%	32
RDX BIOSCIENCE,			31	100%	31
ADVENTHEALTH CENTRA CARE UNIVERSITY		5	26	84%	31
QUEST DIAGNOSTIC INC	1	4	26	84%	31
CENTRA CARE UNIVERSITY			31	100%	31
POPLAR HEALTHCARE PLLC	1	10	20	65%	31
MV MEDICAL PRACTICE DBA PRIMARY URGENT CARE		31			31
ST. MARYS MEDICAL CENTER		1	30	97%	31
BAYSHORE PATHOLOGY		30	1	3%	31
QUEST DIAGNOSTICS-VERO BEACH-37TH ST		31			31
VA		15	16	52%	31
NEW YORK STATE ELR - BRONX LEBANON HOSPITAL-MEDICAL CENTER		30	1	3%	31
NEW YORK STATE ELR - ROCHESTER GENERAL HOSPITAL LABORATORY		30	1	3%	31
WESTMINSTER ST AUGUSTINE		31			31
FLORIDA KEYS PEDIATRICS & ADOLESCENT CENTER		31			31
MOLECULAR DIAGNOSTICS		1	29	97%	30

Data through Oct 29, 2020 verified as of Oct 30, 2020 at 09:25 AM

Data in this report are provisional and subject to change.

Reporting lab	Inconclusive	Negative	Positive	Percent positive	Total
PRMG - EAST NAPLES		23	7	23%	30
DOH		16	14	47%	30
ACCURATE DIAGNOSTIC LAB		29	1	3%	30
MEYER PEDIATRICS		23	7	23%	30
URGENT CARE TCMA			30	100%	30
PALM GARDEN OF WINTER HAVEN		16	14	47%	30
CENTRA CARE – APOPKA			29	100%	29
NEW YORK STATE ELR - SARATOGA HOSPITAL LABORATORY		28	1	3%	29
MOLECULAR TESTING LABS			29	100%	29
WUESTHOFF MEMORIAL HOSPITAL			29	100%	29
SUN COUNTRY PEDIATRICS PLLC		28	1	3%	29
TREASURE COAST MEDICAL ASSOCIATES			29	100%	29
KEYS MEDICAL GROUP			29	100%	29
LECONTE MEDICAL CENTER LAB		23	6	21%	29
P4CLINICAL P4CLINICAL	3	2	24	83%	29
WESTWOOD NURSING AND REHABILITATION		28	1	3%	29
PHYSICIAN PARTNERS PERRY		17	11	39%	28
SOLARIS HEALTHCARE CHARLOTTE HARBOR		28			28
HUNTINGTON HOSPITAL LABORATORY		27	1	4%	28
WELL HEALTH WORKS		28			28
FLORIDA HOSPITAL		21	7	25%	28
PATRICK AIR FORCE BASE		1	27	96%	28
UNIVERSITY OF MIAMI HEPATOLOGY DIAGNOSTIC LABORATORY			28	100%	28
MED FAST			28	100%	28
ARCPOINT LABS OF SARASOTA		1	27	96%	28
LONGLEAF DIAGNOSTIC LABORATORIES		2	25	93%	27
ST AUGUSTINE PEDIATRIC ASSOC		27			27
MEDFAST URGENT CARE CENTER - WICKHAM			27	100%	27
AMEERAH LABS			27	100%	27
SUNCOAST LABS			27	100%	27
THE CANOPY AT BERRYHILL		27			27
SOUTHEAST ALABAMA MEDICAL CENTER			26	100%	26
QUEST DIAGNOSTICS NICHOLS INSTITUTE - SJC (LPP)		21	5	19%	26
MONCRIEF ARMY HEALTH CLINIC			26	100%	26
OAKTREE HEALTHCARE			26	100%	26
IPSUM DIAGNOSTICS			26	100%	26
LIFE CARE CENTER OF WINTER HAVEN		14	12	46%	26
MINUTECLINIC DIAGNOSTIC OF RHODE ISLAND, LLC #1544		25	1	4%	26
CDC		17	9	35%	26
GULFVIEW MEDICAL INSTITUTE		25			25
VISITING PHYSICIANS ASSOCIATION LABORATORY		23	2	8%	25
ADVENTIST HEALTH SYSTEM FLORIDA		22	3	12%	25
PARAMOUNT URGENT CARE		13	12	48%	25
UNIVERSITY ALABAMA		24	1	4%	25
LAKE CITY VETERANS HOSPITAL			25	100%	25
DOCTORS MEMORIAL HOSPITAL		13	12	48%	25

Data through Oct 29, 2020 verified as of Oct 30, 2020 at 09:25 AM

Data in this report are provisional and subject to change.

Reporting lab	Inconclusive	Negative	Positive	Percent positive	Total
HEALTH FIRST-VIERA HOSPITAL		1	24	96%	25
ADVENT HEALTH NEW SMYRNA BEACH			25	100%	25
LEE MEMORIAL HEALTH PARK LAB			25	100%	25
FLORIDA DEPARTMENT OF HEALTH IN POLK COUNTY		25			25
JACKSON HEALTH SYSTEM		1	24	96%	25
John Knox Village of Florida ALF		25			25
MOBILE PHYSICIAN SERVICES INC		24			24
LABORATORY DYNAMICS		20	4	17%	24
MANOR CARE OF NAPLES FL LLC		24			24
WELLNOW URGENT CARE		23	1	4%	24
RDV SPORTSPLEX PEDIATRICS		20	4	17%	24
AVENTIS BIO-SERVICES CTL		24			24
TROPICANA FIELD - LOT 2		22	2	8%	24
MEDFAST URGENT CARE CENTER - ROCKLEDGE		6	18	75%	24
CONNECTICUT DEPARTMENT OF HEALTH		22	2	8%	24
FAST TRACK URGENT CARE CENTER - SEMINOLE			24	100%	24
BIOFIRE		7	17	71%	24
TRUGENX		1	23	96%	24
CENTRA CARE-LBV			24	100%	24
BALDOMERO LOPEZ STATE VETERANS NURSING HOME		23			23
ISLAND COAST PEDIATRICS PA		22	1	4%	23
MADWAR		19	4	17%	23
BENTON HOUSE OF ST. JOHNS		23			23
ISLAND COAST PEDIATRICS		23			23
ST. CLOUD HOSPITAL		20	3	13%	23
THE TERRACE OF JACKSONVILLE		3	20	87%	23
BAYFRONT MEDICAL		18	5	22%	23
PHYSICIANS REGIONAL CLINIC		18	5	22%	23
PECONIC BAY MEDICAL CENTER LABORATORY		19	4	17%	23
MINUTECLINIC #4760		23			23
FL HUD DESTIN, LLC D/B/A GRAND BOULEVARD HEALTH		23			23
SENIOR HEALTH OF WINTER PARK DUNDEE		23			23
TRADITIONAL HOME CARE INC		23			23
UF HEALTH NORTH JACKSONVILLE			23	100%	23
NEW YORK STATE ELR - LOURDES HOSPITAL INC		22	1	4%	23
USF		1	21	95%	22
DIACARTA INC.		22			22
LABCORP - CLEARWATER		3	19	86%	22
EGL GENETIC DIAGNOSTICS		1	21	95%	22
HOLZER HEALTH CENTER			22	100%	22
FLORIDA DEPARTMENT OF HEALTH		15	7	32%	22
PENNSYLVANIA DEPT OF HEALTH		19	3	14%	22
PLANTATION BAY REHAB FACILITY		21	1	5%	22
COLLIER HMA PHYSICIAN MANAGEMENT LLC		18	4	18%	22
Q ANSWER LAB		2	20	91%	22
VA GULF COAST VETERANS HEALTH CARE SYSTEM		16	6	27%	22

Data through Oct 29, 2020 verified as of Oct 30, 2020 at 09:25 AM

Data in this report are provisional and subject to change.

Reporting lab	Inconclusive	Negative	Positive	Percent positive	Total
STATE LAB		2	20	91%	22
CVS MINUTE CLINIC			22	100%	22
MOBILE DIVISION LABORATORY		7	15	68%	22
ST. ANNE'S NURSING CENTER & RESIDENCE		21			21
WUESTHOFF MEDICAL CENTER-MELBOURNE			21	100%	21
NORTHWELL HEALTH PLAINVIEW HOSPITAL LABORATORY		19	2	10%	21
EAST LAKE PEDIATRICS			21	100%	21
FLORIDA PEDIATRICS		6	15	71%	21
EMPIRE CITY LABORATORIES INC		2	19	90%	21
SUNQUEST		3	18	86%	21
DOCTORS CENTER,THE		15	6	29%	21
FHMG-FLORIDA HOSPITAL MEDICAL GROUP		18	3	14%	21
NEW YORK STATE ELR - VASSAR BROTHERS MEDICAL CENTER LABORATORY		20	1	5%	21
MEDEXPRESS ROYAL PALM BEACH		20	1	5%	21
DAIRY ROAD URGENT CARE		14	7	33%	21
PONCE THERAPY CARE CENTER		18	3	14%	21
CLEVELAND CLINIC FOUNDATION		11	10	48%	21
MEDLOGIC, LLC		3	18	86%	21
FLAGLER COUNTY HEALTH DEPARTMENT		21			21
NATIONS BEST FAMILY HEALTH CARE		1	19	95%	20
CARENOW - DOWNTOWN NORTH GULCH		20			20
LEE CONVENIENT CARE PAGE FIELD VILLAGE		17	3	15%	20
WESTMINSTER WOODS ON JULINGTON CREEK		18	2	10%	20
THE CHAPPEL GROUP RESEARCH		20			20
UNIPATH		13	7	35%	20
COLOR GENOMICS, INC.		19	1	5%	20
MEDICAL EXPRESS CORP		18	2	10%	20
UNITED LABS		20			20
MANDARIN PEDIATRICS		18	2	10%	20
ADVENTHEALTH CENTRA CARE - KIDS LAKE MARY		14	6	30%	20
FAMILY CARE PARTNERS		13	7	35%	20
DEPARTMENT OF VETERANS AFFAIRS ORLANDO MEDICAL CENTER		5	15	75%	20
MAYO CLINIC LABS - ROCHESTER SUPERIOR DRIVE		2	18	90%	20
GRAND ST PAUL CVS		20			20
SUNTREE INTERNAL MEDICINE		20			20
LABCORP - DAYTONA BEACH			20	100%	20
ASSOCIATED PATHOLOGISTS		16	4	20%	20
NEW YORK STATE ELR - BROOKDALE UNIVERSITY HOSPITAL		19	1	5%	20
INTEGRATED REGIONAL LABORATORIES - LARGO			19	100%	19
STONE WASH CLINICAL LABORATORIES		2	17	89%	19
PARK WEST MEDICAL CENTER		18	1	5%	19
SOUTHERN LABORATORY		3	16	84%	19
MINUTECLINIC DIAGNOSTIC OF RHODE ISLAND, LLC #212		19			19
PENSACOLA DEVELOPMENTAL CENTER		3	16	84%	19
ADDICTION LABS OF AMERICA		2	17	89%	19
DEPARTMENT OF VETERANS AFFAIRS MEDICAL CENTER			19	100%	19

Data in this report are provisional and subject to change.

Reporting lab	Inconclusive	Negative	Positive	Percent positive	Total
MED HEALTH SERVICES		18	1	5%	19
CYPRESS COVE CARE CENTER			19	100%	19
CORAL GABLES HOSPITAL			19	100%	19
ESCAMBIA COUNTY JAIL		12	7	37%	19
MEDFAST URGENT CARE CENTER - SARNO			19	100%	19
LAB INTERMARKET FACILITY LAB		1	18	95%	19
ADVENT HEALTH SEBRING			19	100%	19
MILLENNIUM PHYSICIAN GROUP LLC		18	1	5%	19
UCC - WELLINGTON			19	100%	19
HEALTHY MINORS, LLC.		19			19
SANTA ROSA HMA PHYS MGMT		15	4	21%	19
BOCA BIOLISTIC REFERENCE LAB			19	100%	19
PATHGROUP			19	100%	19
COMPREHENSIVE CHILDCARE		15	4	21%	19
MEDEXPRESS URGENT CARE-NORTH PORT		2	17	89%	19
PALO ALTO VA MEDICAL CENTER		1	18	95%	19
MEDCOMP SCIENCES			19	100%	19
QHC UPSTATE MEDICAL PC		14	4	22%	18
PATIENTS FIRST LAKE ELLA MEDICAL CENTER		17	1	6%	18
HERITAGE WATERSIDE		18			18
MADISON CORE LABORATORIES		17	1	6%	18
TPCA CLINICAL LABORATORIES		15	3	17%	18
LABCORP INC		5	13	72%	18
XPRESS WELLNESS URGENT CARE			18	100%	18
ADVENT HEALTH CENTRE CARE		4	14	78%	18
PEDIATRICS OF CENTRAL FLORIDA KISSI		11	7	39%	18
SEVEN RIVERS REGIONAL MEDICAL CENTER		5	13	72%	18
PALMS OF SEBRING		10	8	44%	18
MOORINGS PARK OAKSTONE AT GREY OAKS		17	1	6%	18
TOTAL RENAL LABORATORIES INC		13	5	28%	18
RIVERS FAMILY MEDICINE PA		16	2	11%	18
INTERCOASTAL MEDICAL GROUP			18	100%	18
CENTRA CARE – LAKE NONA		3	15	83%	18
PEDIATRIC ASSOCIATES ORLANDO		14	4	22%	18
UPMC CHAUTAUQUA AT WCA LABORATORY		17	1	6%	18
PROMEDICA LABORATORIES		16	2	11%	18
MEDFAST URGENT CARE CENTER - COCOA			18	100%	18
RITECARE MED CTR H			18	100%	18
PENSACOLA PEDIATRICS - PACE		15	3	17%	18
NEW YORK STATE ELR - LABORATORY ALLIANCE OF CENTRAL NEW		17			17
CONSOLIDATED LAB SERVICES		8	9	53%	17
KEY PRIMARY CARE			17	100%	17
BAPTIST SOUTH MEDICAL CENTER		2	15	88%	17
WATSON CLINIC LLP SOUTH			17	100%	17
PHYSICIANS STAT			17	100%	17
PALM BAY URGENT CARE		1	16	94%	17

Data in this report are provisional and subject to change.

Reporting lab	Inconclusive	Negative	Positive	Percent positive	Total
REDITUS LABORATORIES			17	100%	17
ASCENSION ST. VINCENT'S PRIMARY CARE			17	100%	17
BAYVIEW MEDICAL		17			17
UVMMC MICROBIOLOGY		16	1	6%	17
DAVID LAWRENCE CENTER		15	2	12%	17
MEDFAST URGENT CARE CENTER - TITUSVILLE			17	100%	17
MINUTE CLINIC LLC #2216		16	1	6%	17
UNIVERSITY HILLS HEALTH AND REHABILITATION CENTER		15	2	12%	17
TRENTON MEDICAL CENTER INC DBA PALMS MEDICAL GROUP	2	10	5	29%	17
JACKSON NORTH MEDICAL CENTER		2	15	88%	17
BIO-REFERENCE LABORATORIES		3	14	82%	17
ADVENT HEALTH LAKE WALES MEDICAL GROUP		12	5	29%	17
CATHOLIC HEALTH SYSTEM DEPT LABORATORY		17			17
BAY PINES VA		1	16	94%	17
ADVENTHEALTH CENTRA CARE WINTER GARDEN		3	14	82%	17
AMERICAN HEALTH ASSOCIATES OF TAMPA		2	15	88%	17
CENTRA CARE - SAND LAKE			17	100%	17
ADVENT HEALTH BCU			17	100%	17
STATEN ISLAND UNIVERSITY HOSPITAL-POUCH		16			16
ADVENTHEALTH PEDIATRICS/LAKE MARY PEDS		12	4	25%	16
CVS PHARMACY # 10423		15	1	6%	16
MONTEFIORE NEW ROCHELLE HOSPITAL		15	1	6%	16
STUART URGENT CARE			16	100%	16
CONEY ISLAND HOSPITAL		16			16
QUESTDIAGNOSTICS INCORPORATED		2	14	88%	16
HEALTH CENTRAL HOSPITAL			16	100%	16
EVERLYWELL		9	7	44%	16
REGENCY CARE OF BLOUNTSTOWN LLC		16			16
PALM RIVER COMMUNITY HEALTH CENTER		14	2	13%	16
NORTH FLORIDA PEDIATRICS - MARIANNA		4	12	75%	16
TAYLORVILLE FAMILY MEDICINE		11	5	31%	16
NEW YORK STATE ELR - LONG ISLAND JEWISH MED CTR		16			16
URGENT CARE CLINIC OF LINCOLN		14	2	13%	16
WALGREENS #6637		16			16
NEW YORK STATE ELR - ST PETER'S BENDER LABORATORY		16			16
EMBRY RIDDLE AERONAUTICAL UNIVERSITY HEALTH SERVICES			16	100%	16
NEW YORK STATE ELR - SUNY UPSTATE MEDICAL UNIVERSITY		16			16
MED EXPRESS		1	15	94%	16
FAST TRACK URGENT CARE CENTER - TYRONE			15	100%	15
NEW YORK STATE ELR - SOUTHSIDE HOSPITAL NORTHWELL HEALTH LABORATORY		14	1	7%	15
FLORIDA COMMUNITY HEALTH CENTER OF ST. LUCIE		1	14	93%	15
METRO KNOXVILLE HMA		14	1	7%	15
MINUTE CLINIC INCORPORATE		12	3	20%	15
QUEST DIAGNOSTICS INCORPORATED			15	100%	15
TEN HEALTHCARE		2	13	87%	15
ADVENTHEALTH ZEPHYRHILLS			15	100%	15

Data through Oct 29, 2020 verified as of Oct 30, 2020 at 09:25 AM

Data in this report are provisional and subject to change.

Reporting lab	Inconclusive	Negative	Positive	Percent positive	Total
DIATHERIX		13	2	13%	15
ORLANDO HEALTH		2	13	87%	15
NEW YORK STATE ELR - JACOBI MEDICAL CENTER		15			15
FOUNTAIN MANOR HEALTH AND REHAB CENTER		15			15
MILTON 4707		15			15
PIONEER CLINICAL LAB, LLC		15			15
NEW YORK STATE ELR - GOOD SAMARITAN HOSPITAL LABORATORY		14	1	7%	15
PHYSICIANS PRIMARY CARE LAB		3	12	80%	15
CVS PHARMACY NO 10613		14	1	7%	15
CONSULATE HEALTH CARE OF NEW PORT RICHEY		15			15
FIRST CHOICE PEDIATRICS LOOP		14	1	7%	15
MILLENNIUM PHYSICIAN GROUP LCC			15	100%	15
UNK		7	8	53%	15
BOZEMAN HEALTH DEACONESS HOSPITAL		12	3	20%	15
DELRAY MEDICAL CENTER LAB		1	14	93%	15
NYU HOSPITAL CENTER CLINICAL LABS		14			14
FLORIDA HOSPITAL LABS		5	9	64%	14
LAKELAND NURSING & REHABILITATION			14	100%	14
POARCH BANC CREEK INDIANS TRIBAL HEALTH DEPARTMENT			14	100%	14
LINCOLN DIAGNOSTIC LAB		14			14
SEMINOLE NURSING PAVILION		8	6	43%	14
CVS			14	100%	14
OKEECHOBEE HEALTHCARE FACILITY			14	100%	14
PEDIATRICS IN BREVARD PA		7	7	50%	14
FLORIDA PEDIATRIC GROUP		5	9	64%	14
WESTPAC LABS		1	13	93%	14
NEW YORK STATE ELR - JAMAICA HOSPITAL MEDICAL CENTER		14			14
PHOSPHORUS DIAGNOSTICS		12	2	14%	14
DE LUNA HEALTH AND REHABILITATION CENTER		14			14
PHARMCO RX		13	1	7%	14
PARAMOUNT URGENT CARE - CLERMONT		2	12	86%	14
LABCORP BURLINGTON CYTO		10	4	29%	14
XERA MED RESEARCH			14	100%	14
HENNEPIN COUNTY MEDICAL CENTER (HCMC)		4	10	71%	14
BORLAND GROOVER CLINIC	1	11	1	8%	13
FLORIDA STATE HOSPITAL			13	100%	13
SARNO EXTENDED HOURS			13	100%	13
AURORA DIAGNOSTICS		2	11	85%	13
ORLANDO HEALTH CENTER FOR REHABILITATION		13			13
CLINICAL LABORATORY SERVICES			13	100%	13
NEW YORK PRESBYTERIAN - ALLEN HOSPITAL		13			13
NOMIHEALTH			13	100%	13
THE CANOPY AT HARPER LAKE	1		12	92%	13
NEW YORK STATE ELR - CATHOLIC HEALTH SERVICES REGIONAL LABORATORY		10	3	23%	13
TALLAHASSEE PRIMARY CARE ASSOC, PA		12	1	8%	13
ESCAMBIA COMMUNITY CLINIC		2	11	85%	13

Data in this report are provisional and subject to change.

Reporting lab	Inconclusive	Negative	Positive	Percent positive	Total
ADVANCED URGENT CARE		11	2	15%	13
THE COMMONWEALTH OF MASSACHUSETTS			13	100%	13
USF HEALTH MORSANI CENTER		2	11	85%	13
SOUTHEAST FAMILY HEALTHCARE CENTER			13	100%	13
CALHOUN LIBERTY HOSPITAL			13	100%	13
WEDGEWOOD HEALTHCARE CENTER		10	3	23%	13
WEST PALM BEACH VAMC			13	100%	13
LAKELAND REGIONAL RESPIRATORY CARE CENTER			13	100%	13
PEDIATRICS IN BREVARD PA- ROCKLEDGE		11	2	15%	13
HEALTHQUEST LABORATORIES		4	9	69%	13
IMA MEDICAL GROUP POINCIANA		9	4	31%	13
AFTER HOURS PEDIATRICS			13	100%	13
CVS/PHARMACY #10373		13			13
ALLEGRO		13			13
MEDFAST URGENT CARE CENTER - COCOA BEACH			13	100%	13
EXPRESS CARE OF BELLEVIEW		13			13
PINELLAS COUNTY JAIL			13	100%	13
CRAIG BERGER MD PL D/B/A BAY AREA EYE INSTITUTE		13			13
FLORIDA HEALTH CARE		2	11	85%	13
CARENOW URGENT CARE - FORT PIERCE		13			13
BOULEVARD REHABILITATION CENTER			13	100%	13
CARESPOT OF NOCATEE			13	100%	13
OPIS ISLAND LAKE CENTER		13			13
ASURANCE SCIENTIFIC LABORATORIES		13			13
DEPARTMENT OF VETERAN AFFAIRS		11	2	15%	13
BROOKWOOD BAPTIST MEDICAL CENTER		12			12
KORGENE LAB		2	10	83%	12
CDR MAGUIRE - MIAMI BEACH CC MISSION 17388			12	100%	12
ATLANTIC URGENT CARE			12	100%	12
MINUTECLINIC, LLC #08366		10	2	17%	12
CANTON-POTSDAM HOSPITAL LABORATORY		12			12
LEON CHD		12			12
DYNAMIC DNA LAB		1	11	92%	12
FLORIDA DEPARTMENT OF HEALTH IN LAKE COUNTY		5	7	58%	12
CVS PHARMACY, INC DBA CVS/PHARMACY #5685		12			12
DELAWARE CVS PHARMACY, LLC		12			12
INDIGO MANOR		4	8	67%	12
MAINSTREET FAMILY CARE		1	11	92%	12
LABCORP RARITAN		12			12
INDIAN RIVER MEDICAL CENTER		11	1	8%	12
FLORIDA DEPARTMENT OF HEALTH IN HILLSBOROUGH COUNTY			12	100%	12
VPA PC LAB		12			12
FLORIDA DEPT OF HEALTH		4	8	67%	12
ERIC C MARSHAL MD, PC DBA MINUTECLINIC		11	1	8%	12
ST CATHERINE OF SIENA HOSPITAL		12			12
NEW YORK STATE ELR - NORTH CENTRAL BRONX HOSP		11	1	8%	12

Data in this report are provisional and subject to change.

Reporting lab	Inconclusive	Negative	Positive	Percent positive	Total
DBI HEALTH INC		12			12
UCLA HEALTHCARE CLINICAL LABS		8	4	33%	12
GLEN OAKS HEALTH AND REHABILITATION CENTER			12	100%	12
SHELBY COUNTY HEALTH CARE CORPORATION		9	3	25%	12
NO NAME		8	4	33%	12
NAPLES GREEN VILLAGE		12			12
CHARTER SENIOR LIVING OF PANAMA CITY BEACH		12			12
IREPERTOIRE_MOL_LAB		12			12
LAB CORP OF AMERICA		4	8	67%	12
PALMS MEDICAL GROUP HIGH SPRINGS		12			12
AMERICAN ESOTERIC LABORATORIES			12	100%	12
APPLE DIAGNOSTICS LAB		5	7	58%	12
BROWARD DIALYSIS			12	100%	12
PROMEDICA LABORITORIES		10	1	9%	11
PALM BEACH PATHOLOGY		9	2	18%	11
PHYSICIANS PRIMARY CARE OF SOUTHWEST FLORIDA		9	2	18%	11
SRMC AVALON		9	2	18%	11
SHELBY BAPTIST MEDICAL CENTER		6	5	45%	11
ADVANCED MEDICAL GROUP			11	100%	11
CLEVELAND CLINIC			11	100%	11
MAUREEN OROURKE-FUTEY			11	100%	11
UNIV OF MIAMI			11	100%	11
THE TERRACE OF SAINT CLOUD		9	2	18%	11
BAYA POINTE NURSING AND REHABILITATION		1	10	91%	11
INTERNATIONAL MEDICAL LABORATORY		11			11
CARESPOT		1	10	91%	11
CORE LABORATORY		1	10	91%	11
SNH BRFL TENANT LLC		11			11
TREASURE COAST URGENT CARE			11	100%	11
MEDEMERGE		10	1	9%	11
PARKWEST MEDICAL CENTER		10	1	9%	11
ST ELIZABETH MEDICAL CENTER LABORATORY		10	1	9%	11
FUNGAL REFERENCE LABORATORY		11			11
SANFORD MOBILE LAB		9	2	18%	11
NEW YORK STATE ELR - HUDSON VALLEY HOSPITAL CENTER LABORATORY		10	1	9%	11
EVENT MED SERVICES LABORATORY		11			11
DIAMOND RIDGE HEALTH AND REHABILITATION CENTER		11			11
CENTRA CARE DR. PHILLIPS		1	10	91%	11
ACHS		2	9	82%	11
WINTER PARK CARE AND REHABILITATION			11	100%	11
NORTH OKALOOSA PHYSICIAN GROUP		10			10
URGENT CARE WEST CLINIC		8	2	20%	10
NEW YORK STATE ELR - BROOKLYN HOSPITAL CENTER DOWNTOWN CAMPUS		10			10
MARATHON HEALTH FOR LIFE		10			10
MAINSTREET FAMILY URGENT CARE			10	100%	10
NULL		10			10

Data through Oct 29, 2020 verified as of Oct 30, 2020 at 09:25 AM

Data in this report are provisional and subject to change.

Reporting lab	Inconclusive	Negative	Positive	Percent positive	Total
ISLAND URGENT CARE PLLC		10			10
PERSONAL PEDIATRICS		10			10
JOHNS HOPKINS CHILDREN'S HOSPITAL			10	100%	10
DCH REGIONAL MEDICAL CENTER LABORATORY		10			10
BioReference Laboratories, Inc		2	8	80%	10
EMERALD COAST HOSPICE - CRESTVIEW		10			10
DOUGLAS T JACOBSON STATE VETERANS HOME		10			10
YOUR FAMILY WALK-IN CLINIC			10	100%	10
UMHC/SYLVESTER AT KENDALL		1	9	90%	10
NORTH CAROLINA DEPARTMENT OF HEALTH & HUMAN SERVICES			10	100%	10
PEDIATRIC HEALTH CARE ALLIANCE			10	100%	10
MHHS All Lab Subsection		10			10
FHMG- FLORIDA HOSPITAL MEDICAL GROUP		7	3	30%	10
CAPE REGIONAL MEDICAL CENTER		10			10
PALMS MEDICAL GROUP - LAKE CITY WEST		3	7	70%	10
ST VINCENT'S EAST LABORATORY		9	1	10%	10
ROCKLEDGE		1	9	90%	10
GLEN COVE HOSPITAL		10			10
WALGREEN		2	8	80%	10
PINELLAS COUNTY HEALTH DEPARTMENT		2	8	80%	10
VILLA OF KINGS AND QUEENS OF DELRAY		10			10
AMMON ANALYTICAL LABORATORIES		10			10
HUNT CLUB MEDICAL		9	1	10%	10
CBC LAB		3	7	70%	10
WALK IN MEDICAL URGENT CARE		10			10
ASCENSION MEDICAL GROUP			10	100%	10
AVANTE ST CLOUD		7	3	30%	10
LAKE MARY KIDS CENTRA CARE			10	100%	10
COMMUNITY HEALTH CENTER		2	8	80%	10
COVANCE CENTRAL LABORATORY			10	100%	10
LENCO MEDICAL LABORATORY		10			10
MEDICAL LABORATORY DIAGNOSTICS			10	100%	10
ACADIAN DIAGNOSTIC LABORATORIES		8	2	20%	10
WOLFSON (USE BAPTIST)			10	100%	10
ONE MILO		10			10
CENTURY HEALTH AND REHABILITATION CENTER			10	100%	10
NEW JERSEY DEPARTMENT OF HEALTH COMMUNICABLE DISEASE SERVICE		3	7	70%	10
ST JOSEPH HOSPITAL		9	1	10%	10
MARTIN ACQUISITION 1 LLC DBA		10			10
CARE FAST MURABELLA		6	4	40%	10
HCR MANORCARE		10			10
CLERMONT ADVENTHEALTH CENTRA CARE			10	100%	10
LABCORP - BRANDON		4	6	60%	10
DAYSPRING SENIOR LIVING		10			10
LAKE BALDWIN CBOC		9	1	10%	10
BROWARD HEALTH CARE			10	100%	10

Data through Oct 29, 2020 verified as of Oct 30, 2020 at 09:25 AM

Data in this report are provisional and subject to change.

Reporting lab	Inconclusive	Negative	Positive	Percent positive	Total
NEWYORK-PRESBYTERIAN/ LAWRENCE HOSPITAL LABORATORY		10			10
DALE MEDICAL CENTER		6	4	40%	10
LEHIGH VALLEY HOSPITAL		3	7	70%	10
BENTON HOUSE OF PORT ORANGE		8	2	20%	10
NAPHCARE, INC.			10	100%	10
ADVENTHEALTH CENTRA CARE - SOUTH ORANGE		8	2	20%	10
WALGREENS #05398		8	1	11%	9
PRACTICE MANAGEMENT OF AMERICA, INC.			9	100%	9
PHYSICIAN ASSOCIATES LLC		6	3	33%	9
SUNCOAST URGENT CARE			9	100%	9
GRACE PEDIATRICS		4	5	56%	9
EMERALD COAST PEDIATRICS			9	100%	9
TMH PHYSICIAN PARTNERS - MONTICELLO		8	1	11%	9
GCPM MANUAL MICROBIOLOGY		1	8	89%	9
MORTON PLANT MEASE			9	100%	9
COLORADO DEPARTMENT OF HEALTH LABORATORY SERVICES DIVISION			9	100%	9
CARENOW URGENT CARE-MT JULIET		8	1	11%	9
FIRST CHOICE PEDIATRICS WINTER SPRINGS		9			9
LAB CORPORATION OF AMERICA		1	8	89%	9
FAMILY CARE CENTER OF ARLINGTON		9			9
EXCEL PEDIATRICS			9	100%	9
VILLAGE PLACE HEALTH AND REHAB		9			9
MASSACHUSETTS GENERAL HOSPITAL		1	8	89%	9
BAY VUE NURSING AND REHABILITATION CENTER		9			9
CREATIVE TESTING SOLUTIONS		3	6	67%	9
PATHOGENIUS LABORATORIES		2	7	78%	9
NOVANT HEALTH GOHEALTH URGENT CARE-HARRISBURG		4	5	56%	9
HARMONY HEALTH OPCO, LLC		9			9
NYELR - QUEST DIAGNOSTICS OF PENNSYLVANIA INC		9			9
PRECISION GENETICS			9	100%	9
MOUNT DORA PEDIATRICS		8	1	11%	9
MI2297090CV HOLLAND-23D2189684		9			9
LABORATORY CORPORATION OF AMER		6	3	33%	9
JOSEPH L MORSE GERIATRIC CENTER	1	8			9
NEW YORK STATE ELR - BELLEVUE HOSPITAL CENTER DEPARTMENT		9			9
FHCP-PORT ORANGE		3	6	67%	9
OMNI			9	100%	9
AIM LABORATORIES			9	100%	9
ISLAND URGENT CARE PLLC DBA AFC URGENT CARE		8	1	11%	9
Maury Regional Hospital		6	3	33%	9
BAPTIST HEALTH URGENT CARE WEST BOCA			9	100%	9
SOLARIS HEALTHCARE LAKE BENNETT		7	2	22%	9
SOUTHEASTERN LABORATORY			9	100%	9
APPALACHIAN REGIONAL HEALTHCARE SYSTEM		9			9
CHEMISYS LABORATORIES		1	8	89%	9
MICHIGAN DEPARTMENT OF HEALTH AND HUMAN SERVICES			9	100%	9

Data in this report are provisional and subject to change.

Reporting lab	Inconclusive	Negative	Positive	Percent positive	Total
LAKELAND REGIONAL HEALTH			9	100%	9
BAPTIST MEDICAL CENTER EAST		7	2	22%	9
ADVENTHEALTH CENTRA CARE - HUNTERS CREEK			9	100%	9
GOLDEN GLADES NURSING & REHABILITATION CTR		9			9
FLOMEDILAB			9	100%	9
LEE MEMORIAL LAB GULF COAST	2		7	78%	9
ADVENT HEALTH MEDICAL GROUP PEDIATRICS AT MOUNT DORA		6	3	33%	9
WINTER GARDEN REHAB AND NURSING CENTER		9			9
MINUTECLINIC DIAGNOSTIC MEDICAL GROUP		9			9
PRATTVILLE BAPTIST HOSPITAL		8	1	11%	9
CARITHERS PEDIATRIC GROUP		5	4	44%	9
WALGREEN EASTERN CO, INC		9			9
QUEST DIAGNOSTICS INC		9			9
SANFORD MOBILE LAB PGA TOUR (SAFEWAY OPEN)		9			9
BAY COUNTY JAIL ANNEX		7	2	22%	9
DMH STEINHATCHEE FAMILY MEDICINE		7	2	22%	9
QUEENS HOSPITAL CENTER		8	1	11%	9
UNAVAILABLE/UNKNOWN/NO INFORMATION FOUND			9	100%	9
MINUTECLINIC DIAGNOSTIC OF ILLINOIS		8	1	11%	9
LIFE CARE OF PORT SAINT LUCIE		3	6	67%	9
MID-HUDSON VALLEY DIVISION OF WESTCHESTER MEDICAL		8			8
FLORIDA HOSPITAL WINTER GARDEN		7	1	13%	8
ARNOT OGDEN MEDICAL CENTER LABORATORY		8			8
MINUTECLINIC DIAGNOSTIC MEDICAL GROUP OF CALIF INC		8			8
MICHIGAN DEPARTMENT OF COMMUNITY HEALTH		1	7	88%	8
HOLLEY-NAVARRE MEDICAL CLINIC		3	5	63%	8
MINUTECLINIC #4029		8			8
WALGREENS #03413		6	2	25%	8
X-GENE MOLECULAR LABS		1	7	88%	8
FELICIDAD MEDICAL CENTER			8	100%	8
BAYFRONT HEALTH PUNTA GORDA			8	100%	8
Cleveland Clinic Laboratories		4	4	50%	8
METHODIST MEDICAL CENTER		6	2	25%	8
LABCORP - NAPLES		1	7	88%	8
QUEST DIAGNOSTIC		4	4	50%	8
GENE STREET LABORATORIES, LLC		6	2	25%	8
PORT CHARLOTTE REHABILITATION CENTER		8			8
BEAUMONT LABORATORY			8	100%	8
ABBOTT NORTHWESTERN HOSPITAL LAB		5	3	38%	8
STATEN ISLAND UNIVERSITY HOSPITAL		8			8
BAYONET POINT MEDICAL CENTER			8	100%	8
UNIVERSITY MEDICAL CENTER		8			8
NEW YORK STATE ELR - JAMES J PETERS VA MEDICAL CENTER		6	2	25%	8
EXECUTIVE MEDICAL SERVICES		8			8
LAKE NONA MEDICAL SERVICES		3	5	63%	8
GENEUS DIAGNOSTICS			8	100%	8

Data through Oct 29, 2020 verified as of Oct 30, 2020 at 09:25 AM

Data in this report are provisional and subject to change.

Reporting lab	Inconclusive	Negative	Positive	Percent positive	Total
LABCORP PHOENIX		5	3	38%	8
PREMISE HEALTH MIA			8	100%	8
CHILDREN'S MEDICAL CENTER			8	100%	8
CIAN DIAGNOSTICS			8	100%	8
MINUTE CLINIC, LLC DBA MINUTECLINIC #4505		8			8
COLORADO DEPARTMENT OF PUBLIC HEALTH AND ENVIRONMENT			8	100%	8
LIFE CARE CITRUS COUNTY			8	100%	8
SYLVESTER AT PLANTATION LABORATORY		7	1	13%	8
ST. JOSEPH HOSPITAL AND HEALTH CARE INC.			8	100%	8
HEALTHMARK REGIONAL HOSPITAL LAB		4	4	50%	8
BAPTIST OUTPATIENT			8	100%	8
NEW YORK STATE ELR - LONG ISLAND JEWISH VALLEY STREAM		8			8
FINLAY C. LABORATORY		3	5	63%	8
RIVERSIDE MEDICAL GROUP		7	1	13%	8
MEDEX REGIONAL LABORATORIES LLC			8	100%	8
UNIVERSITY HOSPITAL - STONY BROOK EASTERN		8			8
ACCESS 365 URGENT CARE		6	2	25%	8
DOCTOR'S IN HOUSE LAB			8	100%	8
NO FLORIDA PEDIATRICS, PA		8			8
LABCORP - ORLANDO		3	5	63%	8
AFC URGENT CARE - FARMINGDALE		8			8
TRUE HEALTH DIAGNOSTICS		1	6	86%	7
ARCHBOLD MEMORIAL HOSPITAL/LAB		3	4	57%	7
ASCENSION ST VINCENT'S SOUTHSIDE		1	6	86%	7
GADSDEN REGIONAL MEDICAL CENTER		7			7
HELIX DIAGNOSTICS			7	100%	7
BROOKDALE PALMER RANCH	1	6			7
ASCENSION ST. VINCENT'S SOUTHSIDE			7	100%	7
PULMONARY SPECIALISTS OF THE PALM BEACHES		7			7
MINUTECLINIC DIAGNOSTIC OF TEXAS, LLC		7			7
DORAL URGENT CARE			7	100%	7
NORTHSHORE UNIVERSITY HEALTHSYSTEM EVANSTON HOSPITAL LAB			7	100%	7
BRYAN WHITFIELD MEMORIAL HOSPITAL		5	2	29%	7
ROCKLEDGE FAMILY HEALTH			7	100%	7
EMERALD COAST BEHAVIORAL HOSPITAL		7			7
SURGOINSVILLE PHARMACY		7			7
CVS SC2297110CV CHARLSTON		7			7
NOVANT HEALTH INPATIENT CARE		2	5	71%	7
NEW YORK STATE ELR - ORANGE REGIONAL MEDICAL CENTER LABORATORY		7			7
MINUTECLINIC DIAGNOSTIC OF RHODE ISLAND, LLC #590		7			7
ECOLAB GROUP		2	5	71%	7
BVL/LITTLE ANGEL PEDIATRICS		7			7
HARMONY CLINIC		1	6	86%	7
ORMOND BEACH CENTRA CARE			7	100%	7
LEE COUNTY HEALTH DEPARTMENT		4	3	43%	7
FHCP-ORANGE CITY			7	100%	7

Data in this report are provisional and subject to change.

Reporting lab	Inconclusive	Negative	Positive	Percent positive	Total
LABCORP-PORT ST.LUCIE		6	1	14%	7
CORE BIO LABS		5	2	29%	7
CENTRAL FLORIDA PEDIATRICS		2	5	71%	7
FLORIDA HOSPITAL KISSIMMEE		4	3	43%	7
MIDMICHIGAN MEDICAL CENTER			7	100%	7
ALACHUA COUNTY HEALTH DEPARTMENT			7	100%	7
WEST ISLIP URGENT CARE		7			7
BOCA RATON REGIONAL HOSPITAL LAB			7	100%	7
GULF COAST MEDICAL GROUP		2	5	71%	7
HARBOUR ISLAND PEDIATRICS		4	3	43%	7
CONNECTDX		2	5	71%	7
LYSTER ACH FT RUCKER AL		6	1	14%	7
FLORIDA CLINICAL LAB			7	100%	7
QUE		4	3	43%	7
INTERMOUNTAIN CENTRAL LAB		1	6	86%	7
DOCTOR'S IN-HOUSE LAB/COMMUNITY HEALTH CENTERS OF PINELLAS - CLEARWATE			7	100%	7
HOLY NAME MEDICAL CENTER		6	1	14%	7
HEALTH CARE LABORATORY SERVICES		1	6	86%	7
PHELPS HOSPITAL LABORATORY		7			7
UNIVERSITY LAB			7	100%	7
BUENA VISTA URGENT CARE		3	4	57%	7
URGENT CARE & WELLNESS CENTER		3	4	57%	7
PONTE VEDRA GARDENS		7			7
BLOUNT MEMORIAL HOSPITAL		7			7
BARRY UNIVERSITY STUDENT HEALTH SERVICES		6	1	14%	7
RICHMOND UNIVERSITY MEDICAL CENTER		6	1	14%	7
PARROTT MEDICAL CLINIC			7	100%	7
RIVER OAKS TREATMENT CENTER			7	100%	7
UM MILLER SCHOOL OF MEDICINE			7	100%	7
THE MINIER URGENT CARE		2	5	71%	7
PINNACLES PEDS CARE PA		7			7
TOTAL ACCESS URGENT CARE			7	100%	7
BEAUMONT EMERGENCY CENTER			7	100%	7
MANOR PINES CONVALESCENT CENTER LLC		7			7
SAMARITAN MEDICAL CENTER		7			7
RIVERHEAD URGENT CARE		7			7
THE HEALTH CENTER OF PLANT CITY		7			7
WARDE MEDICAL LABORATORY		5	2	29%	7
VIRTUA VOORHEES HOSPITAL		5	2	29%	7
ALL FLORIDA FAMILY & SPORTS MEDICINE		6	1	14%	7
ALACHUA			7	100%	7
OPIS COQUINA CENTER		7			7
NEW YORK STATE ELR - VA NEW YORK HARBOR HEALTHCARE SYSTEM		7			7
MAINSTREET FAMILY SELECT		1	6	86%	7
JOHNS HOPKINS MEDICAL LABORATORIES		1	6	86%	7
New York-Presbyterian Hospital/Weill Cornell Medi		7			7

Data in this report are provisional and subject to change.

Reporting lab	Inconclusive	Negative	Positive	Percent positive	Total
WALGREENS #09353		7			7
CAREWELL 301 - WARWICK			6	100%	6
CVS PHARMACY INC DBA CVS PHARMACY #10227		6			6
BIOTECH CLINICAL LABORATORIES, INC.			6	100%	6
BETH ISRAEL DEACONESS MEDICAL CENTER			6	100%	6
BAYCARE ALLIANT HOSPITAL			6	100%	6
UNKNOWN - MI		2	4	67%	6
VILLAGES REGIONAL HOSPITAL FREESTANDING		3	3	50%	6
WALGREENS #04834		6			6
INNOVATIVE RESEARCH OF WEST FLORIDA		5	1	17%	6
COLLIER COUNTY HEALTH DEPT.		4	2	33%	6
VISITING PHYSICIANS ASSOCIATIONS		6			6
PROMPT CARE OF CENTRAL FLORIDA			6	100%	6
LABCORP NEW PORT RICHEY			6	100%	6
LABCORP DIAGNOSTICS-MIAMI		2	4	67%	6
PUBLIC HEALTH LAB		6			6
PALMETTO PEDIATRICS			6	100%	6
VITAS LUTHERAN TOWERS INPATIENT PROGRAM		6			6
WALGREENS #007354		5	1	17%	6
WALGREENS #06861		6			6
ISLAND COAST PEDIATRICS IN-HOUSE LAB		6			6
WATAUGA MEDICAL CENTER		4	2	33%	6
PALMETTO FAMILY HEALTHCARE			6	100%	6
NORTHERN WESTCHESTER HOSPITAL LABORATORY		5	1	17%	6
GRAMERCY PARK URGENT CARE		6			6
OHIO CVS STORES, LLC DBA		6			6
FLORIDA WOMAN CARE LABORATORY			6	100%	6
GRACE REHABILITATION CENTER OF VERO BEACH		4	2	33%	6
DIAGNOSTIC CLINIC		6			6
PLAINVIEW URGENT CARE		6			6
TAMIAMI LAB MILLENIUM			6	100%	6
DOCTORS CLINICAL LABORATORY, INC		5	1	17%	6
STATEN ISLAND UNIVERSITY HOSPITAL SEGUINE AVE		6			6
DOH JACKSONVILLE CENTRAL LABORATORY		3	3	50%	6
NICHOLS INSTITUTE QUEST DIAGNOSTICS	1	2	3	50%	6
NORTH PINELLAS CHILDRENS MEDICAL CENTER			6	100%	6
PROHEALTH CARE ASSOCIATES MOBILE		4	2	33%	6
SILVERCREST HEALTH AND REHABILITATION CENTER		6			6
DOH-TAMPA BRANCH LABORATORY (MLK BLVD)		3	3	50%	6
DOCTOR'S IN-HOUSE LAB/COMMUNITY HEALTH CENTERS OF PINELLAS -PINELLAS P			6	100%	6
DHEC - S.C PUBLIC HEALTH LAB			6	100%	6
ARLINGTON OF NAPLES		6			6
CARENOW URGENT CARE-BRENTWOOD		4	2	33%	6
MED PLUS FLORENCE		6			6
COQUINA CENTER		6			6
UNKNOWN LAB			6	100%	6

Data in this report are provisional and subject to change.

Reporting lab	Inconclusive	Negative	Positive	Percent positive	Total
VA COMMUNITY CLINIC			6	100%	6
CAPITAL HEALTH PLAN LABORATORIES			6	100%	6
UNIVERSITY HOSPITAL		4	2	33%	6
THE VILLAGES CLINICAL LAB		5	1	17%	6
ONEIDA HEALTHCARE CENTER		6			6
CVS HEALTH			6	100%	6
STUART REHABILITATION AND HEALTHCARE		2	4	67%	6
PALMETTO HEALTH ALLIANCE		3	3	50%	6
COASTAL INTERNAL MEDICINE		6			6
NORTH FLORIDA PEDIATRICS PA - DUVAL		6			6
ENIGMA DIAGNOSTIC, INC.			6	100%	6
CVS/PHARMACY #17637		6			6
MARY IMOGENE BASSETT HOSPITAL COOPERSTOWN		6			6
WALGREENS STORE 4804		6			6
MONTEFIORE NYACK HOSPITAL AFFILIATED LABORATORY		6			6
FLORIDA MEDICAL SPECIALISTS		2	4	67%	6
AARK LABORATORY		6			6
MADISON COUNTY MEMORIAL HOSP		5	1	17%	6
TELEVISIT MALABAR PEDIATRICS			6	100%	6
MEDRITE		1	5	83%	6
TARPON POINT NURSING AND REHABILITATION CENTER		6			6
LAB UNKNOW		6			6
HARBORCHASE OF NAPLES		6			6
SAINT PETER'S UNIVERSITY HOSPITAL		6			6
JACKSONVILLE KIDS PEDIATRICS, PLLC		5	1	17%	6
NEW YORK STATE ELR - SAMARITAN HOSPITAL LABORATORY		6			6
ROBERT WOOD JOHNSON HOSPITAL		5	1	17%	6
New York-Presbyterian Hospital/Columbia Universit		6			6
LAKEVIEW HEALTH SYSTEMS			6	100%	6
MOUNT SINAI HOSPITAL LABORATORY		5	1	17%	6
LAWTON CHILES HEALTH CENTER		1	5	83%	6
ACH			6	100%	6
MINUTECLINIC DIAGNOSTIC OF TEXAS, LLC #2580		6			6
JFK MEDICAL CENTER NORTH LAB			6	100%	6
ADVENTHEALTH CENTRA CARE - SAND LAKE			6	100%	6
LITTLE NECK URGENT CARE		5			5
BAPTIST ER TOWN CTR			5	100%	5
DARDEN WELLNESS CENTER		5			5
TROPICANA			5	100%	5
UAB		3	2	40%	5
COLONY CARE CENTER			5	100%	5
PRECISION LABS LLC		2	3	60%	5
WALGREENS # 19866		5			5
NATURE COAST REGIONAL MEDICAL CENTER			5	100%	5
SANFORD MOBILE LAB PGA TOUR		5			5
NEW YORK STATE ELR - ELLIS HOSPITAL LABORATORY		5			5

Data in this report are provisional and subject to change.

Reporting lab	Inconclusive	Negative	Positive	Percent positive	Total
RIVERVIEW REGIONAL MEDICAL CENTER		5			5
METROPOLITAN HOSPITAL CENTER		5			5
LINCOLN MEDICAL AND MENTAL HEALTH CENTER		5			5
UNILAB		2	3	60%	5
AEL KNOXVILLE			5	100%	5
PARAMOUNT WALK-IN CLINIC		1	4	80%	5
NORTHWESTERN MEMORIAL HOSPITAL			5	100%	5
BROWARD COUNTY HEALTH DEPT.			5	100%	5
THE CLINIC PREMISE HEALTH			5	100%	5
NORTH FLORIDA PEDIATRICS JASPER			5	100%	5
CVS LA2297224CV NEW ORLEANS		5			5
TANNER MEDICAL CENTER EAST AL		5			5
BAYSHORE LABORATORY		4	1	20%	5
SOLARIS HEALTHCARE LAKE CITY		3	2	40%	5
MIAMI BEACH HEALTH CENTER			5	100%	5
ADVENTHEALTH CARROLLWOOD			5	100%	5
OMNICARE PHARMACY OFTEXAS 1, LP DBA OMNICARE		5			5
COOPER HOSPITAL/UNIVERSITY MEDICAL		5			5
CVS PHARMACY, INC DBA CVS/PHARMACY #10581		5			5
ADVENTHEALTH MEDICAL GROUP INTERNAL MEDICINE AT WINTER HAVEN		1	4	80%	5
EPIPHANY HEALTH		2	3	60%	5
PRECISION DIAGNOSTICS INC - NJ		5			5
XRL SXF REF LAB		5			5
GENETIC TECHNOLOGICAL INNOVATIONS			5	100%	5
ST CHARLES HOSPITAL LABORATORY		5			5
NEW YORK STATE ELR - NEW YORK METHODIST HOSPITAL		5			5
FAMILY HEALTH CENTERS OF SWF LABS		1	4	80%	5
ST VINCENT'S CHILTON		4	1	20%	5
QUEST DIAGNOSTICS- MELBOURNE			5	100%	5
TEXAS MEDCLINIC			5	100%	5
PEDIATRICS OF ALTAMONTE		5			5
SEMINOLE SPORTS AND FAMILY MEDICINE		5			5
CENTRAL FLORIDA HEALTH CARE INC			5	100%	5
THOMAS JEFFERSON UNIVERSITY HOSPITAL		4	1	20%	5
THE WOLFF CENTER FOR CHILD & ADOLESCENT HEALTH			5	100%	5
PEDIATRIC HEALTH CARE ALLIANCE, P.A.			5	100%	5
FINLAY		1	4	80%	5
PENN MEDICINE PRINCETON MEDICAL CENTER		5			5
NEW YORK STATE ELR - INSTITUTE OF PATHOLOGY KINGS COUNTY		5			5
PATHGROUP LABS, LLC		4	1	20%	5
SONORA QUEST LABORATORIES			5	100%	5
MONTEFIORE ST LUKE'S CORNWALL HOSPITAL		4	1	20%	5
HEALTHFIRST ADVENT HEALTH CENTRA CARE COCOA BEACH			5	100%	5
FLORIDA HOSPITAL LAKE MARY		5			5
BEACH HOUSE		5			5
BROWNWOOD CARE CENTER			5	100%	5

Data through Oct 29, 2020 verified as of Oct 30, 2020 at 09:25 AM

Data in this report are provisional and subject to change.

Reporting lab	Inconclusive	Negative	Positive	Percent positive	Total
CARENOW URGENT CARE - LAKE MARY			5	100%	5
UNIVERSITY OF WASHINGTON MEDICAL CENTER			5	100%	5
JERSEY SHORE MEDICAL CENTER		5			5
FRANCES WARDE MEDICAL LABORATORY		2	3	60%	5
WADSWORTH CENTER - DAVID AXELROD INSTITUTE		5			5
WOODHULL MEDICAL AND MENTAL HEALTH CTR		5			5
REDI-MED WALK-IN FAMILY CARE			5	100%	5
FREEDOM SQUARE HEALTH CARE CENTER			5	100%	5
NORTH FLORIDA PEDIATRICS		5			5
VRL EUROFINS		3	2	40%	5
EMERGENCY MEDICAL CENTER			5	100%	5
WEST		2	3	60%	5
WEST PACIFIC MEDICAL LABORATORY			5	100%	5
JUST FOR KIDS PEDIATRICS		2	3	60%	5
ETHOS LABORATORIES		5			5
WALGREENS NO 09204		5			5
UPMC HEALTH SYSTEM		4	1	20%	5
CHILDREN'S HOSPITAL OF PHILADELPHIA		5			5
BIOTECH			5	100%	5
INTERNAL MEDICINE SPECIALISTS			5	100%	5
TITUSVILLE FAMILY PRACTICE			5	100%	5
LABCORP - LEESBURG			5	100%	5
PROHEALTH MED		1	4	80%	5
REGENCY SQUARE MALL - SEARS			5	100%	5
TEXAS DEPARTMENT OF STATE HEALTH SERVICES		2	3	60%	5
GOOD SAMARITAN SOCIETY OF DAYTONA		5			5
AFC URGENT CARE SARASOTA			5	100%	5
NEMOURS CHILDREN'S PRIMARY CARE			5	100%	5
MANATEE PEDIATRICS			5	100%	5
TUKA PEDIATRICS			5	100%	5
MERCY HEALTH—MUSKEGON		5			5
GUTHRIE MEDICAL GROUP LABORATORIES		5			5
LUXOR SCIENTIFIC LLC			5	100%	5
CLEVELAND CLINIC MARTIN HEALTH NURSING & RESTORATIVE		5			5
ISLAND DOCTORS			5	100%	5
COMMUNITY HEALTH OF SOUTH FLORIDA			5	100%	5
UAB DIV OF INFECTIOUS DISEASES LAB		5			5
CHILDREN MED CARE INC		5			5
SHORE ACRES CARE CENTER			4	100%	4
NORTH FLORIDA PEDIATRICS - JACKSONVILLE		4			4
PALM BEACH PEDIATRICS			4	100%	4
CAREWELL 202			4	100%	4
CELAL GUROL ERBAY, MD			4	100%	4
ORANGE COUNTY HEALTH DEPT			4	100%	4
NEW YORK STATE ELR - GLENS FALLS HOSPITAL DEPARTMENT OF PATHOLOGY		4			4
WYOMING COUNTY COMMUNITY HOSPITAL LABORATORY		4			4

Data in this report are provisional and subject to change.

Reporting lab	Inconclusive	Negative	Positive	Percent positive	Total
FISHERMEN'S HOSPITAL			4	100%	4
TOTTENVILLE CIRCLE URGENT CARE		4			4
PANCARE HEALTH YOUNGSTOWN			4	100%	4
PALM HARBOR PHARMACY		4			4
OKLAHOMA STATE UNIVERSITY DIAGNOSTIC LAB			4	100%	4
HUNTINGTON STATION URGENT CARE		4			4
INTERMARKET FACILITY			4	100%	4
U HEALTH PATHOLOGY			4	100%	4
BLOUNTSTOWN HEALTH & REHAB CENTER			4	100%	4
CAPE COD HOSPITAL			4	100%	4
REDMED CLINIC OF ARLINGTON		4			4
RIVER CITY PRIMARY AND URGENT CARE			4	100%	4
SCHOOL OF PHARMACY AND PHARMACEUTICAL		4			4
BIOTEST PLASMA CENTER		4			4
SOLARIS HEALTHCARE MERRITT ISLAND		3	1	25%	4
NORTHERN DUTCHESS HOSPITAL LABORATORY		4			4
NEW YORK STATE ELR - FLUSHING HOSPITAL MEDICAL CENTER		3	1	25%	4
PENNSYLVANIA DEPARTMENT OF HEALTH BUREAU OF LABORATORIES			4	100%	4
INTERSCIENCE DIAGNOSTIC LABORATORY		4			4
SANFORD SOUTH UNIVERSITY		4			4
CELERION			4	100%	4
MINUTECLINIC DIAGNOSTIC OF TEXAS		4			4
ST. JUDES LABORATORIES		4			4
NORTHPORT MEDICAL CENTER LAB		4			4
MISSOURI DEPARTMENT OF HEALTH AND SENIOR SERVICES			4	100%	4
W. FRANK WELLS NURSING HOME			4	100%	4
IRL MARKET LAB			4	100%	4
ADVANCED DIAGNOSTIC LABORATORY			4	100%	4
KANSAS DEPARTMENT OF HEALTH		2	2	50%	4
CARROLL GARDENS URGENT CARE		4			4
JACKSON CLINIC PA,THE		1	3	75%	4
BAPTIST HEALTH			4	100%	4
ABBOTT LABORATORIES		1	3	75%	4
MIAMI CANCER INSTITUTE			4	100%	4
VALLEY IMMEDIATE CARE		3	1	25%	4
ATLANTIC CONSOLIDATED LABORATORY		4			4
CENTRA CARE POINCIANA			4	100%	4
SOLARIS SENIOR LIVING VERO BEACH		4			4
QUEST DIAGNOSTIC INC TECHINICAL			4	100%	4
TA LABCORP TAMPA			4	100%	4
UNIVERSITY OF CHICAGO MEDICAL CENTER LAB			4	100%	4
ADVENTHEALTH MEDICAL GROUP LAKE NONA		3	1	25%	4
EGL GENETICS DIAGNOSTICS			4	100%	4
NEW YORK STATE ELR - AUBURN COMMUNITY HOSPITAL		4			4
WIREGRASS CLINIC LLC		2	2	50%	4
APOLLO HEALTH & REHABILITATION		1	3	75%	4

Data through Oct 29, 2020 verified as of Oct 30, 2020 at 09:25 AM

Data in this report are provisional and subject to change.

Reporting lab	Inconclusive	Negative	Positive	Percent positive	Total
ADVENTHEALTH CENTRA CARE - KID'S CARE			4	100%	4
MAXHEALTH		3	1	25%	4
BIO-TECH CLINICAL LABORATORIES			4	100%	4
MONROE COUNTY HOSPITAL		3	1	25%	4
UAH STUDENT HEALTH CENTER		4			4
PEDIATRIC HEALTHCARE ALLIANCE			4	100%	4
INFECTION CONTROL/ EMPHEALTH		3	1	25%	4
BARBARA O'REILLY MD PA		4			4
PALM GARDEN OF JACKSONVILLE		4			4
LONG BEACH URGENT CARE		4			4
AZALEA HEALTH		2	2	50%	4
DELTONA HEALTH CARE			4	100%	4
NORTH FLORIDA PEDIATRICS PA		3	1	25%	4
QUEST DIAGNOSITCS INCORPORATED		1	3	75%	4
J FRANK AVEY MD		2	2	50%	4
ESOTERIX GENETIC LABORATORIES		4			4
FHMG_FM AND IM AVALON PARK		1	3	75%	4
NEW YORK STATE ELR - COLUMBIA MEMORIAL HOSPITAL LABORATORY		4			4
NEMOURS CHILDREN'S URGENT CARE, ORLANDO - WATERFORD LAKES			4	100%	4
PALM BEACH COUNTY HEALTH DEPARTMENT LABORATORY			4	100%	4
SOUTHWESTERN REGIONAL MEDICAL CENTER - TULSA		4			4
FORT SANDERS REGIONAL LABORATORY		4			4
ST JOSEPH WOMENS HOSPITAL			4	100%	4
FLORIDA CENTER FOR DERMATOLOGY LABORATORY			4	100%	4
DAVITA LABORATORY		4			4
PATHLINE			4	100%	4
GENUS DIAGNOSTICS			4	100%	4
CONCENTRA URGENT CARE		1	3	75%	4
COVENIENT CARE MEDICAL CLINIC			4	100%	4
PRIMECARE OF DOTHAN-DALEVILLE CLINIC		4			4
HEARTLAND PEDIATRICS OF LAKE PLACID			4	100%	4
MANOR OAKS NURSING & REHAB CENTER		4			4
FLORIDA HOSPITAL ALTAMONTE		2	2	50%	4
MINUTECLINIC DIAGNOSTIC OF PA, LLC (1036)		3	1	25%	4
GASTROENTEROLOGY ASSOCIATES OF PENSACOLA PA		4			4
NEW YORK STATE ELR - NEW YORK PRESBYTERIAN-LOWER MANHATTAN		4			4
MOLECULAR PATHOLOGY LABORATORY			4	100%	4
LABCORP-CRYSTAL RIVER		1	3	75%	4
MEDLABS DIAGNOSTICS		4			4
MARSHALL MEDICAL CENTER SOUTH LAB		3	1	25%	4
ERDOX		4			4
SONIC REFERENCE LABORATORY			4	100%	4
THE UNIVERSITY OF VERMONT MEDICAL CENTER		4			4
CRESTWOOD MEDICAL CENTER		4			4
Northwell Lab			4	100%	4
MEDICAL CENTER AT OCEAN REEF		1	3	75%	4

Data through Oct 29, 2020 verified as of Oct 30, 2020 at 09:25 AM

Data in this report are provisional and subject to change.

Reporting lab	Inconclusive	Negative	Positive	Percent positive	Total
NEW HAMPSHIRE DEPARTMENT OF HEALTH AND HUMAN SERVICES		3	1	25%	4
SILVER CREEK SENIOR LIVING COMMUNITY		4			4
EXPRESS TESTING-ONE			4	100%	4
LIFE CARE CENTER OF JACKSONVILLE			4	100%	4
NEW YORK STATE ELR - MONTEFIORE MEDICAL CENTER LABORATORIES - WEILER		3	1	25%	4
NEW YORK STATE ELR - MONTEFIORE MEDICAL CENTER LABORATORIES NORTH		4			4
MEDICAL CENTER OF BLOUNTSTOWN			4	100%	4
WALGREENS #11293		4			4
ILLINOIS DEPT OF PUBLIC HEALTH LAB - SPRINGFIELD			4	100%	4
SOUTHEASTERN REGIONAL MEDICAL CENTER			4	100%	4
ELTINGVILLE CIRCLE URGENT CARE		4			4
LUMADOC HEALTH		4			4
MD ANDERSON			4	100%	4
DTR LABS		3	1	25%	4
COUNTY OF LOS ANGELES			4	100%	4
WALGREENS #17132		4			4
SOLARIS SENIOR LIVING OF MERRITT ISLAND		4			4
WAKEMED		1	3	75%	4
HOMESTEAD MANOR		4			4
RESOLVE MOLECULAR DIAGNOSTICS		4			4
MIAMI BEACH COMM HLT CTR - NORTH			4	100%	4
GEORGE SAFRAN MD PC		4			4
STETSON UNIVERSITY STUDENT HEALTH CENTER		1	3	75%	4
EAR NOSE AND THROAT ASSOCIATES OF MANATEE, P.A.		4			4
FCHC (OB)-DARWIN SQUARE CTR.			4	100%	4
ECLRS		1	3	75%	4
VICAR'S LANDING NURSING HOME		2	1	33%	3
DEPARTMENT OF PATHOLOGY ROME MEMORIAL		3			3
MOSOLF PEDIATRICS			3	100%	3
ALL CHILDREN'S HOSPITAL		1	2	67%	3
WATERCREST SENIOR LIVING ST. LUCIE WEST		3			3
NOVANT HEALTH PRESBYTERIAN		2	1	33%	3
BEEBE MEDICAL CENTER LABORATORY		3			3
NOT INDICATED		1	2	67%	3
LAKESIDE NEUROLOGIC			3	100%	3
WALGREENS #10775		3			3
WALGREENS #18075		3			3
LAHEY CLINIC MEDICAL CENTER			3	100%	3
URGENT CARE - OCONEE		2	1	33%	3
OCEAN VIEW NURSING AND REHAB CENTER			3	100%	3
BRENTWOOD SENIOR LIVING AT ST PETE			3	100%	3
THE DOCTORS CENTER HEALTHCARE-SOUTHSIDE		1	2	67%	3
WATERMARK LAKE POINTE WOODS LLC		3			3
EAST BANK HOSPITAL - UNIVERSITY OF MINNESOTA MEDICAL CENTER			3	100%	3
VIRGINIA DIVISION OF CONSOLIDATED LABORATORIES			3	100%	3
HUNTINGTON VILLAGE URGENT CARE		3			3

Data in this report are provisional and subject to change.

Reporting lab	Inconclusive	Negative	Positive	Percent positive	Total
BOCA VIPEDIATRICS			3	100%	3
US SPECIALTY LABS			3	100%	3
WINDSOR REFLECTIONS		3			3
KETTERING HEALTH			3	100%	3
CONSULATE HEALTH CARE		1	2	67%	3
FAMILY MEDICINE AT WATERMAN		3			3
DEVELOPMENTAL DISABILITIES DEFENDANT PROGRAM		3			3
BAPTIST MEMORIAL HEALTH CARE		3			3
WALGREENS #5317		3			3
MINUTECLINIC, LLC, DBA MINUTECLINIC #2544		3			3
BIRMINGHAM VAMC		1	2	67%	3
WESLEY CHAPEL INTERNAL MEDICINE AND PEDIATRICS			3	100%	3
MEMORIAL HEALTH CARE SYSTEMS			3	100%	3
WALGREENS #19348		3			3
MONTANA PUBLIC HEALTH LAB			3	100%	3
ALLIANCE LABS @LRMC			3	100%	3
SIGNATURE CARE EMERGENCY CENTER		2	1	33%	3
CROSSVILLE MEDICAL GROUP		1	2	67%	3
VIDANT MEDICAL CENTER			3	100%	3
SOLARIS SENIOR LIVING		3			3
SIGNATURE CARE MONTROSE		2	1	33%	3
CPL LABS			3	100%	3
BORLAND GROOVER		1	2	67%	3
NEW YORK STATE ELR - CHAMPLAIN VALLEY PHYSICIANS HOSPITAL		3			3
ACCESS HEALTH CARE		2	1	33%	3
LAKE CITY VA MEDICAL CENTER			3	100%	3
SHARP MEMORIAL HOSPITAL MICROBIOLOGY DEPT			3	100%	3
PALMS WEST HOSPITAL			3	100%	3
NEW YORK STATE ELR - CENTREX CLINICAL LABS INC		3			3
KEY WEST URGENT CARE, INC		3			3
JACKSON SOUTH COMMUNITY HOSPITAL LAB			3	100%	3
MPG JACKSONVILLE ATLANTIC BLVD		1	2	67%	3
MONTANA DEPARTMENT OF PUBLIC HEALTH & HUMAN SERVICES			3	100%	3
APOLLOMDX LABS			3	100%	3
SPRINGS AT LAKE POINTE WOODS		3			3
IOWA DEPARTMENT OF PUBLIC HEALTH			3	100%	3
WASHINGTON HEIGHTS NYC LAB		3			3
SIGNATURE CARE PFLUGERVILLE			3	100%	3
AVON PARK PEDIATRICS			3	100%	3
CITIZENS BAPTIST MEDICAL CENTERS LAB		3			3
AVANTE AT MT DORA		1	2	67%	3
MD NOW URGENT CARE - DELRAY WEST			3	100%	3
ARBOR OAKS AT TYRONE	1	2			3
NORTH SHORE HEMATOLOGY-ONCOLOGY ASSOCIATES, PC		3			3
MINUTE CLINIC DIAGNOSTIC OF VIRGINIA		2	1	33%	3

Data in this report are provisional and subject to change.

Reporting lab	Inconclusive	Negative	Positive	Percent positive	Total
REHABILITATION CENTER OF WINTER PARK			3	100%	3
LEE MEMORIAL BLOOD CENTER			3	100%	3
MINUTECLINIC DIAGNOSTIC		2	1	33%	3
MORRIS PARK URGENT CARE		3			3
State Lab Unspecifd			3	100%	3
ROHR HOME		2	1	33%	3
ALABAMA CLINICS		1	2	67%	3
CENTRA CARE WINTER HAVEN		1	2	67%	3
SABAL PALMS HEALTH AND REHAB			3	100%	3
MADISON HEALTH AND REHAB			3	100%	3
MINUTECLINIC DIAGNOSTICS MEDICAL GROUP		3			3
JERICHO URGENT CARE		3			3
WILDLIGHT LAB			3	100%	3
CARE CENTERS OF NASSAU		3			3
NEW YORK STATE ELR - ERIE COUNTY PUBLIC HEALTH CLINICAL		3			3
LABCORP - PALM BEACH GARDENS			3	100%	3
JOE DIMAGGIO CHILDREN'S HOSPITAL		1	2	67%	3
MAIMONIDES MEDICAL CENTER		3			3
FLORIDA CANCER SPECIALISTS AND RESEARCH		1	2	67%	3
FLORIDA CLINICAL LABORATORY - BIOREFERENCE LABORATORIES		2	1	33%	3
SANTA BARBARA CARE CENTER			3	100%	3
ALABAMA DEPARTMENT OF PUBLIC HEALTH		1	2	67%	3
ESTATES MEDICAL CENTER		2	1	33%	3
NORTHWEST FLORIDA CLINICAL LAB		1	2	67%	3
DACH MAIN LAB			3	100%	3
OHIO STATE UNIVERSITY MEDICAL CENTER			3	100%	3
ST LUKES HOSPITAL LABORATORY		2	1	33%	3
SCIENTIFIC LABORATORY DIVISION			3	100%	3
THE CLINIC OF PEDIATRICS & GI MEDICINE, INC			3	100%	3
CONSULATE HEATH CARE AT WEST ALTAMONTE			3	100%	3
COVENANT PEDIATRICS		1	2	67%	3
FHCP – ORMOND BEACH			3	100%	3
PEACEHEALTH LABORATORIES		2	1	33%	3
SJH			3	100%	3
PEDIATRICS OF CENTRAL FLORIDA - SAINT CLOUD		3			3
PATIENT FIRST - ALLENTOWN			3	100%	3
SEA LEVEL LABS			3	100%	3
TARRANT COUNTY PUBLIC HEALTH		3			3
TAMPA		1	2	67%	3
MINUTECLINIC DIAGNOSTIC OF KANSAS, PA #8543		3			3
BOROPARK URGENT CARE		3			3
DEPARTMENT OF HEALTH & HUMAN SERVICES		3			3
DEACONESS HOSPITAL			3	100%	3
MID FLORIDA CLINICAL LABORATORY					
WIE TEORIE CENTIONE ENDOTONION		2	1	33%	3
RJ LEE GROUP		2	1	33%	3

Data through Oct 29, 2020 verified as of Oct 30, 2020 at 09:25 AM

Data in this report are provisional and subject to change.

QUEST EIR         2         1         33%         3           NORTHERN LIGHT LABORATORY         1         2         67%         3           NORTHESDE HOSPITAL         2         1         33%         3           QUATRACOR PLAC         3         1         00%         3           NORTH BROWARD HOSPITAL DISTRICT HEALTHCARE FOR THE HOMELESS         3         100%         3           BULLS HEAD LIGHT CARE         3         100%         3           THOMAS LANGLEY         3         100%         3           FAMILY AND INTERNAL MEDIORINE AT AVALON PARK         3         100%         3           SYRING LAKE REHABILITATION CENTER         3         100%         3           WALGREENS 906428         3         100%         3           REMILLARIEST HALLATH MINICANDS         3         100%         3           MORTHEAST ALARAMA REGIONAL MEDICAL CENTER         2         1         30%         3           ROSTRILAST ALARAMA REGIONAL MEDICAL CENTER         3         100%         3           RORTH SATUL ARIO MEDICAL CENTER         3         100%         3           RORTH SATUL ARIO MEDICAL CENTER         3         100%         3           RORTH SATUL ARIO MEDICAL CENTER         3	Reporting lab	Inconclusive	Negative	Positive	Percent positive	Total
NORTHINDED HOSPITAL QUATRACOR PLLC  QUATRACOR	QUEST ELR		2	1	33%	3
QUATRAGOR PLLC    1	NORTHERN LIGHT LABORATORY		1	2	67%	
DYNAGRAL LARDORATORIES         3         100%         3           BULLS HEAD URGENT CARE         3         100%         3           THOMAS LANGLEY         3         100%         3           THOMAS LANGLEY         3         100%         3           THOMAS LANGLEY         3         100%         3           SPRING LAKE REHABILITATION CENTER         3         100%         3           WALGREENS 906428         3         10%         3           PIRISIAN HEALTH MDIADADS         3         10%         3           HILLCREST HEALTH CARE & REHABILITATION CENTER         3         10%         3           NORTH-EAST LARBAMA REGIONAL MEDICAL CENTER         3         100%         3           RORELEWOON DESIDIAL AND MEDICAL CENTER         3         100%         3           RORGEWOON DESIDIAL AND MEDICAL CENTER         3         100%         3           MORTH SAPES HARRING MEDICAL CENTER         3         100%         3           MORTH SAPES HARRING MEDICAL CENTER         3         100%         3           MORTH SAPES HARRING MEDICAL CENTER         3         100%         3           SOFTLAB         3         100%         3         3           SOFTLAB	NORTHSIDE HOSPITAL		2	1	33%	
NORTH SROWARD HOSPITAL DISTRICT HEALTHCARE FOR THE HOMELESS  10 100% 3 100% 3 3 100% 3 3 100% 3 3 100% 3 3 100% 3 3 100% 3 3 100% 3 3 100% 3 3 100% 3 3 100% 3 3 100% 3 3 100% 3 3 100% 3 3 100% 3 3 100% 3 3 100% 3 3 100% 3 3 100% 3 3 100% 3 3 100% 3 3 100% 3 3 100% 3 3 100% 3 3 100% 3 3 100% 3 3 100% 3 3 100% 3 3 100% 3 3 100% 3 3 100% 3 3 100% 3 3 100% 3 3 100% 3 3 100% 3 3 100% 3 3 100% 3 3 100% 3 3 100% 3 3 100% 3 3 100% 3 3 100% 3 3 100% 3 3 100% 3 3 100% 3 3 100% 3 3 100% 3 3 100% 3 3 100% 3 3 100% 3 3 100% 3 3 100% 3 3 100% 3 3 100% 3 3 100% 3 3 100% 3 3 100% 3 3 100% 3 3 100% 3 3 100% 3 3 100% 3 3 100% 3 3 100% 3 3 100% 3 3 100% 3 3 100% 3 3 100% 3 3 100% 3 3 100% 3 3 100% 3 3 100% 3 3 100% 3 3 100% 3 3 100% 3 3 100% 3 3 100% 3 3 100% 3 3 100% 3 3 100% 3 3 100% 3 3 100% 3 3 100% 3 3 100% 3 3 100% 3 3 100% 3 3 100% 3 3 100% 3 3 100% 3 3 100% 3 3 100% 3 3 100% 3 3 100% 3 3 100% 3 3 100% 3 3 100% 3 3 100% 3 3 100% 3 3 100% 3 3 100% 3 3 100% 3 3 100% 3 3 100% 3 3 100% 3 3 100% 3 3 100% 3 3 100% 3 3 100% 3 3 100% 3 3 100% 3 3 100% 3 3 100% 3 3 100% 3 3 100% 3 3 100% 3 3 100% 3 3 100% 3 3 100% 3 3 100% 3 3 100% 3 3 100% 3 3 100% 3 3 100% 3 3 100% 3 3 100% 3 3 100% 3 3 100% 3 3 100% 3 3 100% 3 3 100% 3 3 100% 3 3 100% 3 3 100% 3 3 100% 3 3 100% 3 3 100% 3 3 100% 3 3 100% 3 3 100% 3 3 100% 3 3 100% 3 3 100% 3 3 100% 3 3 100% 3 3 100% 3 3 100% 3 3 100% 3 3 100% 3 3 100% 3 3 100% 3 3 100% 3 3 100% 3 3 100% 3 3 100% 3 3 100% 3 3 100% 3 3 100% 3 3 100% 3 3 100% 3 3 100% 3 3 100% 3 3 100% 3 3 100% 3 3 100% 3 3 100% 3 3 100% 3 3 100% 3 3 100% 3 3 100% 3 3 100% 3 3 100% 3 3 100% 3 3 100% 3 3 100% 3 3 100% 3 3 100% 3 3 100% 3 3 100% 3 3 100% 3 3 100% 3 3 100% 3 3 100% 3 3 100% 3 3 100% 3 3 100% 3 3 100% 3 3 100% 3 3 100% 3 3 100% 3 3 100% 3 3 100% 3 3 100% 3 3 100% 3 3 100% 3 3 100% 3 3 100% 3 3 100% 3 3 100% 3 3 100% 3 3 100% 3 3 100% 3 3 100% 3 3 100% 3 3 100% 3 3 100% 3 3 100% 3 3 100% 3 3 100% 3 3 100% 3 3 100% 3 3 100% 3 3 100% 3 3 100% 3 3 100% 3 3 100% 3 3 100% 3 3 100% 3 100% 3 100% 3 100% 3 100% 3 100% 3 100% 3	QUATRACOR PLLC		3			
BBLLS HEAD URGENT CARE  THOMAS LANGLEY  THOMAS LANGLEY  ARMILY AND INTERNAL MEDICINE AT AVALON PARK  3 100%  3 100%  3 100%  3 100%  3 100%  3 100%  3 100%  3 100%  3 100%  3 100%  3 100%  3 100%  3 100%  3 100%  3 100%  3 100%  3 100%  3 100%  3 100%  3 100%  3 100%  3 100%  3 100%  3 100%  3 100%  3 100%  3 100%  3 100%  3 100%  3 100%  3 100%  3 100%  3 100%  3 100%  3 100%  3 100%  3 100%  3 100%  3 100%  3 100%  3 100%  3 100%  3 100%  3 100%  3 100%  3 100%  3 100%  3 100%  3 100%  3 100%  3 100%  3 100%  3 100%  3 100%  3 100%  3 100%  3 100%  3 100%  3 100%  3 100%  3 100%  3 100%  3 100%  3 100%  3 100%  3 100%  3 100%  3 100%  3 100%  3 100%  3 100%  3 100%  3 100%  3 100%  3 100%  3 100%  3 100%  3 100%  3 100%  3 100%  3 100%  3 100%  3 100%  3 100%  3 100%  3 100%  3 100%  3 100%  3 100%  3 100%  3 100%  3 100%  3 100%  3 100%  3 100%  3 100%  3 100%  3 100%  3 100%  3 100%  3 100%  3 100%  3 100%  3 100%  3 100%  3 100%  3 100%  3 100%  3 100%  3 100%  3 100%  3 100%  3 100%  3 100%  3 100%  3 100%  3 100%  3 100%  3 100%  3 100%  3 100%  3 100%  3 100%  3 100%  3 100%  3 100%  3 100%  3 100%  3 100%  3 100%  3 100%  3 100%  3 100%  3 100%  3 100%  3 100%  3 100%  3 100%  3 100%  3 100%  3 100%  3 100%  3 100%  3 100%  3 100%  3 100%  3 100%  3 100%  3 100%  3 100%  3 100%  3 100%  3 100%  3 100%  3 100%  3 100%  3 100%  3 100%  3 100%  3 100%  3 100%  3 100%  3 100%  3 100%  3 100%  3 100%  3 100%  3 100%  3 100%  3 100%  3 100%  3 100%  3 100%  3 100%  3 100%  3 100%  3 100%  3 100%  3 100%  3 100%  3 100%  3 100%  3 100%  3 100%  3 100%  3 100%  3 100%  3 100%  3 100%  3 100%  3 100%  3 100%  3 100%  3 100%  3 100%  3 100%  3 100%  3 100%  3 100%  3 100%  3 100%  3 100%  3 100%  3 100%  3 100%  3 100%  3 100%  3 100%  3 100%  3 100%  3 100%  3 100%  3 100%  3 100%  3 100%  3 100%  3 100%  3 100%  3 100%  3 100%  3 100%  3 100%  3 100%  3 100%  3 100%  3 100%  3 100%  3 100%  3 100%  3 100%  3 100%  3 100%  3 100%  3 100%  3 100%  3 100%  3 100%  3 100%  3 100%  3 100%  3 100%  3 100%  3 100%  3	DYNACARE LABORATORIES			3	100%	3
THOMAS LANGLEY	NORTH BROWARD HOSPITAL DISTRICT HEALTHCARE FOR THE HOMELESS			3	100%	
FAMILY AND INTERNAL MEDICINE AT AVAILON PARK         3         3         3         3         3         3         3         3         3         3         3         3         3         3         3         3         3         3         3         3         3         3         3         3         3         3         3         3         3         3         3         3         3         3         3         3         3         3         3         3         3         3         3         3         3         3         3         3         3         3         3         3         3         3         3         3         3         3         3         3         3         3         3         3         3         3         3         3         3         3         3         3         3         3         3         3         3         3         3         3         3         3         3         3         3         3         3         3         3         3         3         3         3         3         3         3         3         3         3         3         3         3         3         3 <td>BULLS HEAD URGENT CARE</td> <td></td> <td>3</td> <td></td> <td></td> <td>3</td>	BULLS HEAD URGENT CARE		3			3
SPRING LAKE REHABILITATION CENTER         3         100%         3           WALGREENS 906428         3         100%         3           PRISMA HEALTH MIDLANDS         3         100%         3           HILLCREST HEALTH CARE & REHABILITATION CENTER         3         100%         3           NORTHEAST ALABAMA REGIONAL MEDICAL CENTER         3         100%         3           REGIEWOND HOSPITLA AND MEDICAL CENTER         1         2         67%         3           NORTH SHORE HOSP. INFECTION CONTROL         3         100%         3           GATEWAY CARE CENTER         3         100%         3           NORTH ASPLES HOSPITAL RESPIRATORY THERAPY DEPARTMENT         3         100%         3           SCHTAB         1         3         100%         3           RELIGIBAD EPARTMENT OF HEALTH IN MIAMI DADE COUNTY         2         1         33%         3           RELIGIBAD EPARTMENT OF HEALTH IN MIAMI DADE COUNTY         3         100%         3           SI	THOMAS LANGLEY			3	100%	
WALDERENS 906428         3         3         3         3         3         3         3         3         3         3         3         3         3         3         3         3         3         3         3         3         3         3         3         3         3         3         3         3         3         3         3         3         3         3         3         3         3         3         3         3         3         3         3         3         3         3         3         3         3         3         3         3         3         3         3         3         3         3         3         3         3         3         3         3         3         3         3         3         3         3         3         3         3         3         3         3         3         3         3         3         3         3         3         3         3         3         3         3         3         3         3         3         3         3         3         3         3         3         3         3         3         3         3         3         3	FAMILY AND INTERNAL MEDICINE AT AVALON PARK		3			
PRISMA HEALTH MIDLANDS         3         10%         3           HILLOREST HEALTH CARE & REHABILITATION CENTER         3         1         3         3           NORTHEAST ALBAMA REGIONAL MEDICAL CENTER         3         100%         3           PROGRANTA LABS         1         2         67%         3           PROREANTA LABS         1         2         67%         3           WILLIAM A HINTON STATE LABORATORY INSTITUTE         3         0         3         0           MORTH NAPLES HOSPITAL RESPIRATORY THERAPY DEPARTMENT         3         100%         3           GYON PATH SERVICES         3         100%         3           SOFTLAB         3         100%         3           FLORIDA DEPARTMENT OF HEALTH IN MIAMI DADE COUNTY         2         3         100%         3           SOFTLAB         3         100%         3         10         3         10           RELORIDA DEPARTMENT OF HEALTH IN MIAMI DADE COUNTY         2         3         100%         3         3           SENTARA DORFOLK GENERAL HOSPITAL LABORATORY         3         100%         3         10         3           SENTARA DORFOLK GENERAL HOSPITAL LABORATORY         3         10         3         10         <	SPRING LAKE REHABILITATION CENTER			3	100%	
HILLOREST HEALTH CARE & REHABILITATION CENTER  10 1 3 3 3 3 3 3 3 3 3 3 3 3 3 3 3 3 3 3	WALGREENS #06428		3			3
NORTHEAST ALABAMA REGIONAL MEDICAL CENTER         1         33%         3           ENGLEWOOD HOSPITAL AND MEDICAL CENTER         3         100%         3           PORDENATA LASS         1         2         67%         3           NORTH SHORE HOSP, INFECTION CONTROL         3         100%         3           WILLIAM A HINTON STATE LABORATORY INSTITUTE         1         2         67%         3           AGTEWAY CARE CENTER         3         100%         3           NORTH NAPLES HOSPITAL RESPIRATORY THERAPY DEPARTMENT         3         100%         3           GYN PATH SERVICES         3         100%         3           SOFTLAB         3         100%         3           LORIDA DEPARTMENT OF HEALTH IN MIAMI DADE COUNTY         2         1         3%         3           RAINBOW PEDIATICS         3         100%         3         3         100%         3           SUNTARA NORFOLK GENERAL HOSPITAL CENTRAL LAB         3         100%         3         10%         3           PROHEALTH MEDICAL CLINIC         3         100%         3         10%         3           OSWEGO HOSPITAL LABORATORY         3         100%         3         3           OSKILOW MEMORIAL HOSPITAL LABO	PRISMA HEALTH MIDLANDS			3	100%	
ENGLEWOOD HOSPITAL AND MEDICAL CENTER         3         100%         3           PRORENATA LABS         1         2         67%         3           NORTH SHORE HOSP, INFECTION CONTROL         3         100%         3           WILLIAM A HINTON STATE LABORATORY INSTITUTE         3         10%         3           GATEWAY CARE CENTER         3         100%         3           NORTH NAPLES HOSPITAL RESPIRATORY THERAPY DEPARTMENT         3         100%         3           SIGNIA SERVICES         3         100%         3           SIGNIA SERVICES         3         100%         3           RICHIAD DEPARTMENT OF HEALTH IN MIAMI DADE COUNTY         2         1         33%         3           RICHIAD DEPARTMENT OF HEALTH IN MIAMI DADE COUNTY         2         1         33%         3           RICHIAD SERVICES         3         100%         3         3         100%         3           RICHIAD SERVICES         3         100         3         100%	HILLCREST HEALTH CARE & REHABILITATION CENTER		3			3
PRORENATA LABS         1         2         67%         3         30%         3         3         100%         3         3         100%         3         3         100%         3         3         100%         3         3         100%         3         3         100%         3         3         100%         3         3         100%         3         3         100%         3         3         100%         3         3         100%         3         3         100%         3         3         100%         3         3         100%         3         3         100%         3         3         100%         3         3         100%         3         3         100%         3         3         100%         3         3         100%         3         3         100%         3         3         100%         3         3         100%         3         3         100%         3         3         100%         3         3         100%         3         3         100%         3         3         100%         3         3         100%         3         3         100%         3         3         100%         3         100%	NORTHEAST ALABAMA REGIONAL MEDICAL CENTER		2	1	33%	
NORTH SHORE HOSP. INFECTION CONTROL       3       100%       3         WILLIAM A HINTON STATE LABORATORY INSTITUTE       1       2       67%       3         ARTEWAY CARE CENTER       3       100%       3         NORTH NAPLES HOSPITAL RESPIRATORY THERAPY DEPARTMENT       3       100%       3         GYN PATH SERVICES       3       100%       3         SOFTLAB       3       100%       3         FLORIDA DEPARTMENT OF HEALTH IN MIAMI DADE COUNTY       2       1       33%       3         RAINBOW PEDIATRICS       3       100%       3       3         SURSIA NORFOLK GENERAL HOSPITAL CENTRAL LAB       3       100%       3         SENTARA NORFOLK GENERAL HOSPITAL LABORATORY       3       100%       3         SENEGO HOSPITAL LABORATORY       3       100       3         SOMEGO HOSPITAL LABORATORY       3       100       3         DELTON HEALTH CARE       3       100       3         VA OLUTPATIENT       3       100       3         SEM HEALTH ST LOUIS MICROBIOLOGY LABORATORY       1       2       67%       3         SEM HEALTH ST LOUIS MICROBIOLOGY LABORATORY       3       100       3       3       100       3	ENGLEWOOD HOSPITAL AND MEDICAL CENTER			3	100%	3
WILLIAM A HINTON STATE LABORATORY INSTITUTE       1       2       67%       3         GATEWAY CARE CENTER       3       1       0%       3         NORTH NAPLES HOSPITAL RESPIRATORY THERAPY DEPARTMENT       3       100%       3         GYN PATH SERVICES       3       100%       3         SOFTLAB       3       100%       3         FLORIDA DEPARTMENT OF HEALTH IN MIAMI DADE COUNTY       2       1       33%       33         RAINBOW PEDIATRICS       3       100%       3       3         SINITARA NORFOLK GENERAL HOSPITAL LEBORATORY       3       100%       3         SENTARA NORFOLK GENERAL HOSPITAL LEBORATORY       3       100%       3         GENEVA GENERAL HOSPITAL LABORATORY       3       100%       3         SOWEGO HOSPITAL LABORATORY       3       100%       3         ONLEJOH MENDITAL LABORATORY       3       100%       3         ORTH ASSOCIATES       3       100%       3         DELITON HEALTH CARE       3       100%       3         DELITON HEALTH CARE       3       100%       3         SAM HEALTH STUDIUS MICROBIOLOGY LABORATORY       1       3       100%       3         HARBORCHASE OF VERO BEACH	PRORENATA LABS		1	2	67%	
GATEWAY CARE CENTER       3       100%       3         NORTH NAPLES HOSPITAL RESPIRATORY THERAPY DEPARTMENT       3       100%       3         GYN PATH SERVICES       3       100%       3         SOFILAB       3       100%       3         FLORIDA DEPARTMENT OF HEALTH IN MIAMI DADE COUNTY       2       1       33%       3         RAINBOW PEDIATRICS       3       100%       3         UNION MEDICAL CARE       3       100%       3         SENTARA NORFOLK GENERAL HOSPITAL LAB       3       100%       3         GENEVA GENERAL HOSPITAL LABORATORY       3       100%       3         OSWEGO HOSPITAL LABORATORY       3       100%       3         ONSLOW MEMORIAL HOSPITAL LABORATORY       3       100%       3         ONSLOW MEMORIAL HOSPITAL LABORATORY       3       100%       3         VA OUTPATIENT       3       100%       3         SSM HEALTH ST LOUIS MICROBIOLOGY LABORATORY       1       2       67%       3         SM HEALTH ST LOUIS MICROBIOLOGY LABORATORY       1       2       67%       3         SILINOIS DEPARTMENT OF PUBLIC HEALTH       3       100%       3         HABRORCHASE OF VERO EECO       3       100% </td <td>NORTH SHORE HOSP. INFECTION CONTROL</td> <td></td> <td></td> <td>3</td> <td>100%</td> <td>3</td>	NORTH SHORE HOSP. INFECTION CONTROL			3	100%	3
NORTH NAPLES HOSPITAL RESPIRATORY THERAPY DEPARTMENT       3       100%       3         GYN PART SERVICES       3       100%       3         SOFLAB       3       100%       3         RIORIDA DEPARTMENT OF HEALTH IN MIAMI DADE COUNTY       2       1       30%       3         RIAINBOW PEDIATRICS       3       100%       3       3         UNION MEDICAL CARE       3       100%       3       3         SENTARA NORFOLK GENERAL HOSPITAL CENTRAL LAB       3       100%       3         GENEVA GENERAL HOSPITAL LABORATORY       3       100%       3         ROPROHEALTH MEDICAL CLINIC       3       100%       3         OSWEGO HOSPITAL LABORATORY       3       100%       3         ONLOW MEMORIAL HOSPITAL LABORATORY       3       100%       3         ONLOW MEMORIAL HOSPITAL LABORATORY       3       100%       3         ONLOW DEPARTMENT OF PUBLIC HEALTH       3       100%       3         SEM HEALTH ST LOUIS MICROBIOLOGY LABORATORY       1       2       67%       3         HARBORCHASE OF VERO BEACH       3       100%       3       1       3         HEALTH FIRST IBM-LX       3       100%       3       1       3 <td>WILLIAM A HINTON STATE LABORATORY INSTITUTE</td> <td></td> <td>1</td> <td>2</td> <td>67%</td> <td></td>	WILLIAM A HINTON STATE LABORATORY INSTITUTE		1	2	67%	
GYN PATH SERVICES       3       100%       3         SOFILAB       3       100%       3         FLORIDA DEPARTMENT OF HEALTH IN MIAMI DADE COUNTY       2       1       33%       3         RAINBOW PEDIATRICS       3       100%       3         UNION MEDICAL CARE       3       100%       3         SENTARA NORFOLK GENERAL HOSPITAL CENTRAL LAB       3       100%       3         GREVEA GENERAL HOSPITAL LABORATORY       3       100%       3         OSWEGO HOSPITAL LABORATORY       3       100%       3         ONLOW MEMORIAL HOSPITAL LABORATORY       3       100%       3         DELTON HEALTH CARE       3       100%       3         VA OUTPATIENT       3       100%       3         SSM HEALTH ST LOUIS MICROBIOLOGY LABORATORY       1       2       67%       3         MARBORCHASE OF VERO BEACH       3       100%       3       3         HARBORCHASE OF VERO BEACH       3       100%       3         HEALTH FIRST IBMUX       3       100%       3         RICHARD HUMANG NURSING CENTER       3       100%       3         ONDIOLITY MANOR NURSING CENTER       3       100%       3         CORSO	GATEWAY CARE CENTER		3			3
SOFILAB         3         100%         3           FLORIDA DEPARTMENT OF HEALTH IN MIAMI DADE COUNTY         2         1         33%         33           RAINBOW PEDIATRICS         3         100%         3           SINDARA NORFOLK GENERAL HOSPITAL CENTRAL LAB         3         100%         3           SENTARA NORFOLK GENERAL HOSPITAL LABORATORY         3         100%         3           PROHEALTH MEDICAL CLINIC         3         100%         3           OSWEGO HOSPITAL LABORATORY         3         100%         3           ONSLOW MEMORIAL HOSPITAL LABORATORY         3         100%         3           DELTON HEALTH CARE         3         100%         3           VA OUTPATIENT         3         100%         3           SSM HEALTH ST LOUIS MICROBIOLOGY LABORATORY         1         2         67%         3           SILLINOS DEPARTMENT OF PUBLIC HEALTH         3         100%         3           HARBORCHASE OF VERO BEACH         3         100%         3           IRINIUTECLINIC DIAGNOSTIC OF VIRGINIA, LLC #10454         3         100%         3           RIEALTH FIRST IBM-UX         3         100%         3           RIEALTH FIRST IBM-UX         3         100%         3<	NORTH NAPLES HOSPITAL RESPIRATORY THERAPY DEPARTMENT			3	100%	
FLORIDA DEPARTMENT OF HEALTH IN MIAMI DADE COUNTY         2         1         33         100%         3           RAINBOW PEDIATRICS         3         100%         3         3         3         3         3         3         3         3         3         3         3         3         3         3         3         3         3         3         3         3         3         3         3         3         3         3         3         3         3         3         3         3         3         3         3         3         3         3         3         3         3         3         3         3         3         3         3         3         3         3         3         3         3         3         3         3         3         3         3         3         3         3         3         3         3         3         3         3         3         3         3         3         3         3         3         3         3         3         3         3         3         3         3         3         3         3         3         3         3         3         3         3         3	GYN PATH SERVICES			3	100%	3
RAINBOW PEDIATRICS       3       100%       3         UNION MEDICAL CARE       3       100%       3         SENTARA NORFOLK GENERAL HOSPITAL CENTRAL LAB       3       100%       3         GENEVA GENERAL HOSPITAL LABORATORY       3       100%       3         RROHEALTH MEDICAL CLINIC       3       100%       3         GNEWEGO HOSPITAL LABORATORY       3       100%       3         GNEWEGO HOSPITAL LABORATORY       3       100%       3         GNELOW MEMORIAL HOSPITAL LABORATORY       3       100%       3         ONSLOW MEMORIAL HOSPITAL LABORATORY       3       100%       3         VA OUTPATIENT       3       100%       3         SSM HEALTH ST LOUIS MICROBIOLOGY LABORATORY       1       2       67%       3         SSM HEALTH ST LOUIS MICROBIOLOGY LABORATORY       1       2       67%       3         HEALTH FIRST IBM-UX       3       100%       3         HEALTH FIRST IBM-UX       3       100%       3         RIEA MEDICAL CENTER       3       100%       3         RIEA MEDICAL CENTER       3       100%       3         CONSOLIDATED LABORATORY SERVICES       3       100%       3         C	SOFTLAB			3	100%	
UNION MEDICAL CARE       3       100%       3         SENTARA NORFOLK GENERAL HOSPITAL CENTRAL LAB       3       100%       3         GENEVA GENERAL HOSPITAL LABORATORY       3       100%       3         PROHEALTH MEDICAL CLINIC       3       100%       3         OSWEGO HOSPITAL LABORATORY       3       13       3       3         GNT ASSOCIATES       2       1       33%       3         DELTON MEMORIAL HOSPITAL LABORATORY       3       100%       3         DELTON HEALTH CARE       3       100%       3         SSM HEALTH ST LOUIS MICROBIOLOGY LABORATORY       1       2       67%       3         SSM HEALTH ST LOUIS MICROBIOLOGY LABORATORY       1       2       67%       3         SLILINOIS DEPARTMENT OF PUBLIC HEALTH       3       100%       3         HABBORCHASE OF VERO BEACH       3       100%       3         MINUTECLINIC DIAGNOSTIC OF VIRGINIA, LLC #10454       3       1       3         HEALTH FIRST IBM-UX       3       100%       3         UNION CITY MANOR NURSING CENTER       3       100%       3         ONSOLIDATED LABORATORY SERVICES       3       100%       3         BARONESE ERLANGER HOSPITAL	FLORIDA DEPARTMENT OF HEALTH IN MIAMI DADE COUNTY		2	1	33%	
SENTARA NORFOLK GENERAL HOSPITAL CENTRAL LABO       3       100%       3         GENEVA GENERAL HOSPITAL LABORATORY       3       100%       3         PROHEALTH MEDICAL CLINIC       3       100%       3         OSWEGO HOSPITAL LABORATORY       3       1       3       3         GRIT ASSOCIATES       2       1       33%       3         ONSLOW MEMORIAL HOSPITAL LABORATORY       3       100%       3         DELTON HEALTH CARE       3       100%       3         VA OUTPATIENT       3       100%       3         SSM HEALTH ST LOUIS MICROBIOLOGY LABORATORY       1       2       67%       3         SILLINOS DEPARTMENT OF PUBLIC HEALTH       3       100%       3         HARBORCHASE OF VERO BEACH       3       100%       3         MINUTECLINIC DIAGNOSTIC OF VIRGINIA, LLC #10454       3       100%       3         RIEA MEDICAL CENTER       3       100%       3         RIEA MEDICAL CENTER       3       100%       3         USONS CLIDATED LABORATORY SERVICES       3       100%       3         BARONES SERLANGER HOSPITAL       3       100%       3         URGENT CARE NEW SMYRNA BEACH       3       100%       3 <td>RAINBOW PEDIATRICS</td> <td></td> <td></td> <td>3</td> <td>100%</td> <td></td>	RAINBOW PEDIATRICS			3	100%	
GENEVA GENERAL HOSPITAL LABORATORY       3       100%       3         PROHEALTH MEDICAL CLINIC       3       100%       3         OSWEGO HOSPITAL LABORATORY       3       1       33       3         GNT ASSOCIATES       2       1       33%       3         ONSLOW MEMORIAL HOSPITAL LABORATORY       3       100%       3         DELTON HEALTH CARE       3       100%       3         VA OUTPATIENT       3       100%       3         SSM HEALTH ST LOUIS MICROBIOLOGY LABORATORY       1       2       67%       3         SILLINOS DEPARTMENT OF PUBLIC HEALTH       3       100%       3         HARBORCHASE OF VERO BEACH       3       100%       3         MINUTECLINIC DIAGNOSTIC OF VIRGINIA, LLC #10454       3       100%       3         RHEALTH FIRST IBM-UX       3       100%       3         RHEA MEDICAL CENTER       3       100%       3         UNION CITY MANOR NURSING CENTER       3       100%       3         BARONESS ERLANGER HOSPITAL       3       100%       3         URGENT CARE NEW SMYRNA BEACH       3       100%       3         MAYO       1       2       67%       3	UNION MEDICAL CARE		3			3
PROHEALTH MEDICAL CLINIC       3       100%       3         OSWEGO HOSPITAL LABORATORY       3       1       3       3         GNT ASSOCIATES       2       1       33%       3         ONSLOW MEMORIAL HOSPITAL LABORATORY       3       100%       3         DELTON HEALTH CARE       3       100%       3         VA OUTPATIENT       3       100%       3         SSM HEALTH ST LOUIS MICROBIOLOGY LABORATORY       1       2       67%       3         ILLINOIS DEPARTMENT OF PUBLIC HEALTH       3       100%       3         HARBORCHASE OF VERO BEACH       3       100%       3         MINUTECLINIC DIAGNOSTIC OF VIRGINIA, LLC #10454       3       100%       3         HEALTH FIRST IBM-UX       3       100%       3         RHEA MEDICAL CENTER       3       100%       3         UNION CITY MANOR NURSING CENTER       3       100       3         CONSOLIDATED LABORATORY SERVICES       3       100       3         BARONESS ERLANGER HOSPITAL       3       100       3         URGENT CARE NEW SMYRNA BEACH       3       100       3         MAYO       1       2       67%       3         CAPT	SENTARA NORFOLK GENERAL HOSPITAL CENTRAL LAB			3	100%	
OSWEGO HOSPITAL LABORATORY       3       3       3       3       3       3       3       3       3       3       3       3       3       3       3       3       3       3       3       3       3       3       3       3       3       3       3       3       3       3       3       3       3       3       3       3       3       3       3       3       3       3       3       3       3       3       3       3       3       3       3       3       3       3       3       3       3       3       3       3       3       3       3       3       3       3       3       3       3       3       3       3       3       3       3       3       3       3       3       3       3       3       3       3       3       3       3       3       3       3       3       3       3       3       3       3       3       3       3       3       3       3       3       3       3       3       3       3       3       3       3       3       3       3       3       3       3	GENEVA GENERAL HOSPITAL LABORATORY		3			3
GNT ASSOCIATES       2       1       33%       3         ONSLOW MEMORIAL HOSPITAL LABORATORY       3       100%       3         DELTON HEALTH CARE       3       100%       3         VA OUTPATIENT       3       100%       3         SSM HEALTH ST LOUIS MICROBIOLOGY LABORATORY       1       2       67%       3         ILLINOIS DEPARTMENT OF PUBLIC HEALTH       3       100%       3         HARBORCHASE OF VERO BEACH       3       100%       3         MINUTECLINIC DIAGNOSTIC OF VIRGINIA, LLC #10454       3       100%       3         HEALTH FIRST IBM-UX       3       100%       3         RHEA MEDICAL CENTER       3       100%       3         UNINO CITY MANOR NURSING CENTER       3       100%       3         CONSOLIDATED LABORATORY SERVICES       3       100%       3         BARONESS ERLANGER HOSPITAL       3       100%       3         URGENT CARE NEW SMYRNA BEACH       3       100%       3         MAYO       1       2       67%       3         CAPTAIN JAMES A. LOVELL FEDERAL HEALTHCARE CENTER       3       100%       3	PROHEALTH MEDICAL CLINIC			3	100%	3
ONSLOW MEMORIAL HOSPITAL LABORATORY       3       100%       3         DELTON HEALTH CARE       3       100%       3         VA OUTPATIENT       3       100%       3         SSM HEALTH ST LOUIS MICROBIOLOGY LABORATORY       1       2       67%       3         ILLINOIS DEPARTMENT OF PUBLIC HEALTH       3       100%       3         HARBORCHASE OF VERO BEACH       3       100%       3         MINUTECLINIC DIAGNOSTIC OF VIRGINIA, LLC #10454       3       100%       3         HEALTH FIRST IBM-UX       3       100%       3         RHEA MEDICAL CENTER       3       100%       3         UNINO CITY MANOR NURSING CENTER       3       100%       3         CONSOLIDATED LABORATORY SERVICES       3       100%       3         BARONESS ERLANGER HOSPITAL       3       100%       3         URGENT CARE NEW SMYRNA BEACH       3       100%       3         MAYO       1       2       67%       3         CAPTAIN JAMES A. LOVELL FEDERAL HEALTHCARE CENTER       3       100%       3	OSWEGO HOSPITAL LABORATORY		3			3
DELTON HEALTH CARE       3       100%       3         VA OUTPATIENT       3       100%       3         SSM HEALTH ST LOUIS MICROBIOLOGY LABORATORY       1       2       67%       3         ILLINOIS DEPARTMENT OF PUBLIC HEALTH       3       100%       3         HARBORCHASE OF VERO BEACH       3	GNT ASSOCIATES		2	1	33%	3
VA OUTPATIENT       3       100%       3         SSM HEALTH ST LOUIS MICROBIOLOGY LABORATORY       1       2       67%       3         ILLINOIS DEPARTMENT OF PUBLIC HEALTH       3       100%       3         HARBORCHASE OF VERO BEACH       3       3       3         MINUTECLINIC DIAGNOSTIC OF VIRGINIA, LLC #10454       3       100%       3         HEALTH FIRST IBM-UX       3       100%       3         RHEA MEDICAL CENTER       3       100%       3         UNION CITY MANOR NURSING CENTER       3       100%       3         CONSOLIDATED LABORATORY SERVICES       3       100%       3         BARONESS ERLANGER HOSPITAL       3       100%       3         URGENT CARE NEW SMYRNA BEACH       3       100%       3         MAYO       1       2       67%       3         CAPTAIN JAMES A. LOVELL FEDERAL HEALTHCARE CENTER       3       100%       3	ONSLOW MEMORIAL HOSPITAL LABORATORY		3			3
SSM HEALTH ST LOUIS MICROBIOLOGY LABORATORY       1       2       67%       3         ILLINOIS DEPARTMENT OF PUBLIC HEALTH       3       100%       3         HARBORCHASE OF VERO BEACH       3       3       3         MINUTECLINIC DIAGNOSTIC OF VIRGINIA, LLC #10454       3       100%       3         HEALTH FIRST IBM-UX       3       100%       3         RHEA MEDICAL CENTER       3       100%       3         UNION CITY MANOR NURSING CENTER       3       100%       3         CONSOLIDATED LABORATORY SERVICES       3       100%       3         BARONESS ERLANGER HOSPITAL       3       100%       3         URGENT CARE NEW SMYRNA BEACH       3       100%       3         MAYO       1       2       67%       3         CAPTAIN JAMES A. LOVELL FEDERAL HEALTHCARE CENTER       3       100%       3	DELTON HEALTH CARE			3	100%	3
ILLINOIS DEPARTMENT OF PUBLIC HEALTH       3       100%       3         HARBORCHASE OF VERO BEACH       3       3       3         MINUTECLINIC DIAGNOSTIC OF VIRGINIA, LLC #10454       3       5       3         HEALTH FIRST IBM-UX       3       100%       3         RHEA MEDICAL CENTER       3       100%       3         UNION CITY MANOR NURSING CENTER       3       100%       3         CONSOLIDATED LABORATORY SERVICES       3       100%       3         BARONESS ERLANGER HOSPITAL       3       100%       3         URGENT CARE NEW SMYRNA BEACH       3       100%       3         MAYO       1       2       67%       3         CAPTAIN JAMES A. LOVELL FEDERAL HEALTHCARE CENTER       3       100%       3	VA OUTPATIENT			3	100%	3
HARBORCHASE OF VERO BEACH       3       3       3       3       3       3       3       3       3       3       3       3       3       3       3       3       3       3       3       3       3       3       3       3       3       3       3       3       3       3       3       3       3       3       3       3       3       3       3       3       3       3       3       3       3       3       3       3       3       3       3       3       3       3       3       3       3       3       3       3       3       3       3       3       3       3       3       3       3       3       3       3       3       3       3       3       3       3       3       3       3       3       3       3       3       3       3       3       3       3       3       3       3       3       3       3       3       3       3       3       3       3       3       3       3       3       3       3       3       3       3       3       3       3       3       3       3<	SSM HEALTH ST LOUIS MICROBIOLOGY LABORATORY		1	2	67%	3
MINUTECLINIC DIAGNOSTIC OF VIRGINIA, LLC #10454       3       3       100%       3         HEALTH FIRST IBM-UX       3       100%       3         RHEA MEDICAL CENTER       3       3       3         UNION CITY MANOR NURSING CENTER       3       100%       3         CONSOLIDATED LABORATORY SERVICES       3       100%       3         BARONESS ERLANGER HOSPITAL       3       100%       3         URGENT CARE NEW SMYRNA BEACH       3       100%       3         MAYO       1       2       67%       3         CAPTAIN JAMES A. LOVELL FEDERAL HEALTHCARE CENTER       3       100%       3	ILLINOIS DEPARTMENT OF PUBLIC HEALTH			3	100%	3
HEALTH FIRST IBM-UX       3       100%       3         RHEA MEDICAL CENTER       3       3       3         UNION CITY MANOR NURSING CENTER       3       100%       3         CONSOLIDATED LABORATORY SERVICES       3       100%       3         BARONESS ERLANGER HOSPITAL       3       100%       3         URGENT CARE NEW SMYRNA BEACH       3       100%       3         MAYO       1       2       67%       3         CAPTAIN JAMES A. LOVELL FEDERAL HEALTHCARE CENTER       3       100%       3	HARBORCHASE OF VERO BEACH		3			3
RHEA MEDICAL CENTER       3       3         UNION CITY MANOR NURSING CENTER       3       3         CONSOLIDATED LABORATORY SERVICES       3       100%       3         BARONESS ERLANGER HOSPITAL       3       100%       3         URGENT CARE NEW SMYRNA BEACH       3       100%       3         MAYO       1       2       67%       3         CAPTAIN JAMES A. LOVELL FEDERAL HEALTHCARE CENTER       3       100%       3	MINUTECLINIC DIAGNOSTIC OF VIRGINIA, LLC #10454		3			3
UNION CITY MANOR NURSING CENTER 3 3 100% 3 CONSOLIDATED LABORATORY SERVICES 3 100% 3 BARONESS ERLANGER HOSPITAL 3 5 3 100% 3 URGENT CARE NEW SMYRNA BEACH 3 100% 3 MAYO 1 2 67% 3 CAPTAIN JAMES A. LOVELL FEDERAL HEALTHCARE CENTER 3 100% 3	HEALTH FIRST IBM-UX			3	100%	3
CONSOLIDATED LABORATORY SERVICES  BARONESS ERLANGER HOSPITAL  URGENT CARE NEW SMYRNA BEACH  MAYO  1 2 67%  3 100%  3 20%  3 30%  3 30%  3 30%  3 30%  3 30%  3 30%  3 30%  3 30%  3 30%  3 30%  3 30%  3 30%  3 30%  3 30%  4 3 3 30%  5 3 30%  5 3 30%  5 3 30%  5 3 30%  5 3 30%  5 3 30%  5 3 30%  5 3 30%  5 3 30%  5 3 30%  5 3 30%  5 3 30%  5 3 30%  5 3 30%  5 3 30%  5 3 30%  5 3 30%  5 3 30%  5 3 30%  5 3 30%  5 3 30%  5 3 30%  5 3 30%  5 3 30%  5 3 30%  5 3 30%  5 3 30%  5 3 30%  5 3 30%  5 3 30%  5 3 30%  5 3 30%  5 3 30%  5 3 30%  5 3 30%  5 3 30%  5 3 30%  5 3 30%  5 3 30%  5 3 30%  5 3 30%  5 3 30%  5 3 30%  5 3 30%  5 3 30%  5 3 30%  5 3 30%  5 3 30%  5 3 30%  5 3 30%  5 3 30%  5 3 30%  5 3 30%  5 3 30%  5 3 30%  5 3 30%  5 3 30%  5 3 30%  5 3 30%  5 3 30%  5 3 30%  5 3 30%  5 3 30%  5 3 30%  5 3 30%  5 3 30%  5 3 30%  5 3 30%  5 3 30%  5 3 30%  5 3 30%  5 3 30%  5 3 30%  5 3 30%  5 3 30%  5 3 30%  5 3 30%  5 3 30%  5 3 30%  5 3 30%  5 3 30%  5 3 30%  5 3 30%  5 3 30%  5 3 30%  5 3 30%  5 3 30%  5 3 30%  5 3 30%  5 3 30%  5 3 30%  5 3 30%  5 3 30%  5 3 30%  5 3 30%  5 3 30%  5 3 30%  5 3 30%  5 3 30%  5 3 30%  5 3 30%  5 3 30%  5 3 30%  5 3 30%  5 3 30%  5 3 30%  5 3 30%  5 3 30%  5 3 30%  5 3 30%  5 3 30%  5 3 30%  5 3 30%  5 3 30%  5 3 30%  5 3 30%  5 3 30%  5 3 30%  5 3 30%  5 3 30%  5 3 30%  5 3 30%  5 3 30%  5 3 30%  5 3 30%  5 3 30%  5 3 30%  5 3 30%  5 3 30%  5 3 30%  5 3 30%  5 3 30%  5 3 30%  5 3 30%  5 3 30%  5 3 30%  5 3 30%  5 3 30%  5 3 30%  5 3 30%  5 3 30%  5 3 30%  5 3 30%  5 3 30%  5 3 30%  5 3 30%  5 3 30%  5 3 30%  5 3 30%  5 3 30%  5 3 30%  5 3 30%  5 3 30%  5 3 30%  5 3 30%  5 3 30%  5 3 30%  5 3 30%  5 3 30%  5 3 30%  5 3 30%  5 3 30%  5 3 30%  5 3 30%  5 3 30%  5 3 30%  5 3 30%  5 3 30%  5 3 30%  5 3 30%  5 3 30%  5 3 30%  5 3 30%  5 3 30%  5 3 30%  5 3 30%  5 3 30%  5 3 30%  5 3 30%  5 3 30%  5 3 30%  5 3 30%  5 3 30%  5 3 30%  5 3 30%  5 3 30%  5 3 30%  5 3 30%  5 3 30%  5 3 30%  5 3 30%  5 3 30%  5 3 30%  5 3 30%  5 3 30%  5 3 30%  5 3 30%  5 3 30%  5 3 30%  5 3 30%  5 3 30%  5 3 30	RHEA MEDICAL CENTER		3			3
BARONESS ERLANGER HOSPITAL 3 3 100% 3 URGENT CARE NEW SMYRNA BEACH 3 100% 3 MAYO 1 2 67% 3 CAPTAIN JAMES A. LOVELL FEDERAL HEALTHCARE CENTER 3 100% 3	UNION CITY MANOR NURSING CENTER		3			3
URGENT CARE NEW SMYRNA BEACH 3 100% 3 MAYO 1 2 67% 3 CAPTAIN JAMES A. LOVELL FEDERAL HEALTHCARE CENTER 3 100% 3	CONSOLIDATED LABORATORY SERVICES			3	100%	3
URGENT CARE NEW SMYRNA BEACH 3 100% 3 MAYO 1 2 67% 3 CAPTAIN JAMES A. LOVELL FEDERAL HEALTHCARE CENTER 3 100% 3	BARONESS ERLANGER HOSPITAL		3			
MAYO 1 2 67% 3 CAPTAIN JAMES A. LOVELL FEDERAL HEALTHCARE CENTER 3 100% 3	URGENT CARE NEW SMYRNA BEACH			3	100%	
	MAYO		1	2	67%	
	CAPTAIN JAMES A. LOVELL FEDERAL HEALTHCARE CENTER			3	100%	3
	MAGNOLIA PEDIATRICS			3	100%	

Data through Oct 29, 2020 verified as of Oct 30, 2020 at 09:25 AM

Data in this report are provisional and subject to change.

Reporting lab	Inconclusive	Negative	Positive	Percent positive	Total
FLORIDA LABORATORY ANALYSIS, LLC			3	100%	3
AMERICAN FAMILY CARE- ORANGE BEACH			3	100%	3
AVANTE INVERNESS		1	2	67%	3
MERCY MEDICAL URGENT CARE CENTER INC		2	1	33%	3
CLEVELAND TENNESSEE HOSPITAL COMPANY		3			3
UNC HOSPITAL/MCLENDON CLINICAL LABORATORIES			3	100%	3
MARYLAND STATE DEPT OF HEALTH	2		1	33%	3
UCF STUDENT HEALTH SERVICES LABORATORY			3	100%	3
FLORIDA MEDICAL CLINIC PA		3			3
OMNICARE PHARMACY OF TEXAS 1		3			3
MEDICAL CENTER ENTERPRISE			3	100%	3
CREEKSIDE CARE CENTER			3	100%	3
MERCY MEDICAL CENTER			3	100%	3
REGIONAL MEDICAL LAB			3	100%	3
VIRACOR		2	1	33%	3
RAINBOW PEDIATRIC CENTER			3	100%	3
MANORCARE NURSING & REHABILITATION CENTER-NAPLES		3			3
TUSCAN GARDENS OF VENETIA MANAGEMENT COMPANY		3			3
LEEESBURG REGIONAL MEDICAL CENTER		1	2	67%	3
TUSKAWILLA NURSING AND REHAB CENTER		1	2	67%	3
NOT GIVEN		1	1	50%	2
WALGREENS # 05818		2			2
SOUTH DAKOTA DEPARTMENT OF HEALTH		2			2
ST PETERSBURG PEDIATRICS-EAST BAY			2	100%	2
SOUTH NASSAU COMMUNITIES HOSPITAL		1	1	50%	2
MINUTECLINIC DIAGNOSTIC OF PENNSYLVANIA, LLD #1545		2			2
UNITED MEMORIAL MEDICAL CENTER			2	100%	2
PINELLAS POINT NURSING AND REHAB			2	100%	2
SOUTHERN OCEAN MEDICAL CENTER		2			2
SPARROW CENTRAL LAB			2	100%	2
UK HEALTHCARE			2	100%	2
ROCKEFELLER UNIVERSITY CLINICAL GENOMICS LABORATOR		2			2
UT PATH			2	100%	2
SOUTHEAST GEORGIA HEALTH SYSTEM			2	100%	2
SOUTHCOM LABORATORY		2			2
SCDHEC BUREAU OF LABORATORIES			2	100%	2
PEACE RIVER MEDICAL CENTER		2			2
WALGREENS #4705		2			2
WHOLE CHILD PEDIATRICS			2	100%	2
QUEST DIAGNOSTICS-OCALA-SE 3RD		2			2
PASSPORT HEALTH			2	100%	2
WALGREENS #04417		2			2
JEFFERSON COUNTY HEALTH DEPARTMENT-MONTICELLO		2			2
PARKVIEW REHABILITATION CENTER AT WINTER PARK		2			2
PRECISION DIAGNOSTIC INC		2			2
JOHNNIE RUTH CLARKE LAB			2	100%	2

Data through Oct 29, 2020 verified as of Oct 30, 2020 at 09:25 AM

Data in this report are provisional and subject to change.

Reporting lab	Inconclusive	Negative	Positive	Percent positive	Total
ROSS MEDICAL GROUP			2	100%	2
MINUTECLINIC DIAGNOSTIC OF NORTH CAROLINA, PC		1	1	50%	2
STEWARD ST ELIZABETH MEDICAL CENTER			2	100%	2
UNIVERSITY OF MICHIGAN		2			2
WALGREENS #03136		2			2
WALGREENS #05362		2			2
VIRGINIA DEPT OF HEALTH OFFICE OF EPIDEMIOLOGY			2	100%	2
WALGREENS #04152		2			2
QUEST DIAGNOSTICS-OCALA-SW HIGHWAY 200		2			2
THE WELLNESS CENTER AT LAKEWOOD RANCH			2	100%	2
YORK HOSPITAL - LABORATORY			2	100%	2
TIEHH BIOTERRORISM RESPONSE LAB			2	100%	2
Walker BaptistMedCtr		1	1	50%	2
THE HOSPITAL OF PROVIDENCE EMERGENCY ROOM			2	100%	2
STEUBEN COUNTY PUBLIC HEALTH		2			2
UT SOUTHWESTERN MEDICAL CENTER			2	100%	2
UNIVERSITY OF KANSAS MEDICAL CENTER			2	100%	2
MUNSON MEDICAL CENTER			2	100%	2
PREMIER MEDICAL LABORATORY			2	100%	2
ROSEWOOD HEALTH AND REHABILITATION CENTER			2	100%	2
THE REHABILITATION CENTER OF LAKE CITY			2	100%	2
OHIO DEPARTMENT OF HEALTH LABORATORY		2			2
TRI COUNTY NURSING HOME		2			2
NEW YORK STATE ELR - BETH ISRAEL MEDICAL CENTER LABS		2			2
REMISE OCCUPATIONAL HEALTH SOLUTIONS INC			2	100%	2
TALLAHASSEE MEMORIAL HEALTHCARE FAMILY MED RESIDENCY			2	100%	2
UF HEALTH FAMILY MEDICINE-KERNAN SQUARE			2	100%	2
THE TERRACE AT IVY ACRES ALF		2			2
ROANE MEDICAL CENTER		1	1	50%	2
WISE HEALTH SYSTEM		1	1	50%	2
RIVERVIEW MEDICAL CLINIC		2			2
VILLA HEALTH NH LLC			2	100%	2
TMH EC NORTHEAST LABORATORY			2	100%	2
TRICORE REFERENCE LABORATORY		1	1	50%	2
SUMNER REGIONAL MEDICAL CENTER		2			2
ST LUKES HOSPITAL			2	100%	2
SPECIALTY LABORATORIES			2	100%	2
LAKEVIEW CENTER, INC.		2			2
ORCHID COVE			2	100%	2
PALOS COMMUNITY HOSPTAL LABORATORY			2	100%	2
PALM CITY NURSING AND REHAB CENTER			2	100%	2
SARASOTA MEMORIAL MEDICAL URGENT CARE CENTER			2	100%	2
UNIVERSITY OF MARYLAND MEDICAL CENTER			2	100%	2
UW MEDICINE VIROLOGY LAB			2	100%	2
VANAYER HEALTHCARE AND REHAB CENTER		2			2
PALM BEACH CDH - DELRAY BEACH			2	100%	2

Data in this report are provisional and subject to change.

Reporting lab	Inconclusive	Negative	Positive	Percent positive	Total
SOUTHEASTERN PEDIATRIC ASSOCIATES			2	100%	2
VIGILINT HEALTHCARE		1	1	50%	2
NAVAL BRANCH MEDICAL CLINIC			2	100%	2
RAINY LAKE MEDICAL CENTER			2	100%	2
MINUTECLINIC DIAGNOSTIC OF MICHIGAN		2			2
UNIVERSITY OF AL STUDENT HEALTH CENTER			2	100%	2
VAIL VALLEY MEDICAL CENTER			2	100%	2
SPRING HILL REGIONAL HOSPITAL			2	100%	2
ST. CLOUD PHARMACY AND WELLNESS CENTER		2			2
NATIONWIDE LABORATORY SERVICES		1	1	50%	2
TRUE HEALTH- HOFFNER		2			2
UT MEMPHIS UNIVERSITY HEALTH SERVICES			2	100%	2
WINDERMERE MEDICAL CENTER			2	100%	2
CERTIVIA LABORATORIES			2	100%	2
PM PEDIATRICS OF BAYSIDE, PLLC - MANHASSET		2			2
YORKVILLE PEDIATRIC URGENT CARE		2			2
VIRTUA MEMORIAL HOSPITAL BURLINGTON COUNTY			2	100%	2
ACCESS PHARMACY		2			2
UNIVERSITY HOSPITAL OF BROOKLYN		2			2
UTMB PATHOLOGY CLINICAL SERVICES LABORATORY			2	100%	2
COMPUNET CLINICAL LAB			2	100%	2
SPECTRA LABS		1	1	50%	2
LONG ISLAND JEWISH FOREST HILLS HOSPITAL		2			2
COASTAL FAMILY PRACTICE			2	100%	2
COASTAL MEDICAL LAB			2	100%	2
SHORE MEDICAL CENTER		2			2
Robert Cranfield			2	100%	2
PREMIER FAMILY AND SPORTS MEDICINE		1	1	50%	2
SCIENTIA DIAGNOSTICS			2	100%	2
FIRST CARE - MIDDLESBORO			2	100%	2
ORLANDO ORTHOPAEDIC OUTPATIENT SURGERY CENTER			2	100%	2
OCEAN REEF MEDICAL CENTER			2	100%	2
SHANDS AT LAKE SHORE LAB			2	100%	2
PEACEHEALTH CENTRAL		2			2
EPIC REFERENCE LABS INC			2	100%	2
FLORIDA MEDICAL CLINIC - MULTI SPECIALTY CAMPUS			2	100%	2
NEBRASKA MEDICAL CENTER			2	100%	2
NURSES HELPING HANDS INC ALF		2			2
NEW YORK STATE DEPARTMENT OF HEALTH		1	1	50%	2
CUMBERLAND MEDICAL CENTER INC		2			2
DEKALB MEDICAL CENTER LABORATORY			2	100%	2
CONEMAUGH MEMORIAL MEDICAL CENTER		2			2
TRINITAS REGIONAL MEDICAL CENTER		1	1	50%	2
DELCARE PA			2	100%	2
CONSULATE HEALTH CARE SAFETY HARBOR			2	100%	2
CORTLAND REGIONAL MEDICAL CENTER		2			2

Data through Oct 29, 2020 verified as of Oct 30, 2020 at 09:25 AM

Data in this report are provisional and subject to change.

Reporting lab	Inconclusive	Negative	Positive	Percent positive	Total
ERIE COUNTY MEDICAL CTR CLINICAL LABS		2			2
FLORIDA COMMUNITY HEALTH CENTERS, INC.			2	100%	2
HELIX KH UC			2	100%	2
COMMONWEALTH OF MASSACHUSETTS			2	100%	2
GREATER MOBILE URGENT CARE - SPRINGHILL			2	100%	2
DEPARTMENT OF HEALTH AND HUMAN SERVICES DIVISION OF BEHAVIORAL HEALTH		1	1	50%	2
CULLMAN REGIONAL MEDICAL CENTER		2			2
DMC UNIVERSITY LABORATORIES		1	1	50%	2
FLORIDA KEYS PED & ADOLES CTR			2	100%	2
GEORGIA DEPARTMENT OF PUBLIC HEALTH			2	100%	2
EXPRESSCARE URGENT CARE CENTER			2	100%	2
DOTHAN PEDIATRIC CLINIC			2	100%	2
ADVENTHEALTH FAMILY MEDICINE AT TUSKAWILLA		2			2
ADVENTIST HINSDALE HOSPITAL LABORATORY			2	100%	2
ADVENT HEALTH MEDICAL GROUP INTERNAL MEDICINE - ORLANDO		2			2
ADVENTHEALTH CENTRA CARE- SANDLAKE		2			2
GALEN BAYLOR EXTENSION		2			2
BAYMEADOWS PRIMARY CARE		2			2
BOCA RATON REHABILITATION CENTER			2	100%	2
APOLLO SURGERY CENTER			2	100%	2
FAST TRACK URGENT CARE CENTER - DOWNTOWN			2	100%	2
FLORIDA CLINICAL LABORATORY INC			2	100%	2
GANDY CROSSING CARE CENTER			2	100%	2
FIRST CHOICE MEDICAL PC			2	100%	2
CROSSROADS			2	100%	2
GENETIC ASSAYS INC			2	100%	2
HARTFORD HOSPITAL ANCILLARY LAB		1	1	50%	2
THE TRADITION OF THE PALM BEACHES		2			2
CITRUS PARK			2	100%	2
TUFTS MEDICAL CENTER			2	100%	2
Cleveland Clinic Weston			2	100%	2
GROVES CENTER			2	100%	2
GREENVILLE MEMORIAL HOSPITAL LAB			2	100%	2
HAWTHORNE INN OF LAKELAND		2			2
COLLEGE POINT URGENT CARE		2			2
FEDERAL CORRECTIONAL INSTITUTION MARIANNA			2	100%	2
EMORY UNIVERSITY HOSPITAL			2	100%	2
CRUC CMCH-COVID-19		2			2
DAYSPRING VILLAGE		2			2
PINELLAS PARK HEALTH CENTER - PINELLAS CHD			2	100%	2
PHYSICIANS IMMEDIATE CARE AURORA			2	100%	2
PUBLIC HEALTH LABORATORY	1		1	50%	2
PRIMECARE		2			2
PARADIGM LABORATORIES			2	100%	2
RAPID CITY RUGENT CARE			2	100%	2
HEALTH NETWORK LABORATORIES		1	1	50%	2

Data through Oct 29, 2020 verified as of Oct 30, 2020 at 09:25 AM

Data in this report are provisional and subject to change.

Reporting lab	Inconclusive	Negative	Positive	Percent positive	Total
NO FLORIDA PEDIATRICS, PA - BRADFORD		2		-	2
GEISINGER MEDICAL CENTER		2			2
BAYLOR COLLEGE OF MEDICINE			2	100%	2
AMERICAN MEDICAL LABORATORIES			2	100%	2
LEGACY LABORATORY SERVICES			2	100%	2
BAYLOR ESOTERIC AND MOLECULAR LAB			2	100%	2
LORI MCAULIFFE MD PA			2	100%	2
MCWHORTER SCHOOL OF PHARMACY		2			2
MD NOW URGENT CARE CENTER INC.			2	100%	2
LUCID DIAGNOSTICS LABS			2	100%	2
MC DIAGNOSTIC OF CONNECTICUT, PC #1960		2			2
NORTH DAKOTA DEPT OF HEALTH MICROBIOLOGY			2	100%	2
NLC LABS			2	100%	2
NORTHWELL HEALTH			2	100%	2
LABS PLUS LLC		2			2
MERCY HEALTH LAB		1	1	50%	2
MAKO MEDICAL			2	100%	2
LOWELL GENERAL HOSPITAL			2	100%	2
MEDICAL CENTER LABORATORY			2	100%	2
MARIANNA HEALTH AND REHAB		2			2
IN AND OUT URGENT CARE			2	100%	2
PREMIER MEDICAL ASSOCIATES		2			2
HILLVIEW LABORATORY			2	100%	2
HOME ACCESS HEALTH			2	100%	2
INTERNAL MEDICINE ASSOCIATES-DUNELLON			2	100%	2
LABCORP - OHIO			2	100%	2
ORANGE COUNTY HEALTH DEPARTMENT		1	1	50%	2
PALMETTTO FACILITY INC		2			2
JRS LABORATORY			2	100%	2
BFT LAB			2	100%	2
ALBIBI			2	100%	2
ADVENTHEALTH CENTRA CARE ST. CLOUD			2	100%	2
JOHNSON CITY MEDICAL CENTER		1	1	50%	2
ALVERNO CLINICAL LABORATORIES			2	100%	2
ADVANCED MEDICAL CARE			2	100%	2
CARL R DARNALL ARMY MEDICAL CENTER			2	100%	2
CARE 365			2	100%	2
CGH MEDICAL CENTER			2	100%	2
LAWNWOOD REGIONAL MED CENTER		1	1	50%	2
LAKELAND REGIONAL HEALTH SYSTEMS INC			2	100%	2
MEDRITE URGENT CARE			2	100%	2
MINUTECLINIC DIAGNOSTIC OF PA LLC		2			2
JACKSON LABORATORY OF GENOMIC MEDICINE		2			2
MEMORIAL SLOAN KETTERING CANCER CENTER		1	1	50%	2
ASTORIA HEALTH AND REHABILITATION CENTER		2			2
IN & OUT URGENT CARE METAIRIE			2	100%	2

Data through Oct 29, 2020 verified as of Oct 30, 2020 at 09:25 AM

Data in this report are provisional and subject to change.

Reporting lab	Inconclusive	Negative	Positive	Percent positive	Total
MONTEFIORE MEDICAL CENTER LABS MONTEFIORE		1	1	50%	2
NATIONAL JEWISH HEALTH			2	100%	2
OAKHURST CENTER		2			2
NOVADX		2			2
PEDIATRIC HEALTH CARE (3577)		1	1	50%	2
OKLAHOMA STATE DEPARTMENT OF HEALTH-PUBLIC HEALTH LABORATORY			2	100%	2
JOHN T MATHER MEMORIAL HOSPITAL LABORATORY		2			2
LABCORP SOUTH CHARLESTON			2	100%	2
BLISS HEALTHCARE SERVICES			2	100%	2
LABCORP - STUART		1	1	50%	2
CAREWELL URGENT CARE			2	100%	2
ASPEN VALLEY HOSPITAL			2	100%	2
ALLIANCE FOR MULTISPECIALTY RESEARCH		2			2
BIOHEALTH MEDICAL LAB INC			2	100%	2
MARSHFIELD LABORATORIES			2	100%	2
ADVENTHEALTH CENTRA CARE LAKE BUENA VISTA			2	100%	2
PHYSICIANS LABORATORY SERVICES			2	100%	2
PENINSULA CARE & REHABILITATION CENTER			2	100%	2
PINELLAS CARE CENTER			2	100%	2
PIEDMONT HOSPITAL LAB			2	100%	2
MAILBOX DIAGNOSTICS		1	1	50%	2
LABCORP - JACKSONVILLE			2	100%	2
MINUTECLINIC, LLC #03268		2			2
PREMIER LABORATORY SERVICES, LLC			2	100%	2
LAKEWOOD RANCH ER 24/7			2	100%	2
MEMORIAL HERMANN CONSOLIDATED LABORATORY SERVICES			2	100%	2
PTC LABORATORIES			2	100%	2
MADISON COUNTY HEALTH DEPARTMENT		2			2
MINUTECLINIC DIAGNOSTIC OF NEW JERSEY, LLC # 7069		2			2
VERMONT DEPARTMENT OF HEALTH LABORATORY		1	1	50%	2
BRADENTON PHYSICIANS MEDICAL CENTER			2	100%	2
BAPTIST HEALTH MEDICAL CENTER			2	100%	2
MINUTECLINIC DIAGNOSTIC OF TEXAS, LLC #0080		2			2
SPRINGS MEDICAL LAB		1	1	50%	2
ST. JOSEPH REGIONAL MEDICAL CENTER			2	100%	2
WEST KENDALL HOSPITAL			2	100%	2
BRITO MEDICAL CENTER			2	100%	2
SANFORD REGIONAL HOSPITAL WORTHINGTON		2			2
ROSLYN URGENT CARE		2			2
VA HOSPITAL			2	100%	2
VALLEY BAPTIST MEDICAL CENTER: BROWNSVILLE			2	100%	2
LABORATORY CORPORTATION OF AMERICA		1	1	50%	2
RUSH UNIVERSITY MEDICAL CENTER LABORATORY			2	100%	2
LAFAYETTE NURSING AND REHAB			2	100%	2
BIOREFERENCE LABORATORIES INC			2	100%	2
LAKESIDE OAKS			2	100%	2

Data through Oct 29, 2020 verified as of Oct 30, 2020 at 09:25 AM

Data in this report are provisional and subject to change.

Reporting lab	Inconclusive	Negative	Positive	Percent positive	Total
BAPTIST OUTPATIENT SERVICES			2	100%	2
ATLAS GENOMICS			2	100%	2
MEDSTAR HARBOR HOSPITAL			2	100%	2
MEDCOMP SCIENCES, LLC			2	100%	2
WALGREENS #02862		2			2
SOUTHSIDE FAMILY MEDICAL		2			2
MEDFUSION		2			2
LAB CORP PHOENIX			2	100%	2
VETERANS OUTPATIENT CLINIC			2	100%	2
ACL LABORATORIES INDUSTRIAL TOXICOLOGY			2	100%	2
MAGNOLIA ADULT, LLC			2	100%	2
SYLVAN NURSING			2	100%	2
CHILDREN'S HEALTHCARE OF ATLANTA/EGLESTON		2			2
SUNCOAST BLOOD BANK			2	100%	2
ADVANCED URGENT CARE LLC			2	100%	2
WALGREENS # 03852		2			2
WALGREENS #02798		2			2
SOUTHEASTERN OUTPATIENT SURGERY CENTER		2			2
ADVANCED URGENT CARE CENTER OF THE UPPER KEYS			2	100%	2
JOHN D. ARCHBOLD MEM. HOSPITAL			2	100%	2
UNIVERSITY OF ALABAMA BIRMINGHAM HOSPITAL LABORATORIES		2			2
UC CORAL GABLES			2	100%	2
BAY EDUCATORS WELLNESS CENTER			2	100%	2
MARCO ISLAND HOSPITAL INC D/B/A		1	1	50%	2
HOUSTON HEALTH DEPARTMENT - BUREAU OF LABORATORY SERVICES			2	100%	2
URGENT CARE OF LONGWOOD			2	100%	2
WALGREENS #07388		2			2
ADVENTHEALTH MEDICAL GROUP FAMILY MEDICINE AT ALTAMONTE SPRINGS		1	1	50%	2
ALTRU DIAGNOSTICS INC			2	100%	2
IGENEX INC		2			2
HOWARD BEACH URGENT CARE		2			2
LEXINGTON MEDICAL CENTER			2	100%	2
HORIZON MEDICAL GROUP		2			2
ABSOLUTE HEALTH INTERNAL MED & PEDIATRICS		2			2
HORIZON MEDICAL CENTER			1	100%	1
NEW YORK PRESBYTERIAN HOSPITAL			1	100%	1
MINUTECLINIC DIAGNOSTIC OF KANSAS, PA		1			1
MINUTE CLINIC DIAGNOSTIC OF PENNSYLVANIA		1			1
MINIUTECLINIC DIAG OF IND, LLC #6553		1			1
BUFFALO VAMC			1	100%	1
ILLINOIS DEPT OF PUBLIC HEALTH LABS			1	100%	1
MID FLORIDA COMMUNITY SERVICES			1	100%	1
BEAUMONT REFERENCE LABORATORY			1	100%	1
BRANDON REGIONAL EMERGENCY CTR			1	100%	1
KENTUCKY CABINET FOR HEALTH AND FAMILY SERVICES			1	100%	1
UNIVERSITY URGENT CARE			1	100%	1

Data through Oct 29, 2020 verified as of Oct 30, 2020 at 09:25 AM

Data in this report are provisional and subject to change.

Reporting lab	Inconclusive	Negative	Positive	Percent positive	Total
KETTERING MEDICAL CENTER			1	100%	1
KEY WEST BRANCH MEDICAL CLINIC			1	100%	1
BELLIN HEALTH LAB			1	100%	1
Mt Sinai Aventura			1	100%	1
MEDICAL ARTS LABORATORY			1	100%	1
IVAN, MAYA			1	100%	1
CHRISTIANA HOSPITAL		1			1
LEGACY ER & URGENT CARE - FRISCO WEST			1	100%	1
INTEGRATED GENETICS SEQUENOM		1			1
JS HEALTHCARE			1	100%	1
KEY TRAINING CENTER			1	100%	1
Lab MSMC Hialeah			1	100%	1
KANA MEDICAL			1	100%	1
UMASS MEMORIAL/MARLBORO HOSPITAL			1	100%	1
MEMORIAL HERMANN SOUTHWEST HOSPITAL			1	100%	1
ADVANCED MEDICAL LABORATORIES (AML)			1	100%	1
MCH PHYSICIANS GROUP			1	100%	1
MEDICAL UNIVERSITY SC HOSPITAL			1	100%	1
METHODIST MANSFIELD MEDICAL CENTER			1	100%	1
ABSOLUTE QUICK CARE LLC		1			1
CLAYMED OF NORTH FLORIDA			1	100%	1
MHS LAB		1			1
ADVANCE GASTROENTEROLOGY			1	100%	1
LABCORP HOUSTON			1	100%	1
CAREHERE HUDSON BAY			1	100%	1
LITTLE PINE PEDIATRICS			1	100%	1
UNIVERSITY OF FLORIDA			1	100%	1
LABCORP - FT LAUDERDALE		1			1
LOYOLA UNIVERSITY MEDICAL CENTER LABORATORY			1	100%	1
KINGS BAY PEDIATRICS LLC			1	100%	1
MCR HEALTH LAWTON CHILES ADMINISTRATION STE A		1			1
MAYO CLINIC LABS			1	100%	1
L3HARRIS FAMILY MEDICAL CENTER			1	100%	1
LACORP			1	100%	1
CAROMONT HEALTH			1	100%	1
LABORTORY COPRORATION OF AMERICA			1	100%	1
CHI ST. LUKE'S HEALTH BCM MEDICAL CENTER			1	100%	1
LAKE COMMUNITY ACTION AGENCY		1			1
LEESBURG FAMILY MEDICINE		1			1
LABCORP - LADY LAKE			1	100%	1
CAREWELL JW - WORCESTER LNC			1	100%	1
LAREDO EMERGENCY ROOM			1	100%	1
BEAUMONT HOSPITAL, GROSSE POINTE			1	100%	1
VIVEX/UMTB BIOMEDICAL			1	100%	1
FRASER MEMORIAL HOSPITAL			1	100%	1
MERCYONE DES MOINES MEDICAL CENTER			1	100%	1

Data through Oct 29, 2020 verified as of Oct 30, 2020 at 09:25 AM

Data in this report are provisional and subject to change.

Reporting lab	Inconclusive	Negative	Positive	Percent positive	Total
MERITUS MEDICAL CENTER			1	100%	1
BASCOM PALMER-MICRO LAB			1	100%	1
ATHENS LIMESTONE HOSPITAL		1			1
HERNANDO COUNTY HEALTH DEPT			1	100%	1
GLOBAL CENTRAL LABS AT PPD		1			1
BEAUFORT MEMORIAL			1	100%	1
USF PHYSICIANS GROUP			1	100%	1
MDS PHARMA SERVICES		1			1
CARENOW URGENT CARE-WEST END		1			1
CARENOW-LEBANON			1	100%	1
VA OUT PATIENT CENTER			1	100%	1
MEMORIAL HEALTH UNIVERSITY MEDICAL CENTER			1	100%	1
MERCY - NORTH IOWA			1	100%	1
MELBOURNE FAMILY PRACTICE			1	100%	1
MEDICAL CENTER OF CENTRAL GEORGIA			1	100%	1
BETTERMED URGENT CARE			1	100%	1
WINDSOR MANOR			1	100%	1
ADVENT HEALTH PRIMARY CARE AT OWASA			1	100%	1
WILMINGTON VA MEDICAL CENTER			1	100%	1
UNKN			1	100%	1
AFC URGENT CARE DENVER HIGHLANDS			1	100%	1
LARGO MEDICAL CENTER INDIAN ROCKS			1	100%	1
UNIVERSITY OF MISSOURI HEALTH CARE			1	100%	1
LAKE REGIONAL HEALTH			1	100%	1
ADVANCED URGENT CARE OF MARATHON			1	100%	1
UNIVERSITY OF MIAMI, MILLER SCHOOL OF MEDICINE MICROBIOLOGY DEPARTMENT			1	100%	1
VA HOSPITAL PATH & LAB			1	100%	1
WELLNOW URGENT CARE-OSWEGO			1	100%	1
VA LONG BEACH HEALTHCARE			1	100%	1
VALLEY MEDICAL LABORATORY			1	100%	1
APC PEDIATRICS			1	100%	1
UPMC NORTHWEST HOSPITAL			1	100%	1
ALLIED PHYSICIANS GROUP PLLC		1			1
LABCORP - ORANGE PARK			1	100%	1
URGENT DOC - URGENT CARE CLINIC			1	100%	1
ALTA BATES SUMMIT MEDICAL CENTER CLINICAL LAB			1	100%	1
HANCOCK REGIONAL HOSPITAL		1			1
LABCORP SEATTLE			1	100%	1
LABCORP LAFAYETTE		1			1
APS-SUMMIT CARE PHARMACY, LLC DBA OMNICARE		1			1
VA OUTPATIENT CLINIC			1	100%	1
LADY LAKE SPECIALTY CARE			1	100%	1
VALLEY HOSPITAL MEDICAL CENTER		1			1
GSM OCED Subsection			1	100%	1
GWINNETT MEDICAL CENTER			1	100%	1
ADVICE FOR OPTIMAL WELLNESS			1	100%	1

Data in this report are provisional and subject to change.

Reporting lab	Inconclusive	Negative	Positive	Percent positive	Total
HOLYOKE MEDICAL CENTER			1	100%	1
ISLAND DOCTORS DAYTONA			1	100%	1
IDAHO HEALTH DEPARTMENT			1	100%	1
INNOVATIVE HEALTH DIAGNOSTIC OF CALIFORNIA			1	100%	1
INSPIRIT SENIOR LIVING			1	100%	1
LABCORP - HOLLYWOOD			1	100%	1
HEALTH CENTRAL PARK		1			1
KINGWOOD EMERGENCY HOSPITAL			1	100%	1
ASSOCIATES MD CYPRESS CREEK			1	100%	1
KEY WEST MEDICAL CENTER	1				1
MARINA DEL REY HOSPITAL LAB			1	100%	1
MARYLAND DEPARTMENT OF HEALTH AND MENTAL HYGIENE			1	100%	1
VISTA DEL SOL MED ASSOC		1			1
CAREWELL 203			1	100%	1
LOUNDY		1			1
VITAE DIAGNOSTICS			1	100%	1
VIBRANT AMERICA		1			1
WALGREENS #10125		1			1
WARD MEMORIAL HOSPITAL		1			1
WALKIN MEDICAL URGENT CARE, NEW CITY			1	100%	1
24 HOUR PEDIATIC CARE CENTER			1	100%	1
CHARLOTTE CHD PORT CHARLOTTE		1			1
LAKELAND HILLS CENTER			1	100%	1
GLEN FALLS HOSPITAL DEPARTMENT OF PATHOLOGY		1			1
ACCESSLAB		1			1
LIFELINK TRANSPLANT INSTITUTE LAB			1	100%	1
Viracor Eurofins			1	100%	1
LEXINGTON PLACE SENIOR LIVING COMMUNITY		1			1
CATHEDRAL GERONTOLOGY CENTER DBA CATHEDRAL CARES			1	100%	1
GENESIS MICROBIOLOGY LAB		1			1
CVS UT2297068CV SALT LAKE CITY		1			1
ASCENSION ST. MICHAEL'S HOSPITAL LAB			1	100%	1
SEATTLE-KING COUNTY			1	100%	1
SCRIPPS CLINIC MEDICAL			1	100%	1
DE TAR HOSPITAL			1	100%	1
SACRED HEART MEDICAL GROUP			1	100%	1
DUKE HEALTH REGIONAL HOSPITAL			1	100%	1
SAMANTHA WILSON CARE CENTER		1			1
SAINT JOSEPHS HOSPITAL OF ATLANTA			1	100%	1
SIGNATURE CARE MIDLAND			1	100%	1
BABTIST HOSPITAL			1	100%	1
HEALTH ALLIANCE			1	100%	1
GRAND VIEW HOSPITAL			1	100%	1
BAPTIST PRIMARY CARE SOUTH			1	100%	1
INDIAN RIVER CLINICAL LABORATORY, INC.		1			1
WALGREENS #03234		1			1

Data in this report are provisional and subject to change.

Reporting lab	Inconclusive	Negative	Positive	Percent positive	Total
CULVER CITY URGENT CARE			1	100%	1
CLERMONT HEALTH DEPARTMENT			1	100%	1
CLEVELAND CLINIC OHIO LABORATORIES			1	100%	1
ELEMENTS PHARMACY			1	100%	1
AFFINITY URGENT CARE			1	100%	1
PRINCETON BMC LABORATORY		1			1
PROFESSIONAL HEALTH EXAMINERS			1	100%	1
WASHINGTON STATE DEPARTMENT OF HEALTH PUBLIC HEALTH LABORATORIES			1	100%	1
WATSON CLINIC BARTOW			1	100%	1
COBLESKILL REGIONAL HOSPITAL		1			1
POUDRE VALLEY HOSPITAL			1	100%	1
HOLLAND COMMUNITY HOSPITAL		1			1
WELLINGTON WEST 100176			1	100%	1
HACKENSACK UNIVERSITY MEDICAL CENTER		1			1
FALMOUTH BY THE SEA			1	100%	1
FIFTH AVENUE PEDIATRICS			1	100%	1
REGIONAL MEDICAL CENTER BAYONET POINT			1	100%	1
ELITE CARE			1	100%	1
ANGEL KIDS PEDIATRICS- NORMANDY LOCATION		1			1
QUALITY LAB			1	100%	1
AMD			1	100%	1
WALGREENS #05711		1			1
ANDREWS INSTITUTE AMBULATORY SURGERY CENTER		1			1
BAYSTATE MEDICAL CENTER			1	100%	1
BOSTON MEDICAL CENTER			1	100%	1
BRANDON OUTREACH CLINIC			1	100%	1
BASSETTI & ASSOCIATES, MD, PA			1	100%	1
BIOMAT ORLANDO		1			1
THYROID SPECIALTY LABORATORY			1	100%	1
CLIFTON-FINE HOSPITAL LABORATORY		1			1
THE INTERNAL MEDICAL GROUP		1			1
BROOKSVILLE REGIONAL HOSPITAL			1	100%	1
CAREMED INTERNAL MEDICINE			1	100%	1
CHOTA COMMUNITY HEALTH SERVICES		1			1
US LABORATORIES			1	100%	1
CHP COVID-19 (TX)			1	100%	1
URGENT DOC -NACOGODOCHES CLINIC			1	100%	1
UNIVERSITY OF WASHINGTON MEDICAL CENTER (UWMC) EMERGENCY DEPT.			1	100%	1
AFFILIATED LABORATORIES INC			1	100%	1
VA CLINIC		1			1
AUGUSTA HEALTH CLINICAL LABORATORY			1	100%	1
UNITED LABORATORY SERVICES CORP			1	100%	1
ALLIANCE LABORATORY SERVICES			1	100%	1
CLINICAL PATHOLOGY LABORATORIES SOUTHEAST			1	100%	1
Florida Clinical Laboratory			1	100%	1
FLORIDA HOSPITAL APOPKA			1	100%	1

Data in this report are provisional and subject to change.

Reporting lab	Inconclusive	Negative	Positive	Percent positive	Total
ST. LUCIE COUNTY HEALTH DEPARTMENT		1			1
BMC/JACSONVILLE		1			1
FLORIDA HOSPITAL ORMOND BEACH			1	100%	1
SPECTRUM LUDINGTON			1	100%	1
BERKSHIRE MEDICAL CENTER			1	100%	1
BLUEWATER TOXICOLOGY			1	100%	1
SPRINGFIELD HOSPITAL			1	100%	1
ST. LUKE'S HOSPITAL - BETHLEHEM CAMPUS		1			1
DERMDX, DIV OF AURORA DIAGNOSTICS/BERNHARDT LAB		1			1
SYNIVERSE WELLNESS CENTER		1			1
CULLMAN REGIONAL URGENT CARE		1			1
CAREWELL URGENT CARE FITCHBURG			1	100%	1
SYNAPSE ANALYTICAL LABS		1			1
EAST TENNESSEE STATE UNIVERSITY		1			1
ELMHURST MEMORIAL HOSPITAL			1	100%	1
DIAGNOSTIC & MEDICAL SPECIALISTS OF GREENWICH		1			1
SUNY AT STONY BROOK			1	100%	1
CONSULATE HEALTH CARE OF VERO BEACH			1	100%	1
VETERANS HOSPITAL - EAST ORANGE			1	100%	1
DOCTORS HOSPITAL OF LAREDO			1	100%	1
DOCTOR'S WALK-IN CLINIC / QUEST DIAGNOSTICS			1	100%	1
DOCTOR'S IN-HOUSE LAB/COMMUNITY HEALTH CENTERS OF PINELLAS - JOHNNIE R			1	100%	1
BAPTIST HEALTH LEXINGTON			1	100%	1
FIT4LIFE MEDICAL CENTER			1	100%	1
AVERA SACRED HEART HOSPITAL			1	100%	1
VILKOR SCIENTIFIC			1	100%	1
EXPRESS LAB LIVINGSTON			1	100%	1
DIAGNOSTICS		1			1
YUMA REGIONAL MEDICAL CENTER			1	100%	1
FLORIDA FAMILY LABORATORY		1			1
FAIRVIEW SOUTHDALE			1	100%	1
FAITH FAMILY PRACTICE			1	100%	1
CLINICAL LABORATORY DEPARTMENT			1	100%	1
MOUNT SINAI BROOKLYN LABORATORY		1			1
DAYTONA BEACH CENTRA CARE			1	100%	1
NELSON BIOLOGICAL			1	100%	1
DALLAS MEDICAL CENTER			1	100%	1
ALABAMA REFERENCE LAB			1	100%	1
LABORATORIO MEDICO CENTRAL CONDOMINO MD			1	100%	1
LAKE PARK OF MADISON		1			1
MEDICAL ASSOCIATES OF CARTER		1			1
LABCORP-MIAMI BRANCH			1	100%	1
WALK IN URGENT CARE			1	100%	1
Masonic Medical Research Institute			1	100%	1
MADISON AT OVIEDO			1	100%	1
LOPEZ		1			1

Data through Oct 29, 2020 verified as of Oct 30, 2020 at 09:25 AM

Data in this report are provisional and subject to change.

Reporting lab	Inconclusive	Negative	Positive	Percent positive	Total
Lourdes Hospital			1	100%	1
LABCORP RICHMOND			1	100%	1
GAMMA HEALTHCARE, INC		1			1
INFECTION CONTROL DEPT			1	100%	1
AHEC CLINIC		1			1
GALVESTON COUNTY HEALTH DISTRICT			1	100%	1
MIAMI CHILDRENS HOSPITAL MIDTOWN OUTPATIENT CENTER			1	100%	1
AFC URGENT CARE PINELLAS PARK			1	100%	1
JACKSONVILLE STATEFL			1	100%	1
INNOVATIVE COVID-DIVERSEY			1	100%	1
INTERMOUNTAIN MEDICAL CENTER			1	100%	1
EXCEL URGENT CARE OF NJ			1	100%	1
HAWAII DEPARTMENT OF HEALTH LAB			1	100%	1
HENRICO DOCTOR'S LABORATORY			1	100%	1
GROWING TOGETHER PEDIATRICS, LLC		1			1
HAVASU REGIONAL MEDICAL CENTER			1	100%	1
CFHC - FROSTPROOF			1	100%	1
WESTOX LABS		1			1
PARKWAY REGIONAL MEDICAL CENTER LAB			1	100%	1
WESTON COUNTY HEALTH SERVICES			1	100%	1
HIGHLAND PARK LAKEWOOD PRESTON HOLLOW			1	100%	1
FLORIDA DIGESTIVE AND LIVER SPECIALISTS			1	100%	1
POLK COUNTY HEALTH DEPARTMENT			1	100%	1
ENZO LABS INC			1	100%	1
PORT SAINT JOHN FAMILY PRACTICE			1	100%	1
DUKE UNIVERSITY POINT OF CARE TESTING PROGRAM			1	100%	1
ESOTERIC LAB			1	100%	1
CHATSWORTH ASSISTED LIVING COMMUNITY AT PGA NATIONAL			1	100%	1
PELICAN LANDING		1			1
EXPEDIAN URGENT CARE			1	100%	1
CHRISTUS SPOHN HOSPITAL			1	100%	1
CHILDRENS MEDICAL CENTER			1	100%	1
COVID PROCESSING SITE			1	100%	1
CQUENTIA NGS, LLC			1	100%	1
BRISTOL REGINAL MEDICAL CENTER			1	100%	1
COOPER CLINIC			1	100%	1
DEACONESS URGENT CARE CENTER			1	100%	1
DOCS URGENT CARE			1	100%	1
EH FARGO HOSPITAL LABORATORY			1	100%	1
BIODORON LABORATORIES			1	100%	1
BAYONET POINT HOSPITAL LAB			1	100%	1
OHIO DEPARTMENT OF HEALTH			1	100%	1
COMMONWEALTH OF VIRGINIA DIVISION OF CONSOLIDATED LABORATORY SERVICES			1	100%	1
OVIEDO CHILDRENS HEALTH CENTER LLC		1			1
CLEARWATER PEDIATRIC CARE			1	100%	1
COASTAL SKIN SURGERY AND DERMATOLOGY			1	100%	1

Data through Oct 29, 2020 verified as of Oct 30, 2020 at 09:25 AM

Data in this report are provisional and subject to change.

Reporting lab	Inconclusive	Negative	Positive	Percent positive	Total
CENTRAL DUPAGE HOSPITAL			1	100%	1
ORLANDO HEALTH PHYSICIAN ASSOCIATES			1	100%	1
OMNICARE PHARMACY OF TEXAS 1, LP		1			1
WHEATON FRANCISCAN LABORATORY			1	100%	1
ORLANDO LUTHERAN TOWERS		1			1
LAWRENCE GENERAL HOSPITAL			1	100%	1
NORTHWELL GLEN COVE		1			1
GREENTREE MEDICAL CENTER			1	100%	1
OAKWOOD HOSPITAL - SOUTHSHORE			1	100%	1
FREEPORT ER DOX URGENT CARE		1			1
GOLDING-GRANADO MEDICAL ASSOCIATES		1			1
HARLEM HOSPITAL CENTER		1			1
HENRY FORD WEST BLOOMFIELD HOSPITAL			1	100%	1
HIGHLANDS CLINICAL LABORATORY			1	100%	1
HEARTLAND REGIONAL MEDICAL CENTER		1			1
NORTH BROWARD MEDICAL CENTER			1	100%	1
HEALGEN SCIENTIFIC			1	100%	1
ORDRS, INC.			1	100%	1
DSI LABORATORIES-NAPLES-7TH			1	100%	1
EDGAR PRICE FAMILY & CHILDREN HEALTHCARE CENTER			1	100%	1
PATHOLOGYT & LAB MEDICINE SERVICES			1	100%	1
DESOTO HEALTH & REHAB LLC		1			1
PEDIATRIC ASSOCIATES - JACKSONVILLE			1	100%	1
PALMETTO PRIMARY CARE PHYSICIANS			1	100%	1
FLAGLER COLLEGE- HEALTH SERVICES			1	100%	1
FLORIDA EPIDEMIOLOGY PROGRAM			1	100%	1
EXCEPTIONAL EMERGENCY CENTER			1	100%	1
PALM SPRINGS GENERAL HOSPITAL			1	100%	1
PALM COAST DRAW STATION/AMERICAN HEALTH ASSOCIATES		1			1
HEALTHY STEPS PEDIATRICS			1	100%	1
HILTON HEAD HOSPITAL/INPATIENT			1	100%	1
MONROE COUNTY HEALTH DEPARTMENT			1	100%	1
HARDIN MEMORIAL HOSPITAL - HEARTLAND PATHOLOGY CONSULTANTS			1	100%	1
HEALTHCARE ASSOCIATES OF IRVING, LLP			1	100%	1
UNIVERSITY OF MARYLAND PATHOLOGY ASSOCIATES			1	100%	1
VITAL CARE URGENT CARE			1	100%	1
WALGREENS #07636		1			1
QUEST DIAGNOSTICS MASSACHUSETTS LLC		1			1
MINUTECLINIC DIAGNOSTIC OF OHIO #6192		1			1
USC VERDUGO HILLS HOSPITAL			1	100%	1
GOOD SAMARITAN SOCIETY OF DELAND			1	100%	1
DOCTORS HEARING			1	100%	1
ENTRUST IMMEDIATE CARE			1	100%	1
DICKSON MEDICAL ASSOCIATES PC PATH LAB		1			1
CONWAY MEDICAL CENTER			1	100%	1
NEW YORK UNIVERSITY MEDICAL CENTER			1	100%	1

Data through Oct 29, 2020 verified as of Oct 30, 2020 at 09:25 AM

Data in this report are provisional and subject to change.

Reporting lab	Inconclusive	Negative	Positive	Percent positive	Total
ER NEAR ME HULEN		1			1
GEORGETOWN URGENT CARE			1	100%	1
MOUNT SINAI HOSPITAL			1	100%	1
GEORGE WASHINGTON UNIVERSITY HOSPITAL			1	100%	1
FIU HEALTH CARE CENTER			1	100%	1
FLORIDA KEYS PED AND ADOLES CTR			1	100%	1
PENINSULA REGIONAL MED CTR LAB			1	100%	1
CITYMD		1			1
COMMUNITY			1	100%	1
SAINT ALPHONSUS REGIONAL MEDICAL CENTER			1	100%	1
CHIEFLAND MEDICAL CENTER			1	100%	1
SANTA MONICA CA-UCLA MC			1	100%	1
CVS PHARMACY NO 802		1			1
DELAWARE DIAGNOSTICS LABS			1	100%	1
DRR JMC URGENT CARE DONALD ROSS			1	100%	1
CVS/PHARMACY #12000		1			1
REEVES COUNTY HOSPITAL DISTRICT			1	100%	1
REDMED OF CROSSTOWN			1	100%	1
UF STUDENT HEALTH CARED CENTER			1	100%	1
SURETOX LABORATORY LLC			1	100%	1
SOUTH LAKE FAMILY HEALTH CENTER			1	100%	1
SOUTHWEST REGIONAL PCR LABORATORY			1	100%	1
SPECTRUM LABORATORY			1	100%	1
STEPHENS COUNTY HOSPITAL			1	100%	1
SONATA HUNTERS CREEK			1	100%	1
SIGNATURE CARE COLLEGE STATION			1	100%	1
SHELBYVILLE HOSPITAL COMPANY		1			1
TENNESSEE DEPARTMENT OF HEALTH (TDH) - REGIONAL LABORATORY			1	100%	1
SOLARIS HEALTHCARE PLANT CITY		1			1
SYNERGENE LABORATORY			1	100%	1
GENEIQ			1	100%	1
PM PEDIATRICS OF SELDEN PLLC		1			1
GATEWAY LABORATORIES		1			1
PRACTITIONERS IN MOTION			1	100%	1
POMONA VALLEY COMMUNITY HOSPITAL			1	100%	1
GIFFORD MEMORIAL HOSPITAL		1			1
CVS/PHARMACY # 07762		1			1
DESERT HOSPITAL/CPHU CLINICAL LABORATORY			1	100%	1
CVS PHARMACY, INC DBA CVS/PHARMACY #00988		1			1
PHYSICIANS PRIMARY CARE LEHIGH PEDS			1	100%	1
COPELAND MEDICAL CLINIC		1			1
FLORIDA SCHOOL FOR THE DEAF AND THE BLIND			1	100%	1
FLORIDA DEPARTMENT OF HEALTH PALM BEACH COUNTY			1	100%	1
FLORIDA DEPARTMENT OF HEALTH WASHINGTON COUNTY		1			1
QUEST - HOUSTON LAB			1	100%	1
EAST FL CORE LAB			1	100%	1

Data through Oct 29, 2020 verified as of Oct 30, 2020 at 09:25 AM

Data in this report are provisional and subject to change.

Reporting lab	Inconclusive	Negative	Positive	Percent positive	Total
FIRST QUALITY LABORATORY			1	100%	1
PUTNAM HOSPITAL CENTER LABORATORY		1			1
FLORIDA HOSPITAL TRANSPLANT CENTER		1			1
PREMIER PEDIATRICS			1	100%	1
PRIME CARE FAMILY MEDICINE			1	100%	1
PROPATH			1	100%	1
FLORIDA HOSPITAL LAB			1	100%	1
WALGREENS #10275		1			1
JACKSON MADISON CO. GEN. HOSPITAL			1	100%	1
JACKSON MEMORIAL PERDUE MEDICAL CENTER		1			1
HYDE PARK MEDICAL CENTER		1			1
ORLANDO REGIONAL HEALTH SERVICES		1			1
WISCONSIN STATE LABORATORY OF HYGIENE		1			1
LAB ALLIANCE OF CNY OPERATIONS CTR		1			1
LIFE BRITE			1	100%	1
LITTLE FALLS HOSPITAL LABORATORY		1			1
LIBERTY HEALTH CENTER			1	100%	1
LABCORP KANSAS CITY			1	100%	1
LAKEVIEW REGIONAL HOSPITAL			1	100%	1
WEST VIRGINIA UNIVERSITY HOSPITALS			1	100%	1
PENSACOLA PATHOLOGY		1			1
PELICAN STATE OUTPATIENT CENTER			1	100%	1
PERDIDO URGENT CARE			1	100%	1
MIDLAND MEMORIAL HOSPITAL			1	100%	1
MINUTE CLINIC LLC #5706		1			1
UT AUSTIN UNIVERSITY HEALTH SERVICES			1	100%	1
WARE EXPRESS CARE			1	100%	1
WEST COAST CLINICAL LABS INC			1	100%	1
WALGREENS #06961		1			1
VA GREATER LOS ANGELES HEALTH CARE SYSTEM			1	100%	1
VILLAGE DOCTORS OF KEYSTONE		1			1
LATE HOURS URGENT CARE			1	100%	1
LIFE CARE CENTER OF GWINNETT		1			1
LAKELAND MEDICAL CENTER			1	100%	1
NEW YORK CITY DEPARTMENT OF HEALTH			1	100%	1
LABONE		1			1
LUMICO LIFE INSURANCE COMPANY		1			1
MIAMI BEACH URGENT CARE			1	100%	1
MINNESOTA DEPARTMENT OF HEALTH LABORATORY			1	100%	1
METRO HEALTH HOSPITAL LABORATORY		1			1
MORTON PLANT			1	100%	1
MAYO CLINICAL HOSPITAL		1			1
LABCORP - FT WALTON BEACH			1	100%	1
MED ONE AT SAINT AUGUSTINE			1	100%	1
MEDICAL CLINIC OF HOUSTON			1	100%	1
NORTH RIVER FAMILY HEALTH CENTER			1	100%	1

Data in this report are provisional and subject to change.

Reporting lab	Inconclusive	Negative	Positive	Percent positive	Total
LOURDES HOSPITAL INC		1			1
MARYLAND DEPARTMENT OF HEALTH AND MENTAL HYGIENE-LABORATORIES			1	100%	1
NORTH CAROLINA STATE LABORATORY OF PUBLIC HEALTH, SPECTRUM LAB NETWORK			1	100%	1
JOHN D. ARCHBOLD MEMORIAL HOSPITAL			1	100%	1
KAISER PERMANENTE REGIONAL REFERENCE LABORATORY		1			1
INTERNAL MEDICINE GROUP OF CENTRAL FLORIDA			1	100%	1
MICHIGAN HEALTH CLINIC LABORATORIES		1			1
MINUTECLINIC, LLC, DBA MINUTECLINIC #6106		1			1
MIDDLE TENN MENTAL HEALTH INSTITUTE		1			1
OXY-GENLAB			1	100%	1
ST. MARY'S MEDICAL CENTER EVANSVILLE, INC			1	100%	1
SPARTANBURG REGIONAL MEDICAL CENTER			1	100%	1
SELF REGIONAL HEALTHCARE			1	100%	1
SOUTHWEST FLORIDA DIVISION LAB			1	100%	1
ORCHID TERRACE		1			1
TIMPANOGOS REGIONAL HOSPITAL			1	100%	1
UAB STUDENT HEALTH AND WELLNESS LABORATORY		1			1
TENNOVA HEALTHCARE - CLEVELAND			1	100%	1
STANLY REGIONAL MEDICAL CENTER			1	100%	1
ONE MEDICAL GROUP		1			1
SANFORD PGA CH BUFFALO RIDGE SPRINGS		1			1
PORT ORANGE NURSING & REHAB			1	100%	1
PEDIATRICS OF CENTRAL FLORIDA			1	100%	1
PLANT CITY PEDIATRICS		1			1
WELLMED AT PORT ST LUCIE WEST			1	100%	1
WOODLAND TOWERS			1	100%	1
PEDIATRIC URGENT HEALTH CARE			1	100%	1
PARKLAND HEALTH & HOSPITAL			1	100%	1
RUSSELL MEDICAL CENTER		1			1
ROCKWALL URGENT CARE			1	100%	1
PECONIC BAY MED CTR		1			1
RCP OF MEMORIAL WEST			1	100%	1
MD NOW URGENT CARE			1	100%	1
MEDICAL CITY DALLAS HOSPITAL			1	100%	1
MOSAIC MEDICAL CENTER MARYVILLE			1	100%	1
MY URGENT CARE CLINIC			1	100%	1
MCR HEALTH			1	100%	1
MEDICAL CITY NORTH HILLS			1	100%	1
PINNACLE DIALYSIS		1			1
MEDSTAR HEALTH URGENT CARE			1	100%	1
MEDONE URGENT CARE			1	100%	1
MEDICAL DIAGNOSTIC LABS		1			1
PRISMA HEALTH TUOMEY LABORATORY			1	100%	1
MC DIAGNOSTIC OF CONNECTICUT PC #459		1			1
LABCORP - SARASOTA		1			1
LabCorp L#09258090 M#09258105			1	100%	1

Data in this report are provisional and subject to change.

Reporting lab	Inconclusive	Negative	Positive	Percent positive	Total
NORTH FLORIDA CHILD DEVELOPMENT, INC			1	100%	1
UMASS MEMORIAL MEDICAL CENTER, INC		1			1
JEFFERSON WASHINGTON TOWNSHIP HOSPITAL		1			1
NEW YORK STATE ELR - ST LUKES ROOSEVELT LABORATORY		1			1
NAVAL MEDICAL CENTER			1	100%	1
MARION COUNTY HEALTH DEPARTMENT			1	100%	1
LAKE MARY HEALTH AND REHABILITATION CENTER		1			1
NEW YORK STATE ELR - ST BARNABAS HOSPITAL		1			1
LAKE LURE HEALTH CENTER			1	100%	1
MINUTECLINIC DIAGNOSTIC OF MICHIGAN PC		1			1
MISSOURI DEPARTMENT OF HEALTH AND SENIOR SERVICES - STATE PH LAB		1			1
MINUTE-CLINIC DIAGNOSTIC OF VIRGINIA, LLC #2003			1	100%	1
MILLENNIUM PHYSICIAN GROUP-CAPE		1			1
THE HEART HOSPITAL BAYLOR PLANO			1	100%	1
MIZELL MEMORIAL HOSPITAL			1	100%	1
MONMOUTH MEDICALC ENTER		1			1
MORNINGSIDE NURSING AND REHABILITATION		1			1
SUMMIT LABORATORY			1	100%	1
SV MOBILE HEALTH			1	100%	1
SUN CLINICAL LABORATORIES			1	100%	1
MILFORD REGIONAL HOSPITAL			1	100%	1
QUEST DIAGNOSITCS		1			1
BLOOD SYSTEMS LABORATORIES			1	100%	1
BL DIAGNOSTICS LLC			1	100%	1
BAYVIEW CENTER		1			1
BETH ISRAEL MEDICAL CENTER LABS		1			1
TRUMAN MEDICAL CENTER - HOSPITAL HILL			1	100%	1
CAH ACQUISITION COMPANY 11 LLC			1	100%	1
MID-FLORIDA CANCER CENTERS		1			1
BROOKDALE CLERMONT			1	100%	1
BLUFFTON HEALTH CENTER			1	100%	1
BOULDER COMMUNITY HOSPITAL			1	100%	1
BORINQUEN HEALTH CENTER			1	100%	1
BROOKS REHAB			1	100%	1
SHAH			1	100%	1
SIGNATURE CARE MEMORIAL CITY			1	100%	1
SHAMRA MEDICAL LABORATORY			1	100%	1
CARENOW URGENT CARE - EAST NASHVILLE		1			1
SAINT BARNABAS MEDICAL CENTER		1			1
ADVANCED LABORATORY SERVICES			1	100%	1
CENTRAL FLORIDA HOSPITALIST			1	100%	1
CAROLINAS HEALTHCARE SYSTEM LAB			1	100%	1
CEDARS-SINAI MEDICAL CENTER			1	100%	1
BAPTIST PEDIATRICS		1			1
PCR DIAGNOSTICS			1	100%	1
ST JOHNS BIOMEDICAL LAB		1			1

Data in this report are provisional and subject to change.

Reporting lab	Inconclusive	Negative	Positive	Percent positive	Total
ST VINCENT'S ST CLAIR HOSPITAL LABORATORY		1			1
NEIGHBORCARE PHARMACY SERVICES		1			1
OCALA REGIONAL DIALYSIS- NORTH			1	100%	1
PEACHEALTH LABORATORIES		1			1
ADVENTHEALTH CENTRA CARE ORANGE LAKE		1			1
SKY RIDGE MEDICAL CENTER - MICRO			1	100%	1
PINELLAS CHD - CLEARWATER			1	100%	1
SOUTHERN HILLS MEDICAL CENTER			1	100%	1
SONNI'S PEDIATRICS			1	100%	1
BAYFRONT HEALTH DADE CITY			1	100%	1
PRIMEX CLINICAL LABORATORIES INC			1	100%	1
PROFESSIONAL URGENT CARE SERVICES		1			1
ST.ELIZABETH HEALTH CENTER	1				1
PATHOLOGY REFERENCE LAB LLC			1	100%	1
PHYSICIANS URGENT CARE			1	100%	1
PROVIDENCE ST PETER HOSPITAL		1			1
NFRC CLINICAL LAB			1	100%	1
NORDX			1	100%	1
SCIENTIFIC LABORATORY COMPANY		1			1
ST VINCENT'S MEDICAL CENTER			1	100%	1
SCIENTIFIC LABORATORY		1			1
STONECREST MEDICAL CENTER		1			1
NORTH SHORE MEDICAL CENTER - SALEM HOSPITAL			1	100%	1
NORTHSIDE HOSPITAL DULUTH			1	100%	1
UF KANAPAHA LAB BEAKER		1			1
LRGHEALTHCARE		1			1
MACCLENNY NURSING AND REHAB			1	100%	1
OAK HAVEN REHAB AND NURSING CENTER			1	100%	1
PALMA CEIA MED GROUP-SWANN		1			1
PARTNERS IN PRIMARY CARE		1			1
TALLAHASSEE DEVELOPMENTAL CENTER		1			1
TELEVISIT PALM BAY FAMILY PRACTICE			1	100%	1
TAYLOR MANOR		1			1
ACCESS HEALTH CARE PHYSICIANS			1	100%	1
RENOWN REGIONAL MEDICAL CENTER			1	100%	1
SCIENCE CARE			1	100%	1
ROYAL PALM PEDIATRICS			1	100%	1
RIVERSIDE COUNTY PUBLIC HEALTH LABORATORY			1	100%	1
AFC PATRIOT URGENT CARE			1	100%	1
Auburn Community Hospital Laboratory			1	100%	1
AUSTIN PUBLIC HEALTH			1	100%	1
REGENCY PARK ASSISTED LIVING FACILITY			1	100%	1
REGIONAL MEDICAL LABORATORY			1	100%	1
ALZHEIMERS CARE CENTER OF VIERA LTD		1			1
RHODE ISLAND DEPARTMENT OF HEALTH			1	100%	1
PALMS REHABILITATION AND HEALTHCARE CENTER			1	100%	1

Data through Oct 29, 2020 verified as of Oct 30, 2020 at 09:25 AM

Data in this report are provisional and subject to change.

Reporting lab	Inconclusive	Negative	Positive	Percent positive	Total
SKYRIDGE CLINICAL ASSOCIATES		1			1
OCEAN MEDICAL CENTER		1			1
NORTHEAST PEDIATRICS			1	100%	1
OCCUPATIONAL HEALTH CENTER		1			1
PEDIATRIC ASSOCIATES - MIAMI LAKES		1			1
QUEST DIAGNOSTIC-MIAMI			1	100%	1
RAMBAM URGENT CARE			1	100%	1
PROGENESIS INC			1	100%	1
SEMINOLE PAVILLION HEALTH CENTER			1	100%	1
PHYSICIANS IMMEDIATE CARE ELGIN			1	100%	1
ADVANCED PEDIATRICS			1	100%	1
SMITH KLINE			1	100%	1
SmaLab		1			1
SOLARIS HEALTHCARE CENTER PALATKA LLC		1			1
TERRELL URGENT CARE			1	100%	1
THOMAS HOSPITAL			1	100%	1
SILVERMAN			1	100%	1
SHARON REGIONAL MEDICAL CENTER			1	100%	1
UNIVERSITY OF MISSOURI HEALTHCARE			1	100%	1
UNITED HEALTHCARE			1	100%	1
SIGNATURE HEALTHCARE OF MIDDLEBURG		1			1
UF HEALTH CENTRAL FLORIDA			1	100%	1
TAYLOR CARE CENTER			1	100%	1
ST GERARD'S COMMUNITY OF CARE		1			1
SKIPPACK MEDICAL LAB			1	100%	1
ST JOHNS EPISCOPAL HOSPITAL SOUTH SHORE		1			1
ORMC-ARDEN/EOI			1	100%	1
SIGNATURE CARE LEWISVILLE-EMERGENCY CENTER			1	100%	1
SMITH NORTHVIEW HOSPITAL LAB			1	100%	1
STARR COUNTY MEMORIAL HOSPITAL			1	100%	1
TAMPA GENERAL MEDICAL GROUP LABORATORY HEALTHPARK			1	100%	1
ST CATHERINE HOSPITAL LABORATORY			1	100%	1
SPECIALTY DRUG TESTING			1	100%	1
SPINE & PAIN CONSULTANT PLLC		1			1
TENNESSEE VALLEY HCS			1	100%	1
RIVERSIDE METHODIST HOSPITAL LAB			1	100%	1
TENNOVA ER - SANGO			1	100%	1
TGH Brandon Healthplex Laboratory			1	100%	1
REFERENCE LABORATORY			1	100%	1
TAMPA INTERNATIONAL AIRPORT			1	100%	1
ST MARY'S OF SAGINAW		1			1
ST. MICHAEL'S ELITE HOSPITAL			1	100%	1
SPECTRUM ADVANCED TECHNOLOGY LABORATORY			1	100%	1
SANTA CLARA VALLEY MEDICAL CENTER			1	100%	1
ST. MARY MEDICAL CENTER		1			1
WYOMING PUBLIC HEALTH LAB			1	100%	1

Data in this report are provisional and subject to change.

Reporting lab	Inconclusive	Negative	Positive	Percent positive	Total
UNKNOWN LAB IN IL			1	100%	1
UPSON REGIONAL MEDICAL CENTER			1	100%	1
UNIVERSITY OF FLORIDA LAB-OUTPATIENT			1	100%	1
UNIVERSITY HOSPITALS OF CLEVELAND			1	100%	1
UNIVERSITY OF BALTIMORE WASHINGTON MEDICAL CENTER			1	100%	1
VAULT HEALTH			1	100%	1
TMH CANCER CENTER LABORATORY			1	100%	1
WEST COAST PEDIATRICS			1	100%	1
WALGREENS # 7308		1			1
VAULT MEDICAL SERVICES			1	100%	1
VERMONT DEPARTMENT OF HEALTH DIVISION OF HEALTH SURVEILLANCE			1	100%	1
OPTUMCARE FLORIDA LLC			1	100%	1
BEAUMONT HOSPITAL			1	100%	1
BIOMERIEUX			1	100%	1
BAYLOR GENETICS		1			1
UW HOSPITAL AND CLINICS			1	100%	1
AVERA ST. MARY'S HOSPITAL			1	100%	1
BMC/NASSAU			1	100%	1
CANDLER HOSPITAL			1	100%	1
CARE HERE			1	100%	1
CALIFORNIA PUBLIC HEALTH LABORATORY			1	100%	1
BUENA VIDA ESTATES			1	100%	1
UNIVERSITY OF IOWA HOSPITALS & CLINICS			1	100%	1
AUSTIN REGIONAL CLINIC MICROBIOLOGY LAB			1	100%	1
ALTAMONTE PEDIATRIC ASSOC			1	100%	1
ARIZONA STATE LABORATORY			1	100%	1
ALPHA CLINICAL LABORATORY CORP.			1	100%	1
ROCKLEDGE HEALTH & REHABILITATION CENTER			1	100%	1
RIVIERA BEACH HEALTH CENTER LAB			1	100%	1
ARKANSAS DEPARTMENT OF HEALTH			1	100%	1
VELOCITY CARE			1	100%	1
VALDOSTA FAMILY MEDICINE			1	100%	1
QUEST DIAGNOSTICS-WEST HILLS		1			1
ASPIRUS RIVERVIEW HOSPITAL & CLINICS INC		1			1
RAPID CITY REGIONAL HOSPITAL -579 ATTN. LABORATORY		1			1
NEW GEN LABS			1	100%	1
NORTHEAST TEXAS DIALYSIS		1			1
TEVAPHARM			1	100%	1
THE CHILDREN'S HOSPITAL OF PHILADELPHIA		1			1
NDX-CORE LAB			1	100%	1
NORTON HEALTHCARE			1	100%	1
STANFORD HEALTH CARE ANATOMIC PATHOLOGY & CLINICAL LAB			1	100%	1
ST. VINCENT HOSPITAL			1	100%	1
ONPOINT URGENT CARE			1	100%	1
SUNY UPSTATE MEDICAL UNIVERSITY			1	100%	1
OCALA FAMILY MEDICAL CENTER		1			1

Data through Oct 29, 2020 verified as of Oct 30, 2020 at 09:25 AM

Data in this report are provisional and subject to change.

Reporting lab	Inconclusive	Negative	Positive	Percent positive	Total
MISSION HOSPITAL			1	100%	1
TREASURE COAST PRIMARY CARE		1			1
CELEBRATION HOSPITAL			1	100%	1
CARE POINT HEALTH AND WELLNESS CENTER		1			1
UCH LAB			1	100%	1
TWIN			1	100%	1
TRAVIS LEE THOMPSON MD			1	100%	1
MINUTECLINIC, LLC #03965		1			1
THE CLUB AT BOYNTON BEACH, LLC			1	100%	1
MERITER LABORATORIES			1	100%	1
CFCH - FROSTPROOF			1	100%	1
CHESAPEAKE REGIONAL MEDICAL CENTER			1	100%	1
Total	46,036	7,884,446	1,028,626	11%	8,959,108