#### COVID-19: summary of persons monitored, persons tested, and cases

Data through Oct 12, 2020 verified as of Oct 13, 2020 at 09:25 AM

Data in this report are provisional and subject to change.

Monitored persons: people the Florida Department of Health was notified of for possible monitoring because they are a contact of a case, traveled from China, or were identified by the Centers for Disease Control and Prevention (CDC) as a part of a airline/ship contact investigation

Total reports	297,768
Total persons of high, medium, or unknown risk	294,129
High/medium/unknown risk still being monitored	22,471

Persons tested: includes PCR and antigen test results received by the Department of Health from the state public health laboratory (BPHL), as well as commercial and hospital laboratories

	Florida residents	Non-Florida residents
Total tested	5,578,731	21,885
Positive	729,591	9,158
Negative	4,841,994	12,681
Inconclusive	7,146	46

Cases: people with positive PCR or antigen test result					
Total cases	738,749				
Florida residents	729,591				
Non-Florida residents	9,158				
Type of testing					
Florida residents	729,591				
Positive by BPHL/CDC	25,984				
Positive by commercial/hospital lab	703,607				
PCR positive	708,010				
Antigen positive	21,581				
Non-Florida residents	9,158				
Positive by BPHL/CDC	273				
Positive by commercial/hospital lab	8,885				
PCR positive	8,549				
Antigen positive	609				
Characteristics					
Florida residents hospitalized	46,225				
Florida resident deaths	15,531				
Non-Florida resident deaths	191				
Hospitalized counts include anyone who was hospitalized at some point during their illness. It does not reflect the number of people currently hospitalized.					

hospitalized.

More information on deaths identified through death certificate data is available on the National Center for Health Statistics website at www.cdc.gov/nchs/nvss/vsrr/COVID19/index.htm.

#### Risk factors for Florida residents

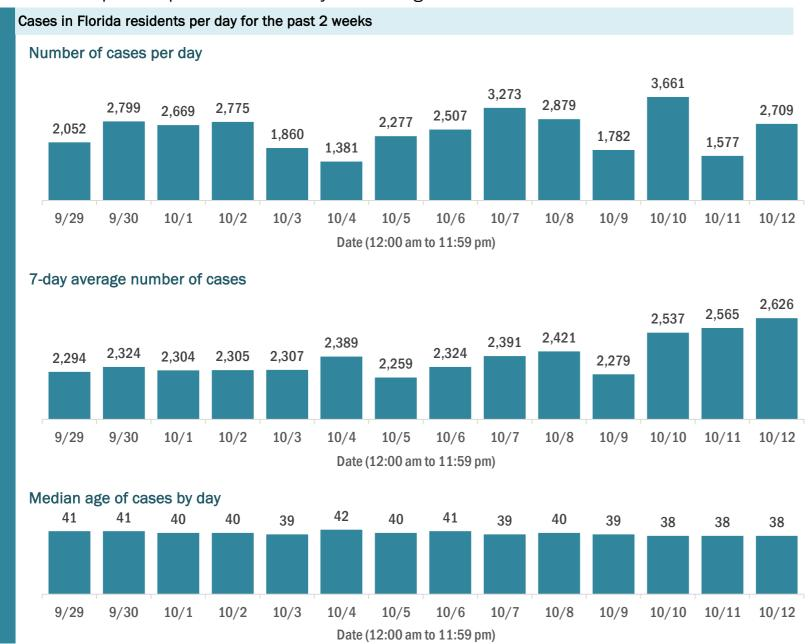
Traveled	6,271
Contact with a known case	271,057
Traveled and contact with a known case	6,692
Neither	445,571
No travel and no contact	95,378
Travel is unknown	244,953
Contact is unknown	192,188
Contact is pending	138,294

Travel can be unknown and contact can be unknown or pending for the same case, these numbers will sum to more than the "neither" total.

#### COVID-19: cases and laboratory testing over time

Data through Oct 12, 2020 verified as of Oct 13, 2020 at 09:25 AM

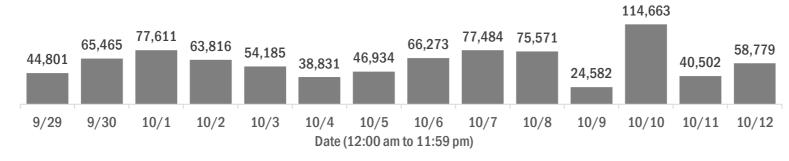
Data in this report are provisional and subject to change.



#### Laboratory testing for Florida residents over the past 2 weeks

#### Number of Florida residents tested per day

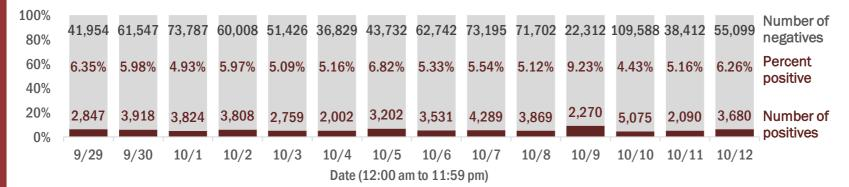
These counts include the number of people for whom the Department received PCR or antigen laboratory results by day. People tested on multiple days will be included for each day a new result was received. A person is only counted once for each day they are tested, regardless of whether multiple specimens are tested or multiple results are received.



#### Number and percent of Florida residents with positive test results

The percent of positive results ranged from 4.43% to 9.23% over the past 2 weeks and was 6.26% yesterday.

These counts include the number of people for whom the Department received PCR or antigen laboratory results by day. People tested on multiple days will be included for each day a new result was received. A person is only counted once for each day they are tested, regardless of whether multiple specimens are tested or multiple results are received. If a person has a positive specimen and a negative specimen in the same day, only the positive result is counted.



#### COVID-19: cases and laboratory testing over time

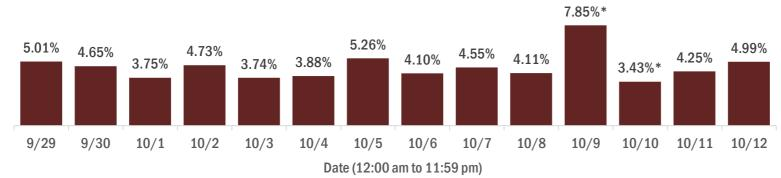
Data through Oct 12, 2020 verified as of Oct 13, 2020 at 09:25 AM

Data in this report are provisional and subject to change.

#### Laboratory testing for Florida residents over the past 2 weeks

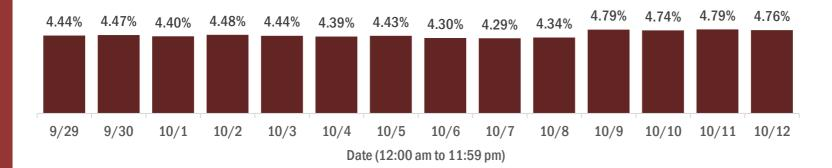
#### Percent positivity for new cases in Florida residents

The percent of positive results ranged from 3.43% to 7.85% over the past 2 weeks and was 4.99% yesterday. This percent is the number of people who test PCR- or antigen-positive for the first time divided by all the people tested that day, excluding people who have previously tested positive.



<sup>\*</sup> A data dump of previously reported lab results prevented the reporting system from normal processing of lab results on Oct 9, causing an inaccurate representation of data for Oct 9 and 10. The most accurate way to interpret percent positivity for these 2 days is as a 2-day average, which was 4.21%.

#### 7-day average percent positivity for new cases in Florida residents



Data through Oct 12, 2020 verified as of Oct 13, 2020 at 09:25 AM

Data in this report are provisional and subject to change.

Age group	Cases		Hospitali	zations	Death	S
0-4 years	12,464	2%	296	1%	0	0%
5-14 years	31,537	4%	276	1%	5	0%
15-24 years	116,899	16%	1,205	3%	31	0%
25-34 years	133,388	18%	2,593	6%	93	1%
35-44 years	116,669	16%	3,906	8%	274	2%
45-54 years	114,849	16%	5,808	13%	640	4%
55-64 years	94,878	13%	8,119	18%	1,712	11%
65-74 years	56,427	8%	9,155	20%	3,315	21%
75-84 years	32,674	4%	8,603	19%	4,495	29%
85+ years	18,818	3%	6,255	14%	4,965	32%
Unknown	988	0%	9	0%	1	0%
Total	729,591		46,225		15,531	

Gender	Cases			
Female	375,366	51%		
Male	350,747	48%		
Unknown	3,478	0%		
Total	729,591			

Ethnicity	Cases		Hospitali	izations	Death	S
Hispanic	212,486	29%	13,301	29%	3,969	26%
Non-Hispanic	309,896	42%	30,257	65%	10,297	66%
Unknown	207,209	28%	2,667	6%	1,265	8%
Total	729,591		46,225		15,531	

Race and ethnicity	Cases		Hospitali	zations	Death	5
White	336,170	46%	28,005	61%	10,687	69%
Hispanic	139,599	19%	9,258	20%	3,116	20%
Non-Hispanic	173,120	24%	17,772	38%	7,028	45%
Unknown	23,451	3%	975	2%	543	3%
Black	112,646	15%	10,870	24%	2,948	19%
Hispanic	5,257	1%	464	1%	117	1%
Non-Hispanic	97,858	13%	10,103	22%	2,708	17%
Unknown	9,531	1%	303	1%	123	1%
Other race	99,545	14%	5,759	12%	1,232	8%
Hispanic	50,576	7%	3,228	7%	597	4%
Non-Hispanic	32,972	5%	2,241	5%	512	3%
Unknown	15,997	2%	290	1%	123	1%
Unknown race	181,230	25%	1,591	3%	664	4%
Hispanic	17,054	2%	351	1%	139	1%
Non-Hispanic	5,946	1%	141	0%	49	0%
Unknown	158,230	22%	1,099	2%	476	3%
Total	729,591		46,225		15,531	

**Hospitalization** counts include anyone who was hospitalized at some point during their illness. It does not reflect the number of people currently hospitalized. **Other race** includes any person with a race of American Indian/Alaskan native, Asian, native Hawaiian/Pacific Islander, or other.

# COVID-19: deaths in Florida residents and staff of long-term care facilities

Data through Oct 12, 2020 verified as of Oct 13, 2020 at 09:25 AM

Data in this report are provisional and subject to change.

For current cases in residents or staff of long-term care facilities, please visit: https://floridahealthcovid19.gov/

County	Deaths		County	Deaths		County	Deaths	
Dade	827	13%	Charlotte	68	1%	Washington	12	0%
Palm Beach	658	10%	Indian River	61	1%	Gilchrist	11	0%
Pinellas	546	9%	Okaloosa	61	1%	Gadsden	9	0%
Broward	428	7%	Jackson	59	1%	Lafayette	8	0%
Hillsborough	335	5%	Osceola	59	1%	Calhoun	6	0%
Polk	298	5%	Clay	58	1%	Jefferson	6	0%
Lee	250	4%	Suwannee	51	1%	Baker	3	0%
Duval	210	3%	Citrus	49	1%	Flagler	3	0%
Brevard	199	3%	Highlands	36	1%	Taylor	3	0%
Sarasota	177	3%	St. Johns	36	1%	Bradford	2	0%
St. Lucie	158	3%	Bay	33	1%	Hardee	2	0%
Orange	155	2%	Leon	33	1%	Holmes	2	0%
Volusia	155	2%	Alachua	30	0%	Levy	2	0%
Marion	153	2%	Sumter	26	0%	Monroe	2	0%
Seminole	151	2%	Columbia	23	0%	Desoto	1	0%
Manatee	133	2%	Nassau	23	0%	Dixie	1	0%
Escambia	123	2%	Hendry	19	0%	Gulf	1	0%
Collier	106	2%	Santa Rosa	18	0%	Liberty	1	0%
Pasco	103	2%	Putnam	17	0%	Wakulla	1	0%
Martin	95	2%	Madison	16	0%	Total	6,305	
Lake	92	1%	Okeechobee	15	0%			
Hernando	72	1%	Walton	14	0%			

**Note:** cases are summarized by the county of usual residence. Residents and staff may be cases associated with facilities that are not in their county of usual residence, resulting in cases being included below for counties that do not have facilities with known cases.

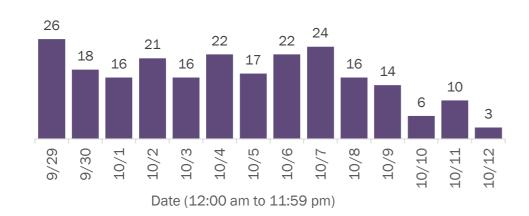
#### COVID-19: cases in Florida residents who have died

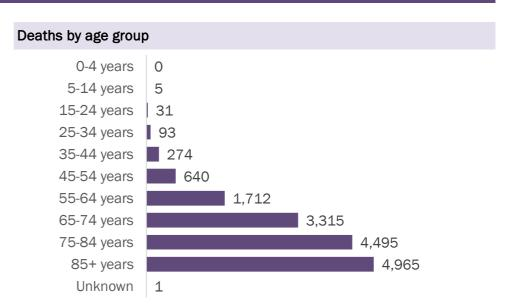
Data through Oct 12, 2020 verified as of Oct 13, 2020 at 09:25 AM

Data in this report are provisional and subject to change.

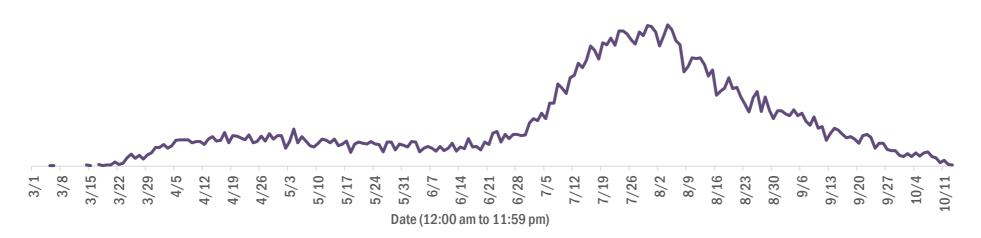
Demographics for all identified COVID-19 deaths: 15,531

#### Deaths by date of death for the past 2 weeks





Deaths by date of death since March 2020



Age group	Deaths	Cases	Case fatality rate	Mortality rate per 100,000 population
0-4 years	0	12,464	0.0%	0.0
5-14 years	5	31,537	0.0%	0.2
15-24 years	31	116,899	0.0%	1.2
25-34 years	93	133,388	0.1%	3.3
35-44 years	274	116,669	0.2%	10.5
45-54 years	640	114,849	0.6%	23.0
55-64 years	1,712	94,878	1.8%	59.2
65-74 years	3,315	56,427	5.9%	136.6
75-84 years	4,495	32,674	13.8%	320.1
85+ years	4,965	18,818	26.4%	859.7
Unknown	1	988	0.1%	
Total	15,531	729,591	2.1%	71.9

Race	Deaths	Cases	Case fatality rate	Mortality rate per 100,000 population
White	10,687	336,170	3.2%	64.0
Other	1,232	99,545	1.2%	99.0
Black	2,948	112,646	2.6%	80.6
Unknown	664	181,230	0.4%	
Total	15,531	729,591	2.1%	71.9

Gender	Deaths	Cases	Case fatality rate	Mortality rate per 100,000 population
Female	6,953	375,366	1.9%	63.0
Male	8,578	350,747	2.4%	81.2
Unknown	0	3,478	0.0%	
Total	15,531	729,591	2.1%	71.9

Ethnicity	Deaths	Cases	Case fatality rate	Mortality rate per 100,000 population
Hispanic	3,969	212,486	1.9%	69.9
Non-Hispanic	10,297	309,896	3.3%	64.7
Unknown	1,265	207,209	0.6%	
Total	15,531	729,591	2.1%	71.9

# **COVID-19:** characteristics of 738,749 cases

Data through Oct 12, 2020 verified as of Oct 13, 2020 at 09:25 AM

Data in this report are provisional and subject to change.

Tables below include cases in Florida residents and non-Florida residents.

All 67 Florida counties have cases:

			Non-FL	Total	FL	FL
County	FL resident	cases	resident	cases	resident	death
			cases	Cases	deaths	rate
Dade	174,641	24%	1,196	175,837	3,465	2.0%
Broward	78,916	11%	695	79,611	1,481	1.9%
Palm Beach	47,756	7%	420	48,176	1,461	3.1%
Hillsborough	44,223	6%	237	44,460	719	1.6%
Orange	41,943	6%	458	42,401	520	1.2%
Duval	31,770	4%	368	32,138	491	1.5%
Pinellas	23,204	3%	163	23,367	787	3.4%
Lee	21,107	3%	331	21,438	484	2.3%
Polk	21,189	3%	91	21,280	561	2.6%
Collier	13,186	2%	144	13,330	239	1.8%
Osceola	13,121	2%	87	13,208	174	1.3%
Escambia	11,495	2%	1,203	12,698	264	2.3%
Manatee	12,098	2%	130	12,228	307	2.5%
Volusia	11,503	2%	79	11,582	294	2.6%
Leon	11,025	2%	331	11,356	93	0.8%
Marion	10,179	1%	19	10,198	326	3.2%
Brevard	9,986	1%	39	10,025	329	3.3%
Pasco	9,847	1%	72	9,919	219	2.2%
Seminole	9,461	1%	38	9,499	232	2.5%
Alachua	8,968	1%	87	9,055	70	0.8%
Sarasota	8,655	1%	81	8,736	290	3.4%
St. Lucie	8,386	1%	30	8,416	309	3.7%
Lake	7,920	1%	53	7,973	209	2.6%
Bay	6,202	1%	145	6,347	122	2.0%
St. Johns	5,644	1%	112	5,756	77	1.4%
Santa Rosa	5,529	1%	56	5,585	82	1.5%
Clay	5,519	1%	16	5,535	111	2.0%
Okaloosa	5,408	1%	43	5,451	124	2.3%
Martin	5,055	1%	34	5,089	151	3.0%
Columbia	4,008	1%	13	4,021	66	1.6%
Indian River	3,423	0%	27	3,450	119	3.5%
Hernando	3,333	0%	19	3,352	149	4.5%
Charlotte	3,257	0%	8	3,265	149	4.6%
Gadsden	2,982	0%	9	2,991	50	1.7%
Jackson	2,940	0%	35	2,975	82	2.8%

			Non-FL		FL	FL
County	FL resident	FL resident cases		Total	resident	death
			resident cases	cases	deaths	rate
Citrus	2,948	0%	12	2,960	121	4.1%
Suwannee	2,831	0%	18	2,849	75	2.6%
Sumter	2,664	0%	10	2,674	77	2.9%
Highlands	2,364	0%	12	2,376	100	4.2%
Nassau	2,121	0%	161	2,282	50	2.4%
Putnam	2,212	0%	2	2,214	46	2.1%
Hendry	2,120	0%	2	2,122	43	2.0%
Walton	1,910	0%	204	2,114	29	1.5%
Monroe	1,932	0%	39	1,971	24	1.2%
Unknown	192	0%	1,703	1,895	0	0.0%
Flagler	1,869	0%	14	1,883	33	1.8%
Okeechobee	1,638	0%	5	1,643	34	2.1%
Baker	1,624	0%	1	1,625	16	1.0%
Desoto	1,605	0%	3	1,608	27	1.7%
Hardee	1,453	0%	7	1,460	11	0.8%
Taylor	1,399	0%	3	1,402	14	1.0%
Lafayette	1,251	0%	0	1,251	15	1.2%
Wakulla	1,193	0%	8	1,201	11	0.9%
Bradford	1,180	0%	1	1,181	11	0.9%
Washington	1,110	0%	11	1,121	24	2.2%
Levy	1,077	0%	6	1,083	10	0.9%
Madison	1,026	0%	17	1,043	24	2.3%
Union	1,037	0%	0	1,037	25	2.4%
Gulf	900	0%	10	910	15	1.7%
Hamilton	879	0%	8	887	9	1.0%
Dixie	853	0%	1	854	11	1.3%
Holmes	785	0%	14	799	10	1.3%
Franklin	670	0%	4	674	4	0.6%
Calhoun	651	0%	1	652	14	2.2%
Jefferson	590	0%	12	602	9	1.5%
Glades	580	0%	0	580	6	1.0%
Gilchrist	528	0%	0	528	17	3.2%
Liberty	520	0%	0	520	10	1.9%
Total	729,591		9,158	738,749	15,531	2.1%

Data through Oct 12, 2020 verified as of Oct 13, 2020 at 09:25 AM

Data in this report are provisional and subject to change.

City and county	Cases
Miami, Dade	99,560
Orlando, Orange	31,196
Jacksonville, Duval Tampa, Hillsborough	29,348 25,938
Hialeah, Dade	24,255
Fort Lauderdale, Broward	17,024
Hollywood, Broward	14,738
West Palm Beach, Palm Beach	11,745
Homestead, Dade	11,340
Kissimmee, Osceola	10,358
Tallahassee, Leon	10,122
Naples, Collier	9,869
Saint Petersburg, Pinellas	9,349
Pensacola, Escambia	9,261
Pompano Beach, Broward	8,926
Fort Myers, Lee	8,685
Bradenton, Manatee	8,184
Ocala, Marion	7,840
Gainesville, Alachua	7,386
Boca Raton, Palm Beach	7,129
Lakeland, Polk	6,942
Lake Worth, Palm Beach	6,387
Sarasota, Sarasota	6,021
Miramar, Broward	5,087
Port Saint Lucie, St. Lucie	4,959
Cape Coral, Lee	4,899
Miami Gardens, Dade	4,879
Clearwater, Pinellas	4,607
Boynton Beach, Palm Beach	4,249
Winter Haven, Polk	3,981
Lehigh Acres, Lee	3,976
Panama City, Bay	3,955
Lake City, Columbia	3,724
Miami Beach, Dade	3,596
Coral Springs, Broward	3,519
Missing, Broward	3,302
Delray Beach, Palm Beach	3,285
Davie, Broward	2,956
Saint Augustine, St. Johns	2,949
Sunrise, Broward Milton, Santa Rosa	2,943 2,896
Fort Pierce, St. Lucie	2,889
Melbourne, Brevard	2,885
Miami Lakes, Dade	2,863
Coral Gables, Dade	2,843
Plant City, Hillsborough	2,819
Riverview, Hillsborough	2,805
Brandon, Hillsborough	2,781
Daytona Beach, Volusia	2,672
Apopka, Orange	2,573
Missing, Dade	2,514
Cutler Ridge, Dade	2,480
Largo, Pinellas	2,401
Vero Beach, Indian River	2,392
Stuart, Martin	2,366
Immokalee, Collier	2,339
Live Oak, Suwannee	2,321
Sanford, Seminole	2,304
North Miami Beach, Dade	2,268

Data through Oct 12, 2020 verified as of Oct 13, 2020 at 09:25 AM

Data in this report are provisional and subject to change.

City and county	Cases
Plantation, Broward	2,260
Deerfield Beach, Broward	2,235
Orange Park, Clay	2,230
Saint Cloud, Osceola	2,201
Tamarac, Broward	2,186
Opa Locka, Dade	2,184
New Port Richey, Pasco	2,143
Palm Bay, Brevard	2,138
Jupiter, Palm Beach	2,105
Doral, Dade	2,052
Clermont, Lake	1,988
Deltona, Volusia	1,969
Weston, Broward	1,942
Palmetto, Manatee	1,769
Deland, Volusia	1,746
Margate, Broward	1,742
Spring Hill, Hernando	1,722
Fort Walton Beach, Okaloosa	1,713
Port Charlotte, Charlotte	1,685
Davenport, Polk	1,681
Lake Worth Beach, Palm Beach	1,662
Winter Park, Orange	1,608
Haines City, Polk	1,601
Coconut Creek, Broward	1,576
Palm Beach Gardens, Palm Beach	1,573
Winter Garden, Orange	1,539
Okeechobee, Okeechobee	1,525
Oviedo, Seminole	1,525
North Lauderdale, Broward	1,499
Altamonte Springs, Seminole	1,486
Ocoee, Orange	1,467
Hallandale, Broward	1,466
Arcadia, Desoto	1,424
Palm Coast, Flagler	1,415
Quincy, Gadsden	1,396
North Miami, Dade	1,392
Land O Lakes, Pasco	1,365
Palm Harbor, Pinellas	1,364
Wellington, Palm Beach	1,355
Wesley Chapel, Pasco	1,332
Leesburg, Lake	1,318
Bonita Springs, Lee	1,315
Ruskin, Hillsborough	1,301
Missing, Palm Beach	1,257
Perry, Taylor	1,254
Valrico, Hillsborough	1,248
Lutz, Hillsborough	1,226
Middleburg, Clay	1,216
Mayo, Lafayette	1,212
Punta Gorda, Charlotte	1,201
Oakland Park, Broward	1,190
Brooksville, Hernando	1,185
Royal Palm Beach, Palm Beach	1,184
Pinellas Park, Pinellas	1,176
Seminole, Pinellas	1,158
Carol City, Dade	1,155
Crossings, Dade	1,127
North Port, Sarasota	1,119
Crestview, Okaloosa	1,117

Data through Oct 12, 2020 verified as of Oct 13, 2020 at 09:25 AM

Data in this report are provisional and subject to change.

, ,	
City and county	Cases
Clewiston, Hendry	1,099
Pembroke Pines, Broward	1,093
Longwood, Seminole	1,081
Coconut Grove, Dade	1,072
Ormond Beach, Volusia	1,054
Casselberry, Seminole	1,041
Bartow, Polk	1,036
Palatka, Putnam	1,030
Belle Glade, Palm Beach	1,027
Wimauma, Hillsborough	1,018
Sebring, Highlands	1,017
Cocoa, Brevard	999
Windermere, Orange	997
Green Cove Springs, Clay	984
Indiantown, Martin	976
Crawfordville, Wakulla	964
Jacksonville Beach, Duval	959
Cantonment, Escambia	953
Lynn Haven, Bay	935
Century, Escambia	934
Biscayne Park, Dade	927
Auburndale, Polk	917
Kissimmee, Polk	913
Port Orange, Volusia	913
Key West, Monroe	893
Lake Wales, Polk	866
Lake Mary, Seminole	863
Graceville, Jackson  Marianna, Jackson	854 852
Chipley, Washington	846
Missing, Hillsborough	845
Starke, Bradford	837
Everglades National Park, Dade	836
Florida City, Dade	829
Hudson, Pasco	827
Dade City, Pasco	824
Venice, Sarasota	805
Zephyrhills, Pasco	805
Gulf Breeze, Santa Rosa	800
Port Richey, Pasco	798
Panama City Beach, Bay	794
North Fort Myers, Lee	772
Merritt Island, Brevard	754
Tavares, Lake	754
Inverness, Citrus	745
Fernandina Beach, Nassau	740
Saint Johns, St. Johns	739
Tarpon Springs, Pinellas	739
El Portal, Dade	733 721
Aventura, Dade Mulberry, Polk	707
Missing, Duval	707
Navarre, Santa Rosa	705
Labelle, Hendry	703
Seffner, Hillsborough	695
Lake Butler, Union	694
Destin, Okaloosa	693
Niceville, Okaloosa	689
Loxahatchee, Palm Beach	686
	223

Data through Oct 12, 2020 verified as of Oct 13, 2020 at 09:25 AM

Data in this report are provisional and subject to change.

City and county	Cases
Avon Park, Highlands	683
Sanderson, Baker	683
The Villages, Sumter	678
Riviera Beach, Palm Beach	669
Ponte Vedra Beach, St. Johns	668
Sarasota, Manatee	665
Fleming Island, Clay	654
Cooper City, Broward	653
Wauchula, Hardee	652
Coleman, Sumter	649
Santa Rosa Beach, Walton	643
Maitland, Orange	642
Titusville, Brevard	637
Holiday, Pasco	637
Missing, Collier	631
Missing, Orange	630
Eustis, Lake	628
Winter Springs, Seminole	623
Defuniak Springs, Walton	620
Palm City, Martin	613
Mount Dora, Lake	611
Jasper, Hamilton	610
Dunedin, Pinellas	608
Orange City, Volusia	607
Coral, Dade	600
Dover, Hillsborough	599
Olympia Heights, Dade	599
Uleta, Dade	593
Rockledge, Brevard	591
Parrish, Manatee	589
New Smyrna Beach, Volusia	587
Madison, Madison	585
Macclenny, Baker	580
Bonifay, Holmes	569
Key Biscayne, Dade	568
Missing, Pasco	568
Missing, Polk	564
Groveland, Lake	551
Havana, Gadsden	550
South Bay, Palm Beach	547
Parkland, Broward	542
Dania, Broward	537
Gibsonton, Hillsborough	537
Estero, Lee	529
Moore Haven, Glades	528
Chattahoochee, Gadsden	521
Hobe Sound, Martin	520
Odessa, Hillsborough	520
Missing, St. Lucie	518
Missing, St. Johns	514
Monticello, Jefferson	509
Lantana, Palm Beach	496
Wewahitchka, Gulf	495
Cross City, Dixie	482
Pahokee, Palm Beach	479
Lithia, Hillsborough	477
Missing, Santa Rosa	474
Pace, Santa Rosa	469
Wildwood, Sumter	442

Data through Oct 12, 2020 verified as of Oct 13, 2020 at 09:25 AM

Data in this report are provisional and subject to change.

City and county	Cases
Palm Springs, Palm Beach	441
Alachua, Alachua	440
Atlantic Beach, Duval	437
Oldsmar, Pinellas	431
Sun City Center, Hillsborough	423
Fellsmere, Indian River	419
Missing, Brevard	419
Yulee, Nassau	415
Lauderdale Lakes, Broward	415
Summerfield, Marion	414
Debary, Volusia	413
Crescent City, Putnam	412
South Miami, Dade	409
Blountstown, Calhoun	404
Bristol, Liberty	404
Frostproof, Polk	399
Lake Placid, Highlands	398
Carrabelle, Franklin	397
Missing, Volusia	395
Polk City, Polk	394
Pinecrest, Dade	390
Crystal River, Citrus	380
Missing, Osceola	376
Lauderhill, Broward	374 374
North Palm Beach, Palm Beach Sebastian, Indian River	374
Apollo Beach, Hillsborough	370
Bowling Green, Hardee	369
Belleview, Marion	368
Centerville, Leon	363
Callahan, Nassau	360
Missing, Citrus	355
Missing, Marion	354
Ponte Vedra, St. Johns	353
Florida State University, Leon	353
Dunnellon, Marion	348
Newberry, Alachua	346
Sweetwater, Dade	346
Homosassa, Citrus	343
Lady Lake, Lake	340
Williston, Levy	340
Fisher Island, Dade	337
Ellenton, Manatee	335
Fort Meade, Polk	332
Jensen Beach, Martin	326
Hilliard, Nassau	324
Wilton Manors, Broward	320
Bushnell, Sumter	319
Safety Harbor, Pinellas	310
Trenton, Gilchrist	301
Old Town, Dixie	298
Missing, Hernando	287
Chiefland, Levy	282
Port Saint Joe, Gulf	279
Missing, Okaloosa	278
Lecanto, Citrus	277
Sneads, Jackson	276
Missing, Hendry Edgewater, Volusia	270 270
Lugewater, volusia	210

Data through Oct 12, 2020 verified as of Oct 13, 2020 at 09:25 AM

Data in this report are provisional and subject to change.

Note that city is not always received as part of the	ic iiiidai iii
City and county	Cases
Raiford, Union	266
Key Largo, Monroe	265
Missing, Seminole	261
Beverly Hills, Citrus	260
Mary Esther, Okaloosa	260
Malone, Jackson	260
Shalimar, Okaloosa	259
Missing, Hardee	256
Lake Alfred, Polk	255
Keystone Heights, Clay	253
Freeport, Walton	251
Missing, Highlands	240
Missing, Sarasota	236
Thonotosassa, Hillsborough	234
Missing, Lake	233
Satellite Beach, Brevard	232
Mascotte, Lake	231
Glen Saint Mary, Baker	229
Dunnellon, Citrus	228
Missing, Lee	227
Cocoa Beach, Brevard	225
Southwest Ranches, Broward	224
Bronson, Levy	224
Missing, Madison	224
Missing, Indian River	223
Palmetto Bay, Dade	221
Marco Island, Collier	219
Minneola, Lake	218
Missing, Nassau	216 215
Jacksonville, St. Johns Marathon, Monroe	213
Spring Hill, Pasco	212
Neptune Beach, Duval	206
Nokomis, Sarasota	205
Midway, Gadsden	202
High Springs, Alachua	198
Belle Isle, Orange	196
Oakland, Orange	196
Fort White, Columbia	195
West Melbourne, Brevard	194
Cottondale, Jackson	193
Citra, Marion	192
Missing, Monroe	186
Missing, Martin	185
Englewood, Charlotte	184
Indialantic, Brevard	183
Miramar Beach, Walton	182
Hernando, Citrus	180
Missing, Pinellas	179
Sorrento, Lake	178
Fruitland Park, Lake	177
Pierson, Volusia	175
Myakka City, Manatee	172
Missing, Flagler	171
Missing, Clay	165
De Leon Springs, Volusia	163
Jennings, Hamilton	160
Lake Park, Palm Beach	160
Umatilla, Lake	160

Data through Oct 12, 2020 verified as of Oct 13, 2020 at 09:25 AM

Data in this report are provisional and subject to change.

City and county	Cases
Clearwater Beach, Pinellas	159
Bell, Gilchrist	159
Zolfo Springs, Hardee	158
Jay, Santa Rosa	157
Silver Springs, Marion	156
Missing, Desoto	154
Gulfport, Pinellas	153
South Daytona, Volusia	153
Haverhill, Palm Beach	151
Holly Hill, Volusia	151
Missing, Wakulla	151
Molino, Escambia	150
Missing, Jackson	150
Tavernier, Monroe	145
Bunnell, Flagler	145
Bay Harbor Islands, Dade	143
Lawtey, Bradford	142
Missing, Manatee	141
Englewood, Sarasota	140
Palm Beach, Palm Beach	140
Medley, Dade	139
Youngstown, Bay	138
Oxford, Sumter	137
Edgewood, Orange	136
Gretna, Gadsden	136
Branford, Suwannee	136
Flagler Beach, Flagler	135
Trinity, Pasco	135
Missing, Gadsden	134
Missing, Leon	132
Ocklawaha, Marion	131
Missing, Baker	131
Archer, Alachua	131
Interlachen, Putnam	131
Kenneth City, Pinellas	131
Tequesta, Palm Beach	131
Greenville, Madison	129
Missing, Bay	128
Lehigh, Lee	124
Missing, Gulf	123
Eagle Lake, Polk	122
Weeki Wachee, Hernando	122
Alva, Lee	122
Montverde, Lake	122
East Palatka, Putnam	121
Hawthorne, Alachua	121
Missing, Sumter	120
Missing, Bradford	120
Greenwood, Jackson	119
Apalachicola, Franklin	117
Cape Canaveral, Brevard	115
Altha, Calhoun	115
Baker, Okaloosa	112
Mims, Brevard	110
South Pasadena, Pinellas	110
Floral City, Citrus	110
Missing, Levy	110
Missing, Alachua	110
Missing, Okeechobee	108

Data through Oct 12, 2020 verified as of Oct 13, 2020 at 09:25 AM

Data in this report are provisional and subject to change.

, ,	
City and county	Cases
Melbourne Beach, Brevard	108
Clair-Mel City, Hillsborough	108
Dundee, Polk	107
O Brien, Suwannee	107
Osprey, Sarasota	106
Missing, Washington	105
Hastings, St. Johns	102
Satsuma, Putnam	102
Rotunda West, Charlotte	101
Missing, Suwannee	101
Melrose, Putnam	100
White Springs, Hamilton	99
Gotha, Orange	97
Webster, Sumter	96 95
Southport, Bay	95
Missing, Walton Grand Ridge, Jackson	94
Fort Myers Beach, Lee	92
Hiawassee, Orange	92
Azalea Park, Orange	90
Eastpoint, Franklin	89
Missing, Taylor	89
Indian Harbour Beach, Brevard	88
Chuluota, Seminole	88
Zellwood, Orange	87
Grand Island, Lake	87
Geneva, Seminole	85
Missing, Calhoun	85
Ave Maria, Collier	83
Lake Panasoffkee, Sumter	83
Vernon, Washington	82
Reddick, Marion	82
Alford, Jackson	81
Eglin Air Force Base, Okaloosa	79
Pomona Park, Putnam	77
Indian Rocks Beach, Pinellas	76
San Antonio, Pasco	76
Westville, Holmes	75
Malabar, Brevard	75
Mcdavid, Escambia	74
Mcalpin, Suwannee	74
Wellborn, Suwannee	74
Missing, Holmes	73
Elkton, St. Johns	73
Lockhart, Orange	70
Celebration, Osceola Weirsdale, Marion	69 69
Lee, Madison	68
Anthony, Marion	68
Missing, Columbia	68
Fountain, Bay	67
West Miami, Dade	67
Temple Terrace, Hillsborough	67
Lakewood Ranch, Manatee	66
Avon Park, Polk	66
Morriston, Levy	65
Surfside, Dade	65
Bryceville, Nassau	63
Missing, Escambia	63
<u> </u>	

Data through Oct 12, 2020 verified as of Oct 13, 2020 at 09:25 AM

Data in this report are provisional and subject to change.

City and county	Cases
Juno Beach, Palm Beach	63
Valparaiso, Okaloosa	62
Ponce De Leon, Holmes	62
Astatula, Lake	62
University Of FI, Alachua	61
Missing, Franklin	60
Missing, Gilchrist	60
Air Mail Facility, Dade	58
Fort Mccoy, Marion	57
Poinciana, Polk	57
Mangonia Park, Palm Beach	57
Sanibel, Lee	57
Greenacres, Palm Beach	57
Missing, Putnam	56
Hosford, Liberty	56
Missing, Liberty	56
Cloud Lake, Palm Beach	55
Missing, Dixie	55
Eatonville, Orange	55
Micanopy, Alachua	55
Bokeelia, Lee	54
Center Hill, Sumter	54
Stock Island, Monroe	54
Laurel Hill, Okaloosa	54
Dinsmore, Duval	54
Islamorada, Monroe	54
Sebastian, Brevard	54
Bay Lake, Orange	54
Missing, Union	54
Babson Park, Polk	54
Inlet Beach, Walton	54
Howey-In-The-Hills, Lake	53
Lake Helen, Volusia	53
Bal Harbour, Dade	52
Missing, Jefferson	51
Viera, Brevard	51
Fern Park, Seminole	51
Seville, Volusia	50
Caryville, Washington	50
Citrus Springs, Citrus	50
Belleair, Pinellas	49
Carrollwood, Hillsborough	48
Lake Hamilton, Polk	48
Atlantis, Palm Beach	48
Matlacha, Lee	46
University Of Central Florida, Orange	46
Sumterville, Sumter	45
Summerland Key, Monroe	45
Cutler Bay, Dade	45
Steinhatchee, Taylor	45
South Fort Myers, Lee	44
Christmas, Orange	44
Hallandale Beach, Broward	43
Osteen, Volusia	43
San Mateo, Putnam	42
Lady Lake, Sumter	41
Greensboro, Gadsden	41
The Villages, Lake	41
Holt, Okaloosa	41

Data through Oct 12, 2020 verified as of Oct 13, 2020 at 09:25 AM

Data in this report are provisional and subject to change.

City and county	Cases
University Of South Florida, Hillsborough	40
Waldo, Alachua	40
Lauderdale By The Sea, Broward	39
Madeira Beach, Pinellas	39
Brooker, Bradford	38
Welaka, Putnam	38
Missing, Charlotte	38
Big Pine Key, Monroe	38
F M, Lee	37
Sewalls Point, Martin	37
Sopchoppy, Wakulla	36
Princeton, Dade	36
Odessa, Pasco	36
Altoona, Lake	36
Astor, Lake	36
Grant-Valkaria, Brevard	36
Cinco Bayou, Okaloosa	34
Missing, Unknown	34
Hypoluxo, Palm Beach	34
•	34
Hampton, Bradford	33
Canal Point, Palm Beach	33
Barefoot Bay, Brevard	33
Flemington, Marion	32
Yalaha, Lake	32
Sunny Isles Beach, Dade	32
Saint James City, Lee	31
Manalapan, Palm Beach	
University Of Central FI, Orange	31
Kendall, Dade	30 30
Lamont, Jefferson	30
Felda, Hendry	
Clarksville, Calhoun	30
Golden Beach, Dade	
Destin, Walton	30
Missing, Lafayette	30 30
Paisley, Lake	
Bascom, Jackson	29 29
Campbellton, Jackson	29
Inglis, Levy	29
Bradenton Beach, Manatee	29
Placida, Charlotte	29
Kindred, Osceola	29
Holmes Beach, Manatee	29
Panacea, Wakulla	
Patrick Air Force Base, Brevard	29
Oak Hill, Volusia	28
Belleair Beach, Pinellas	28
Palm Beach Shores, Palm Beach	28
Missing, Glades	28
Hollister, Putnam	28
Longboat Key, Manatee	28
Palma Ceia, Hillsborough	27
Callaway, Bay	27
Ochopee, Collier	27
Naranja, Dade	26
Crystal Beach, Pinellas	25
Bonita Beach, Lee	25
Ponce Inlet, Volusia	25
Alafaya, Orange	25

Data through Oct 12, 2020 verified as of Oct 13, 2020 at 09:25 AM

Data in this report are provisional and subject to change.

City and county	Cases
Florida State, Leon	25
Fruit Cove, St. Johns	25
Winter Park, Seminole	25
Florahome, Putnam	24
South Miami Heights, Dade	24
Baldwin, Duval	24
Georgetown, Putnam	23
Jupiter, Martin	23
Florida Gulf Coast Univ, Lee	22
Florida Dept Of Corrections, Union	22
Village Of Wellington, Palm Beach	22
Waverly, Polk	21
Singer Island, Palm Beach	21
Miami Springs, Dade	20
Pinetta, Madison	20
Lutz, Pasco	20
Harmony, Osceola	20
Hialeah Gardens, Dade	19
Lighthouse Point, Broward	19
Highland Beach, Palm Beach	18
North Bay Village, Dade	18
Miami, Unknown	18
Tierra Verde, Pinellas	18
Saint Pete Beach, Pinellas	18
Okahumpka, Lake	18
Tice, Lee	18
Saint Leo, Pasco	18
Terra Ceia, Manatee	18
Fort Denaud, Hendry	18
Ona, Hardee	18
Walnut Hill, Escambia	18
Buena Ventura Lakes, Osceola	17
Tioga, Alachua	17
West Park, Broward	17
Lorida, Highlands	17
Miami Shores, Dade	17
West Panama City Beach, Bay	17
Bellview, Escambia	16
Sydney, Hillsborough	16
Santa Fe, Alachua	16
University Of Tampa, Hillsborough	16
Dania Beach, Broward	15
Balm, Hillsborough	15
Eaton Park, Polk	15
Bay Pines, Pinellas	15
Pensacola Beach, Santa Rosa	15
Tangerine, Orange	15
Palm Shores, Brevard	15
North Redington Beach, Pinellas	15
Kinard, Calhoun	14
Mexico Beach, Bay	14
Univ Of FI Student Dorms, Alachua	14
University Of Miami, Dade	14
Nocatee, Desoto	14
Kenansville, Osceola	13
Village Of Palmetto Bay, Dade	13
Sun City, Hillsborough	13
Ocean Ridge, Palm Beach	13
Intercession City, Osceola	13

Data through Oct 12, 2020 verified as of Oct 13, 2020 at 09:25 AM

Data in this report are provisional and subject to change.

City and county	Cases
Florida A And M University, Leon	13
·	12
La Crosse, Alachua	12
Bagdad, Santa Rosa	12
Kathleen, Polk	12
Tyndall Air Force Base, Bay	12
Palmdale, Glades	12
Paxton, Walton	12
Labelle, Glades	12
Goulds, Dade	12
Highland City, Polk	12
South Palm Beach, Palm Beach	12
Lulu, Columbia	12
Orange Lake, Marion Treasure Island, Pinellas	12
,	12
Bayonet Point, Pasco	11
Homosassa Springs, Citrus	11
Key Colony Beach, Monroe	11
Unknown, Dade Horseshoe Beach, Dixie	11
	11
Hurlburt Field, Okaloosa	11
North Venice, Sarasota	10
Bradley, Polk Missing Hamilton	10
Missing, Hamilton	10
Penney Farms, Clay Reunion, Osceola	10
·	10
Ebro, Washington Lacoochee, Pasco	10
Indian Lake Estates, Polk	10
Enterprise, Volusia	10
Lake Suzy, Desoto	10
Dowling Park, Suwannee	10
Cedar Key, Levy	10
Hernando Beach, Hernando	9
Salt Springs, Marion	9
Wabasso, Indian River	9
Branford, Lafayette	9
Bostwick, Putnam	9
Plymouth, Orange	9
Jacksonville, Unknown	9
Micco, Brevard	9
Lake City, Suwannee	8
Sparr, Marion	8
Hialeah, Unknown	8
Aloma, Orange	8
Earleton, Alachua	8
White Springs, Columbia	8
Poinciana, Osceola	8
Eloise, Polk	8
Perdido Key, Escambia	8
New Smyrna, Volusia	8
Pasadena, Pinellas	8
Perrine, Dade	8
Mcintosh, Marion	8
Venus, Highlands	8
Heathrow, Seminole	8
Goodland, Collier	7
Wahneta, Polk	7
West Delray Beach, Palm Beach	7
Gonzalez, Escambia	7
	•

Data through Oct 12, 2020 verified as of Oct 13, 2020 at 09:25 AM

Data in this report are provisional and subject to change.

	initial fit
City and county	Cases
Saint Marks, Wakulla	7
Tallevast, Manatee	7
Anna Maria, Manatee	7
Loughman, Polk	7
Palma Sola, Manatee	7
Hawthorne, Putnam	7
Lake Como, Putnam	7
Candler, Marion	7
Cortez, Manatee	6
Boca Grande, Lee	6
Hallandle Beach, Broward	6
Parker, Bay	6
Little Torch Key, Monroe	6
Murdock, Charlotte	6
Wausau, Washington	6
Woodville, Leon	6
Long Boat Key, Manatee	6
Champions Gate, Polk	6
Bonifay, Washington	6
Bayshore Gardens, Manatee	6
Homeland, Polk	6
Trilby, Pasco	6
Steinhatchee, Dixie	6
Psl, Unknown	6
Rubonia, Manatee	6
Gulf Hammook, Lovy	6 6
Gulf Hammock, Levy Mayport Naval Station, Duval	6
Florida International University, Dade	6
Nichols, Polk	6
Evinston, Alachua	6
Babcock Ranch, Lee	5
Miromar Lakes, Lee	5
Port Saint John, Brevard	5
Northdale, Hillsborough	5
Florida State Univ Admin, Leon	5
Maxville, Duval	5
Rosemary Beach, Walton	5
Pensacola, Unknown	5
Stetson University, Volusia	5
Shady Hills, Pasco	5
Ponce De Leon, Walton	5
Maitland, Seminole	5
Forest City, Orange	5
Green Acres, Palm Beach	5
Yankeetown, Levy	5
Saint George Island, Franklin	5
Lowell, Marion	5
Lake Monroe, Seminole	5
Apopka, Seminole	5
Ferndale, Lake University Park, Manatee	5 5
-	5
Siesta Key, Sarasota Ridge Manor, Pasco	5
Mango, Hillsborough	5
Pine Hills, Orange	5
Shady Grove, Taylor	4
Mayport, Duval	4
Kissimmee, Orange	4
, 5	

Data through Oct 12, 2020 verified as of Oct 13, 2020 at 09:25 AM

Data in this report are provisional and subject to change.

City and county	Cases
	4
Pembroke Park, Broward	4
Florida International Univ, Dade	4
Buckingham, Lee	4
Quail Heights, Dade Ponte Vedra, Duval	4
Saint Lucie West, St. Lucie	4
Valkaria, Brevard	4
The Villages, Marion	4
Belleair Bluffs, Pinellas	4
Laud-By-The-Sea, Broward	4
Westlake, Palm Beach	4
Davenport, Osceola	4
Alturas, Polk	4
Long Key, Monroe	4
Redington Shores, Pinellas	4
Fort Charlotte, Charlotte	4
Duette, Manatee	4
Cudjoe Key, Monroe	4
Ybor City, Hillsborough	4
Ft Pierce, St. Lucie	4
Roseland, Indian River	4
Nobleton, Hernando	4
Leisure City, Dade	4
Durant, Hillsborough	4
Citrus Hills, Citrus	4
Oneco, Manatee	4
City Of Sunrise, Broward	4
Fanning Springs, Gilchrist	4
Holder, Citrus	4
Hollywood, Unknown	4
International Service Center, Dade	4
Gulf Stream, Palm Beach	4
Graham, Bradford	4
Wakulla Springs, Wakulla	4
Westchase, Hillsborough	4
Virginia Gardens, Dade	3
Vernon, Bay	3
Union Park, Orange	3
Hillsboro Beach, Broward	3
Indian River Shores, Indian River	3
Mayport Naval Housing, Duval	3
Elfers, Pasco	3
Fpo, Duval	3
Cypress Gardens, Polk	3
Braden River, Manatee	3
Salem, Taylor	3
San Fernando, Unknown	3
Mount Plymouth, Lake	3
El Jobean, Charlotte	3
Basinger, Okeechobee	3
Lauderhill, Unknown	3
Mount Dora, Orange	3
Point Washington, Walton	3
West Palm Beach, Unknown	3
High Springs, Gilchrist	3
Cypress, Jackson	3
Clarcona, Orange	3
Sugarloaf, Monroe	3
Pine Castle, Orange	3

Data through Oct 12, 2020 verified as of Oct 13, 2020 at 09:25 AM

Data in this report are provisional and subject to change.

	inidai n
City and county	Cases
Rocky Point, Hillsborough	3
Nalcrest, Polk	3
Ozona, Pinellas	3
Orchid, Indian River	3
San Carlos Park, Lee	3
Morriston, Marion	3
Miami Gardens, Unknown	3
Longboat Key, Sarasota	3
Lakeshore, Polk	3
Crystal Springs, Pasco	3
Daytona Beach Shores, Volusia	3
Deer Island, Lake	3
Cottondale, Washington	3
Bonita Springs, Collier	3
East Lake, Marion	3
Eglin, Okaloosa	3
Everglades City, Collier	3
Grove City, Charlotte	3
Redington Beach, Pinellas	3
Port Salerno, Martin	3
Margate, Unknown	3
Lealman, Pinellas	3
Chokoloskee, Collier	3
Fort Ogden, Desoto	3
Telogia, Liberty	3
Orlando, Brevard	3
Indian Shores, Pinellas	3
Loxahatchee Groves, Palm Beach Lynbrook, Broward	3
Hallandale Beach, Unknown	3
Jensen Beach, St. Lucie	3
Brooksville, Pasco	3
Captiva, Lee	3
Fort Lauderdale, Unknown	3
Trenton, Levy	3
Ramrod Key, Monroe	3
Putnam Hall, Putnam	3
Orlando, Unknown	3
West Bradenton, Manatee	3
Florence Villa, Polk	3
Graceville, Holmes	3
Jacksonville, Clay	3
Hollywood, Dade	2
Inlet Beach, Bay	2
Grandin, Putnam	2
Clermont, Polk	2
Doctors Inlet, Clay	2
Laurel, Sarasota	2
Ludlam, Dade	2
Oklawaha, Marion	2
Tarpon Springs, Pasco	2
Watersound, Walton	2
Tampa, Pinellas	2
Sunny Hills, Washington	2
Switzerland, St. Johns	2
White City, Gulf	2
Palm City, St. Lucie	2
Niceville, Walton None, Dade	2
None, Dade	

Data through Oct 12, 2020 verified as of Oct 13, 2020 at 09:25 AM

Data in this report are provisional and subject to change.

City and county	Cases
Mount Pleasant, Gadsden	2
River Ranch, Polk	2
Port Charlotte, Unknown	2
Upper Key Largo, Monroe	2
Seven Springs, Pasco	2
Fairfield, Marion	2
Archer, Levy	2
Scottsmoor, Brevard	2
Brewton, Escambia	2
Caryville, Holmes	2
Cassadaga, Volusia	2
Lake Harbor, Palm Beach	2
Lanark Village, Franklin	2
Madison, Unknown	2
Gibsonia, Polk	2
Florida Power & Light Co, Dade	2
Alligator Point, Wakulla	2
Destin, Unknown	2
Town N Country, Hillsborough	2
Wewahitchka, Calhoun	2
Mesa, Unknown	2
Kingsley Lake, Bradford	2
Sorrento, Orange	2
Pompano Beach, Unknown	2
Ormond Beach, Flagler	2
Clewiston, Palm Beach	2
Jacksonville Naval Hospital, Duval	2
Bayou George, Bay	2
Champions Gate, Osceola	2
Yeehaw, Okeechobee	2
Deerfield Beach, Unknown	2
Glenwood, Volusia	2
Miccosukee, Leon	2
Milligan, Okaloosa	2
Lamont, Taylor	2
Sugarloaf Key, Monroe	2
Sand Lake, Orange	2
Miramar, Unknown	2
Laurel Hill, Walton	2
Miami, Martin	2
Jonesville, Alachua	2
Lake Butler, Bradford	2
Bella Collina, Lake	2
Dade City, Hernando	2
Orange Springs, Marion	2
Oakland Park, Unknown	2
Samoset, Manatee	2
Sunrise, Unknown	2
Sarasota, Unknown	2
Seacrest, Walton	1
Seguin, Unknown	1
Suwannee, Dixie	1
Syracuse, Unknown	1
St Cloud, Orange	1
Twentynine Palms, Broward	1
San Marcos, Unknown	1
Plantation, Leon	1
Pooler, Broward	1
Panomo City, Bay	1
	_

Data through Oct 12, 2020 verified as of Oct 13, 2020 at 09:25 AM

Data in this report are provisional and subject to change.

City and county	Cases
Passport, Unknown	1
Pensacola, Dade	1
North Porte, Unknown	1
Notrealville, Polk	1
Okeechobi, Unknown	1
Mount, Lake	1
North Port, Manatee	1
North Lauderdale, Unknown	1
Miami, Broward	1
Miamksaohes, Dade	1
Metter, Manatee	1
Mexico Beach, Gulf	1
Miami Dade, Unknown	1
Bogota, Unknown	1
Dade City, Unknown	1
Crestview, Walton	1
Fernandina, Nassau	1
Kilgore, Dade	1
Indian Rock Beach, Pinellas	1
Island Grove, Alachua	1
Jupiter Inlet, Palm Beach	1
Greenville, Taylor	1
Gig Harbor, Hillsborough	1
Unknown, Manatee	1
Vernon, Walton	1
Xifamk, Dade	1
Windermere, Unknown	1
Dunedin, Hillsborough	1
Clearwater, Hillsborough	1
East Rockland Key, Monroe	1
Apo, Collier	1
Celebration, Orange	1
Big Torch Key, Monroe	1
Bonifay, Unknown	1
Arcadia, Unknown	1
Astor, Volusia	1
Austin, Dade	1
Julington Creek, St. Johns	1
Jupiter Island, Martin	1
Jena, Taylor	1
Fort Lauderdale, Dade	1
Milford, Bay	1
Mims, Volusia	1
Los Angeles, Orange	1
Marathon Shores, Monroe	1
Litchfield Park, Unknown	1
Lake Worth, Unknown	1
Na, Dade	1
Port St Lucie, St Lucie	1
Port St. Lucie, St. Lucie	
Pensacola Naval Hospital, Escambia Okeechobee, Highlands	1
Orange Park, Duval	1
Orlando, Osceola	1
Palatka, Marion	1
Seacrest, Bay	1
Stiamk, Dade	1
Tavares, Unknown	1
Temple, Palm Beach	1
rompio, raini bodon	

Data through Oct 12, 2020 verified as of Oct 13, 2020 at 09:25 AM

Data in this report are provisional and subject to change.

	, iiiidai iii
City and county	Cases
Unknown, Duval	1
Venice, Dade	1
West Hollywood, Broward	1
Webster, Hernando	1
Weston, Unknown	1
Winnetka, Dade	1
Lakeland, Unknown	1
Kenilworth, Leon	1
Homeless, Hillsborough	1
Homeless, Pinellas	1
Hutchinson Island, St. Lucie	1
Mckinney, Broward	1
Miamc, Dade	1
Layton, Monroe	1
Los Angeles, Dade	1
Hallandale, Unknown	1
Hoclywsod, Dade	1
Garden City, Alachua	1
Franklin, Unknown	1
Downingtown, Hillsborough	1
Coconut Ck, Unknown	1
Carl Fisher, Dade	1
Brooklyn, Lee	1
Applied Browned	1
Alpharetta, Broward	1
Orlando, Dade	1
Orlo Vista, Orange Other, Dade	1
Northport, Sarasota	1
Red Bay, Holmes	1
Saint Johns, Duval	1
Pass-A-Grille Beach, Pinellas	1
Pensacola Beach, Escambia	1
Venetian Islands, Dade	1
Venice, Manatee	1
Syracuse, Polk	1
Tamarac, Dade	1
Town Of Nocatee, St. Johns	1
Unkn, Duval	1
Unknown, Seminole	1
Unknown, Volusia	1
Westville, Walton	1
Wtixrat, Dade	1
Watersound, Bay	1
Vero Beach, Unknown	1
Unk, Alachua	1
Cincinnati, Dade	1
Davie, Unknown	1
Branford, Gilchrist	1
Cape Haze, Charlotte	1
00000, Unknown	1
Alva, Escambia	1
Babcock Ranch, Charlotte	1
Baker, Santa Rosa	1
Jacksonville, Nassau	1
Interlachen, Duval	1
Jacksonville Naval Air Station, Duval	1
Hialeahgardens, Dade	1
Hosford, Calhoun	1

Data through Oct 12, 2020 verified as of Oct 13, 2020 at 09:25 AM

Data in this report are provisional and subject to change.

City and county	Cases
Indian Creek Village, Dade	1
Duck Key, Monroe	1
Panama City, Unknown	1
Perth Amboy, Hillsborough	1
Punta Gorda, Unknown	1
Sharpes, Brevard	1
Saint Lucie Village, St. Lucie	1
Sunrtise, Dade	1
Uknown, Unknown	1
Kissimmee, Unknown	1
Lucedale, St. Lucie	1
Mayaguez, Dade	1
Miramar, Dade	1
North Fort Myers, Charlotte	1
North Laud, Unknown	1
Oldsrav, Manatee	1
Monroe, Hillsborough	1
Wilbur By The Sea, Volusia	1
Winterpark, Unknown	1
Westerville, Hillsborough	1
Unknown Out Of Area, Duval	1
Chattanooga, Dade	1
Alys Beach, Bay	1
Amelia City, Nassau	1
Apopka, Unknown	1
333, Unknown	1
Bryn Mawr, Palm Beach	1
Bellmore, Orange	1
FI State Lot, Leon	1
Fort Walton Beac, Alachua	1
Fortlauderdale, Unknown	1
Ft Pierce, Unknown	1
Garland, Orange	1
Eustic, Unknown	1
Everett, Dade	1
Ebro, Bay	1
Greenacres, Unknown	1
Homeless, Dade	1
Hickory, Lee	1
Hialeah, Broward	1
Hallandate Ben, Unknown	1
Miamt, Dade	1
Mid Florida, Seminole	1
Melrose, Bradford	1
Live Oak, Columbia	1
Lauderdale Hill, Unknown	1
Innovation, Pasco	1
Jacksonville, Dade	1
Pt St Lucie, St. Lucie	1
San Diego, Unknown	1
Ocala, Unknown	1
Ocean Breeze, Martin	1
Palm City, Unknown	1
N/A, Duval	1
Los Angeles, Polk	1
Miami Granders, Dade	1
Green, Clay	1
Fwb, Unknown	1
Gastonia, Polk	1

Data through Oct 12, 2020 verified as of Oct 13, 2020 at 09:25 AM

Data in this report are provisional and subject to change.

City and county	Casas
City and county	Cases
Glen Ridge, Palm Beach	1
Goldenrod, Seminole	1
Grand Island, Unknown	1
Hialean, Unknown	1
Hilliard, Dade	1
Holt, Unknown	1
Bartow, Unknown	1
Boca Rotan, Unknown	1
Clermont, Unknown	1
Cornelius, Leon	1
Crestview, Dade	1
Dania, Unknown	1
Darien, Pasco	1
Deltona , Volusia	1
Duke Field Air Force Station, Okaloosa	1
Dunnellon, Levy	1
Sea Ranch Lakes, Broward	1
Saint Petersburg, Dade	1
San Pedro Sula, Dade	1
Sumatra, Liberty	1
Wimauma, Manatee	1
Wayne, Dade	1
Opa Locka, Unknown	1
Rosemary Beach, Bay	1
Port Charlotte FI, Unknown	1
Fort Myers, Unknown	1
Fort Pierce, Unknown	1
Coconut Creek, Unknown	1
Davenport, Orange	1
Immokalee, Lee	1
Homeless, Polk	
Harrison, Pinellas Hailandale, Unknown	1
	1
Los Angeles Ca, Unknown Lake Geneva, Clay	1
South Miami, Unknown	1
Spring Hill , Hernando	1
Unkown, Seminole	1
Port Everglades, Broward	1
Peoria, Unknown	1
Port Saint Lucie, Martin	1
Saint Augusaintine Beach, St. Johns	1
Saint Augustine Beach, St. Johns	1
Middlesburg, Duval	1
Miami, Palm Beach	1
Newark, Broward	1
Orlando, Lake	1
West Villages, Sarasota	1
Washington, Unknown	1
Wekiva Springs, Seminole	1
Weston, Dade	1
Wesley Chapel, Alachua	1
Worthington Springs, Union	1
Tampa Palms, Hillsborough	1
South Daytona Beach, Volusia	1
Tewksbury, Orange	1
Olustee, Baker	1
Opalocka, Dade	1
Pine Ridge, Citrus	1
-	

Data through Oct 12, 2020 verified as of Oct 13, 2020 at 09:25 AM

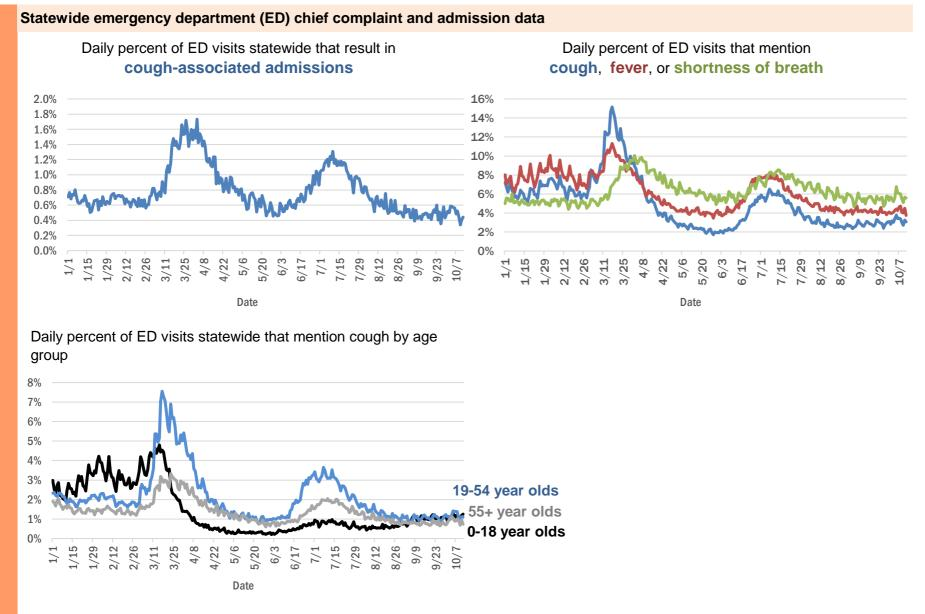
Data in this report are provisional and subject to change.

City and county	Cases
Pineland, Lee	1
Riverview, Unknown	1
San Antonio, Unknown	1
Miamf, Dade	1
Lecanto, Marion	1
Okeechobee, St. Lucie	1
Dade City, Hillsborough	1
Dallas, Lee	1
Deland, Lake	1
Estero, Collier	1
Hispanic, St. Lucie	1
Fort Pierce, Martin	1
Kissimmee, Brevard	1
Boca Raton, Unknown	1
Aollywoss, Dade	1
Beverly Beach, Flagler	1
Clermont, Orange	1
Carol Stream, Orange	1
99, Unknown	1
Total	729,591

#### **COVID-19: additional surveillance information**

Data through Oct 12, 2020 verified as of Oct 13, 2020 at 09:25 AM

Data in this report are provisional and subject to change.



The Electronic Surveillance System for the Early Notification of Community-Based Epidemics (ESSENCE-FL) includes chief complaint data from 211 of 211 Florida EDs. Data are transmitted electronically to ESSENCE-FL daily or hourly.

### **COVID-19: All Florida residents with test results reported**

Data through Oct 12, 2020 verified as of Oct 13, 2020 at 09:25 AM

Data in this report are provisional and subject to change.

The table below includes persons with laboratory results that the Department of Health has received electronically or by mail/fax for Florida residents.

0			D	Percent	<b></b>
County	Inconclusive	Negative	Positive	positive	Total tested
Dade	1,967	785,952	174,641	18.14%	962,560
Broward	881	517,597	78,916	13.21%	597,394
Palm Beach	609	338,969	47,756	12.33%	387,334
Hillsborough	526	295,041	44,223	13.01%	339,790
Orange	310	328,849	41,943	11.30%	371,102
Duval	243	259,975	31,770	10.88%	291,988
Pinellas	153	211,211	23,204	9.89%	234,568
Polk	120	125,208	21,189	14.46%	146,517
Lee	111	129,040	21,107	14.05%	150,258
Collier	114	70,806	13,186	15.68%	84,106
Osceola	140	77,236	13,121	14.50%	90,497
Manatee	81	100,646	12,098	10.72%	112,825
Volusia	123	89,284	11,503	11.40%	100,910
Escambia	57	82,249	11,495	12.25%	93,801
Leon	140	82,277	11,025	11.80%	93,442
Marion	109	68,094	10,179	12.99%	78,382
Brevard	64	103,005	9,986	8.83%	113,055
Pasco	56	88,333	9,847	10.02%	98,236
Seminole	69	79,775	9,461	10.59%	89,305
Alachua	31	95,526	8,968	8.58%	104,525
Sarasota	66	91,970	8,655	8.60%	100,691
St. Lucie	53	57,861	8,386	12.65%	66,300
Lake	104	81,914	7,920	8.81%	89,938
Bay	72	30,087	6,202	17.06%	36,361
St. Johns	44	56,025	5,644	9.15%	61,713
Santa Rosa	39	33,094	5,529	14.30%	38,662
Clay	31	46,358	5,519	10.63%	51,908
Okaloosa	56	35,017	5,408	13.36%	40,481
Martin	47	34,302	5,055	12.83%	39,404
Columbia	56	14,214	4,008	21.93%	18,278
Indian River	22	35,516	3,423	8.79%	38,961
Hernando	20	26,244	3,333	11.26%	29,597
Charlotte	38	32,514	3,257	9.10%	35,809
Gadsden	44	14,483	2,982	17.03%	17,509
Citrus	10	24,569	2,948	10.71%	27,527
Jackson	12	14,329	2,940	17.01%	17,281
Suwannee	48	8,911	2,831	24.01%	11,790
Sumter	29	22,497	2,664	10.58%	25,190
Highlands	10	20,059	2,364	10.54%	22,433
Putnam	10	15,996	2,212	12.14%	18,218
Nassau	18	20,385	2,121	9.42%	22,524
Hendry	17	8,421	2,120	20.08%	10,558
Monroe	13	16,966	1,932	10.22%	18,911
Walton	35	12,135	1,910	13.57%	14,080
Flagler	18	19,771	1,869	8.63%	21,658
Okeechobee	13	9,967	1,638	14.10%	11,618
Baker	27	6,841	1,624	19.12%	8,492
Desoto	6	9,871	1,605	13.98%	11,482
DC3010	U	3,01 I	1,000	10.90%	11,402

### **COVID-19: All Florida residents with test results reported**

Data through Oct 12, 2020 verified as of Oct 13, 2020 at 09:25 AM

Data in this report are provisional and subject to change.

The table below includes persons with laboratory results that the Department of Health has received electronically or by mail/fax for Florida residents.

County	Inconclusive	Negative	Positive	Percent positive	Total tested
Hardee	9	6,803	1,453	17.58%	8,265
Taylor	27	5,467	1,399	20.30%	6,893
Lafayette	13	1,500	1,251	45.26%	2,764
Wakulla	45	9,514	1,193	11.10%	10,752
Bradford	20	5,977	1,180	16.44%	7,177
Washington	21	5,981	1,110	15.61%	7,112
Levy	8	7,944	1,077	11.93%	9,029
Union	16	8,788	1,037	10.54%	9,841
Madison	11	5,200	1,026	16.45%	6,237
Gulf	6	5,013	900	15.21%	5,919
Hamilton	2	4,728	879	15.67%	5,609
Dixie	12	4,590	853	15.64%	5,455
Holmes	10	4,665	785	14.38%	5,460
Franklin	12	4,553	670	12.80%	5,235
Calhoun	10	4,419	651	12.81%	5,080
Jefferson	15	3,422	590	14.65%	4,027
Glades	1	1,000	580	36.69%	1,581
Gilchrist	9	4,294	528	10.93%	4,831
Liberty		3,118	520	14.29%	3,638
Unknown	37	15,628	192	1.21%	15,857
Total	7,146	4,841,994	729,591	13.08%	5,578,731

Data through Oct 12, 2020 verified as of Oct 13, 2020 at 09:25 AM

Data in this report are provisional and subject to change.

Reporting lab	Inconclusive	Negative	Positive	Percent positive	Total
LABORATORY CORPORATION OF AMERICA	1,652	994,351	124,882	11%	1,120,885
QUEST DIAGNOSTICS - TAMPA	7,565	863,409	121,724	12%	992,698
BIO REFERENCE LABORATORIES, INC	7,140	597,687	111,281	16%	716,108
CURATIVE LABS	5,915	399,422	40,757	9%	446,094
GENETWORX	661	390,587	32,887	8%	424,135
REALTOX LABS LLC	3,511	282,398	47,008	14%	332,917
ELABNETWORK	1,056	126,928	10,434	8%	138,418
NORTHWEST LABORATORY	241	118,862	6,378	5%	125,481
MAKO GENOMICS	5,436	99,102	16,053	13%	120,591
ADVENT HEALTH LAB	112	101,469	14,180	12%	115,761
MEDICAL DIAGNOSTIC LABORATORIES	927	94,362	13,557	12%	108,846
RCA LABORATORY SERVICES, LLC		97,970	4,302	4%	102,272
KORVALABS, INC	1,240	88,940	4,500	5%	94,680
MAYO CLINIC LABORATORIES	239	85,389	8,375	9%	94,003
BIOCOLLECTIONS WORLDWIDE, INC	508	73,089	10,396	12%	83,993
BAYCARE LABORATORIES LLC	393	74,387	6,336	8%	81,116
BPHL-JACKSONVILLE	17	69,756	11,337	14%	81,110
MEMORIAL REGIONAL HOSPITAL SOUTH	22	66,432	14,194	18%	80,648
QUEST DIAGNOSTICS NICHOLS INSTITUTE, INC.	355	67,040	8,479	11%	75,874
HELIX	624	64,084	7,573	10%	72,281
SACRED HEART HOSPITAL LABORATORY	2	63,986	7,593	11%	71,581
Florida_Hospital	76	63,724	6,262	9%	70,062
IMPACT HEALTH BIOMETRIC TESTING, INC	499	57,058	6,616	10%	64,173
TAMPA GENERAL HOSPITAL	4	54,253	4,040	7%	58,297
SUNPATH MEDICAL DIAGNOSTICS LABORATORY	528	50,292	7,126	12%	57,946
UF PATHLABS	33	54,072	3,828	7%	57,933
DIATHERIX LABORATORIES		50,663	6,857	12%	57,520
ORLANDO REG MED CENTER CLINICAL LAB	534	50,714	6,237	11%	57,485
BPHL-MIAMI	223	43,988	8,787	17%	52,998
TESTING MATTERS INC		44,320	5,410	11%	49,730
ARUP LABORATORIES	8	44,524	2,710	6%	47,242
BPHL-TAMPA (SPECTRUM BLVD)	45	40,484	6,357	14%	46,886
JACKSON MEMORIAL HOSPITAL CLINICAL LAB	79	35,646	7,454	17%	43,179
AMERICAN HEALTH ASSOCIATES	8	38,424	3,067	7%	41,499
VIRACOR-EUROFINS LABORATORIES		31,774	9,195	22%	40,969
ST VINCENT'S MEDICAL CENTER - RIVERSIDE	1	36,393	4,050	10%	40,444
SHANDS AT THE UNIVERSITY OF FLORIDA	254	37,013	2,099	5%	39,366
LAKELAND REGIONAL MEDICAL CENTER	98	33,446	3,682	10%	37,226
AIT LABORATORIES		31,605	3,443	10%	35,048
AKESOGEN		28,030	4,182	13%	32,212
TALLAHASSEE MEMORIAL HOSPITAL	106	24,888	2,928	10%	27,922
BAPTIST MEDICAL CENTER JACKSONVILLE	4	24,782	1,583	6%	26,369
FULGENT DIAGNOSTICS LABORATORY	424	24,057	1,486	6%	25,967
CAPE CORAL HOSPITAL CLINICAL LABORATORY	3	21,644	3,419	14%	25,066
WALGREENS	16	20,681	3,648	15%	24,345
DARTIOT HOODITAL OF MANAGEMENT ASSESSMENT	53	20,474	3,433	14%	23,960
BAPTIST HOSPITAL OF MIAMI CLINICAL LABORATORY	00	,	•		

Data through Oct 12, 2020 verified as of Oct 13, 2020 at 09:25 AM

Data in this report are provisional and subject to change.

Reporting lab	Inconclusive	Negative	Positive	Percent positive	Total
APPLIED INGENUITY DIAGNOSTICS LLC		19,903	999	5%	20,902
SHANDS JACKSONVILLE MEDICAL CENTER INC	33	18,933	1,650	8%	20,616
SARASOTA MEMORIAL HOSPITAL MAIN LAB	12	18,351	1,283	7%	19,646
UNIVERSITY OF MIAMI HOSPITAL	10	17,156	1,977	10%	19,143
ADVENTHEALTH DAYTONA BEACH	32	17,140	1,231	7%	18,403
ECCO LAB GROUP CO	338	14,795	3,256	18%	18,389
FLORIDA HOSPITAL - TAMPA	37	15,889	1,448	8%	17,374
LAB DIAGNOSTICS LLC	349	11,552	5,064	30%	16,965
NICKLAUS CHILDREN'S HOSPITAL	43	13,975	2,564	15%	16,582
ACCESS DX LABORATORY	166	14,792	1,567	9%	16,525
STATLAB_MOBILE	1	14,886	1,525	9%	16,412
MOUNT SINAI MEDICAL CENTER	7	14,440	1,465	9%	15,912
MILLENNIUM PHYSICIAN GROUP	1	13,495	2,400	15%	15,896
PALMETTO GENERAL HOSPITAL LAB	3	12,320	3,036	20%	15,359
BIOCERNA LABS	445	12,828	1,839	12%	15,112
ST JOSEPHS HOSPITAL LABORATORY	12	13,250	1,826	12%	15,088
NORTH FLORIDA REGIONAL MEDICAL CENTER		13,404	1,491	10%	14,895
NAPLES COMMUNITY HOSPITAL	52	13,217	1,454	10%	14,723
SOUTH MIAMI HOSPITAL LAB	29	12,439	1,486	11%	13,954
BRANDON REGIONAL HOSPITAL		11,463	1,725	13%	13,188
JFK MEDICAL CENTER LAB	1	11,135	1,722	13%	12,858
ABL MEDICAL CARE LLC	1	11,596	1,146	9%	12,743
JUPITER MEDICAL CENTER LAB	43	11,212	1,157	9%	12,412
CLEVELAND CLINIC HOSPITAL LAB	4	11,131	1,244	10%	12,379
SAINT MARY'S MEDICAL CENTER	18	10,754	1,437	12%	12,209
INTEGRATED REGIONAL LABORATORIES LLP		10,078	1,678	14%	11,756
DRS CLACK SPENCER WHITE & MCCORMACK PA D/B/A		10,732	963	8%	11,695
INDIAN RIVER MEDICAL CENTER LAB		11,003	630	5%	11,633
FLORIDA HOSPITAL WATERMAN LABORATORY	70	9,990	784	7%	10,844
MORTON PLANT HOSPITAL-ADLER INSTITUTE	8	9,936	716	7%	10,660
LARKIN COMMUNITY HOSPITAL INC DBA CARDIOTROPIC	o de la companya de	6,821	3,624	35%	10,445
WELLINGTON REGIONAL MED CTR LAB	4	9,132	1,246	12%	10,443
QUEST DIAGNOSTICS INFECTIOUS DISEASE INC	64	8,454	1,798	17%	
					10,316
QUEST NEW ENGLAND	35	9,263	1,018	10%	10,316
LEESBURG REGIONAL MEDICAL CENTER		9,125	960	10%	10,085
PANCARE OF FLORIDA INC		8,715	797	8%	9,512
HOMESTEAD HOSPITAL CLINICAL LABORATORY	15	7,563	1,806	19%	9,384
MEMORIAL REGIONAL HOSPITAL CLINICAL LABORATORY	9	8,574	606	7%	9,189
ARNOLD PALMER MEDICAL CENTER CLINICAL LAB		8,850	300	3%	9,150
COAST DIAGNOSTICS LLC	25	8,374	585	7%	8,984
LABCORP BURLINGTON (LPP)	5	8,418	462	5%	8,885
OSCEOLA REGIONAL MEDICAL CENTER	1	7,395	1,212	14%	8,608
INGENIOUS PERSONALIZED MEDICINE	68	6,954	1,539	18%	8,561
WEST KENDALL BAPTIST HOSPITAL LABORATORY	6	6,906	1,576	19%	8,488

Data through Oct 12, 2020 verified as of Oct 13, 2020 at 09:25 AM

Data in this report are provisional and subject to change.

Reporting lab	Inconclusive	Negative	Positive	Percent positive	Total
DELRAY MEDICAL CENTER	3	7,646	822	10%	8,471
LAWNWOOD REGIONAL MEDICAL CENTER	1	7,386	1,076	13%	8,463
RUTGERS CLINICAL GENOMICS LABORATORY	37	7,979	268	3%	8,284
LARKIN COMMUNITY HOSPITAL	10	7,047	1,183	14%	8,240
EXACT SCIENCES LABORATORIES		7,614	486	6%	8,100
PATIENTS FIRST LAKE ELLA MEDICAL CENTER PA		6,007	2,020	25%	8,027
BOSTON HEART DIAGNOSTICS CORP		6,924	1,100	14%	8,024
ST ANTHONY'S HOSPITAL LAB	11	7,062	830	11%	7,903
MEMORIAL HOSPITAL JACKSONVILLE	8	6,374	1,509	19%	7,891
WINTER HAVEN HOSPITAL CLINICAL LABORATORY	3	6,648	1,180	15%	7,831
BAPTIST MEDICAL CENTER SOUTH		7,254	518	7%	7,772
Lee Memorial Hospital		6,058	1,709	22%	7,767
BETHESDA HOSPITAL EAST		6,776	661	9%	7,437
GOOD SAMARITAN MEDICAL CENTER LAB	1	6,306	1,012	14%	7,319
AEGIS SCIENCES CORPORATION	31	6,624	625	9%	7,280
REAL DIAGNOSTICS	77	6,574	492	7%	7,143
ORANGE PARK MEDICAL CENTER	9	5,772	1,318	19%	7,099
ST JOSEPHS HOSPITAL	7	6,229	828	12%	7,064
MEASE COUNTRYSIDE LAB	1	6,441	610	9%	7,052
PRIVA PATH LABS	19	6,674	271	4%	6,964
AVECINA MEDICAL OAKLEAF	3	6,188	696	10%	6,887
BAPTIST HOSPITAL OF MIAMI MOLECULAR DIAGNOSTICS	58	5,872	847	12%	6,777
QUEST DIAGNOSTICS	4	6,245	489	7%	6,738
QUEST DIAGNOSTICS - WEST HILLS	21	6,437	252	4%	6,710
GULF COAST MEDICAL CENTER MICROLAB		5,193	1,491	22%	6,684
LUMINUS DIAGNOSTICS		6,048	522	8%	6,570
AVECINA MEDICAL - SOUTHSIDE BLVD	17	6,324	221	3%	6,562
HALIFAX MEDICAL CENTER LAB	31	5,554	901	14%	6,486
FLORIDA HOSPITAL HEARTLAND MED CTR CLINICAL LAB	33	5,777	670	10%	6,480
THE VILLAGES REGIONAL HOSPITAL	33	5,981	445	7%	6,426
WEST FLORIDA HOSPITAL LAB		5,120	1,185	19%	6,305
WEST BOCA MEDICAL CENTER LAB		5,766	531	8%	6,297
MANATEE MEMORIAL HOSPITAL		5,690	533	9%	6,223
GENESIS REFERENCE LABORATORIES		5,687	446	7%	6,133
ADVENTHEALTH WESLEY CHAPEL	14	5,666	440	7%	6,120
BAPTIST HOSPITAL LABORATORY	4	5,206	900	15%	6,110
LARGO MEDICAL CENTER		5,371	669	11%	6,040
NORTHWEST MEDICAL CENTER	1	4,949	1,082	18%	6,032
CORAL GABLES HOSPITAL CLINICAL LABORATORY		4,867	1,155	19%	6,022
PALM BEACH GARDENS MEDICAL CTR LAB		5,417	503	8%	5,920
WESTSIDE REGIONAL MED CTR	2	4,916	996	17%	5,914
OAK HILL HOSPITAL		5,270	640	11%	5,910
HEALTH PARK MEDICAL CENTER CLINICAL LAB		4,912	970	16%	5,882
DOCTORS HOSPITAL	3	4,823	972	17%	5,798
QUEST DIAGNOSTICS NICHOLS INSTITUTE - SJC (ELR)	34	4,937	771	13%	5,742

Data through Oct 12, 2020 verified as of Oct 13, 2020 at 09:25 AM

Data in this report are provisional and subject to change.

Reporting lab	Inconclusive	Negative	Positive	Percent positive	Total
Capital Regional Medical Ctr		4,548	1,120	20%	5,668
FLORIDA HOSPITAL FLAGLER	29	5,235	352	6%	5,616
MERCY HOSPITAL A CAMPUS OF PLANTATION GEN HOSP LAB	1	4,346	1,213	22%	5,560
NCH NORTH NAPLES HOSPITAL LAB	11	4,782	702	13%	5,495
PWN HEALTH	12	4,330	1,065	20%	5,407
INFORM DIAGNOSTICS, INC		5,093	260	5%	5,353
AVENTURA HOSPITAL LAB		4,165	1,180	22%	5,345
PALMS WEST HOSPITAL LAB	2	4,260	947	18%	5,209
FLORIDA HOSPITAL ZEPHYRHILLS	10	4,821	350	7%	5,181
FLORIDA MEDICAL CENTER - A CAMPUS OF NORTH SHORE	2	4,518	658	13%	5,178
BLAKE MEDICAL CENTER		4,347	801	16%	5,148
UHEALTH CORAL GABLES/LENNAR MED CTR		4,940	198	4%	5,138
CORAL SPRINGS MED CTR		4,625	479	9%	5,104
NORTH SHORE MEDICAL CENTER		4,118	979	19%	5,097
AVECINA MEDICAL JULINGTON	5	4,469	602	12%	5,076
MARTIN HOSPITAL SOUTH LAB		4,763	279	6%	5,042
FLORIDA HOSPITAL DELAND	10	4,305	687	14%	5,002
BROWARD HEALTH NORTH CLINICAL LABORATORY		4,363	619	12%	4,982
FLORIDA HOSPITAL OF CARROLLWOOD	22	4,377	559	11%	4,958
REGIONAL MEDCIAL CENTER BAYONET POINT	2	4,597	356	7%	4,955
MEDICAL CENTER OF TRINITY CLINICAL LABORATORY		4,260	573	12%	4,833
NEMOURS CHILDRENS HOSPITAL		4,653	140	3%	4,793
PLANTATION GENERAL HOSPITAL		3,790	921	20%	4,711
CLEVELAND CLINIC MARTIN SOUTH HOSPITAL		4,317	390	8%	4,707
ACCESS MEDICAL LABORATORIES		3,083	1,554	34%	4,637
NORTHSIDE HOSPITAL AND HEART INSTITUTE		4,100	518	11%	4,618
LAKE CITY MEDICAL CENTER		3,551	1,005	22%	4,556
CLEVELAND CLINIC TRADITION HOSPITAL		4,255	298	7%	4,553
BAYFRONT MEDICAL CENTER	13	3,384	1,014	23%	4,411
MEMORIAL HOSPITAL WEST LABORATORY SERVICES	13	3,949	441	10%	4,403
NIGHT LITE PEDIATRICS	4	3,288	1,068	24%	4,360
HOLY CROSS HOSPITAL CLINICAL LAB	1	4,147	114	3%	4,262
DR. P. PHILLIPS HOSPITAL		4,072	170	4%	4,242
ALL CHILDREN'S HOSPITAL LAB		4,015	216	5%	4,231
VISTA CLINICAL	2	2,236	1,985	47%	4,223
BAPTIST MEDICAL CENTER - BEACHES		3,948	261	6%	4,209
NIGHT LITE PEDIATRICS URGENT CARE	1	3,737	462	11%	4,200
OCALA REGIONAL MEDICAL CENTER		3,683	501	12%	4,184
MOFFITT CANCER CENTER	6	4,101	74	2%	4,181
FULGENT DIAGNOSTICS	92	3,819	247	6%	4,158
CENTRAL FLORIDA REGIONAL HOSPITAL		3,621	459	11%	4,080
LEON MEDICAL CENTERS LLC		3,256	679	17%	3,935
CARDIOTROPIC LABS	83	3,116	724	18%	3,923
STS LAB 2 LLC	1	3,867	23	1%	3,891
HEALTHQUEST ESOTERICS		2,807	1,055	27%	3,862
MORTON PLANT-MEASE	1	3,585	273	7%	3,859
GULF COAST MEDICAL CENTER LAB		3,059	765	20%	3,824
		- / >			0,321

Data through Oct 12, 2020 verified as of Oct 13, 2020 at 09:25 AM

Data in this report are provisional and subject to change.

Reporting lab	Inconclusive	Negative	Positive	Percent positive	Total
UNITED CLINICAL LABORATORY LLC	2	2,990	788	21%	3,780
ST JOSEPHS NORTH HOSPITAL LAB		3,362	390	10%	3,752
NONA SCIENTIFIC	3	3,166	578	15%	3,747
LAKEWOOD RANCH MEDICAL CENTER		3,412	282	8%	3,694
IMPERIAL POINT MEDICAL CENTER		3,346	301	8%	3,647
SOUTH LAKE HOSPITAL		3,448	174	5%	3,622
FLORIDA HOSPITAL FISH MEMORIAL	18	3,078	413	12%	3,509
ST LUCIE MEDICAL CENTER		2,844	645	18%	3,489
POINCIANA MEDICAL CENTER		2,617	830	24%	3,447
NEW YORK STATE ELR - SUNRISE MEDICAL LABORATORIES		3,364	79	2%	3,443
WEST MARION COMMUINITY HOSPTIAL LAB		3,013	427	12%	3,440
SOUTH FLORIDA BAPTIST HOSPITAL MICRO	2	2,923	463	14%	3,388
BAPTIST MEDICAL CENTER - NASSAU		3,209	154	5%	3,363
ANNE BATES LEACH EYE HOSPITAL/ ABLEH MICROBIOLOGY LABORATORY		3,290	63	2%	3,353
SOUTH SEMINOLE HOSPITAL LABORATORY		3,157	112	3%	3,269
AVERO DIAGNOSTICS - IRVING		2,962	177	6%	3,139
WEST PALM HOSPITAL LAB		2,753	373	12%	3,126
WALGREENS OAKLAND PARK	5	2,791	284	9%	3,080
FLORIDA HOSPITAL NORTH PINELLAS	11	2,830	200	7%	3,041
PHYSICIANS REGIONAL MEDICAL CENTER - PINE RIDGE RD		2,494	529	17%	3,023
WESTCHESTER HOSPITAL	23	2,439	460	16%	2,922
UNIVERSITY HOSPITAL AND MEDICAL CENTER		2,224	674	23%	2,898
HIALEAH HOSPITAL	4	2,329	563	19%	2,896
QUEST DIAGNOSTICS - ATLANTA	4	2,527	325	11%	2,856
LABSTAT LLC	1	2,807	37	1%	2,845
GENE BY GENE, GENOMICS RESEARCH CENTER LAB	34	2,732	75	3%	2,841
CLEVELAND CLINIC MARTIN NORTH HOSPITAL		2,549	284	10%	2,833
MEMORIAL HOSPITAL MICRO		2,520	245	9%	2,765
HOLIDAY CVS LLC		2,591	81	3%	2,672
ST PETERSBURG GENERAL HOSPITAL		2,077	522	20%	2,599
MEDCOMP SCIENCES LLC	29	1,300	1,241	48%	2,570
FORT WALTON BEACH MEDICAL CENTER		2,188	358	14%	2,546
BAPTIST NORTH EMERGENCY CENTER		1,943	552	22%	2,495
ADVENTHEALTH OCALA LABORATORY		2,070	384	16%	2,454
WALGREEN CO	2	2,153	285	12%	2,440
MEMORIAL HOSPITAL- MIRAMAR	11	2,222	181	7%	2,414
MEASE DUNEDIN HOSPITAL	4	2,178	209	9%	2,391
RAULERSON HOSPITAL		1,952	378	16%	2,330
OVIEDO MEDICAL CENTER		1,974	328	14%	2,302
QUEST DIAGNOSTICS LENEXA	19	2,064	214	9%	2,297
DOCTORS HOSPITAL OF SARASOTA CLINICAL LABORATORY		2,027	220	10%	2,247
CITRUS MEMORIAL HOSPITAL LABORATORY		1,982	193	9%	2,175
UNKNOWN	2	1,691	470	22%	2,163
ARCPOINT LABS - FORT MYERS	2	1,948	203	9%	2,153
GENOVA DIAGNOSTICS LABORATORY	5	2,032	93	4%	2,130
WATSON CLINIC LLP MAIN		1,575	534	25%	2,109
		1,793	262	13%	2,055

Data through Oct 12, 2020 verified as of Oct 13, 2020 at 09:25 AM

Data in this report are provisional and subject to change.

Reporting lab	Inconclusive	Negative	Positive	Percent positive	Total
PALMS OF PASADENA HOSPITAL		1,781	251	12%	2,032
P4 CLINICAL, LLC	28	1,778	205	10%	2,011
BETHESDA HOSPITAL WEST		1,797	169	9%	1,966
MEMORIAL HOSPITAL PEMBROKE	3	1,732	220	11%	1,955
LEE HEALTH COCONUT POINT CLINICAL LAB	2	1,583	369	19%	1,954
SOUTH BAY HOSPITAL MICRO		1,641	286	15%	1,927
TWIN CITIES HOSPITAL	1	1,709	174	9%	1,884
FLORIDA LABORATORY ANALYSIS		1,520	278	15%	1,798
LOWER KEYS MEDICAL CENTER		1,605	163	9%	1,768
BARTOW REGIONAL MEDICAL CENTER	1	1,519	238	14%	1,758
DOC SMILEY'S URGENT CARE		1,603	142	8%	1,745
LAKESIDE MEDICAL CENTER		1,273	407	24%	1,680
MIDWAY SPECIALTY CARE CENTER DIAGNOSTICS	20	1,562	97	6%	1,679
SELECT LABORATORIES MARION COUNTY, LLC.	3	1,563	105	6%	1,671
SYNERGY LABORATORIES	7	1,497	163	10%	1,667
PHYSICIANS REGIONAL MEDICAL CENTER - COLLIER BLVD	1	1,282	361	22%	1,644
CLARITY LAB SOLUTIONS		1,462	161	10%	1,623
UNIVERSITY OF MIAMI HOSPITAL & CLINICS	2	1,511	73	5%	1,586
WALGREENS ORLANDO		1,401	174	11%	1,575
BMCT Molecular Diagnostics Subsection		1,302	259	17%	1,561
OPTEO LABORATORY		1,506	31	2%	1,537
SACRED HEART-EMERALD COAST		1,297	216	14%	1,513
QUEST DIAGNOSTICS WOOD DALE	4	1,399	103	7%	1,506
HIGHLANDS REGIONAL MEDICAL CENTER		1,191	247	17%	1,438
AMELIA URGENT CARE		1,009	421	29%	1,430
QUEST DIAGNOSTICS - MIRAMAR	6	374	1,038	73%	1,418
AVENTUS BIOLABS	1	854	548	39%	1,403
GULF BREEZE HOSPITAL LAB	2	1,230	161	12%	1,393
ACUTIS DIAGNOSTICS	15	1,225	145	10%	1,385
LABCORP RTP	3	558	782	58%	1,343
PATIENTS CHOICE LABORATORIES		806	537	40%	1,343
ST VINCENT'S MEDICAL CENTER - SOUTHSIDE		1,308	32	2%	1,340
MINUTECLINIC LLC #3703		1,193	134	10%	1,327
VIKOR SCIENTIFIC	2	819	485	37%	1,306
MARINERS HOSPITAL		1,182	114	9%	1,296
LABCORP	2	809	472	37%	1,283
CARDIOPATH	1	1,192	89	7%	1,282
UHEALTH DEERFIELD BEACH/UMSYLVESTER DEERFIELD BEACH LABORATORY	3	1,215	45	4%	1,263
BAPTIST EMERGENCY CENTER OAKLEAF		1,019	199	16%	1,218
CLINICORE		1,124	91	7%	1,215
INDIAN RIVER PATHOLOGY LLC		1,125	89	7%	1,214
CENTRA CARE - WATERFORD LAKES		940	254	21%	1,194
URGENT CARE CURE	2	1,073	96	8%	1,171
BAPTIST EMERGENCY CENTER CLAY		1,000	133	12%	1,133
ENGLEWOOD COMMUNITY HOSPITAL		1,046	87	8%	1,133
BAPTIST HEALTH EMERGENCY CENTER COUNTRY WALK	1	950	176	16%	1,127
FLOWERS HOSPITAL		1,017	107	10%	1,124
		=, - = .			

Data through Oct 12, 2020 verified as of Oct 13, 2020 at 09:25 AM

Data in this report are provisional and subject to change.

Reporting lab	Inconclusive	Negative	Positive	Percent positive	Total
ATLANTIS URGENT CARE	1	661	454	41%	1,116
DESOTO MEMORIAL HOSPITAL CLINICAL LABORATORY	3	948	164	15%	1,115
TALLAHASSEE PRIMARY CARE ASSOCIATES		1,003	87	8%	1,090
ORLANDO VA MEDICAL CENTER		859	227	21%	1,086
MEDICAL DNA LABS LLC	2	981	45	4%	1,028
PHYSICIANS STAT LAB		292	719	71%	1,011
AVECINA MEDICAL		738	261	26%	999
LMHS		902	84	9%	986
GENUS3		914	35	4%	949
JACKSON HOSPITAL CLINICAL LABORATORY		826	121	13%	947
TAMPA COMMUNITY HOSPITAL		727	194	21%	921
MINUTECLINIC		832	88	10%	920
ASSURANCE SCIENTIFIC LABORATORIES	1	745	174	19%	920
PATHNOSTICS		84	834	91%	918
ADVANCE MEDICAL OF NAPLES		166	750	82%	916
NEW YORK STATE ELR - NORTH SHORE LONG ISLAND JEWISH HEALTH		849	36	4%	885
ASSOCIATED PATHOLOGISTS, LLC	3	727	145	17%	875
BAYFRONT HEALTH SEVEN RIVERS		849	19	2%	868
THE CENTER FOR URGENT CARE		677	189	22%	866
NXGEN MDX LLC	3	783	72	8%	858
EGLIN AIRFORCE BASE LAB		510	338	40%	848
SANTA ROSA MEDICAL CENTER		570	247	30%	817
FLORIDA HOSPITAL ORLANDO		743	74	9%	817
LAB24 INC	3	187	627	77%	817
CAPSTONE HEALTHCARE		535	271	34%	806
ST VINCENTS CLAY COUNTY		775	26	3%	801
BARDMOOR LABORATORY	1	700	97	12%	798
CENTRA CARE SAINT CLOUD		706	84	11%	790
MARTIN MEMORIAL LABORATORY AT ST LUCIE WEST		675	71	10%	746
NEW YORK STATE ELR - NYU HOSPITALS CENTER CLINICAL LABORATORIES		728	16	2%	744
VAMC ORLANDO		304	410	57%	714
DYNIX DIAGNOSTICS	2	504	202	29%	708
NCH NORTHEAST	5	489	207	30%	701
HOLIDAY CVS LLC DBA CVS PHARMACY #5154		683	8	1%	691
MEMORIAL HOSPITAL WEST	1	655	30	4%	686
ISPM LABS, LLC DBA CAPSTONE DIAGNOSTICS, LLC		682	2	0%	684
TOM LEE COMMUNITY HEALTH CENTER		411	273	40%	684
STEWARD REFERENCE LABORATORY		438	240	35%	678
BAPTIST MEDICAL PLAZA AT WEST KENDALL		551	123	18%	674
QUEST	5	181	483	72%	669
MINUTECLINIC LLC		596	71	11%	667
NONE		283	376	57%	659
NORTH FLORIDA PEDIATRICS-TALLAHASSEE		606	48	7%	654
PHAROS HEALTH		508	142	22%	650
HISTOPATHOLOGY SERVICES, LLC		563	77	12%	640
THO I CATALLY I CATALLY IN TO I I CATALLY INC.		505	1.1	<b></b> / · ·	<b>UTU</b>
SCIONLAB SERVICES LLC	1	619	19	3%	639

Data through Oct 12, 2020 verified as of Oct 13, 2020 at 09:25 AM

Data in this report are provisional and subject to change.

Reporting lab	Inconclusive	Negative	Positive	Percent positive	Total
ARCPOINT LABS OF TAMPA		514	113	18%	627
LEE MEMORIAL HOSPITAL LAB			624	100%	624
SUNRISE MEDICAL LABORATORIES	2	414	197	32%	613
PATIENTS FIRST - MAHAN DRIVE		164	433	73%	597
CENTRA CARE		377	213	36%	590
CLINICAL REFERENCE LABORATORY		568	18	3%	586
PREMIER MEDICAL LABORATORY SERVICES	1	387	198	34%	586
NCH HEALTHCARE SYSTEM MICROBIOLOGY LAB		1	581	100%	582
EMERGENCY PHYSICIANS MEDICAL CENTER		2	572	100%	574
NEW YORK STATE ELR - LENCO MEDICAL LABORATORY		556	17	3%	573
HEALTHLINK DIAGNOSTIC LABORATORIES		446	125	22%	571
AMELIA EXPRESS CARE		402	168	29%	570
EPN URGENT CARE NAPLES		511	54	10%	565
HOLIDAY CVS LLC DBA CVSPHARMACY #5155		547	15	3%	562
MAVERICK LABS		402	156	28%	558
LABTECH DIAGNOSTIC		352	206	37%	558
ADVENT HEALTH CENTRA CARE: WATERFORD LAKES		464	83	15%	547
QUEST DIAGNOSTICS - IRVING	10	353	178	33%	541
MEDARBOR DIAGNOSTICS	1	24	510	95%	535
UAB HIGHLANDS LABORATORY		528	4	1%	532
BAPTIST MEDICAL PLAZA AT COUNTRY WALK		446	85	16%	531
EXPRESS GENE MOLECULAR DIAGNOSTIC LABORATORY		2	522	100%	524
HOLY CROSS HOSPITAL LABORATORY			522	100%	522
LAB CORP	1	241	277	53%	519
ACCESS MEDICAL LABS		325	183	36%	508
NEW YORK STATE ELR - DEPARTMENT OF CLINICAL LABS		500	5	1%	505
SOUTHEAST ALABAMA MEDICAL CENT		452	44	9%	496
ADVENT HEALTH CENTRA CARE		224	269	55%	493
ORLANDO VETERANS AFFAIRS MEDICAL CENTER		153	311	67%	464
COASTAL MED URGENT CARE		103	360	78%	463
MINI ER ADULT AND PEDIATRIC URGENT CARE		393	67	15%	460
ECCOLAB GROUP	1	109	345	76%	455
NITE LITE PEDIATRICS		196	253	56%	449
NCF DIAGNOSTICS & DNA TECHNOLOGIES	11	150	288	64%	449
PANCARE OF FLORIDA, INC			445	100%	445
COASTAL LABORATORIES		367	76	17%	443
POINT OF CARE TESTING SITE		428	14	3%	442
BAPTIST MEDICAL PLAZA AT WESTCHESTER		364	70	16%	434
MICROGEN DX		145	278	66%	423
KD MEDICAL CHOICE LLC		419	1	0%	420
JAY HOSPITAL CLINICAL LABORATORY		319	99	24%	418
TEMPUS CLINICAL LABORATORY	1	383	28	7%	412
CLARITY LABS		344	62	15%	406
QUEST DIAGNOSTICS NICHOLS INSTITUTE	5	374	17	4%	396
BAPTIST MD ANDERSON CANCER CENTER		392	3	1%	395
GESSLER CLINIC		107	288	73%	395
CernerELR_Advent		381	13	3%	394
-					

Data through Oct 12, 2020 verified as of Oct 13, 2020 at 09:25 AM

Data in this report are provisional and subject to change.

Reporting lab	Inconclusive	Negative	Positive	Percent positive	Total
AMERICAN FAMILY CARE PACE		296	97	25%	393
HEALTHLINK DIAGNOSTIC LABORATORIES INC		360	32	8%	392
VENICE REGIONAL MEDICAL LAB SERVICES		325	62	16%	387
MEMORIAL PEMBROKE 24/7 CARE CENTER		288	94	25%	382
NEW YORK STATE ELR - MOUNT SINAI LABORATORY		364	16	4%	380
FLORIDA HOSPITAL OCALA		368	11	3%	379
SPARROW HEALTHCARE	2	222	153	41%	377
DAVITA LABS		338	35	9%	373
BAPTIST MEDICAL PLAZA AT MIAMI LAKES		290	79	21%	369
BAPTIST MEDICAL PLAZA AT DORAL URGENT CARE CENTER		288	80	22%	368
FLORIDA MEDICAL CLINIC		261	106	29%	367
ANGEL KIDS PEDIATRICS		331	34	9%	365
SHORELINE PHYSICIAN GROUP		241	123	34%	364
TENNESSEE DOH - NASHVILLE	2	323	37	10%	362
VENICE REGIONAL MEDICAL CENTER		316	45	12%	361
LABCORP TAMPA	1	58	301	84%	360
ELLENTON URGENT CARE		204	150	42%	354
INFORM DIAGNOSTICS		349	4	1%	353
GULF COAST MOLECULAR LABORATORIES	10	276	63	18%	349
FLAGLER HOSPITAL	6	20	322	93%	348
HENDRY REGIONAL MEDICAL CENTER		103	243	70%	346
PENSACOLA PEDIATRICS		292	54	16%	346
BAYA URGENT CARE		4	342	99%	346
BAYFRONT HEALTH PORT CHARLOTTE CLINICAL LAB		317	24	7%	341
SELECT REFERENCE LABORATORIES, LLC	1	325	11	3%	337
MOLECULAR INFECTIOUS DISEASES		330	6	2%	336
SANTA ROSA MEDICAL CENTER CLINICAL LAB		291	37	11%	328
VETERANS AFFAIRS MEDICAL CENTER LAB		13	311	96%	324
THERADOC		152	165	52%	317
HOLMES REGIONAL MEDICAL CENTER		4	312	99%	316
VERITOR		279	29	9%	308
NEW YORK STATE ELR - NEW YORK HOSPITAL LABORATORIES	1	297	9	3%	307
NEW PLANT CITY FAMILY CARE	1	157	147	48%	305
CORE DIAGNOSTIC LABORATORIES LLC	<del>-</del>	220	76	26%	296
NEW YORK STATE ELR - NEW YORK PRESBYTERIAN HOSPITAL CUMC CLINICAL		278	13	4%	291
NEW YORK STATE ELR - ENZO CLINICAL LABS INC	1	286	3	1%	290
SMA SPECIALITY MEDICAL LAB	_	67	223	77%	290
SANFORD REFERENCE LAB		278	11	4%	289
AMERICAN FAMILY CARE		159	129	45%	288
NORTHWEST FLORIDA COMMUNITY HOSPITAL	1	132	155	54%	288
BAPTIST MEDICAL PLAZA AT TAMIAMI TRAIL	_	213	72	25%	285
EUROFINS NTD, LLC		255	30	11%	285
MY CLINICAL LAB		209	73	26%	282
MINUTECLINIC, LLC DBA MINUTECLINIC #4717		272	4	1%	276
ST CLOUD REGIONAL MEDICAL CENTER		160	111	41%	271
					271
					271
ADVENT HEALTH -TAMPA GENESIS MEDICAL LABORATORY MIAMI FL.		100 80	171 190	63% 70%	

Data through Oct 12, 2020 verified as of Oct 13, 2020 at 09:25 AM

Data in this report are provisional and subject to change.

FLO MEDILAB SERVICES  LARST NAT  AND LATE STATE  LARST NAT  AND CALL ATT STATE MEDICAL GROUP  AND CALL ATT STATE MEDICAL CRUET AT PINECREST  THORAL ATT STATE MEDICAL CRUET AT PINECREST  THORAL ATT STATE MEDICAL CRUET AT PINECREST  ARCRED HEART HORST LORGE AT PINECREST  LIEC CARC ECENTER OF CHARACHE PARK  ARCRED HEART HORST HEADH  ARCRED HEART HORST HEADH  ARCRED HEART HORST PALM BEACH  ARCRED HEART HORST PA	Reporting lab	Inconclusive	Negative	Positive	Percent positive	Total
LABSTAT         101         163         62%         26           MACOLL AFB 6TH MEDICAL GROUP         253         7         3%         26           MACHELCA FAMILY CARE         231         29         11%         26           FLORIDA WOMAN CARE LABORATORY LIC         322         26         10%         25           STANDALL AFB         231         29         10%         25           SERBATIAN FURR MEDICAL CENTER         186         64         20%         25           SERBATIAN RIVER MEDICAL CENTER         186         64         20%         25           SACRED HEART HOSPITAL ON THE GULF         182         67         27%         24           AGCPOINT LABS OF WEST PAIM BEACH         22         40         99%         24           COMMUNITY HEALTH NORTHWEST FURDIA         3         201         43         17         24           MICHAL HALTH SANTA ROSA         245         22         24         42         26         22         24           BICCEPT         233         5         22         24         42         10%         24           BICCEPT         234         23         5         22         24         42         10%         23	AUBURN UNIVERSITY MEDICAL CLINIC		207	60	22%	267
MACDIL LAFS BITH MEDICAL GROUP         253         7         3%         26           AMERICA FAMILY CARE         231         29         11%         26           CROIRIA WOMAN CARE LABORATORY LLC         232         26         10%         25           TYNDAL APS         331         21         8%         25           SERBISTIAN RIVER MEDICAL CENTER         219         33         13%         25           SERBISTIAN RIVER MEDICAL CENTER         216         64         26%         24%           LIFE CARE CENTER OF ORANGE PARK         24         24         60         24         24           ARCPOINT LABS OF WEST PAIN BEACH         2         24         60         24         24           ARCPOINT LABS OF WEST PAIN BEACH         2         24         60         9%         24           MEDICATE ALLEY STEPANS MICRO LAB         25         24         10         1         1         24         20           BIOCEPT         230         21         1         1         1         2         20         24         24         24         24         24         24         24         24         24         24         24         24         24         24         24 </td <td>FLO-MEDILAB SERVICES</td> <td></td> <td>81</td> <td>184</td> <td>69%</td> <td>265</td>	FLO-MEDILAB SERVICES		81	184	69%	265
AMERICA FAMILY CARE FLORIDA WOMAN CARE LABORATORY LLC TYDNALL ARB	LABSTAT		101	163	62%	264
FLORIDA WOMAN CARE LABORATORY LLC TYNDALL AFB  BAPILS HAEL HU KREENT CARE AT PINECREST  SEBASTIAN RIVER MEDICAL CENTER  121 231 23 26 25 25 25 25 25 25 25 25 25 25 25 25 25	MACDILL AFB 6TH MEDICAL GROUP		253	7	3%	260
TYNDBALL AFB         231         21         8%         25           BAPTIST HEALTH URGENT CARE AT PINECREST         219         33         13         25           SERBASTIAR INVERS MEDICAL CENTER         186         64         26%         25           LIFE CARGE CENTER OF GANAGE PARK         249         24         24           SACRED HEART HOSPITAL ON THE GUILF         182         67         27%         24           ARCPOINT LABS OF WEST PALIM BEACH         20         246         99%         24           COMMUNITY HEALTH NORTHWEST FLORIDA         3         201         45         17%         24           PRUIT HEALTH NORTHWEST FLORIDA         3         201         45         24         24           PRUIT HEALTH SANTA ROSA         25         20         24         24         24         24           PRUIT HEALTH SANTA ROSA         23         21         24	AMERICA FAMILY CARE		231	29	11%	260
BAPTIST HEALTH URGENT CARE AT PINEGREST         218         33         13%         25           SEBASTIAN RIVER MEDICAL CENTER         188         64         26%         254           LIFE CARE CENTER OF GARAGE PARK         249         24         69%         244           SACRED HEART HOSPITAL ON THE GULF         182         67         27%         244           ARCPOINT LASS OF WEST FALM BEACH         2         246         69%         244           INTERLACHEN PEDIATRICS         242         5         2%         244           INTERLACHEN PEDIATRICS         243         1         0%         244           PRUITT HEALTH-SANTA ROSA         243         1         0%         244           PRUITT HEALTH-SANTA ROSA         230         1         2%         24           JAMES A. HALEY VETERANS MICROL LAS         23         5         2         24           JAMES A. HALEY VETERANS MICROL LAS         2         1         1         14         90         38%         23           JAMES A. HALEY VETERANS MICROL LAS         2         1         1         4         9         3         23           JAMES A. HALEY VETERANS MICROL LAS         2         1         1         4         2	FLORIDA WOMAN CARE LABORATORY LLC		232	26	10%	258
SEBBASTIAN RIVER MEDICAL CENTER         186         64         268         251           LIFE CARGE CENTER OF ORANGE PARK         249         24         24           SACRED HAST HOSPITAL ON THE GUIF         182         67         77%         24           ARCPOINT LABS OF WEST PAILM BEACH         2         246         99%         24           COMMUNITY HEALTH NORTHWEST FLORIDA         3         201         43         17%         244           PRUITT HEALTH SANTA ROSA         245         1         0%         24           BIOCEPT         230         12         25%         24           PLANTATION BAY REHABILITATION CENTER         231         14         90         38%         23           MIDMAY SPECIALTY CARE CENTER         1         14         90         38%         23           ASCEND CLINICAL         227         4         26         23           ASCEND CLINICAL         227         4         28         23           ASCEND CLINICAL LABORATORY         23         6         137         23           ASCEND CLINICAL LABORATORY         2         2         6         33         22           BAY PINES VAMC CLINICAL LABORATORY         2         15         25	TYNDALL AFB		231	21	8%	252
LIFE CARE CENTER OF ORANGE PARK  \$0.00 HEART HOSPITAL ON THE GULF  \$0.00 MEAN THAN BEACH  \$0.00 MINNITY HEALTH NORTHWEST FLORIDA  \$0.00 MEAN THAN BEACH  \$0	BAPTIST HEALTH URGENT CARE AT PINECREST		219	33	13%	252
SACRED HEART HOSPITAL ON THE GULF         182         67         27%         24           ARCPOINT LIASS OF WEST PALM BEACH         2         246         99%         24           COMMUNITY HEALTH NORTHWEST FLORIDA         3         201         43         17%         244           INTERILACHEN PEDIATRICS         242         5         5         24           PRUITT HEALTH-SANTA ROSA         245         1         0%         244           BIOCEPT         230         5         2         24           JAMES A. HALLEY VETERANS MICRO LAB         233         5         2%         23           PLANTATION BAY REHABILITATION CENTER         1         144         90         98%         23           QUALITOX LABORATORIES         1         14         14         20         88         23           QUALITOX LABORATORIES         1         130         99         43%         22           MEDICINE LABORATORIES         1         130         99         43%         22           BAYSHORE DIAGNOSTICS         204         25         11%         22           MORTH OKALOOSA MEDICAL CENTER         154         3         3         22           BAY PINES VANGE CLINICAL LABORATORY <td>SEBASTIAN RIVER MEDICAL CENTER</td> <td></td> <td>186</td> <td>64</td> <td>26%</td> <td>250</td>	SEBASTIAN RIVER MEDICAL CENTER		186	64	26%	250
ARCPOINT LABS OF WEST PALM BEACH  COMMUNITY HEALTH NORTHWEST FLORIDA  3 201 43 17% 24  TWINTERLACHEN PEDIATRICS  242 52 62 62 64  PRUIT HEALTH-SANTA ROSA  245 11 0% 244  PRUIT HEALTH-SANTA ROSA  246 10CPT  250 12 5% 24  BIOCEPT  250 12 5% 24  BIOCEPT  251 10 0% 244  BIOCEPT  251 10 0% 244  BIOCEPT  252 10 0% 245  BIOCEPT  253 12 5% 253  BIOSEPT 253 15 26 26  BIOCHARD SAN PEHABILITATION CENTER  253 15 27 233  BIOCHARD SAN PEHABILITATION CENTER  251 10 14 90 38% 233  BIOCHARD LABORATORIES  251 10 137 59% 233  ASCEND CALINCA LABORATORIES  251 10 130 99 43% 233  US BIOTEK LABORATORIES  252 10 137 59% 233  ASCEND CALINCAL  253 16 37 59% 233  ASCEND CALINCAL  254 10 130 99 43% 223  US MEDICINE LABS-CENTRAL LABORATORY  252 10 10 10 10 10 10 10 10 10 10 10 10 10	LIFE CARE CENTER OF ORANGE PARK		249			249
COMMUNITY HEALTH NORTHWEST FLORIDA         3         201         43         17%         24           INTERLACHEN PEDIATRICS         242         5         2%         24           PRUITT HEALTH SANTA ROSA         245         1         0%         24           BIOCEPT         230         12         5         24           JAMES A, HALEY VETERANS MIGRO LAB         233         1         14         90         38%         233           MIDWAY SPECIALTY CARE CENTER         1         14         90         38%         233           MIDWAY SPECIALTY CARE CENTER         1         10         90         43%         233           ASCEND CLINICAL         227         4         26         23           US BIOTEK LABORATORIES         1         10         99         43%         23           MEDIGINE LABORATORY         221         6         3%         222           BAYSHORE DIMANUSTICS         15         7         221         97%         222           BAYSHORE DIMANUSTICS         15         7         221         97%         222           BAYSHORE DIMANUSTICS         15         7         221         97%         222           BAYSHOR LEABORATOR	SACRED HEART HOSPITAL ON THE GULF		182	67	27%	249
NTERLACHEN PEDIATRICS   24	ARCPOINT LABS OF WEST PALM BEACH		2	246	99%	248
PRUITT HEALTH-SANTA ROSA         24         0.00         2.4         0.00         2.4         0.00         2.4         0.00         2.4         0.00         2.4         0.00         2.4         0.00         2.4         0.00         2.4         0.00         2.4         0.00         2.4         0.00         2.4         0.00         2.4         0.00         2.2         0.00         2.2         0.00         2.2         0.00         3.0         2.3         0.0         2.3         0.0         3.0         2.3         0.0         3.0         2.3         0.0         3.0         2.3         0.0         3.0         2.3         0.0         3.0         2.3         0.0         3.0         2.3         0.0         3.0         2.3         0.0         2.3         0.0         2.0	COMMUNITY HEALTH NORTHWEST FLORIDA	3	201	43	17%	247
BIOCEPT	INTERLACHEN PEDIATRICS		242	5	2%	247
MARES A. HALEY VETERANS MICRO LAB	PRUITT HEALTH-SANTA ROSA		245	1	0%	246
PLANTATION BAY REHABILITATION CENTER         23         5         23           MIDWAY SPECIALTY CARE CENTER         1         144         90         38%         23           QUALITOX LABORATORIES         96         137         59%         23           ASCEND CLINICAL         227         4         2%         23           US BIOTEK LABORATORIES         1         130         99         43%         23           UR MEDICINE LABS-CENTRAL LABORATORY         223         66         3%         22           BAYSHORE DIAGNOSTICS         204         25         11%         22           MORTH OKALOOSA MEDICAL CENTER         7         221         17%         22           BAY PINES VAMC CLINICAL LABORATORY         7         221         37%         22           BAY PINES VAMC CLINICAL LABORATORY         7         221         37%         22           BAY PINES VAMC CLINICAL LABORATORY         7         221         37%         22           BAY PINES VAMC CLINICAL LABORATORY         8         162         5         4         22           BIDGERNA LLC         8         162         5         24         22           BIDGERNA LLC         8         162         34	BIOCEPT		230	12	5%	242
MIDWAY SPECIALTY CARE CENTER         1         144         90         38%         23           QUALTOX LABORATORIES         96         137         59%         23           ASCEND CLINICAL         27         4         2%         23           ASCEND CLINICAL         1         10         99         43%         23           US BIOTEK LABORATORYIS         1         10         99         43%         22           BAYSHORE DIAGNOSTICS         204         25         11%         22           NORTH OKALOOSA MEDICAL CENTER         154         75         33%         22           BAY PINES VAMC CLINICAL LABORATORY         7         21         97         22           UAB UNIVERSITY OF ALABAMA HOSPITAL LAB         218         8         4         22           ENDICA HOSPITAL WAUCHULA         137         89         39%         22           BIOCERIA LUC         8         162         25         24%         22           MID-LORDIDA PATHOLOGY         13         5         24         22           SANTA ROSA CENTER FOR BEHABILITATION AND HEALING         22         14         76         34%         22           MEDISANITY INC         13         6 <t< td=""><td>JAMES A. HALEY VETERANS MICRO LAB</td><td></td><td></td><td>242</td><td>100%</td><td>242</td></t<>	JAMES A. HALEY VETERANS MICRO LAB			242	100%	242
QUALITOX LABORATORIES         96         137         59%         23           ASCEND CLINICAL         27         4         2%         23           US BIOTEK LABORATORIES         1         10         99         43%         23           US MEDICINE LABS- CENTRAL LABORATORY         223         6         3%         22           BAYSHORE DIAGNOSTICS         204         6         11%         22           NORTH OKALOOSA MEDICAL CENTER         154         75         33%         22           BAY PINES VAMC CLINICAL LABORATORY         7         221         97%         22           UAB UNIVERSITY OF ALABAMA HOSPITAL LAB         118         8         4         22           LORIDA HOSPITAL MACHULA         118         8         4         22           BIOCERNA LIC         8         162         5         24%         22           BIOLIDITION PATHOLOGY         173         52         23%         22           SANTA ROSA CENTER FOR REHABILITATION AND HEALING         21         7         1         2           BOCA BIOLISTICS REFERENCE LABORATORY         2         15         7         3         22           BALDWIN PEDIATRICS         1         20         1	PLANTATION BAY REHABILITATION CENTER		233	5	2%	238
ASCEND CLINICAL US BIOTEK LABORATORIES 1 1 130 99 43% 23 UR MEDICINE LABORATORIES 1 1 130 99 43% 23 UR MEDICINE LABORATORIES 1 220 6 34 22 BAYSHORE DIAGNOSTICS NORTH ORKALOSA MEDICAL CENTER NORTH ORKALOSA MEDICAL CENTER 154 75 33% 222 BAY PINES VAMC CLINICAL LABORATORY 7 221 97% 222 UAB UNIVERSITY OF ALABAMA HOSPITAL LAB 137 9 39 39 222 BIOCERNA LLC 137 52 24 25 24 22 BAYBINES VAMC CLINICAL LABORATORY 1 137 52 24 24 22 BAYBINES PINES VAMC CLINICAL LABORATORY 1 137 52 24 24 22 BAYBINES PINES VAMC CLINICAL LABORATORY 1 137 52 24 24 22 BAYBINES PINES VAMC CLINICAL LABORATORY 1 137 52 24 24 22 BAYBINES PINES VAMC CLINICAL LABORATORY 1 137 52 24 24 22 BAYBINES PINES VAMC CLINICAL LABORATORY 1 138 6 24 22 BAYBINES REFERENCE LABORATORY 1 1 207 11 5% 221 BAYBINES PINES PINES 1 1 207 11 5% 221 BAYBINES PINES PINES 1 1 207 11 5% 221 BAYBINES PINES PINES 1 1 207 12 1 5% 221 BAYBINES PINES PINES 1 1 207 12 1 5% 221 BAYBINES PINES PINES 1 1 207 12 1 5% 221 BAYBINES PINES PINES 1 1 207 12 1 5% 221 BAYBINES PINES PINES 1 1 207 12 1 5% 221 BAYBINES PINES PINES 1 1 207 12 1 5% 221 BAYBINES PINES PINES 1 1 207 12 1 5% 221 BAYBINES PINES PINES PINES 1 2 1 207 12 1 5% 221 BAYBINES PINES PINES PINES 1 2 1 207 12 1 5% 221 BAYBINES PINES P	MIDWAY SPECIALTY CARE CENTER	1	144	90	38%	235
US BIOTEK LABORATORIES         1         130         99         43%         23           UR MEDICINE LABS-CENTRAL LABORATORY         223         6         3%         22           BAYSHORE DIAGNOSTICS         204         25         11%         22           NORTH OKALOOSA MEDICAL CENTER         154         75         33%         22           BAY PINES VAMC CLINICAL LABORATORY         7         21         97%         22           UAB UNIVERSITY OF ALABAMA HOSPITAL LAB         137         89         39         22           BIOCERNA LLC         8         162         55         24%         22           BIOCERNA LLC         8         162         55         24%         22           BIOCERNA LLC         8         162         55         24%         22           BIOCER STATE REPARABILITATION AND HEALING         22         17         22           BOCA BIOLISTICS REFERENCE LABORATORY         2         13         6         22           BOCA BIOLISTICS REFERENCE LABORATORY         1         20         11         5         21           BALDWIN PEDIATRICS         1         1         1         1         1         2         1           BALTER STATE MEDICA	QUALITOX LABORATORIES		96	137	59%	233
UR MEDICINE LABS- CENTRAL LABORATORY         223         6         3%         222           BAYSHORE DIAGNOSTICS         204         25         11%         223           NORTH DKALOOSA MEDICAL CENTER         154         75         33%         22           BAY PINES VAMC CLINICAL LABORATORY         7         221         97%         22           UAB UNIVERSITY OF ALBAAMA HOSPITAL LAB         218         8         44         22           LORIDA HOSPITAL WAUCHULA         137         89         39%         22           BIOCERNA LLC         8         162         55         24%         22           BIOCERNA LLC         8         162         55         24%         22           BIOCERNA LLC         8         162         55         24%         22           SANTA ROSA CENTER FOR REHABILITATION AND HEALING         22         1         76         34         22           BALDWIN PEDIATICS         135         87         39%         22           BALDWIN PEDIATICS         15         65         30%         21           BAPTIST MEDICAL PLAZA AT PEMBROKE PINES         15         65         30%         21           BAPTIST MEDICAL PLAZA AT PEMBROKE PINES         16	ASCEND CLINICAL		227	4	2%	231
BAYSHORE DIAGNOSTICS         204         25         11%         22           NORTH OKALOOSA MEDICAL CENTER         154         75         33%         22           BAY PINES VAMC CLINICAL LABORATORY         7         221         97%         22           UAB UNIVERSITY OF ALBAMA HOSPITAL LAB         218         8         4%         22           LORIDA HOSPITAL WAUCHULA         137         89         39%         22           BIOCERNA LLC         8         6162         55         24%         22           BIOCERNA LLC         173         52         22%         22           BIOCERNA LLC         173         52         22%         22           BALDWIA PETHOLOGY         173         52         22%         22           SANTA ROSA CENTER FOR REHABILITATION AND HEALING         22         1         76         34%         22           BOCA BIOLISTICS REFERENCE LABORATORY         2         145         76         34%         22           MEDISCAN LABORATORY INC         15         65         87         39%         22           BALLEH CHARLE BONITA         15         65         42         21           BAPTIST MEDICAL PLAZA AT PEMBROKE PINES         18         12 </td <td>US BIOTEK LABORATORIES</td> <td>1</td> <td>130</td> <td>99</td> <td>43%</td> <td>230</td>	US BIOTEK LABORATORIES	1	130	99	43%	230
NORTH OKALOOSA MEDICAL CENTER         154         75         33%         22           BAY PINES VAMC CLINICAL LABORATORY         7         221         97%         22           UAB UNIVERSITY OF ALABAMA HOSPITAL LAB         218         8         4%         22           FLORIDA HOSPITAL WAUCHULA         137         89         39%         22           BIOCERNA LLC         8         162         55         24%         22           MID-FLORIDA PATHOLOGY         173         52         23%         22           SANTA ROSA CENTER FOR REHABILITATION AND HEALING         22         145         76         34%         22           BOCA BIOLISTICS REFERENCE LABORATORY         2         135         87         39%         22           MEDSCAN LABORATORY INC         135         87         39%         22           BALDWIN PEDIATRICS         1         207         11         5%         21           BALDWIN PEDI	UR MEDICINE LABS- CENTRAL LABORATORY		223	6	3%	229
BAY PINES VAMC CLINICAL LABORATORY         7         221         97%         222           UAB UNIVERSITY OF ALABAMA HOSPITAL LAB         218         8         4%         224           FLORIDA HOSPITAL WAUCHULA         137         89         39%         224           BIOCERNA LLC         8         162         55         24%         222           MID-FLORIDA PATHOLOGY         173         52         23%         222           SANTA ROSA CENTER FOR REHABILITATION AND HEALING         22         145         76         34%         222           BOCA BIOLISTICS REFERENCE LABORATORY         2         145         76         34%         222           MEDSCAN LABORATORY INC         135         87         39%         222           BALDWIN PEDIATRICS         1         207         11         5%         21           <	BAYSHORE DIAGNOSTICS		204	25	11%	229
UAB UNIVERSITY OF ALABAMA HOSPITAL LAB         218         8         4%         222           FLORIDA HOSPITAL WAUCHULA         137         89         39%         222           BIOCERNA LLC         8         162         55         24%         222           MID-FLORIDA PATHOLOGY         173         52         23%         222           SANTA ROSA CENTER FOR REHABILITATION AND HEALING         222         2         1%         222           BOCA BIOLISTICS REFERENCE LABORATORY         2         145         76         34%         222           MEDSCAN LABORATORY INC         135         87         39%         222           BALDWIN PEDIATRICS         1         207         11         5%         21           NCH HEALTHCARE BONITA         154         65         30%         21           BAPTIST MEDICAL PLAZA AT PEMBROKE PINES         189         28         13%         21           BAYFRONT HEALTH PUNTA GORDA CLINICAL LABORATORY         216         21         21           BAYFRONT HEALTH BROOKSVILLE         68         146         68%         21           BAYFRONT HEALTH URGENT CARE AT UNIVERSITY CENTRE         187         27         13%         21           SYNERGY DIAGNOSTIC LABORATORY	NORTH OKALOOSA MEDICAL CENTER		154	75	33%	229
FLORIDA HOSPITAL WAUCHULA         137         89         39%         22c           BIOCERNA LLC         8         162         55         24%         22c           MID-FLORIDA PATHOLOGY         173         52         23%         22c           SANTA ROSA CENTER FOR REHABILITATION AND HEALING         222         2         1%         22c           BOCA BIOLISTICS REFERENCE LABORATORY         2         145         76         34%         22c           MEDSCAN LABORATORY INC         135         87         39%         22c           BALDWIN PEDIATRICS         1         207         11         5%         21           NCH HEALTHCARE BONITA         154         65         30%         22t           BAPFIST MEDICAL PLAZA AT PEMBROKE PINES         189         28         13         21           BAYFRONT HEALTH PUNTA GORDA CLINICAL LABORATORY         204         13         6%         21           BAYFRONT HEALTH BROOKSVILLE         215         21         21           BAYFRONT HEALTH URGENT CARE AT UNIVERSITY CENTRE         187         27         13%         22           SYNERGY DIAGNOSTIC LABORATORY         5         194         14         7%         21           SYNERGY DIAGNOSTIC LABORATO	BAY PINES VAMC CLINICAL LABORATORY		7	221	97%	228
BIOCERNA LLC         8         162         55         24%         22           MID-FLORIDA PATHOLOGY         173         52         23%         22           SANTA ROSA CENTER FOR REHABILITATION AND HEALING         22         2         1%         22           BOCA BIOLISTICS REFERENCE LABORATORY         2         145         76         34%         22           MEDSCAN LABORATORY INC         135         87         39%         22           BALDWIN PEDIATRICS         1         207         11         5%         21           NCH HEALTHCARE BONITA         154         65         30%         21           BAPTIST MEDICAL PLAZA AT PEMBROKE PINES         189         28         13%         21           BAYFRONT HEALTH PUNTA GORDA CLINICAL LABORATORY         204         13         6%         21           LIFE CARE CENTER OF OCALA         216         21         21           BAYFRONT HEALTH BROOKSVILLE         68         146         68%         21           BAYFRONT HEALTH URGENT CARE AT UNIVERSITY CENTRE         187         27         13%         21           SYNERGY DIAGNOSTIC LABORATORY         5         194         14         7%         21           SYNERGY DIAGNOSTIC LABORATORY	UAB UNIVERSITY OF ALABAMA HOSPITAL LAB		218	8	4%	226
MIDI-FLORIDA PATHOLOGY       173       52       23%       22         SANTA ROSA CENTER FOR REHABILITATION AND HEALING       22       2       1%       22         BOCA BIOLISTICS REFERENCE LABORATORY       2       145       76       34%       22         MEDSCAN LABORATORY INC       135       87       39%       22         BALDWIN PEDIATRICS       1       207       11       5%       21         NCH HEALTHCARE BONITA       154       65       30%       21         BAPTIST MEDICAL PLAZA AT PEMBROKE PINES       189       28       13%       21         BAYFRONT HEALTH PUNTA GORDA CLINICAL LABORATORY       204       13       6%       21         LIFE CARE CENTER OF OCALA       216       2       21       21         GOOD SAMARITAN       215       2       21       21         BAYFRONT HEALTH BROOKSVILLE       68       146       68%       21         BAPTIST HEALTH URGENT CARE AT UNIVERSITY CENTRE       187       27       13%       21         SYNERGY DIAGNOSTIC LABORATORY       5       194       14       7%       21         SYNERGY DIAGNOSTIC LABORATORY       5       194       14       7%       21         SUBLI YO	FLORIDA HOSPITAL WAUCHULA		137	89	39%	226
SANTA ROSA CENTER FOR REHABILITATION AND HEALING       22       2       1%       22         BOCA BIOLISTICS REFERENCE LABORATORY       2       145       76       34%       22         MEDSCAN LABORATORY INC       135       87       39%       22         BALDWIN PEDIATRICS       1       207       11       5%       21         NCH HEALTHCARE BONITA       154       65       30%       21         BAPTIST MEDICAL PLAZA AT PEMBROKE PINES       189       28       13%       21         BAYFRONT HEALTH PUNTA GORDA CLINICAL LABORATORY       204       13       6%       21         LIFE CARE CENTER OF OCALA       216       21       21         GOOD SAMARITAN       215       21       21         BAYFRONT HEALTH BROOKSVILLE       68       146       68%       21         SYNERGY DIAGNOSTIC LABORATORY       5       194       14       7%       21         SYNERGY DIAGNOSTIC LABORATORY       5       194       14       7%       21         LEHIGH VALLEY GENOMICS       5       206       98%       21         MARTIN MEMORIAL MEDICAL CENTER       5       206       98%       21         MARTIN MEMORIAL MEDICAL CENTER LAB       101	BIOCERNA LLC	8	162	55	24%	225
BOCA BIOLISTICS REFERENCE LABORATORY         2         145         76         34%         22           MEDSCAN LABORATORY INC         135         87         39%         22           BALDWIN PEDIATRICS         1         207         11         5%         21           NCH HEALTHCARE BONITA         154         65         30%         21           BAPTIST MEDICAL PLAZA AT PEMBROKE PINES         189         28         13%         21           BAYFRONT HEALTH PUNTA GORDA CLINICAL LABORATORY         204         13         6%         21           LIFE CARE CENTER OF OCALA         216         21         21           GOOD SAMARITAN         215         21         21           BAYFRONT HEALTH BROOKSVILLE         68         146         68%         21           BAPTIST HEALTH URGENT CARE AT UNIVERSITY CENTRE         187         27         13%         21           SYNERGY DIAGNOSTIC LABORATORY         5         194         14         7%         21           LEHIGH VALLEY GENOMICS         212         100%         21           C.W. BILL YOUNG VA MEDICAL CENTER         5         206         98%         21           MARTIN MEMORIAL MEDICAL CENTER LAB101         108         52% <t< td=""><td>MID-FLORIDA PATHOLOGY</td><td></td><td>173</td><td>52</td><td>23%</td><td>225</td></t<>	MID-FLORIDA PATHOLOGY		173	52	23%	225
MEDSCAN LABORATORY INC       135       87       39%       222         BALDWIN PEDIATRICS       1       207       11       5%       215         NCH HEALTHCARE BONITA       154       65       30%       215         BAPTIST MEDICAL PLAZA AT PEMBROKE PINES       189       28       13%       21         BAYFRONT HEALTH PUNTA GORDA CLINICAL LABORATORY       204       13       6%       21         LIFE CARE CENTER OF OCALA       216       21       21         GOOD SAMARITAN       215       21       21         BAYFRONT HEALTH BROOKSVILLE       68       146       68%       21         BAPTIST HEALTH URGENT CARE AT UNIVERSITY CENTRE       187       27       13%       21         SYNERGY DIAGNOSTIC LABORATORY       5       194       14       7%       21         LEHIGH VALLEY GENOMICS       212       100%       21         C.W. BILL YOUNG VA MEDICAL CENTER       5       206       98%       21         MARTIN MEMORIAL MEDICAL CENTER LAB       101       108       52%       20         BAPTIST MEDICAL PLAZA AT CORAL GABLES URGENT CARE       177       31       15%       20	SANTA ROSA CENTER FOR REHABILITATION AND HEALING		222	2	1%	224
BALDWIN PEDIATRICS       1       207       11       5%       215         NCH HEALTHCARE BONITA       154       65       30%       215         BAPTIST MEDICAL PLAZA AT PEMBROKE PINES       189       28       13%       21         BAYFRONT HEALTH PUNTA GORDA CLINICAL LABORATORY       204       13       6%       21         LIFE CARE CENTER OF OCALA       216       21       21         GOOD SAMARITAN       215       21       21         BAYFRONT HEALTH BROOKSVILLE       68       146       68%       21         BAPTIST HEALTH URGENT CARE AT UNIVERSITY CENTRE       187       27       13%       21         SYNERGY DIAGNOSTIC LABORATORY       5       194       14       7%       21         LEHIGH VALLEY GENOMICS       21       100%       21         C.W. BILL YOUNG VA MEDICAL CENTER       5       206       98%       21         MARTIN MEMORIAL MEDICAL CENTER LAB       101       108       52%       20         BAPTIST MEDICAL PLAZA AT CORAL GABLES URGENT CARE       177       31       15%       20	BOCA BIOLISTICS REFERENCE LABORATORY	2	145	76	34%	223
NCH HEALTHCARE BONITA       154       65       30%       21         BAPTIST MEDICAL PLAZA AT PEMBROKE PINES       189       28       13%       21         BAYFRONT HEALTH PUNTA GORDA CLINICAL LABORATORY       204       13       6%       21         LIFE CARE CENTER OF OCALA       216       21       21         GOOD SAMARITAN       215       21       21         BAYFRONT HEALTH BROOKSVILLE       68       146       68%       21         BAPTIST HEALTH URGENT CARE AT UNIVERSITY CENTRE       187       27       13%       21         SYNERGY DIAGNOSTIC LABORATORY       5       194       14       7%       21         LEHIGH VALLEY GENOMICS       212       100%       21         C.W. BILL YOUNG VA MEDICAL CENTER       5       206       98%       21         MARTIN MEMORIAL MEDICAL CENTER LAB       101       108       52%       20         BAPTIST MEDICAL PLAZA AT CORAL GABLES URGENT CARE       177       31       15%       20	MEDSCAN LABORATORY INC		135	87	39%	222
BAPTIST MEDICAL PLAZA AT PEMBROKE PINES       189       28       13%       21         BAYFRONT HEALTH PUNTA GORDA CLINICAL LABORATORY       204       13       6%       21         LIFE CARE CENTER OF OCALA       216       21       21         GOOD SAMARITAN       215       21       21         BAYFRONT HEALTH BROOKSVILLE       68       146       68%       21         BAPTIST HEALTH URGENT CARE AT UNIVERSITY CENTRE       187       27       13%       21         SYNERGY DIAGNOSTIC LABORATORY       5       194       14       7%       21         LEHIGH VALLEY GENOMICS       212       100%       21         C.W. BILL YOUNG VA MEDICAL CENTER       5       206       98%       21         MARTIN MEMORIAL MEDICAL CENTER LAB       101       108       52%       20         BAPTIST MEDICAL PLAZA AT CORAL GABLES URGENT CARE       177       31       15%       20	BALDWIN PEDIATRICS	1	207	11	5%	219
BAYFRONT HEALTH PUNTA GORDA CLINICAL LABORATORY       204       13       6%       21         LIFE CARE CENTER OF OCALA       216       216       216         GOOD SAMARITAN       215       21         BAYFRONT HEALTH BROOKSVILLE       68       146       68%       21         BAPTIST HEALTH URGENT CARE AT UNIVERSITY CENTRE       187       27       13%       21         SYNERGY DIAGNOSTIC LABORATORY       5       194       14       7%       21         LEHIGH VALLEY GENOMICS       212       100%       21         C.W. BILL YOUNG VA MEDICAL CENTER       5       206       98%       21         MARTIN MEMORIAL MEDICAL CENTER LAB       101       108       52%       20         BAPTIST MEDICAL PLAZA AT CORAL GABLES URGENT CARE       177       31       15%       20	NCH HEALTHCARE BONITA		154	65	30%	219
LIFE CARE CENTER OF OCALA       216       216         GOOD SAMARITAN       215       215         BAYFRONT HEALTH BROOKSVILLE       68       146       68%       216         BAPTIST HEALTH URGENT CARE AT UNIVERSITY CENTRE       187       27       13%       216         SYNERGY DIAGNOSTIC LABORATORY       5       194       14       7%       213         LEHIGH VALLEY GENOMICS       212       100%       213         C.W. BILL YOUNG VA MEDICAL CENTER       5       206       98%       213         MARTIN MEMORIAL MEDICAL CENTER LAB       101       108       52%       206         BAPTIST MEDICAL PLAZA AT CORAL GABLES URGENT CARE       177       31       15%       206	BAPTIST MEDICAL PLAZA AT PEMBROKE PINES		189	28	13%	217
GOOD SAMARITAN       215       215         BAYFRONT HEALTH BROOKSVILLE       68       146       68%       214         BAPTIST HEALTH URGENT CARE AT UNIVERSITY CENTRE       187       27       13%       214         SYNERGY DIAGNOSTIC LABORATORY       5       194       14       7%       215         LEHIGH VALLEY GENOMICS       212       100%       215         C.W. BILL YOUNG VA MEDICAL CENTER       5       206       98%       215         MARTIN MEMORIAL MEDICAL CENTER LAB       101       108       52%       206         BAPTIST MEDICAL PLAZA AT CORAL GABLES URGENT CARE       177       31       15%       206	BAYFRONT HEALTH PUNTA GORDA CLINICAL LABORATORY		204	13	6%	217
BAYFRONT HEALTH BROOKSVILLE       68       146       68%       21         BAPTIST HEALTH URGENT CARE AT UNIVERSITY CENTRE       187       27       13%       21         SYNERGY DIAGNOSTIC LABORATORY       5       194       14       7%       21         LEHIGH VALLEY GENOMICS       212       100%       21         C.W. BILL YOUNG VA MEDICAL CENTER       5       206       98%       21         MARTIN MEMORIAL MEDICAL CENTER LAB       101       108       52%       20%         BAPTIST MEDICAL PLAZA AT CORAL GABLES URGENT CARE       177       31       15%       20%	LIFE CARE CENTER OF OCALA		216			216
BAPTIST HEALTH URGENT CARE AT UNIVERSITY CENTRE       187       27       13%       214         SYNERGY DIAGNOSTIC LABORATORY       5       194       14       7%       215         LEHIGH VALLEY GENOMICS       212       100%       215         C.W. BILL YOUNG VA MEDICAL CENTER       5       206       98%       215         MARTIN MEMORIAL MEDICAL CENTER LAB       101       108       52%       20%         BAPTIST MEDICAL PLAZA AT CORAL GABLES URGENT CARE       177       31       15%       20%	GOOD SAMARITAN		215			215
SYNERGY DIAGNOSTIC LABORATORY       5       194       14       7%       212         LEHIGH VALLEY GENOMICS       212       100%       212         C.W. BILL YOUNG VA MEDICAL CENTER       5       206       98%       21         MARTIN MEMORIAL MEDICAL CENTER LAB       101       108       52%       209         BAPTIST MEDICAL PLAZA AT CORAL GABLES URGENT CARE       177       31       15%       208	BAYFRONT HEALTH BROOKSVILLE		68	146	68%	214
LEHIGH VALLEY GENOMICS       212       100%       212         C.W. BILL YOUNG VA MEDICAL CENTER       5       206       98%       21         MARTIN MEMORIAL MEDICAL CENTER LAB       101       108       52%       208         BAPTIST MEDICAL PLAZA AT CORAL GABLES URGENT CARE       177       31       15%       208	BAPTIST HEALTH URGENT CARE AT UNIVERSITY CENTRE		187	27	13%	214
C.W. BILL YOUNG VA MEDICAL CENTER       5       206       98%       21         MARTIN MEMORIAL MEDICAL CENTER LAB       101       108       52%       209         BAPTIST MEDICAL PLAZA AT CORAL GABLES URGENT CARE       177       31       15%       208	SYNERGY DIAGNOSTIC LABORATORY	5	194	14	7%	213
MARTIN MEMORIAL MEDICAL CENTER LAB  101 108 52%  BAPTIST MEDICAL PLAZA AT CORAL GABLES URGENT CARE  177 31 15%  208	LEHIGH VALLEY GENOMICS			212	100%	212
BAPTIST MEDICAL PLAZA AT CORAL GABLES URGENT CARE 177 31 15% 208	C.W. BILL YOUNG VA MEDICAL CENTER		5	206	98%	211
	MARTIN MEMORIAL MEDICAL CENTER LAB		101	108	52%	209
BAPTIST MEDICAL PLAZA AT PALMETTO BAY 167 40 19% 20	BAPTIST MEDICAL PLAZA AT CORAL GABLES URGENT CARE		177	31	15%	208
	BAPTIST MEDICAL PLAZA AT PALMETTO BAY		167	40	19%	207

Data through Oct 12, 2020 verified as of Oct 13, 2020 at 09:25 AM

Data in this report are provisional and subject to change.

Reporting lab	Inconclusive	Negative	Positive	Percent positive	Total
SPECIALTY HEALTH AND REHABILITATION CENTER		184	23	11%	207
DOCTOR'S MEMORIAL HOSPITAL		117	89	43%	206
VAMC GAINESVILLE		2	200	99%	202
BAPTIST MEDICAL PLAZA AT BRICKELL		170	31	15%	201
RUSKIN HEALTH CENTER		120	81	40%	201
VAMC WEST PALM LAB		5	196	98%	201
LIFE CARE CENTER OF PENSACOLA		196	2	1%	198
AURORA DIAGNOSTICS BERNHARDT LABORATORIES PATHOLOGY SERVICE		165	33	17%	198
FLORIDA HOSPITAL HEARTLAND MED CTR LAKE PLACID		147	50	25%	197
DYNIX DIAGNOSTIX		183	12	6%	195
EMERALD COAST URGENT CARE, LLC		123	68	36%	191
NAVAL HOSPITAL - JACKSONVILLE		38	153	80%	191
PATHGROUP LABS LLC		90	101	53%	191
SOLARIS HEALTHCARE PARKWAY	1	186	1	1%	188
BAYCARE HEALTH SYSTEM		2	184	99%	186
ST JUDE CHILDREN'S RESEARCH HOSPITAL		174	11	6%	185
FAST TRACK URGENT CARE CENTER - CARROLLWOOD			184	100%	184
UNIVERSITY OF ALABAMA		180	4	2%	184
SIPARADIGM, DIAGNOSTIC INFORMATICS		178	3	2%	181
FAST TRACK URGENT CARE CENTER		1	179	99%	180
Community_Health		163	16	9%	179
GARCIA CLINICAL LABORATORY		1	177	99%	178
ADVENT HEALTH CARE CENTER CELEBRATION		171	7	4%	178
BAPTIST MEDICAL PLAZA AT DAVIE URGENT CARE CENTER		142	35	20%	177
ASAP LAB LLC		95	82	46%	177
LIFEBRITE	1	62	113	64%	176
BUREAU OF CLINICAL LABORATORIES		142	31	18%	173
USAFSAM/PHE		89	83	48%	172
BAPTIST HEALTH URGENT CARE AT KENDALL LAKES		140	31	18%	171
MACDILL AFB HOSPITAL		151	19	11%	170
BAY MEDICAL CENTER SACRED HEART HEALTH SYSTEM		99	68	41%	167
NEO GENOMICS - FORT MYERS	1	162	4	2%	167
LEHIGH REGIONAL MEDICAL CENTER LAB		145	20	12%	165
AVELLINO LAB USA, INC	1	159	4	2%	164
ROSEWOOD HEALTHCARE & REHABILITATION CENTER		161	2	1%	163
BAPTIST HEALTH SOUTH FLORIDA		4	158	98%	162
PARAMOUNT URGENT CARE - WINDERMERE		144	18	11%	162
WUESTHOFF REF LABORATORY			158	100%	158
GENESIS LABORATORY MANAGEMENT	1	105	52	33%	158
FISHERMENS HOSPITAL CLINICAL LAB		152	5	3%	157
ADVENT HEALTH CENTRA CARE PALM COAST		7	150	96%	157
WALGREENS COVID-19 TESTING		137	19	12%	156
MINI ER AND URGENT CARE		101	53	34%	154
ROSEN MEDICAL CENTER		139	13	9%	152
HEALTH FIRST-HOLMES REGIONAL		1	148	99%	149
SUNCOAST PATHOLOGY ASSOCIATES		140	9	6%	149
FULGENT GENETICS	2	116	31	21%	149

Data through Oct 12, 2020 verified as of Oct 13, 2020 at 09:25 AM

Data in this report are provisional and subject to change.

Reporting lab	Inconclusive	Negative	Positive	Percent positive	Total
NEW YORK STATE ELR - EMPIRECITY LABORATORIES		135	14	9%	149
PALMETTO SUBACUTE CARE CENTER		148			148
ADVENTHEALTH CENTRA CARE WESLEY CHAPEL			144	100%	144
EMERALD COAST URGENT CARE		112	32	22%	144
FLORIDA CLINICAL LABORATORY-BIOREFERENCE LABORATORIES		50	93	65%	143
PROTEUS MOLECULAR AND CLINICAL LAB	1	119	22	15%	142
PARAMOUNT URGENT CARE - ORLANDO		118	24	17%	142
POINT OF CARE		60	81	57%	141
EMERALD SHORES HEALTH & REHABILITATION		105	36	26%	141
ENGLEWOOD HEALTHCARE AND REHABILITATION CENTER		140			140
WILLISTON CARE CENTER		138			138
JW PLASTIC SURGERY		112	25	18%	137
EDEN SPRINGS NURSING AND REHAB CENTER		133	4	3%	137
NAPLES URGENT CARE		107	30	22%	137
IRL MARKET LAB ALACHUA		104	31	23%	135
SOLARIS DIAGNOSTICS		13	121	90%	134
VAMC BAY PINES		2	132	99%	134
AMERICAN PATHOLOGY PARTNERS		132	1	1%	133
BLOCK, NATION, CHASE, AND SMOLEN FAMILY MEDICINE		107	26	20%	133
PORT ST LUCIE REHABILITATION AND HEALTHCARE		98	35	26%	133
THE MANOR AT CARPENTERS		110	22	17%	132
BAPTIST HEALTH URGENT CARE AT WESTON		116	16	12%	132
STAGEZERO LIFE SCIENCES INC		120	11	8%	131
INTEGRATED REGIONAL LABORATORIES		119	12	9%	131
TIDE LABORATORIES		113	17	13%	130
MEMPHIS PATHOLOGY LABORATORY	1	124	5	4%	130
ADVENTHEALTH CENTRA CARE OVIEDO		62	67	52%	129
BMHSI-AEL MICROBIOLOGY LABORATORY	2	102	25	19%	129
KEYSTONE REHAB		129			129
ADVENTHEALTH CENTRA CARE ALTAMONTE SPRINGS		77	51	40%	128
MANOR AT BLUEWATER BAY		128			128
BAPTIST HEALTH MEDICAL PLAZA AT CORAL SPRINGS		112	14	11%	126
MACDILL AIR FORCE BASE		108	17	14%	125
CHIPOLA HEALTH AND REHAB		125			125
Quest Diag Unspecifd		84	40	32%	124
ADVENTHEALTH CENTRA CARE		6	118	95%	124
GENE BY GENE		61	63	51%	124
USA HEALTH UNIVERSITY HOSPITAL CLINICAL LABORATORY		121	2	2%	123
LIFE CARE CENTER OF ALTAMONTE SPRINGS		102	20	16%	122
PALM BEACH COUNTY HEALTH DEPT LAB	1	119	2	2%	122
CONSULATE HEALTHCARE OF KISSIMMEE	_	120	1	1%	121
PARKVIEW HEALTH		121	_		121
VAMC LAKE CITY		52	68	57%	120
CENTRACARE		17	103	86%	120
DEPARTMENT OF VETERANS AFFAIRS JAMES A. HALEY VETERANS HOSPITAL			120	100%	120
REFUAH HEALTH CENTER LABORATORY		116	3	3%	119
BAYFRONT		75	44	37%	119
		10	7-7	<b>3</b> 170	110

Data through Oct 12, 2020 verified as of Oct 13, 2020 at 09:25 AM

Data in this report are provisional and subject to change.

Reporting lab	Inconclusive	Negative	Positive	Percent positive	Total
CVS PHARMACY NO 7881		116	2	2%	118
BAPTIST HEALTH URGENT CARE MIAMI BEACH		102	16	14%	118
QUEST DIAGNOSTIC CLINICAL LABORATORIES		111	7	6%	118
QDX PATHOLOGY SERVICES		57	60	51%	117
ADVENTHEALTH CENTRA CARE LAKE MARY		51	65	56%	116
HOSPITAL FOR SPECIAL SURGERY		114	1	1%	115
THE CLUB AND REHABILITATION CENTER		114	1	1%	115
BOND CLINIC		39	76	66%	115
FAWCETT MEMORIAL HOSPITAL-LAB		39	76	66%	115
UNKNOWN - BAD FACILITY CODE		41	73	64%	114
MILLENNIUM LAB SERVICES			112	100%	112
ALLIED HEALTH FORT PIERCE		112			112
PRIMEHEALTH URGENT CARE		81	31	28%	112
NIGHT LITE PEDIATRICS WINTER GARDEN		93	18	16%	111
MEDICAL DIAGNOSTICS LABORATORIES,INC		18	93	84%	111
LEON MEDICAL CENTER		7	104	94%	111
BIOREFERENCE LABORATORIES	1	45	64	58%	110
MEDFAST URGENT CARE			109	100%	109
GENETWORKX		15	92	86%	107
LABORATORY SPECIALISTS OF MICHIGAN		19	87	82%	106
ST ANDREWS SKILLED NURSING & REHAB		106			106
CAREFAST MURABELLA		101	5	5%	106
ST. JAMES BAY HEALTH AND REHABILITATION CENTER		105			105
GATEWAY/ADVENT CENTRA CARE		1	104	99%	105
UNITED CLINICAL LABORATORIES		104	1	1%	105
LABCORP OF AMERICA	2	65	37	36%	104
ACCU REFERENCE MEDICAL LAB			103	100%	103
MALABAR/ADVENT CENTRA CARE		1	102	99%	103
LONGWOOD HEALTH AND REHABILITATION CENTER		100	3	3%	103
PRUITT HEALTH		101	1	1%	102
MEDEXPRESS URGENT CARE		40	62	61%	102
MIAMI VA HEALTHCARE SYSTEM			101	100%	101
PARAMOUNT URGENT CARE - OVIEDO		57	43	43%	100
VALENCIA HILLS HEALTH AND REHABILITATION CENTER		98	2	2%	100
ARCADIA HEALTH AND REHABILITATION CENTER		99			99
CAYUGA MEDICAL CENTER AT ITHACA		95	3	3%	98
FHMG-FLORIDA HOSPITAL MEDICAL GROUP		84	14	14%	98
HEALTH CENTERS AT BRENTWOOD		96	1	1%	97
TIMBERRIDGE NURSING HOME & REHAB		77	20	21%	97
PHYSICIANS REGIONAL WALK-IN		82	15	15%	97
TREE HOUSE PEDIATRICS		83	14	14%	97
VAVA PARTNERS LLC		10	86	90%	96
ADVENT HEALTH CENTRA CARE LONGWOOD		15	81	84%	96
FLORIDA COMMUNITY HEALTH CENTERS INC			95	100%	95
BAY VIEW HEALTHCARE		76	19	20%	95
UNIVERSITY MEDICAL CENTER SUITES		84	11	12%	95
ORLANDO HEALTH EMERGENCY DEPARTMENT		88	6	6%	94

Data through Oct 12, 2020 verified as of Oct 13, 2020 at 09:25 AM

Data in this report are provisional and subject to change.

DIAGNOSTIC SOLUTIONS  MORTON PLANT HOSPITAL  CENTRAL FLORIDA HEALTH CARE  HEART OF FLORIDA REGIONAL MED CTR  PPC-LAB EDI ORCHARD BI  GRAVITY DIAGNOSTICS, LLC  CENTRA CARE – AZALEA PARK  POINT OF CARE TESTING  ALLSOUTH URGENT CARE  PALM BAY HOSPITAL  AVERO DIAGNOSTICS  BAY BREEZE SENIOR LIVING AND REHABILITATION CENTER  ADVENTHEALTH CENTRA CARE CARROLLWOOD  TITUSVILLE/ADVENT CENTRA CARE  AMERICAN RESEARCH LABS  SARKIS CLINICAL TRIALS  PACIFIC ANALYTICS  UNIVERSITY OF WEST FLORIDA STUDENT HEALTH SERVICES  BAPTIST HEALTH URGENT CARE AT SAWGRASS		3 46 30 84 14 46 65 2 63 87 1	91 91 44 60 5 75 43 24 88 86 24	97% 100% 49% 67% 6% 84% 48% 27% 100% 98% 28%	89 88 88 87
CENTRAL FLORIDA HEALTH CARE  HEART OF FLORIDA REGIONAL MED CTR  PPC-LAB EDI ORCHARD BI  GRAVITY DIAGNOSTICS, LLC  CENTRA CARE – AZALEA PARK  Point of Care Testing  ALLSOUTH URGENT CARE  PALM BAY HOSPITAL  AVERO DIAGNOSTICS  BAY BREEZE SENIOR LIVING AND REHABILITATION CENTER  ADVENTHEALTH CENTRA CARE CARROLLWOOD  TITUSVILLE/ADVENT CENTRA CARE  AMERICAN RESEARCH LABS  SARKIS CLINICAL TRIALS  PACIFIC ANALYTICS  UNIVERSITY OF WEST FLORIDA STUDENT HEALTH SERVICES		30 84 14 46 65 2 63 87	44 60 5 75 43 24 88 86 24	49% 67% 6% 84% 48% 27% 100% 98%	90 90 89 89 89 88 88
HEART OF FLORIDA REGIONAL MED CTR  PPC-LAB EDI ORCHARD BI  GRAVITY DIAGNOSTICS, LLC  CENTRA CARE - AZALEA PARK  Point of Care Testing  ALLSOUTH URGENT CARE  PALM BAY HOSPITAL  AVERO DIAGNOSTICS  BAY BREEZE SENIOR LIVING AND REHABILITATION CENTER  ADVENTHEALTH CENTRA CARE CARROLLWOOD  TITUSVILLE/ADVENT CENTRA CARE  AMERICAN RESEARCH LABS  SARKIS CLINICAL TRIALS  PACIFIC ANALYTICS  UNIVERSITY OF WEST FLORIDA STUDENT HEALTH SERVICES		30 84 14 46 65 2 63 87	60 5 75 43 24 88 86 24	67% 6% 84% 48% 27% 100% 98%	90 89 89 89 88 88
PPC-LAB EDI ORCHARD BI GRAVITY DIAGNOSTICS, LLC CENTRA CARE – AZALEA PARK Point of Care Testing ALLSOUTH URGENT CARE PALM BAY HOSPITAL AVERO DIAGNOSTICS BAY BREEZE SENIOR LIVING AND REHABILITATION CENTER ADVENTHEALTH CENTRA CARE CARROLLWOOD TITUSVILLE/ADVENT CENTRA CARE AMERICAN RESEARCH LABS SARKIS CLINICAL TRIALS PACIFIC ANALYTICS UNIVERSITY OF WEST FLORIDA STUDENT HEALTH SERVICES		84 14 46 65 2 63 87	5 75 43 24 88 86 24	6% 84% 48% 27% 100% 98%	89 89 89 89 88 88
GRAVITY DIAGNOSTICS, LLC  CENTRA CARE – AZALEA PARK  Point of Care Testing  ALLSOUTH URGENT CARE  PALM BAY HOSPITAL  AVERO DIAGNOSTICS  BAY BREEZE SENIOR LIVING AND REHABILITATION CENTER  ADVENTHEALTH CENTRA CARE CARROLLWOOD  TITUSVILLE/ADVENT CENTRA CARE  AMERICAN RESEARCH LABS  SARKIS CLINICAL TRIALS  PACIFIC ANALYTICS  UNIVERSITY OF WEST FLORIDA STUDENT HEALTH SERVICES		14 46 65 2 63 87	75 43 24 88 86 24	84% 48% 27% 100% 98%	89 89 89 88 88
CENTRA CARE - AZALEA PARK  Point of Care Testing  ALLSOUTH URGENT CARE  PALM BAY HOSPITAL  AVERO DIAGNOSTICS  BAY BREEZE SENIOR LIVING AND REHABILITATION CENTER  ADVENTHEALTH CENTRA CARE CARROLLWOOD  TITUSVILLE/ADVENT CENTRA CARE  AMERICAN RESEARCH LABS  SARKIS CLINICAL TRIALS  PACIFIC ANALYTICS  UNIVERSITY OF WEST FLORIDA STUDENT HEALTH SERVICES		46 65 2 63 87	43 24 88 86 24	48% 27% 100% 98%	89 89 88 88 87
Point of Care Testing  ALLSOUTH URGENT CARE  PALM BAY HOSPITAL  AVERO DIAGNOSTICS  BAY BREEZE SENIOR LIVING AND REHABILITATION CENTER  ADVENTHEALTH CENTRA CARE CARROLLWOOD  TITUSVILLE/ADVENT CENTRA CARE  AMERICAN RESEARCH LABS  SARKIS CLINICAL TRIALS  PACIFIC ANALYTICS  UNIVERSITY OF WEST FLORIDA STUDENT HEALTH SERVICES		65 2 63 87	24 88 86 24	27% 100% 98%	89 88 88 87
ALLSOUTH URGENT CARE  PALM BAY HOSPITAL  AVERO DIAGNOSTICS  BAY BREEZE SENIOR LIVING AND REHABILITATION CENTER  ADVENTHEALTH CENTRA CARE CARROLLWOOD  TITUSVILLE/ADVENT CENTRA CARE  AMERICAN RESEARCH LABS  SARKIS CLINICAL TRIALS  PACIFIC ANALYTICS  UNIVERSITY OF WEST FLORIDA STUDENT HEALTH SERVICES		2 63 87	88 86 24	100% 98%	88 88 87
PALM BAY HOSPITAL  AVERO DIAGNOSTICS  BAY BREEZE SENIOR LIVING AND REHABILITATION CENTER  ADVENTHEALTH CENTRA CARE CARROLLWOOD  TITUSVILLE/ADVENT CENTRA CARE  AMERICAN RESEARCH LABS  SARKIS CLINICAL TRIALS  PACIFIC ANALYTICS  UNIVERSITY OF WEST FLORIDA STUDENT HEALTH SERVICES		63 87	86 24	98%	88 87
AVERO DIAGNOSTICS  BAY BREEZE SENIOR LIVING AND REHABILITATION CENTER  ADVENTHEALTH CENTRA CARE CARROLLWOOD  TITUSVILLE/ADVENT CENTRA CARE  AMERICAN RESEARCH LABS  SARKIS CLINICAL TRIALS  PACIFIC ANALYTICS  UNIVERSITY OF WEST FLORIDA STUDENT HEALTH SERVICES		63 87	24		87
BAY BREEZE SENIOR LIVING AND REHABILITATION CENTER  ADVENTHEALTH CENTRA CARE CARROLLWOOD  TITUSVILLE/ADVENT CENTRA CARE  AMERICAN RESEARCH LABS  SARKIS CLINICAL TRIALS  PACIFIC ANALYTICS  UNIVERSITY OF WEST FLORIDA STUDENT HEALTH SERVICES		87		28%	
ADVENTHEALTH CENTRA CARE CARROLLWOOD  TITUSVILLE/ADVENT CENTRA CARE  AMERICAN RESEARCH LABS  SARKIS CLINICAL TRIALS  PACIFIC ANALYTICS  UNIVERSITY OF WEST FLORIDA STUDENT HEALTH SERVICES			86		
TITUSVILLE/ADVENT CENTRA CARE  AMERICAN RESEARCH LABS  SARKIS CLINICAL TRIALS  PACIFIC ANALYTICS  UNIVERSITY OF WEST FLORIDA STUDENT HEALTH SERVICES		1	86		87
AMERICAN RESEARCH LABS  SARKIS CLINICAL TRIALS  PACIFIC ANALYTICS  UNIVERSITY OF WEST FLORIDA STUDENT HEALTH SERVICES				99%	87
SARKIS CLINICAL TRIALS  PACIFIC ANALYTICS  UNIVERSITY OF WEST FLORIDA STUDENT HEALTH SERVICES			87	100%	87
PACIFIC ANALYTICS UNIVERSITY OF WEST FLORIDA STUDENT HEALTH SERVICES		4	83	95%	87
UNIVERSITY OF WEST FLORIDA STUDENT HEALTH SERVICES		75	12	14%	87
			86	100%	86
BAPTIST HEALTH URGENT CARE AT SAWGRASS		52	34	40%	86
D. H. T. S. H. L. T. L.		74	12	14%	86
CAREFAST+		76	10	12%	86
VISTA		19	66	78%	85
BAYFRONT HEALTH ER CITRUS HILLS		79	6	7%	85
TGH		1	83	99%	84
CENTRA CARE - SOUTH ORANGE		31	53	63%	84
ADVANCED MEDICAL CENTER		73	10	12%	83
NORTH FLORIDA PEDIATRICS-LAKE CITY		7	76	92%	83
VAMC			83	100%	83
CARENOW URGENT CARE		52	30	37%	82
REHABILITATION CENTER AT PARK PLACE		82			82
COMMUNITY HEALTH CENTERS OF PINELLAS, INC.		2	79	98%	81
MEDICAL VB		77	4	5%	81
NEIGHBORHOOD MEDICAL CENTER		76	5	6%	81
PERSONALIZED GENETIC TESTING			80	100%	80
ELLENTON PEDIATRICS		74	6	8%	80
BAYFRONT HEALTH PORT CHARLOTTE		22	57	72%	79
MINUTECLINIC DIAGNOSTIC OF RHODE ISLAND, LLC #729		76	3	4%	79
BRIDGEWATER PARK HEALTH AND REHAB		78			78
LABORATORY CORP OF AMERICA	2	30	46	59%	78
BAYFRONT HEALTH ER PINELLAS PARK		45	33	42%	78
CAPE CANAVERAL HOSPITAL			77	100%	77
ADVENTHEALTH CENTRA CARE SANFORD		27	50	65%	77
HURLBURT FIELD CLINIC		39	38	49%	77
FAST TRACK URGENT CARE CENTER - RIVERVIEW			77	100%	77
DYNAMIC MEDICAL USA			76	100%	76
PROVIDENCE HOSPITAL LABORATORY		72	4	5%	76
TRADITION MEDICAL CENTER LABORATORY		47	29	38%	76
GRAVITY DIAGNOSTICS		29	47	62%	76

Data through Oct 12, 2020 verified as of Oct 13, 2020 at 09:25 AM

Data in this report are provisional and subject to change.

Reporting lab	Inconclusive	Negative	Positive	Percent positive	Total
NAVY HOSPITAL			75	100%	75
DEVANSH LAB WERKS INC		64	11	15%	75
NITE LITE PEDIATRICS – JACKSONVILLE		75			75
MED FAST URGENT CARE CENTER			75	100%	75
INTEGRITY LABORATORIES, LLC		5	69	93%	74
NORTH FLORIDA/SOUTH GEORGA VETERANS HEALTH SYSTEM			74	100%	74
DAVITA LABORATORY SERVICES		60	14	19%	74
NOAH CLINICAL LABORATORY		63	11	15%	74
FAST TRACK URGENT CARE CENTER - WESTCHASE			73	100%	73
WIMAUMA COMMUNITY HEALTH CENTER		58	15	21%	73
MEADOWCREST FAMILY PHYSICIANS		69	4	5%	73
HOLY CROSS HOSPITAL		1	72	99%	73
VILLAGE DOCTORS		62	11	15%	73
MAYO CLINIC LABS - ROCHESTER MAIN CAMPUS		71	2	3%	73
CONSULATE HEALTH CARE – LAKE MARY		72	1	1%	73
NEW YORK STATE ELR - KALEIDA HEALTH CENTER FOR LABORATORY		68	4	6%	72
FLORIDA GULF COAST UNIVERSITY			72	100%	72
FLORIDA HOSPITAL MEDICAL GROUP		60	11	15%	71
ADVENTHEALTH CENTRA CARE BRANDON		16	55	77%	71
AMMON LABS		61	10	14%	71
CITRUS HEALTH AND REHAB		53	18	25%	71
325TH MEDICAL GROUP		19	51	73%	70
OAKS OF KISSIMMEE HEALTH AND REHABILITATION CENTER		70			70
Highlands Regional Hospital		63	7	10%	70
QUEST INFECTIOUS DISEASE	1	65	4	6%	70
SMA SPECIALTY MEDICAL LAB		2	68	97%	70
MOBILE INFIRMARY MED CENTER PATH LAB		62	8	11%	70
QPS, LLC		69	1	1%	70
CENTRA CARE HUNTER'S CREEK		30	38	56%	68
FINLAY CLINICAL LABORATORY		24	44	65%	68
AEL- MEMPHIS		17	50	75%	67
NEW YORK STATE ELR - MONTEFIORE MEDICAL CENTER LABORATORIES - MOSES		60	7	10%	67
SANTA ROSA MEDICAL GROUP - DR MICHAEL BARBER		47	19	29%	66
EXPRESS GENE MOLECULAR DIAGNOSTICS LABORATORY		1	65	98%	66
PINES OF SARASOTA GARDEN		66			66
MINUTECLINIC DIAGNOSTIC OF MICHIGAN, PC #8029		65	1	2%	66
PADDOCK RIDGE		66	_	_//	66
NCF DIAGNOSTICS & DNA TECHNOLOGIES LAB		31	35	53%	66
CLIFFORD CHESTER SIMS VA NURSING HOME		64	1	2%	65
SARAPATH DIAGNOSTICS		•	65	100%	65
HAVEN OF OUR LADY OF PEACE		64		20079	64
ADVANCED LAB		60	4	6%	64
JEFFERY WEINZWEIG		2	61	97%	63
CBS LABORATORY		1	62	98%	63
BAYA PHARMACY		Τ.	62	100%	62
		4.0			
SUNCOAST COMMUNITY HEALTH CENTERS PEDIATRICS		18	44	71%	62

Data through Oct 12, 2020 verified as of Oct 13, 2020 at 09:25 AM

Data in this report are provisional and subject to change.

Reporting lab	Inconclusive	Negative	Positive	Percent positive	Total
NEW YORK STATE ELR - WHITE PLAINS HOSPTIAL CENTER LAB		61			61
PCB CLINIC		37	24	39%	61
BAYCARE LAB		1	60	98%	61
BROWARD HEALTH MEDICAL CENTER		3	58	95%	61
MORTON PLANT HOSPITAL/LAB		1	60	98%	61
LAKE WALES MEDICAL CENTER INC		44	16	27%	60
ARTHREX MEDICAL CENTER		34	26	43%	60
SOUTH BALDWIN REGIONAL MEDICAL CENTER		57	3	5%	60
UNIVERSITY HEALTH SYSTEM INC		55	5	8%	60
DOCTOR'S IN HOUSE LABORATORY		10	50	83%	60
EXACT SCIENCES LABORATORIES, LLC		15	45	75%	60
COASTAL URGENT CARE		46	14	23%	60
BENTON PEDIATRICS INC		44	15	25%	59
NEW YORK STATE ELR - WADSWORTH HEALTH CENTER		56	3	5%	59
ADVENTHEALTH CENTRA CARE DELAND		2	57	97%	59
PRIMARY CARE OF THE TREASURE COAST		46	13	22%	59
HARDEE MANOR HEALTH CARE CENTER		59			59
GENE TOX WORLDWIDE	1	53	4	7%	58
APP-UNIPATH, LLC		56	2	3%	58
LABCORP BIRMINGHAM	1	7	50	86%	58
DIAMOND RIDGE		57			57
HEALTH FIRST-PALM BAY		1	56	98%	57
OUT OF STATE		39	18	32%	57
ANGEL KIDS PEDIATRICS-BEACH BLVD		50	6	11%	56
SUNPATH-MDL	2	29	25	45%	56
CENTRA CARE WINTER PARK		47	9	16%	56
INTERNAL LAB		50	6	11%	56
BAPTIST PRIMARY CARE MANDARIN PEDIATRICS	1	55			56
PPD	2	49	5	9%	56
RCA LABORATORY SERVICES NEW YORK ELR		25	31	55%	56
ADVENTHEALTH CENTRA CARE WINTER PARK		10	46	82%	56
NADAL PEDIATRICS - VICTORIA STREET (3385)		40	16	29%	56
SEASIDE HEALTH AND REHABILITATION CENTER		1	54	98%	55
MILLENIUM PHYSICIANS GROUP		1	54	98%	55
VA MEDICAL CENTER		7	48	87%	55
ADVENTHEALTH CENTRA CARE DAYTONA BEACH		33	22	40%	55
EGLIN REGIONAL MEDICAL CENTER		15	39	72%	54
NORTH PORT REHAB, LLC		54			54
LONGWOOD FAMILY PRACTICE		51	3	6%	54
GENESIS DIAGNOSTICS			54	100%	54
WOMEN'S CARE FLORIDA LABORATORY		51	2	4%	53
LAB CORP TAMPA		2	51	96%	53
FAST TRACK URGENT CARE CENTER - SOUTH TAMPA			53	100%	53
OPTUM LABS LLC		7	46	87%	53
CLINICAL PATHOLOGY LABS		1	51	98%	52
QUEST TAMPA (NEW YORK ELR)		39	12	24%	51

Data through Oct 12, 2020 verified as of Oct 13, 2020 at 09:25 AM

Data in this report are provisional and subject to change.

Reporting lab	Inconclusive	Negative	Positive	Percent positive	Total
SIGNATURE HEALTHCARE OF NORTH FLORIDA		50	1	2%	51
CENTRAL BALDWIN IMMEDIATE CARE & FAMILY PRACTICE		38	13	25%	51
SANFORD LABORATORIES		44	7	14%	51
PHYSICIANS PRIMARY CARE		48	3	6%	51
SOUTH GEORGIA MEDICAL CENTER		42	9	18%	51
NEW YORK STATE ELR - STONY BROOK UNIVERSITY MEDICAL CENTER		47	4	8%	51
BREVARD HEALTH ALLIANCE			50	100%	50
BAPTIST PRIMARY CARE		34	16	32%	50
HUNTSVILLE HOSPITAL LABORATORY		40	10	20%	50
HIGHLANDS MEDICAL CENTER		49	1	2%	50
FAST TRACK URGENT CARE CENTER - BRANDON			50	100%	50
GOLDEN GATE FAMILY CLINIC		1	49	98%	50
THE MANOR AT BLUE WATER BAY		50			50
CITRUS MEMORIAL HEALTH SYSTEM LAB		2	48	96%	50
NEW YORK STATE ELR - UNIVERSITY HOSPITAL, STONY BROOK SOUTHAMPTON		49	1	2%	50
VIERA HOSPITAL			49	100%	49
P4 DIAGNOSTIX LABORATORY NETWORK		1	48	98%	49
ARCPOINT LABS OF ORANGE PARK		47	2	4%	49
NXGEN MDX		19	30	61%	49
NORTH FLORIDA PEDIATRICS		13	36	73%	49
MILLER BIOCONNECT		43	6	12%	49
MIAMI SHORES NURSING & REHAB		49			49
SPECTOR SCIENTIFIC LAB		2	47	96%	49
UNIVERSITY OF MIAMI		1	48	98%	49
NEW YORK STATE ELR - WESTCHESTER MEDICAL CENTER		48	1	2%	49
NORTH SHORE LIJ URGENT CARE PC		48	1	2%	49
BAY CENTER HURRICANE SHELTER		48			48
QUICK CARE MED PL CR		47	1	2%	48
BAYFRONT HEALTH SPRING HILL		9	39	81%	48
VHA PUBLIC HEALTH REFERENCE LABORATORY- PALO ALTO		27	20	43%	47
EAST MANATEE FAMILY	1	1	44	96%	46
PREMIER PLACE HEALTHCARE AT THE GLENVIEW		46			46
CENTRA CARE KIDS WINTER PARK		13	33	72%	46
ST. CLOUD MEDICAL GROUP		46		. =	46
H LEE MOFFITT CANCER CENTER MICRO		46			46
SOUTH BALDWIN MEDICAL CENTER GULF SHORES		37	9	20%	46
SUNCOAST OPTIMAL WELLNESS		3	43	93%	46
ROLLINS COLLEGE WELLNESS CENTER		5	41	89%	46
ST VINCENT'S BIRMINGHAM LABORATORY		44	1	2%	45
INTERLAB		1	44	98%	45
LABFIRST - DEPARTMENT OF PATHOLOGY		44	1	2%	45
UNIVERSITY OF TAMPA STUDENT HEALTH AND SHC CLINICAL LABORATORY		17	28	62%	45
ANGEL KIDS PEDIATRICS-BARTRAM PARK		44	1	2%	45
SOUTHPORT SQUARE HARBOUR HEALTH		45	±	<b>-</b> /0	45
FAST TRACK URGENT CARE CENTER - WESLEY CHAPEL		70	45	100%	45
ALLIANCE OF PHYSICIANS AGAINST COVID-19			43	100%	44
					Contract Con

Data through Oct 12, 2020 verified as of Oct 13, 2020 at 09:25 AM

Data in this report are provisional and subject to change.

Reporting lab	Inconclusive	Negative	Positive	Percent positive	Total
SEMINOLE COUNTY HEALTH DEPARTMENT		43	1	2%	44
CONSULATE HEALTH CARE OF WINTER HAVEN		44			44
LAB PLUS, LLC AT SAINT THOMAS WEST HOSPITAL		34	10	23%	44
LAB CORP RTP	1	3	40	91%	44
SPECIALITY LABORATORIES,INC		40	3	7%	43
BRANCH MEDICAL CLINIC			43	100%	43
QUEST DIAGNOSTICS-N ST PETERSBURG-5TH			43	100%	43
HERITAGE HEALTHCARE AND REHABILITATION CENTER		43			43
SANDY RIDGE CENTER FOR REHABILITATION AND HEALING		42	1	2%	43
COCOA BEACH/ADVENT CENTRA		5	38	88%	43
CHILDREN'S HOSPITAL OF ALABAMA		42			42
NEW YORK STATE ELR - NEW YORK CITY DEPARTMENT OF HEALTH & MENTAL		39	3	7%	42
LUTHERAN HAVEN		42			42
BAPTIST HEALTH EXPRESS CARE AT COUNTRY WALK		33	9	21%	42
NEW YORK STATE ELR - CATHOLIC HEALTH SYSTEM DEPT LABORATORY		41	1	2%	42
DIAGNOSTIC LABORATORY OF OKLAHOMA		37	5	12%	42
FLORIDA HOSPITAL NEW SMYRNA		4	37	90%	41
NEW YORK STATE ELR - QUEST DIAGNOSTICS NICHOLS		39	2	5%	41
CENTRA CRARE POINCIANA		19	22	54%	41
ASSOCIATED CLINICAL LABORATORIES		40	1	2%	41
GENPATH			41	100%	41
MEDONE URGENT CARE CENTER		2	39	95%	41
QUOTIENT SCIENCES			40	100%	40
THE PAVILION FOR HEALTH CARE		32	8	20%	40
PRIDE DIAGNOSTICS		24	16	40%	40
ADVENT HEALTH CENTRA CARE- KID'S CARE		36	4	10%	40
CLINICAL RESEARCH SEQUENCING PLATFORM		8	31	79%	39
LIFE CARE CENTER OF HILLIARD		35	4	10%	39
HEALTH FIRST CAPE CANAVERAL HOSPITAL			39	100%	39
FINLAY CLINICAL LABORATORY INC		26	12	32%	38
MEDICAL DIAGNOSTIC LAB		2	36	95%	38
BAYSIDE HEALTH AND REHABILITATION CENTER		38			38
ADVENT HEALTH CENTRA CARE- AZALEA PARK		37	1	3%	38
SOLARIS NORTH NAPLES		37	1	3%	38
FHMG LAKE MARY PEDS		36	2	5%	38
QUEST DIAGNOSTICS INC.		6	31	84%	37
LAB			37	100%	37
POINT WASHINGTON MEDICAL CLINIC			37	100%	37
ADVENTHEALTH CENTRA CARE LEE ROAD		20	17	46%	37
HEALTH CENTER AT BRENTWOOD		37			37
NEW YORK STATE ELR - WILSON MEMORIAL REGIONAL MEDICAL CENTER		36	1	3%	37
CAPITAL REGIONAL MEDICAL CENTER		2	35	95%	37
PRIMECARE OF DOTHAN		26	10	28%	36
NITE LITE PEDIATRICS - PORT ST. LUCIE		30	6	17%	36
MIAMI BEACH COMMUNITY HEALTH CENTER			36	100%	36
ADVENTHEALTH PALM COAST			36	100%	36

Data through Oct 12, 2020 verified as of Oct 13, 2020 at 09:25 AM

Data in this report are provisional and subject to change.

Reporting lab	Inconclusive	Negative	Positive	Percent positive	Total
ADVENTHEALTH MEDICAL GROUP		34	2	6%	36
BAPTIST HEALTH EXPRESS CARE AT KEY BISCAYNE		29	7	19%	36
IRL		4	31	89%	35
ARCPOINT LABS - BIRMINGHAM		29	6	17%	35
ADVENT HEALTH FISH MEMORIAL		2	33	94%	35
QUEST DIAGNOSTICS NICHOLS INSTITUTE- LPP		3	31	91%	34
FHMG_CTR FOR SENIOR HEALTH		29	5	15%	34
MEDIPATH			34	100%	34
ADVENT HEALTH CENTRA CARE - EAST ORLANDO		12	22	65%	34
MEDONE URGENT CARE AT ST. AUGUSTINE		1	33	97%	34
EXPERTUS LABORATORIES INC		13	21	62%	34
UNITED LABORATORY SERVICE		18	16	47%	34
SCOTT LAKE HEALTH AND REHABILITATION CENTER		34			34
DESOTO MEMORIAL HOSPITAL LAB			33	100%	33
NORTH SHORE UNIVERSITY HOSPITAL LABORATORY		31	2	6%	33
KENDALL REGIONAL MEDICAL CENTER LAB	3		30	91%	33
NEW YORK STATE ELR - ERIE COUNTY MEDICAL CTR CLINICAL LABS		33			33
NEW YORK STATE ELR - NEWYORK-PRESBYTERIAN/QUEENS DIAGNOSTIC		32	1	3%	33
PARRISH MEDICAL CENTER		1	32	97%	33
SMA LAB		4	29	88%	33
SOFT CELL LABORATORIES		31	2	6%	33
HUNT CLUB PEDIATRIC ASSOCIATES, P.A.		25	8	24%	33
ST FRANCIS HOSPITAL		26	6	19%	32
JAMES A. HALEY VETERANS' HOSPITAL			32	100%	32
MANOR AT CARPENTERS		28	4	13%	32
BIOREFERENCE LABORATORIES, INC.		14	18	56%	32
RASHDA ALBIBI M.D. P.A.		30	2	6%	32
ORLANDO HEALTH AND REHAB CENTER			32	100%	32
ST. MARYS MEDICAL CENTER		1	30	97%	31
QUEST DIAGNOSTICS-VERO BEACH-37TH ST		31			31
QUEST DIAGNOSTIC INC	1	4	26	84%	31
NEXT MOLECULAR ANALYTICS		1	30	97%	31
VA		15	16	52%	31
AHSE ROP		30	1	3%	31
EMERALD COAST HOSPICE		31			31
WOODLANDS MEDICAL SPECIALISTS		28	3	10%	31
RDX BIOSCIENCE,			30	100%	30
ST VINCENTS MEDICAL CENTER RIVERSIDE NURSING		4	26	87%	30
LABCORP - MIAMI		4	26	87%	30
SOLARIS HEALTHCARE IMPERIAL		30			30
PRMG - EAST NAPLES		23	7	23%	30
DOCTORS MEMORIAL FAMILY MEDICINE		1	29	97%	30
ADVENTHEALTH CENTRA CARE CITRUS PARK			30	100%	30
MINUTECLINIC DIAGNOSTIC OF SOUTH CAROLINA, LLC		28	2	7%	30
WESTMINSTER ST AUGUSTINE		30			30
ALTAMONTE PEDIATRIC ASSOCIATES		29	1	3%	30
BROWARD HEALTH CORAL SPRINGS EPIDEMIOLOGY DEPT			29	100%	29

Data through Oct 12, 2020 verified as of Oct 13, 2020 at 09:25 AM

Data in this report are provisional and subject to change.

NEWYORK STATE ELR-LEMOX HILL HOSPITAL  3 2 24 837 29  MOLECULAR DIGROSTICS  1 28 97% 29  MOLECULAR DIGROSTICS  1 28 97% 29  ACCURATE DIGROSTICS  1 28 14 45% 29  MOLECULAR DIGROSTICS  1 28 14 45% 29  MOLECULAR DIWITER HAVEN  1 29 100% 29  PRECISION HEALTH SOLITIONS LAB  6 6 23 79% 29  REMIER URGENT CARE OF BREVARD  1 29 100% 29  PRECISION HEALTH SOLITIONS LAB  6 6 23 79% 29  MUESTHOFF MEMORIAL HOSPITAL  MOLECULAR TESTING LABS  1 1 28 9 100% 29  MUESTHOFF MEMORIAL HOSPITAL  MOLECULAR TESTING LABS  1 1 28 9 100% 29  MUESTHOFF MEMORIAL HOSPITAL  MUESTHORM HEALTH LAKE MIRMAN  1 20 100% 29  MUESTHOFF MEMORIAL HOSPITAL  MUESTHORM HEALTH LAKE MIRMAN  1 20 100% 29  MUESTHOFF MEMORIAL HOSPITAL  MUESTHORM HEALTH LAKE MIRMAN  1 20 100% 29  MUESTHORM HEALTH LAKE MIRMAN  1	Reporting lab	Inconclusive	Negative	Positive	Percent positive	Total
PACLINICAL   3	DOH-WEST PALM BEACH BRANCH LABORATORY			29	100%	29
MOLECULAR DIAGNOSTICS         1         28         97%         29           ACCURATE DIAGNOSTIC LAB         28         1         3%         29           PREMISE DIAGNOSTIC LABOR OF MINTER HAVEN         10         10         10         10         10         10         10         29         100%         29           PREMISE DIAGNOSTIC CARE OF BREWARD         10         20         100%         29         100%         29           GENEDX         10         20         100%         29         100%         29           MUESTINGF MEMORIAL HOSPITAL         1         28         97%         29           LECONTE MEDICAL CENTER LAB         23         10         21         29           LECONTE MEDICAL CENTER LAB         23         10         24         29           LEW TORN STATE ELLIP - ROCHESTER GENERAL HOSPITAL LABORATORY         27         10         4         28           NEW YORK STATE ELLIP - ROCHESTER GENERAL HOSPITAL LABORATORY         28         12         20         28           NEW YORK STATE ELLIP - ROCHESTER GENERAL HOSPITAL LABORATORY         1         1         1         1         4         28         22           NEW YORK STATE ELLIP - ROCHESTER GENERAL HOSPITAL LABORATORY         1	NEW YORK STATE ELR - LENOX HILL HOSPITAL		26	3	10%	29
ACCURATE DIAGNOSTIC LAB  AMA MARDEN OF WINTER HAVEN  AS AD 15 AS 15 AS 29  AMA MARDEN OF WINTER HAVEN  AS 16 AS 3 AS 29	P4CLINICAL	3	2	24	83%	29
PARLMI GARDOEN OF WINTER HAVEN         16         13         45%         29           PREMIER UNGENT CARE OF BREWARD         29         100%         29           PREMIER UNGENT CARE OF BREWARD         23         6         12%         29           GENEDY         23         6         12%         29           GENEDY         23         6         12%         29           WUESTHOFF MEMORIAL HOSPITAL         29         100%         29           LECONTE MEDICAL CENTER LAB         23         6         12%         29           LECONTE MEDICAL CENTER LAB         23         6         12%         29           UNIVERSITY OF MAMIN HEPATICLORY DIASNOSTIC LABORATORY         27         1         4%         28           NEW YORK STATE ELR - ROCHESTER GENERAL HOSPITAL LABORATORY         27         1         4%         28           NEW YORK STATE ELR - ROCHESTER GENERAL HOSPITAL LABORATORY         27         1         4%         28           NEW YORK STATE ELR - ROCHESTER GENERAL HOSPITAL LABORATORY         1         1         1         2         1         2         1         2         2         2         2         2         2         2         2         2         2         2         2	MOLECULAR DIAGNOSTICS		1	28	97%	29
PREMIER URGENT CARE OF BREVARD         29         100%         29           PREDISION HEALTH SOLUTIONS LAB         6         23         6 P.31         9           GENEDAY         23         6 P.21         29           WUESTHOFF MEMORIAL HOSPITAL         29         100%         29           MUECHUAR TESTING LABS         1         28         10%         29           LECONTE MEDICAL CRITER LAB         23         6         21%         29           LECONTE MEDICAL CRITER LAB         23         6         21%         29           LECONTE MEDICAL CRITER LAB         23         6         21%         29           LEMELATOR DEGIONAL HEALTH LAKE MIRIAM         5         24         83%         29           UNIVERSITY OF MIANI HEPATOLOGY DIAGNOSTIC LABORATORY         27         1         44         28           WELLHOW URGENT CARE PELL         1         10         17         61%         28           WELLHOW URGENT CARE PELL         1         10         17         61%         28           WELLHOW URGENT CARE PLUC         1         1         1         1         2         1         2           WELL SALE SAME WITE GARDED         2         7         2         2 <td>ACCURATE DIAGNOSTIC LAB</td> <td></td> <td>28</td> <td>1</td> <td>3%</td> <td>29</td>	ACCURATE DIAGNOSTIC LAB		28	1	3%	29
GENEDX         23         6         21%         29           GENEDX         23         6         21%         29           MOLESTHOF MEMORIAL HOSPITAL         29         10%         29           MOLECULAR TESTING LABS         1         28         97%         29           LECONTE MEDICAL CENTER LAB         23         6         21%         29           LARCEAND REGIONAL HEALTH LAKE MIRIAM         5         24         83%         29           LANCEASTIV OF MILANI HEPATOLOGY DIAGNOSTIC LABORATORY         7         1         4%         28           NEW YORK STATE ELR - ROCHESTER GENERAL HOSPITAL LABORATORY         27         1         4%         28           NEW YORK STATE ELR - ROCHESTER GENERAL HOSPITAL LABORATORY         26	PALM GARDEN OF WINTER HAVEN		16	13	45%	29
GENEDX         23         6         21%         29           WUESTHOFF MEMORIAL HOSPITAL         28         97%         29           DIAD         28         97%         29           LECONTE MEDICAL CENTER LAB         1         28         97%         29           LAKELAND REGIONAL HEALTH LAKE MIRIMM         5         24         88%         29           LAWELAND REGIONAL HEALTH LAKE MIRIMM         5         24         88%         28           UNIVERSITY OF MIRIM HEPATOLOGY DIAGNOSTIC LABORATORY         27         1         4%         28           WELLHOW URGENT CARE PC         28         2         28           WELLHOW URGENT GARDE         1         10         17         61%         28           MD JOBA SIMEDICAL CARE PLIC         1         1         1         61%         28           MELHON WITTER GARDEN         1         1         1         61%         28           MD LABS         11         1         1         61%         28           MID LABS         1         1         1         61%         22           MID LABS         1         1         61%         22           MID LABS         1         1	PREMIER URGENT CARE OF BREVARD			29	100%	29
WUESTHOFF MEMORIAL HOSPITAL         29         100%         29           MOLECULAR TESTINIS ALBS         1         28         97%         29           LECONITE MEDICAL CENTER LAB         23         6         21%         29           LAKELAND REGIONAL HEALTH LAKE MIRIAM         5         24         83%         29           UNIVERSITY OF MAIM HEATTOLOGY DIAGNOSTIC LABORATORY         77         1         10%         28           WELLHOW URGENT CARE PC         28	PRECISION HEALTH SOLUTIONS LAB		6	23	79%	29
MOLECULAR TESTING LABS	GENEDX		23	6	21%	29
LECONTE MEDICAL CENTER LAB         23         6         21%         29           LAKELAND REGIONAL HEALTH LAKE MIRIAM         5         24         83%         29           LAKELAND REGIONAL HEALTH LAKE MIRIAM         5         28         10%         28           NEW YORK STATE ELR - ROCHESTER GENERAL HOSPITAL LABORATORY         27         1         4%         28           WELLINOW URGENT CARE PC         28         2         28           MD 365 MEDICAL CARE PLIC         28         2         28           CENTRA CARE-WINTER GARDEN         1         10         17         61%         28           BROAD INSTITUTE CUINCIAL SEQUENCING RESEARCH PLATFORM         1         25         2         7%         28           BROAD INSTITUTE CUINCIAL SEQUENCING RESEARCH PLATFORM         1         13         48%         27           SUNCOAST LABS         11         13         48%         27           SUNCOAST LABS         12         77         100%         27           SUNCOAST LABS         12         7         100%         27           SUNCOAST LABS         12         7         100%         27           JAMES A HALEY VETERAN'S HOSPITAL         1         1         1         2	WUESTHOFF MEMORIAL HOSPITAL			29	100%	29
LAKELAND REGIONAL HEALTH LAKE MIRIAM         5         24         83%         29           UNIVERSITY OF MIAMI HEPATOLOGY DIGGNOSTIC LABORATORY         27         1         4%         28           INEW YORK STATE ELR - ROCHESTER GENERAL HOSPITAL LABORATORY         27         1         4%         28           WELLNOW URGENT CARE PC         28	MOLECULAR TESTING LABS		1	28	97%	29
UNIVERSITY OF MIAMI HEPATOLOGY DIAGNOSTIC LABORATORY         28         100%         28           NEW YORK STATE ELR-ROCHESTER GENERAL HOSPITAL LABORATORY         27         1         4%         28           WELLINOW URGENT CARE PC         28         28         28           MD 365 MEDICAL CARE PLIC         28         28         28           POPLAR HEALTH-CARE PLIC         1         10         17         61%         28           CENTRA CARE WINTER GARDEN         4         26         60%         28           BROAD INSTITUTE CLINICAL SEQUENCING RESEARCH PLATFORM         1         15         10         16         28           DISTHER LABORATORIS LEG         11         11         17         61%         28           MID LABS         11         17         61%         28           DISTHER LABORATORIS LEGORATORIS SEARCH PLATFORM         12         7         100%         27           SUNCOAST LABS         12         7         100%         27           SUNCOAST LABS         12         7         100%         27           CENTRA CARE CONWAY         27         100%         27           SUNCOAST LABS         12         100%         27           STANDARY STATE ELR-QUEST	LECONTE MEDICAL CENTER LAB		23	6	21%	29
NEW YORK STATE ELR - ROCHESTER GENERAL HOSPITAL LABORATORY         27         1         4%         28           WELLLOW URGENT CARE PC         28         28           MD 365 MEDICAL CARE PLIC         28         28           POPUAR HEALTHCARE PLIC         1         10         17         61%         28           CENTRA CARE WINTER GARDEN         4         24         86%         28           BROAD INSTITUTE CHINCAL SEQUENCING RESEARCH PLATFORM         1         15         2         7%         28           BROAD INSTITUTE CHINCAL SEQUENCING RESEARCH PLATFORM         11         17         61%         28           BROAD INSTITUTE CHINCAL SEQUENCING RESEARCH PLATFORM         11         17         61%         28           BROAD INSTITUTE CHINCAL SEQUENCING RESEARCH PLATFORM         1         13         48%         28           BROAD INSTITUTE CHINCAL SEQUENCING RESEARCH PLATFORM         1         13         48%         28           District Laboratories, LLC         1         10         10         27           SURCAST LABS         27         100%         27         100%         27           SURGES CONWAY         2         1         10         27         100%         27           SURMES ALLEY STATE	LAKELAND REGIONAL HEALTH LAKE MIRIAM		5	24	83%	29
WELLINOW URGENT CARE PLC         28         28           MD 365 MEDICAL CARE PLLC         28         28           CENTRA CARE WINTER GARDEN         1         10         124         86%         28           CENTRA CARE WINTER GARDEN         1         25         27         78         28           BROAD INSTITUTE CLINICAL SEQUENCING RESEARCH PLATFORM         1         25         27         78         28           MD LABS         11         17         61%         28           Distinerix Laboratories, LLC         14         13         48%         27           SUNCOAST LABS         27         100%         27           CENTRA CARE COWNAY         27         100%         27           AMEERAH LABS         27         100%         27           NEW YORK STATE ELR - QUEST DIAGNOSTICS INCORPORATED         24         3         11         27           ST. ANTHONYS HOSPITAL         26         100         27           DOH - INDIAN RIVER         26         100         26           OAKTREE HEALTHCARE         26         100         26           QUEST DIAGNOSTICS INCHOLS INSTITUTE - SIC (LPP)         21         5         19         26           DISAL TABLES ARA	UNIVERSITY OF MIAMI HEPATOLOGY DIAGNOSTIC LABORATORY			28	100%	28
MD 365 MEDICAL CARE PLIC         28         28           POPLAR HEALTHCARE PLIC         1         10         17         61%         28           CENTRA CARE- WINTER GARDEN         4         24         46%         28           BROAD INSTITUTE CLINICAL SEQUENCING RESEARCH PLATFORM         1         25         2         7%         28           MD LABS         11         17         61%         28           DIBLIFICAL Laboratories, LLC         14         13         48%         27           SUNCOAST LABS         27         100%         27           CENTRA CARE CONWAY         27         100%         27           JAMES AH HALEY VETERAN'S HOSPITAL         27         100%         27           NEW YORK STATE ELR - QUEST DIAGNOSTICS INCORPORATED         24         3         10%         27           NEW YORK STATE ELR - QUEST DIAGNOSTICS INCORPORATED         26         1         4%         27           DOH - INDIAN RIVER         26         1         4%         27           DOH - INDIAN RIVER         26         1         4%         27           PROHEALTH         26         1         4%         26           OKATREE HEALTH CARNE         26         1	NEW YORK STATE ELR - ROCHESTER GENERAL HOSPITAL LABORATORY		27	1	4%	28
POPLAR HEALTHCARE PLLC         1         10         17         61%         28           CENTRA CARE- WINTER GARDEN         4         24         86%         28           BROAD INSTITUTE CLINICAL SEQUENCING RESEARCH PLATFORM         1         25         2         7%         28           MD LABS         11         17         61%         28           Diatherix Laboratories, LLC         14         13         48%         27           SUNCOAST LABS         27         100%         27           CENTRA CARE CONWAY         27         100%         27           AMEERAH LABS         27         100%         27           NEW YORK STATE ELR - QUEST DIAGNOSTICS INCORPORATED         24         3         11%         27           ST. ANTHONY'S HOSPITAL         26         1         4%         27           PROHEALTH         26         1         4%         27           PROHEALTH         26         10%         26           OAKTREE HEALTHCARE         26         10%         26           QUEST DIAGNOSTICS NICHOLS INSTITUTE - SJC (LPP)         21         5         19         26           MONCRIEF ARMY HEALTH CLINIC         26         10%         26	WELLNOW URGENT CARE PC		28			28
CENTRA CARE- WINTER GARDEN         4         24         86%         28           BROAD INSTITUTE CLINICAL SEQUENCING RESEARCH PLATFORM         1         25         2         7%         28           MD LABS         11         17         61%         28           Dibitherik Laboratories, LLC         14         13         48%         27           SUNCOAST LABS         27         100%         27           CENTRA CARE CONWAY         27         100%         27           JAMES A HALLEY VETERAN'S HOSPITAL         27         100%         27           AMEERAH LABS         27         100%         27           NEW YORK STATE ELR - QUEST DIAGNOSTICS INCORPORATED         24         3         11%         27           ST. ANTHONY'S HOSPITAL         26         1         4%         27           PROHEALTH         26         1         4%         27           PROHEALTH         26         1         4%         27           DOA KTIEER FALLTHCARE         26         1         4%         26           QUEST DIAGNOSTICS NICHOLS INSTITUTE - SJC (LPP)         21         2         10%         26           MONCRIEF ARMY HEALTH CLINIC         26         100%         26 <td>MD 365 MEDICAL CARE PLLC</td> <td></td> <td>28</td> <td></td> <td></td> <td>28</td>	MD 365 MEDICAL CARE PLLC		28			28
BROAD INSTITUTE CLINICAL SEQUENCING RESEARCH PLATFORM         1         25         2         7m         28           MD LABS         11         17         614         28           DIATHORIA LABORATORY         14         13         45%         27           SUNCOAST LABS         27         100%         27           CENTRA CARE CONWAY         27         100%         27           JAMES A HALEY VETERAN'S HOSPITAL         27         100%         27           NEW YORK STATE ELR - QUEST DIAGNOSTICS INCORPORATED         24         3         11%         27           NEW YORK STATE ELR - QUEST DIAGNOSTICS INCORPORATED         26         1         4%         27           DOH - INDIAN RIVER         26         1         4%         27           POH - INDIAN RIVER         26         1         4%         26           QUEST DIAGNOSTICS INCHOLIS INSTITUTE - SIC (LPP)         21	POPLAR HEALTHCARE PLLC	1	10	17	61%	28
MD LABS         11         17         61%         28           Diatherix Laboratories, LLC         14         13         48%         27           SUNCOAST LABS         27         100%         27           CENTRA CARE CONWAY         27         100%         27           JAMES A HALEY VETERAN'S HOSPITAL         27         100%         27           MEERAH LABS         27         100%         27           NEW YORK STATE ELR - QUEST DIAGNOSTICS INCORPORATED         24         3         11%         27           ST. ANTHON'S HOSPITAL         26         100%         27           DOH - INDIAN RIVER         26         100%         26           OAKTREE HEALTHCARE         26         100%         26           QUEST DIAGNOSTICS NICHOLS INSTITUTE - SUC (LPP)         21         5         10%         26           MONCRIEF ARMY HEALTH CLINIC         26         100         26           IPSUM DIAGNOSTICS         25         1         4         26           NEW YORK STATE ELR - SARATOGA HOSPITAL LABORATORY         25         1         4         26           OCC         12         2         5         26         26           OELANDO HEALTH EMERGENCY DEPARTMENT AN	CENTRA CARE- WINTER GARDEN		4	24	86%	28
Diatherix Laboratories, LLC         14         13         48%         27           SUNCOAST LABS         27         100%         27           CENTRA CARE CONWAY         27         100%         27           JAMES A HALEY VETERAN'S HOSPITAL         27         100%         27           AMEERAH LABS         27         100%         27           NEW YORK STATE ELR - QUEST DIAGNOSTICS INCORPORATED         24         3         11%         27           ST. ANTHONY'S HOSPITAL         27         100%         27           DOH - INDIAN RIVER         26         1         4%         27           PROHEALTH         26         1         4%         27           PROHEALTH         26         10%         26           OAKTREE HEALTHOLIS INSTITUTE - SJC (LPP)         21         5         10%         26           QUEST DIAGNOSTICS NICHOLS INSTITUTE - SJC (LPP)         21         5         10%         26           MONCRIEF ARM' HEALTH CLINIC         26         100%         26           USUS DIAGNOSTICS         1         4         26           NEW YORK STATE ELR - SARATOGA HOSPITAL LABORATORY         25         1         4         26           OEO         1	BROAD INSTITUTE CLINICAL SEQUENCING RESEARCH PLATFORM	1	25	2	7%	28
SUNCOAST LABS         27         100%         27           CENTRA CARE CONWAY         27         100%         27           JAMES A HALEY VETERAN'S HOSPITAL         27         100%         27           AMEERAH LABS         27         100%         27           NEW YORK STATE ELR - QUEST DIAGNOSTICS INCORPORATED         24         3         11%         27           TOD HANDIAN RIVER         26         1         4%         27           POH - HINDIAN RIVER         26         100%         26           OAKTREE HEALTHCARE         26         100%         26           QUEST DIAGNOSTICS NICHOLS INSTITUTE - SUC (LPP)         21         5         10%         26           MONCRIEF ARMY HEALTH CLINIC         26         100%         26           IPSUM DIAGNOSTICS         26         100%         26           NEW YORK STATE ELR - SARATOGA HOSPITAL LABORATORY         25         1         40         26           ORLANDO HEALTH EMERGENCY DEPARTMENT AND MEDICAL         26         20         26         26           ORLANDO HEALTH EMERGENCY DEPARTMENT AND MEDICAL         26         24         24         26           ADVENTHEALTH CENTRA CARE UNIVERSITY         4         1         4         25	MD LABS		11	17	61%	28
CENTRA CARE CONWAY         27         100%         27           JAMES A HALEY VETERAN'S HOSPITAL         27         100%         27           AMEERAH LABS         27         100%         27           NEW YORK STATE ELR- QUEST DIAGNOSTICS INCORPORATED         24         3         11%         27           TOM - INDIAN RIVER         26         1         4         27           DOH - INDIAN RIVER         26         100%         26           OAKTREE HEALTHCARE         26         100%         26           QUEST DIAGNOSTICS NICHOLS INSTITUTE - SIZ (LPP)         21         5         10%         26           MOKCRIEF ARMY HEALTH CLINIC         26         100%         26           IPSUM DIAGNOSTICS         26         100%         26           NEW YORK STATE ELR- SARATOGA HOSPITAL LABORATORY         25         1         4         26           ORLANDO HEALTH EMERGENCY DEPARTMENT AND MEDICAL         26         2         26         26           ADVENTHEALTH CENTRA CARE UNIVERSITY         4         2         2         25           ADVENTHEALTH EMERGENCY DEPARTMENT AND MEDICAL         24         1         4         25           EAST ALABAMA MEDICAL CENTER LABORATORY         25         1	Diatherix Laboratories, LLC		14	13	48%	27
JAMES A HALEY VETERAN'S HOSPITAL         27         100%         27           AMEERAH LABS         27         100%         27           NEW YORK STATE ELR - QUEST DIAGNOSTICS INCORPORATED         24         3         11%         27           ST. ANTHONY'S HOSPITAL         27         100%         27           DOH - INDIAN RIVER         26         1         4%         27           PROHEALTH         26         100%         26           OAKTREE HEALTHCARE         26         100%         26           QUEST DIAGNOSTICS NICHOLS INSTITUTE - SJC (LPP)         21         5         10%         26           MONCRIEE ARMY HEALTH CLINIC         26         100%         26           IPSUM DIAGNOSTICS         26         100%         26           NEW YORK STATE ELR - SARATOGA HOSPITAL LABORATORY         25         1         4         26           OCC         17         9         35%         26           ORLANDO HEALTH EMERGENCY DEPARTMENT AND MEDICAL         26         1         4         26           ADVENTHEALTH CENTRA CARE UNIVERSITY         4         22         85%         26           EAST ALABAMA MEDICAL CENTER LABORATORY         26         1         4         25 <td>SUNCOAST LABS</td> <td></td> <td></td> <td>27</td> <td>100%</td> <td>27</td>	SUNCOAST LABS			27	100%	27
AMEERAH LABS  NEW YORK STATE ELR - QUEST DIAGNOSTICS INCORPORATED  ST. ANTHONY'S HOSPITAL  DOH - INDIAN RIVER  DOH - INDIAN RIVER  COAKTREE HEALTHCARE  OAKTREE HEALTHCARE  QUEST DIAGNOSTICS NICHOLS INSTITUTE - SIC (LPP)  MONCRIEF ARMY HEALTH CLINIC  IPSUM DIAGNOSTICS  NEW YORK STATE ELR - SARATOGA HOSPITAL LABORATORY  CREATED HEALTH CENTRA CARE UNIVERSITY  ADVENTHEALTH CENTRA CARE UNIVERSITY  EAST ANTHONY'S HOSPITAL LABORATORY  DE ALBORAMA MEDICAL CENTER LABORATORY  TO STANAMA MEDICAL CENTER LABORATORY  DE ALBORAMA MEDICAL CENTER LABORATORY  TO STANAMA MEDIC	CENTRA CARE CONWAY			27	100%	27
NEW YORK STATE ELR - QUEST DIAGNOSTICS INCORPORATED       24       3       11%       27         ST. ANTHONY'S HOSPITAL       27       100%       27         DOH - INDIAN RIVER       26       1       4%       27         PROHEALTH       26       100%       26         OAKTREE HEALTHCARE       26       100%       26         QUEST DIAGNOSTICS NICHOLS INSTITUTE - SJC (LPP)       21       5       19%       26         MONCRIEF ARMY HEALTH CLINIC       26       100%       26         IPSUM DIAGNOSTICS       26       100%       26         NEW YORK STATE ELR - SARATOGA HOSPITAL LABORATORY       25       1       4%       26         ORLANDO HEALTH EMERGENCY DEPARTMENT AND MEDICAL       26       26       26       26         ADVENTHEALTH CENTRA CARE UNIVERSITY       4       22       85%       26         EAST ALABAMA MEDICAL CENTER LABORATORY       19       6       24       25         NEW YORK STATE ELR - BRONX LEBANON HOSPITAL-MEDICAL CENTER       24       1       4%       25         EAST ALBAMA MEDICAL CENTER LABORATORY       25       1       4%       25         SUNRISE DIAGNOSTIC LABORATORY       25       1       4%       25	JAMES A HALEY VETERAN'S HOSPITAL			27	100%	27
ST. ANTHONY'S HOSPITAL       27       100%       27         DOH - INDIAN RIVER       26       1       4%       27         PROHEALTH       26       100%       26         OAKTREE HEALTHCARE       26       100%       26         QUEST DIAGNOSTICS NICHOLS INSTITUTE - SJC (LPP)       21       5       19%       26         MONCRIEF ARMY HEALTH CLINIC       26       100%       26         IFSUM DIAGNOSTICS       26       100%       26         NEW YORK STATE ELR - SARATOGA HOSPITAL LABORATORY       25       1       4%       26         OCL       17       9       35%       26         ORLANDO HEALTH EMERGENCY DEPARTMENT AND MEDICAL       26       26       26         ADVENTHEALTH CENTRA CARE UNIVERSITY       4       22       85%       26         EAST ALABAMA MEDICAL CENTER LABORATORY       19       6       24       25         NEW YORK STATE ELR - BRONX LEBANON HOSPITAL-MEDICAL CENTER       24       1       4%       25         CHARLES AIESI CONSULTING INC       25       1       4%       25         SUNRISE DIAGNOSTIC LABORATORY       25       1       4       25         SUNRISE DIAGNOSTIC LABORATORY       25       1	AMEERAH LABS			27	100%	27
DOH - INDIAN RIVER         26         1         4%         27           PROHEALTH         26         100%         26           OAKTREE HEALTHCARE         26         100%         26           QUEST DIAGNOSTICS NICHOLS INSTITUTE - SJC (LPP)         21         5         19%         26           MONCRIEF ARMY HEALTH CLINIC         26         100%         26           IPSUM DIAGNOSTICS         26         100%         26           NEW YORK STATE ELR - SARATOGA HOSPITAL LABORATORY         25         1         4%         26           CDC         17         9         35%         26           ORLANDO HEALTH EMERGENCY DEPARTMENT AND MEDICAL         26         26         26           ADVENTHEALTH CENTRA CARE UNIVERSITY         4         22         85%         26           EAST ALABAMA MEDICAL CENTER LABORATORY         19         6         24%         25           NEW YORK STATE ELR - BRONX LEBANON HOSPITAL-MEDICAL CENTER         24         1         4%         25           CHARLES AIESI CONSULTING INC         25         1         4         25           SUNRISE DIAGNOSTIC LABORATORY         25         100%         25           SUNRISE DIAGNOSTIC LABORATORY         25         100%	NEW YORK STATE ELR - QUEST DIAGNOSTICS INCORPORATED		24	3	11%	27
PROHEALTH         26         100%         26           OAKTREE HEALTHCARE         26         100%         26           QUEST DIAGNOSTICS NICHOLS INSTITUTE - SJC (LPP)         21         5         19%         26           MONCRIEF ARMY HEALTH CLINIC         26         100%         26           IPSUM DIAGNOSTICS         26         100%         26           NEW YORK STATE ELR - SARATOGA HOSPITAL LABORATORY         25         1         4%         26           CDC         17         9         35%         26           ORLANDO HEALTH EMERGENCY DEPARTMENT AND MEDICAL         26         26         26           ADVENTHEALTH CENTRA CARE UNIVERSITY         4         22         85%         26           EAST ALABAMA MEDICAL CENTER LABORATORY         19         6         24         25           NEW YORK STATE ELR - BRONX LEBANON HOSPITAL-MEDICAL CENTER         24         1         4%         25           CHARLES AIESI CONSULTING INC         25         1         4         25           TEORIDA DEPARTMENT OF HEALTH IN POLK COUNTY         25         100%         25           SUNRISE DIAGNOSTIC LABORATORY         25         100%         25           HEALTH FIRST-VIERA HOSPITAL         1         24 <td>ST. ANTHONY'S HOSPITAL</td> <td></td> <td></td> <td>27</td> <td>100%</td> <td>27</td>	ST. ANTHONY'S HOSPITAL			27	100%	27
OAKTREE HEALTHCARE       26       100%       26         QUEST DIAGNOSTICS NICHOLS INSTITUTE - SJC (LPP)       21       5       19%       26         MONCRIEF ARMY HEALTH CLINIC       26       100%       26         IPSUM DIAGNOSTICS       26       100%       26         NEW YORK STATE ELR - SARATOGA HOSPITAL LABORATORY       25       1       4%       26         CDC       17       9       35%       26         ORLANDO HEALTH EMERGENCY DEPARTMENT AND MEDICAL       26       2       26         ADVENTHEALTH CENTRA CARE UNIVERSITY       4       22       85%       26         EAST ALABAMA MEDICAL CENTER LABORATORY       19       6       24%       25         NEW YORK STATE ELR - BRONX LEBANON HOSPITAL-MEDICAL CENTER       24       1       4%       25         CHARLES AIESI CONSULTING INC       25       1       4       25         FLORIDA DEPARTMENT OF HEALTH IN POLK COUNTY       25       100%       25         SUNRISE DIAGNOSTIC LABORATORY       1       24       96%       25         HEALTH FIRST-VIERA HOSPITAL       1       24       96%       25         DOH       13       12       48%       25         VISITING PHYSICIANS ASSOCIA	DOH - INDIAN RIVER		26	1	4%	27
QUEST DIAGNOSTICS NICHOLS INSTITUTE - SJC (LPP)       21       5       19%       26         MONCRIEF ARMY HEALTH CLINIC       26       100%       26         IPSUM DIAGNOSTICS       26       100%       26         NEW YORK STATE ELR - SARATOGA HOSPITAL LABORATORY       25       1       4%       26         CDC       17       9       35%       26         ORLANDO HEALTH EMERGENCY DEPARTMENT AND MEDICAL       26       2       26         ADVENTHEALTH CENTRA CARE UNIVERSITY       4       22       85%       26         EAST ALABAMA MEDICAL CENTER LABORATORY       19       6       24%       25         NEW YORK STATE ELR - BRONX LEBANON HOSPITAL-MEDICAL CENTER       24       1       4%       25         CHARLES AIESI CONSULTING INC       24       1       4%       25         FLORIDA DEPARTMENT OF HEALTH IN POLK COUNTY       25       25       100%       25         SUNRISE DIAGNOSTIC LABORATORY       25       100%       25         HEALTH FIRST-VIERA HOSPITAL       1       24       96%       25         DOH       13       12       48%       25         VISITING PHYSICIANS ASSOCIATION LABORATORY       23       2       8%       25 </td <td>PROHEALTH</td> <td></td> <td></td> <td>26</td> <td>100%</td> <td>26</td>	PROHEALTH			26	100%	26
MONCRIEF ARMY HEALTH CLINIC       26       100%       26         IPSUM DIAGNOSTICS       26       100%       26         NEW YORK STATE ELR - SARATOGA HOSPITAL LABORATORY       25       1       4%       26         CDC       17       9       35%       26         ORLANDO HEALTH EMERGENCY DEPARTMENT AND MEDICAL       26       26       26         ADVENTHEALTH CENTRA CARE UNIVERSITY       4       22       85%       26         EAST ALABAMA MEDICAL CENTER LABORATORY       19       6       24%       25         NEW YORK STATE ELR - BRONX LEBANON HOSPITAL-MEDICAL CENTER       24       1       4%       25         CHARLES AIESI CONSULTING INC       24       1       4%       25         FLORIDA DEPARTMENT OF HEALTH IN POLK COUNTY       25       1       25         SUNRISE DIAGNOSTIC LABORATORY       25       100%       25         HEALTH FIRST-VIERA HOSPITAL       1       24       96%       25         DOH       13       12       48%       25         VISITING PHYSICIANS ASSOCIATION LABORATORY       23       2       8%       25	OAKTREE HEALTHCARE			26	100%	26
IPSUM DIAGNOSTICS   26   100%   26   100	QUEST DIAGNOSTICS NICHOLS INSTITUTE - SJC (LPP)		21	5	19%	26
NEW YORK STATE ELR - SARATOGA HOSPITAL LABORATORY       25       1       4%       26         CDC       17       9       35%       26         ORLANDO HEALTH EMERGENCY DEPARTMENT AND MEDICAL       26       26       26         ADVENTHEALTH CENTRA CARE UNIVERSITY       4       22       85%       26         EAST ALABAMA MEDICAL CENTER LABORATORY       19       6       24%       25         NEW YORK STATE ELR - BRONX LEBANON HOSPITAL-MEDICAL CENTER       24       1       4%       25         CHARLES AIESI CONSULTING INC       24       1       4%       25         FLORIDA DEPARTMENT OF HEALTH IN POLK COUNTY       25       25       25         SUNRISE DIAGNOSTIC LABORATORY       25       100%       25         HEALTH FIRST-VIERA HOSPITAL       1       24       96%       25         DOH       13       12       48%       25         VISITING PHYSICIANS ASSOCIATION LABORATORY       23       2       8%       25	MONCRIEF ARMY HEALTH CLINIC			26	100%	26
CDC       17       9       35%       26         ORLANDO HEALTH EMERGENCY DEPARTMENT AND MEDICAL       26       26         ADVENTHEALTH CENTRA CARE UNIVERSITY       4       22       85%       26         EAST ALABAMA MEDICAL CENTER LABORATORY       19       6       24%       25         NEW YORK STATE ELR - BRONX LEBANON HOSPITAL-MEDICAL CENTER       24       1       4%       25         CHARLES AIESI CONSULTING INC       24       1       4%       25         FLORIDA DEPARTMENT OF HEALTH IN POLK COUNTY       25       25       100%       25         SUNRISE DIAGNOSTIC LABORATORY       25       100%       25         HEALTH FIRST-VIERA HOSPITAL       1       24       96%       25         DOH       13       12       48%       25         VISITING PHYSICIANS ASSOCIATION LABORATORY       23       2       8%       25	IPSUM DIAGNOSTICS			26	100%	26
ORLANDO HEALTH EMERGENCY DEPARTMENT AND MEDICAL       26       26         ADVENTHEALTH CENTRA CARE UNIVERSITY       4       22       85%       26         EAST ALABAMA MEDICAL CENTER LABORATORY       19       6       24%       25         NEW YORK STATE ELR - BRONX LEBANON HOSPITAL-MEDICAL CENTER       24       1       4%       25         CHARLES AIESI CONSULTING INC       24       1       4%       25         FLORIDA DEPARTMENT OF HEALTH IN POLK COUNTY       25       25       25         SUNRISE DIAGNOSTIC LABORATORY       25       100%       25         HEALTH FIRST-VIERA HOSPITAL       1       24       96%       25         DOH       13       12       48%       25         VISITING PHYSICIANS ASSOCIATION LABORATORY       23       2       8%       25	NEW YORK STATE ELR - SARATOGA HOSPITAL LABORATORY		25	1	4%	26
ADVENTHEALTH CENTRA CARE UNIVERSITY  EAST ALABAMA MEDICAL CENTER LABORATORY  NEW YORK STATE ELR - BRONX LEBANON HOSPITAL-MEDICAL CENTER  CHARLES AIESI CONSULTING INC  FLORIDA DEPARTMENT OF HEALTH IN POLK COUNTY  SUNRISE DIAGNOSTIC LABORATORY  HEALTH FIRST-VIERA HOSPITAL  DOH  VISITING PHYSICIANS ASSOCIATION LABORATORY  4 22 85%  26 25  27 25  28 25  29 25  20 25  20 25  21 20 25  22 25  23 20 25  24 21 48%  25 25  25 25  25 25  25 25  25 25  26 25  27 25  28 25  28 25  28 25	CDC		17	9	35%	26
EAST ALABAMA MEDICAL CENTER LABORATORY       19       6       24%       25         NEW YORK STATE ELR - BRONX LEBANON HOSPITAL-MEDICAL CENTER       24       1       4%       25         CHARLES AIESI CONSULTING INC       24       1       4%       25         FLORIDA DEPARTMENT OF HEALTH IN POLK COUNTY       25       25       25         SUNRISE DIAGNOSTIC LABORATORY       25       100%       25         HEALTH FIRST-VIERA HOSPITAL       1       24       96%       25         DOH       13       12       48%       25         VISITING PHYSICIANS ASSOCIATION LABORATORY       23       2       8%       25	ORLANDO HEALTH EMERGENCY DEPARTMENT AND MEDICAL		26			26
NEW YORK STATE ELR - BRONX LEBANON HOSPITAL-MEDICAL CENTER       24       1       4%       25         CHARLES AIESI CONSULTING INC       24       1       4%       25         FLORIDA DEPARTMENT OF HEALTH IN POLK COUNTY       25       25       25         SUNRISE DIAGNOSTIC LABORATORY       25       100%       25         HEALTH FIRST-VIERA HOSPITAL       1       24       96%       25         DOH       13       12       48%       25         VISITING PHYSICIANS ASSOCIATION LABORATORY       23       2       8%       25	ADVENTHEALTH CENTRA CARE UNIVERSITY		4	22	85%	26
CHARLES AIESI CONSULTING INC       24       1       4%       25         FLORIDA DEPARTMENT OF HEALTH IN POLK COUNTY       25       25         SUNRISE DIAGNOSTIC LABORATORY       25       100%       25         HEALTH FIRST-VIERA HOSPITAL       1       24       96%       25         DOH       13       12       48%       25         VISITING PHYSICIANS ASSOCIATION LABORATORY       23       2       8%       25	EAST ALABAMA MEDICAL CENTER LABORATORY		19	6	24%	25
FLORIDA DEPARTMENT OF HEALTH IN POLK COUNTY       25       25         SUNRISE DIAGNOSTIC LABORATORY       25       100%       25         HEALTH FIRST-VIERA HOSPITAL       1       24       96%       25         DOH       13       12       48%       25         VISITING PHYSICIANS ASSOCIATION LABORATORY       23       2       8%       25	NEW YORK STATE ELR - BRONX LEBANON HOSPITAL-MEDICAL CENTER		24	1	4%	25
SUNRISE DIAGNOSTIC LABORATORY       25       100%       25         HEALTH FIRST-VIERA HOSPITAL       1       24       96%       25         DOH       13       12       48%       25         VISITING PHYSICIANS ASSOCIATION LABORATORY       23       2       8%       25	CHARLES AIESI CONSULTING INC		24	1	4%	25
HEALTH FIRST-VIERA HOSPITAL       1       24       96%       25         DOH       13       12       48%       25         VISITING PHYSICIANS ASSOCIATION LABORATORY       23       2       8%       25	FLORIDA DEPARTMENT OF HEALTH IN POLK COUNTY		25			25
DOH       13       12       48%       25         VISITING PHYSICIANS ASSOCIATION LABORATORY       23       2       8%       25	SUNRISE DIAGNOSTIC LABORATORY			25	100%	25
VISITING PHYSICIANS ASSOCIATION LABORATORY 23 2 8% 25	HEALTH FIRST-VIERA HOSPITAL		1	24	96%	25
	DOH		13	12	48%	25
PATRICK AIR FORCE BASE 1 23 96% <b>24</b>	VISITING PHYSICIANS ASSOCIATION LABORATORY		23	2	8%	25
	PATRICK AIR FORCE BASE		1	23	96%	24

Data through Oct 12, 2020 verified as of Oct 13, 2020 at 09:25 AM

Data in this report are provisional and subject to change.

Reporting lab	Inconclusive	Negative	Positive	Percent positive	Total
EXOSOME DIAGNOSTICS		23	1	4%	24
TRUGENX		1	23	96%	24
LABORATORY DYNAMICS		20	4	17%	24
MAGNOLIA DIAGNOSTIC		1	23	96%	24
WELLNOW URGENT CARE		23	1	4%	24
CONNECTICUT DEPARTMENT OF HEALTH		22	2	8%	24
THE TERRACE OF JACKSONVILLE		3	20	87%	23
CARENOW		18	5	22%	23
AVENTIS BIO-SERVICES CTL		23			23
BIODESIX, INC.		19	4	17%	23
BAYFRONT MEDICAL		18	5	22%	23
UNIVERSITY ALABAMA		23			23
HUNTINGTON HOSPITAL LABORATORY		22	1	4%	23
BIOFIRE		7	16	70%	23
ADVENT HEALTH NEW SMYRNA BEACH			23	100%	23
FIRST CHOICE URGENT CARE			23	100%	23
SIGNATURE HEALTHCARE AT THE COURTYARD		21	2	9%	23
LEE MEMORIAL HEALTH PARK LAB			23	100%	23
LABORATORY OF FLORIDA			23	100%	23
WASHINGTON REHABILITATION AND NURSING CENTER		23			23
MINUTECLINIC DIAGNOSTIC OF RHODE ISLAND, LLC #1544		22	1	4%	23
JACKSON HEALTH SYSTEM		1	21	95%	22
EGL GENETIC DIAGNOSTICS		1	21	95%	22
CVS PHARMACY			22	100%	22
USF		1	21	95%	22
MOBILE DIVISION LABORATORY		7	15	68%	22
TROY REGIONAL MEDICAL CENTER		14	8	36%	22
HIALEAH SHORES NURSING AND REHAB CENTER		22			22
PENNSYLVANIA DEPT OF HEALTH		19	3	14%	22
DIACARTA INC.		22			22
ST. JOSEPH'S HOSPITAL NORTH			22	100%	22
ST. CLOUD HOSPITAL		20	2	9%	22
STARKE FAMILY MEDICAL CENTER		20	2	9%	22
PLANTATION BAY REHAB FACILITY		21	1	5%	22
WUESTHOFF MEDICAL CENTER-MELBOURNE			21	100%	21
SENIOR HEALTH OF WINTER PARK DUNDEE		21			21
CLEVELAND CLINIC FOUNDATION		11	10	48%	21
RDV SPORTSPLEX PEDIATRICS		17	4	19%	21
PALM GARDEN OF VERO BEACH		21			21
EMPIRE CITY LABORATORIES INC		2	19	90%	21
MINUTECLINIC #4760		21			21
SUNQUEST		3	18	86%	21
NEW YORK STATE ELR - LOURDES HOSPITAL INC		20	1	5%	21
UF HEALTH NORTH JACKSONVILLE			21	100%	21
MAKO MEDICAL LABORATORIES		3	18	86%	21
FLORIDA DEPARTMENT OF HEALTH		14	7	33%	21
DOCTORS MEMORIAL HOSPITAL		10	11	52%	21

Data through Oct 12, 2020 verified as of Oct 13, 2020 at 09:25 AM

Data in this report are provisional and subject to change.

Reporting lab	Inconclusive	Negative	Positive	Percent positive	Total
ADVENTHEALTH CENTRE CARE - KISSIMMEE		4	16	80%	20
UNIPATH		13	7	35%	20
PECONIC BAY MEDICAL CENTER LABORATORY		16	4	20%	20
ASSOCIATED PATHOLOGISTS		16	4	20%	20
UNITED LABS		20			20
SOUTHEAST ALABAMA MEDICAL CENTER			20	100%	20
ISLAND COAST PEDIATRICS PA		19	1	5%	20
MAYO CLINIC LABS - ROCHESTER SUPERIOR DRIVE		2	18	90%	20
THE CHAPPEL GROUP RESEARCH		20			20
ADVENTIST HEALTH SYSTEM FLORIDA		20			20
SUNTREE INTERNAL MEDICINE		20			20
LABCORP - CLEARWATER		3	17	85%	20
HEALTHY MINORS, LLC.		19			19
LAKE CITY VETERANS HOSPITAL			19	100%	19
INTEGRATED REGIONAL LABORATORIES - LARGO			19	100%	19
FAST TRACK URGENT CARE CENTER - SEMINOLE			19	100%	19
CORAL GABLES HOSPITAL			19	100%	19
MOBILE PHYSICIAN SERVICE		19			19
PALO ALTO VA MEDICAL CENTER		1	18	95%	19
LAB INTERMARKET FACILITY LAB		1	18	95%	19
MED HEALTH SERVICES		18	1	5%	19
MEDCOMP SCIENCES			19	100%	19
AFC URGENT CARE ST. PETERSBURG			19	100%	19
STONE WASH CLINICAL LABORATORIES		2	16	89%	18
LABCORP INC		5	13	72%	18
MADISON CORE LABORATORIES		17	1	6%	18
CURATIVE TEXAS		14	4	22%	18
SEVEN RIVERS REGIONAL MEDICAL CENTER		5	13	72%	18
TPCA CLINICAL LABORATORIES		15	3	17%	18
XPRESS WELLNESS URGENT CARE			18	100%	18
CENTRA CARE-LBV			18	100%	18
MANDARIN PEDIATRICS		16	2	11%	18
ADVENT HEALTH SEBRING			18	100%	18
NEW YORK STATE ELR - BROOKDALE UNIVERSITY HOSPITAL		17	1	6%	18
INTERCOASTAL MEDICAL GROUP			18	100%	18
PATHGROUP			18	100%	18
REDITUS LABORATORIES			17	100%	17
NEW YORK STATE ELR - VASSAR BROTHERS MEDICAL CENTER LABORATORY		17			17
MINUTECLINIC DIAGNOSTIC OF RHODE ISLAND, LLC #212		17			17
UPMC CHAUTAUQUA AT WCA LABORATORY		17			17
ARCPOINT LABS OF SARASOTA		1	16	94%	17
FHMG-FLORIDA HOSPITAL MEDICAL GROUP		14	3	18%	17
WATSON CLINIC LLP SOUTH			17	100%	17
ADVENTHEALTH CENTRA CARE WINTER GARDEN		3	14	82%	17
PARK WEST MEDICAL CENTER		16	1	6%	17
JACKSON NORTH MEDICAL CENTER		2	15	88%	17

Data through Oct 12, 2020 verified as of Oct 13, 2020 at 09:25 AM

Data in this report are provisional and subject to change.

Reporting lab	Inconclusive	Negative	Positive	Percent positive	Total
FHMG FLORIDA HOSPITAL MEDICAL GROUP		14	3	18%	17
AMERICAN HEALTH ASSOCIATES OF TAMPA		2	15	88%	17
CSL PLASMA		13	3	19%	16
ASCENSION SACRED HEART BAY LABORATORY		13	3	19%	16
AFC URGENT CARE		2	14	88%	16
STATEN ISLAND UNIVERSITY HOSPITAL-POUCH		16			16
CENTRA CARE – APOPKA			16	100%	16
PEDIATRIC CARE CENTER- JACKSONVILLE BEACH		10	6	38%	16
MONTEFIORE NEW ROCHELLE HOSPITAL		15	1	6%	16
QUESTDIAGNOSTICS INCORPORATED		2	14	88%	16
BAYCARE OUTREACH LABORATORY SERVICES		3	13	81%	16
ASCENSION ST. VINCENT'S PRIMARY CARE			16	100%	16
CONSOLIDATED LAB SERVICES		8	8	50%	16
PARAMOUNT URGENT CARE		9	7	44%	16
NEW YORK STATE ELR - ST PETER'S BENDER LABORATORY		16			16
MINUTE CLINIC LLC #2216		15	1	6%	16
PRIMARY CARE SOUTH INC			16	100%	16
ADVENTHEALTH CENTRA CARE TEMPLE TERRACE			16	100%	16
NORTHWELL HEALTH PLAINVIEW HOSPITAL LABORATORY		14	2	13%	16
COLOR GENOMICS, INC.		15	1	6%	16
KEYS MEDICAL GROUP			16	100%	16
TAYLORVILLE FAMILY MEDICINE		10	5	33%	15
PHYSICIANS STAT			15	100%	15
URGENT CARE CLINIC OF LINCOLN		14	1	7%	15
ORLANDO HEALTH		2	13	87%	15
BAPTIST SOUTH MEDICAL CENTER		2	13	87%	15
BOZEMAN HEALTH DEACONESS HOSPITAL		12	3	20%	15
MILLENNIUM PHYSICIAN GROUP LCC			15	100%	15
COLLIER HMA PHYSICIAN MANAGEMENT LLC		13	2	13%	15
BOCA BIOLISTIC REFERENCE LAB			15	100%	15
CENTRA CARE – LAKE NONA		2	13	87%	15
ADVENTHEALTH ZEPHYRHILLS			15	100%	15
PROMEDICA LABORATORIES		13	2	13%	15
ADVENTHEALTH CENTRA CARE - KIDS LAKE MARY		14	1	7%	15
ED FRASER MEMORIAL HOSPITAL			15	100%	15
QUEST DIAGNOSTICS INCORPORATED			15	100%	15
MILTON 4707		15			15
SMILEY MEDICAL GROUP		15			15
UVMMC MICROBIOLOGY		14	1	7%	15
NEW YORK STATE ELR - LONG ISLAND JEWISH MED CTR		15			15
SOUTHERN LABORATORY			15	100%	15
BAYVIEW MEDICAL		15			15
DIATHERIX		13	2	13%	15
Q ANSWER LAB		2	13	87%	15
FAST TRACK URGENT CARE CENTER - TYRONE			15	100%	15
EVERLYWELL		9	6	40%	15
DELRAY MEDICAL CENTER LAB		1	14	93%	15

Data through Oct 12, 2020 verified as of Oct 13, 2020 at 09:25 AM

Data in this report are provisional and subject to change.

Reporting lab	Inconclusive	Negative	Positive	Percent positive	Tota
FLORIDA HEALTH CARE PLANS			15	100%	15
HEALTH CENTRAL HOSPITAL			14	100%	14
CVS PHARMACY # 10423		13	1	7%	14
NEW YORK STATE ELR - LABORATORY ALLIANCE OF CENTRAL NEW		14			14
CENTRA CARE – SAND LAKE			14	100%	14
WHITE WILSON MEDICAL CENTER CLINIC			14	100%	14
NATIONS BEST FAMILY HEALTH CARE			14	100%	14
THE CANOPY AT BERRYHILL		14			14
DAVID LAWRENCE CENTER		12	2	14%	14
LINCOLN DIAGNOSTIC LAB		14			14
DEPARTMENT OF VETERANS AFFAIRS ORLANDO MEDICAL CENTER			14	100%	14
XERA MED RESEARCH			14	100%	14
HENNEPIN COUNTY MEDICAL CENTER (HCMC)		4	10	71%	14
WESTPAC LABS		1	13	93%	14
ADVENTHEALTH CENTRA CARE ORANGE CITY		1	13	93%	14
POARCH BANC CREEK INDIANS TRIBAL HEALTH DEPARTMENT			14	100%	14
FLORIDA PEDIATRICS			14	100%	14
CVS MINUTE CLINIC			14	100%	14
NEW YORK STATE ELR - GOOD SAMARITAN HOSPITAL LABORATORY		13	1	7%	14
OKEECHOBEE HEALTHCARE FACILITY			14	100%	14
PHOSPHORUS DIAGNOSTICS		12	2	14%	14
TEN HEALTHCARE		2	11	85%	13
NEW YORK PRESBYTERIAN - ALLEN HOSPITAL		13			13
CLINICAL LABORATORY SERVICES			13	100%	13
ADVENT HEALTH LAKE WALES MEDICAL GROUP		9	4	31%	13
FLORIDA STATE HOSPITAL			13	100%	13
LONGLEAF DIAGNOSTIC LABORATORIES		2	11	85%	13
WEDGEWOOD HEALTHCARE CENTER		10	3	23%	13
NEW YORK STATE ELR - ELMHURST HOSPITAL CENTER		12	1	8%	13
ESCAMBIA COMMUNITY CLINIC		2	11	85%	13
MINUTE CLINIC INCORPORATE		12	1	8%	13
TALLAHASSEE PRIMARY CARE ASSOC, PA		12	1	8%	13
SOUTHEAST FAMILY HEALTHCARE CENTER			13	100%	13
ESCAMBIA COUNTY JAIL		11	2	15%	13
SANTA ROSA HMA PHYS MGMT		11	2	15%	13
ADVANCED URGENT CARE		11	2	15%	13
EXPRESS CARE OF BELLEVIEW		13			13
HEALTHQUEST LABORATORIES		4	9	69%	13
GRAND ST PAUL CVS		13			13
NEW YORK STATE ELR - NORTH CENTRAL BRONX HOSP		11	1	8%	12
NAPLES GREEN VILLAGE		12			12
PALM RIVER COMMUNITY HEALTH CENTER		11	1	8%	12
FLORIDA COMMUNITY HEALTH CENTER OF ST. LUCIE		1	11	92%	12
LEON CHD		12			12
NEW YORK STATE ELR - JACOBI MEDICAL CENTER		12			12
ADVENTHEALTH CENTRA CARE ORMOND BEACH			12	100%	12

Data through Oct 12, 2020 verified as of Oct 13, 2020 at 09:25 AM

Data in this report are provisional and subject to change.

Reporting lab	Inconclusive	Negative	Positive	Percent positive	Total
NEW YORK STATE ELR - JAMAICA HOSPITAL MEDICAL CENTER		12			12
APPLE DIAGNOSTICS LAB		5	7	58%	12
NEW YORK STATE ELR - SOUTHSIDE HOSPITAL NORTHWELL HEALTH LABORATORY		11	1	8%	12
NORTH FLORIDA PEDIATRICS-MARIANNA		1	11	92%	12
AMERICAN ESOTERIC LABORATORIES			12	100%	12
PALM BAY URGENT CARE			12	100%	12
CVS PHARMACY, INC DBA CVS/PHARMACY #5685		12			12
LIFE CARE CENTER OF WINTER HAVEN			12	100%	12
EAST LAKE PEDIATRICS			12	100%	12
FLORIDA DEPT OF HEALTH		4	8	67%	12
VPA PC LAB		12			12
AMERICAN FAMILY MEDICAL		10	2	17%	12
BROWARD DIALYSIS			12	100%	12
CARESPOT OF NOCATEE			12	100%	12
DYNAMIC DNA LAB		1	11	92%	12
COASTAL HEALTH AND REHAB		12			12
IREPERTOIRE_MOL_LAB		12			12
LAB CORP OF AMERICA		4	8	67%	12
SHELBY COUNTY HEALTH CARE CORPORATION		9	3	25%	12
GLEN OAKS HEALTH AND REHABILITATION CENTER			12	100%	12
TOTAL RENAL LABORATORIES INC		7	5	42%	12
UNIVERSITY HILLS HEALTH AND REHABILITATION CENTER		10	2	17%	12
BIO-REFERENCE LABORATORIES			12	100%	12
LABCORP BURLINGTON CYTO		9	3	25%	12
SOLARIS HEALTHCARE OSCEOLA		11	1	8%	12
CANTON-POTSDAM HOSPITAL LABORATORY		12			12
AYERS NURSING AND REHABILITATION CENTER		12			12
ABBOTT		2	10	83%	12
INDIAN RIVER MEDICAL CENTER		11			11
RIVER GARDEN HEBREW HOME FOR THE AGED		7	4	36%	11
ACHS		2	9	82%	11
DELAWARE CVS PHARMACY, LLC		11			11
SARNO EXTENDED HOURS			11	100%	11
NEW YORK STATE ELR - HUDSON VALLEY HOSPITAL CENTER LABORATORY		10	1	9%	11
SANFORD MOBILE LAB		9	2	18%	11
FUNGAL REFERENCE LABORATORY		11			11
CVS/PHARMACY #10373		11			11
CONEY ISLAND HOSPITAL		11			11
UNIV OF MIAMI			11	100%	11
PALM BEACH PATHOLOGY		9	2	18%	11
TREASURE COAST URGENT CARE			11	100%	11
ASURANCE SCIENTIFIC LABORATORIES		11			11
MAINSTREET FAMILY CARE		1	10	91%	11
BAYCARE LABORATORIES		1	10	91%	11
ADVENTHEALTH PEDIATRICS/LAKE MARY PEDS		10	1	9%	11
KEY PRIMARY CASE			11	100%	11
POCONO MEDICAL CENTER		11			11

Data through Oct 12, 2020 verified as of Oct 13, 2020 at 09:25 AM

Data in this report are provisional and subject to change.

Reporting lab	Inconclusive	Negative	Positive	Percent positive	Total
ST CATHERINE OF SIENA HOSPITAL		11			11
PROMEDICA LABORITORIES		10	1	9%	11
LAKE BALDWIN CBOC		9	1	10%	10
FLORIDA HOSPITAL LABS		1	9	90%	10
ONE MILO		10			10
ST ELIZABETH MEDICAL CENTER LABORATORY		9	1	10%	10
ACADIAN DIAGNOSTIC LABORATORIES		8	2	20%	10
MAINSTREET FAMILY URGENT CARE			10	100%	10
DALE MEDICAL CENTER		6	4	40%	10
UCLA HEALTHCARE CLINICAL LABS		6	4	40%	10
cvs			10	100%	10
NORTH CAROLINA DEPARTMENT OF HEALTH & HUMAN SERVICES			10	100%	10
SIMED LABORATORY		5	5	50%	10
PARKWEST MEDICAL CENTER		9	1	10%	10
WOLFSON (USE BAPTIST)			10	100%	10
LAKE MARY KIDS CENTRA CARE			10	100%	10
AURORA DIAGNOSTICS		1	9	90%	10
NULL		10			10
UMHC/SYLVESTER AT KENDALL		1	9	90%	10
NEW JERSEY DEPARTMENT OF HEALTH COMMUNICABLE DISEASE SERVICE		3	7	70%	10
CORE LABORATORY		1	9	90%	10
INTERNATIONAL MEDICAL LABORATORY		10			10
URGENT CARE WEST CLINIC		8	2	20%	10
CLEVELAND CLINIC			10	100%	10
BAY PINES VA		1	9	90%	10
CAPE REGIONAL MEDICAL CENTER		10			10
PINELLAS COUNTY HEALTH DEPARTMENT		2	8	80%	10
BROWARD HEALTH CARE			10	100%	10
PONCE THERAPY CARE CENTER		7	3	30%	10
MEDICAL LABORATORY DIAGNOSTICS			10	100%	10
ST VINCENT'S EAST LABORATORY		9	1	10%	10
UNK		8	2	20%	10
NEW YORK STATE ELR - CATHOLIC HEALTH SERVICES REGIONAL LABORATORY		8	2	20%	10
NORTH OKALOOSA PHYSICIAN GROUP		10			10
LAB CORPORATION OF AMERICA		1	8	89%	9
MHHS All Lab Subsection		9			9
MEDEMERGE		8	1	11%	9
STATE LAB		1	8	89%	9
NEW YORK STATE ELR - BROOKLYN HOSPITAL CENTER DOWNTOWN CAMPUS		9			9
BAY CARE OCCUPATIONAL CLINIC			9	100%	9
MOUNT DORA PEDIATRICS		8	1	11%	9
SPORTS DRUG TESTING LABORATORY			9	100%	9
PATHOGENIUS LABORATORIES		2	7	78%	9
CREATIVE TESTING SOLUTIONS		3	6	67%	9
COMMUNITY HEALTH CENTER		2	7	78%	9
METRO KNOXVILLE HMA		8	1	11%	9

Data through Oct 12, 2020 verified as of Oct 13, 2020 at 09:25 AM

Data in this report are provisional and subject to change.

Reporting lab	Inconclusive	Negative	Positive	Percent positive	Total
LABCORP - BRANDON		4	5	56%	9
PHYSICIANS PRIMARY CARE OF SOUTHWEST FLORIDA		9			9
ST JOSEPH HOSPITAL		8	1	11%	9
GCPM MANUAL MICROBIOLOGY		1	8	89%	9
PRATTVILLE BAPTIST HOSPITAL		8	1	11%	9
UNAVAILABLE/UNKNOWN/NO INFORMATION FOUND			9	100%	9
PRECISION GENETICS			9	100%	9
ROCKLEDGE		1	8	89%	9
NEWYORK-PRESBYTERIAN/ LAWRENCE HOSPITAL LABORATORY		9			9
ARCPOINT LABS		4	5	56%	9
BROOKWOOD BAPTIST MEDICAL CENTER		9			9
CLIFFORD CHESTER SIMS STATE VETERANS		9			9
CENTURY HEALTH AND REHABILITATION CENTER			9	100%	9
APPALACHIAN REGIONAL HEALTHCARE SYSTEM		9			9
MICHIGAN DEPARTMENT OF HEALTH AND HUMAN SERVICES			9	100%	9
LABCORP RARITAN		9			9
CLERMONT HEALTH AND REHAB			9	100%	9
FLORIDA DEPARTMENT OF HEALTH IN HILLSBOROUGH COUNTY			9	100%	9
MASSACHUSETTS GENERAL HOSPITAL		1	8	89%	9
THE COMMONWEALTH OF MASSACHUSETTS			9	100%	9
AFTER HOURS PEDIATRICS			9	100%	9
ADVENTHEALTH CENTRA CARE - HUNTERS CREEK			9	100%	9
FLORIDA HOSPITAL		2	6	75%	8
WESTMINSTER WOODS ON JULINGTON CREEK		7	1	13%	8
AIM LABORATORIES			8	100%	8
BAYONET POINT MEDICAL CENTER			8	100%	8
ARNOT OGDEN MEDICAL CENTER LABORATORY		8			8
BAPTIST OUTPATIENT			8	100%	8
LABCORP - NAPLES		1	7	88%	8
COVANCE CENTRAL LABORATORY			8	100%	8
SUNCOAST URGENT CARE			8	100%	8
EMERALD COAST PEDIATRICS			8	100%	8
NORTH BAY HOSPITAL			8	100%	8
LEHIGH VALLEY HOSPITAL		3	5	63%	8
LAKELAND REGIONAL RESPIRATORY CARE CENTER			8	100%	8
CHEMISYS LABORATORIES			8	100%	8
EXECUTIVE MEDICAL SERVICES		8			8
ST. JOSEPH HOSPITAL AND HEALTH CARE INC.			8	100%	8
LEE MEMORIAL LAB GULF COAST	2		6	75%	8
UNIVERSITY HOSPITAL - STONY BROOK EASTERN		8			8
RIVERSIDE MEDICAL GROUP		7	1	13%	8
DOCTOR'S IN HOUSE LAB			8	100%	8
HEALTHMARK REGIONAL HOSPITAL LAB		4	4	50%	8
SYLVESTER AT PLANTATION LABORATORY		7	1	13%	8
INDIGO MANOR NURSING AND REHABILITATION CENTER			8	100%	8
ADVENT HEALTH CENTRE CARE		4	4	50%	8
MICHIGAN DEPARTMENT OF COMMUNITY HEALTH		1	7	88%	8

Data through Oct 12, 2020 verified as of Oct 13, 2020 at 09:25 AM

Data in this report are provisional and subject to change.

Reporting lab	Inconclusive	Negative	Positive	Percent positive	Total
Maury Regional Hospital		5	3	38%	8
NEW YORK STATE ELR - JAMES J PETERS VA MEDICAL CENTER		6	2	25%	8
GENEUS DIAGNOSTICS			8	100%	8
NEW YORK STATE ELR - BELLEVUE HOSPITAL CENTER DEPARTMENT		8			8
LABORATORY CORPORATION OF AMER		5	3	38%	8
MINUTECLINIC DIAGNOSTIC OF ILLINOIS		7	1	13%	8
X-GENE MOLECULAR LABS		1	7	88%	8
CIAN DIAGNOSTICS			8	100%	8
Cleveland Clinic Laboratories		4	4	50%	8
MEYER PEDIATRICS		4	4	50%	8
WALGREENS #05398		7	1	13%	8
LIFE CARE CITRUS COUNTY			8	100%	8
BAYCARE MEDICAL GROUP INC			8	100%	8
LABCORP-PORT ST.LUCIE		6	1	14%	7
ORMOND BEACH CENTRA CARE			7	100%	7
DCH REGIONAL MEDICAL CENTER LABORATORY		7			7
DOCTORS URGENT CARE			7	100%	7
WALGREENS #6637		7			7
GADSDEN REGIONAL MEDICAL CENTER		7			7
NEW YORK STATE ELR - LONG ISLAND JEWISH VALLEY STREAM		7			7
NO NAME		5	2	29%	7
ALACHUA			7	100%	7
LEE COUNTY HEALTH DEPARTMENT		4	3	43%	7
DORAL URGENT CARE			7	100%	7
LAKELAND REGIONAL HEALTH			7	100%	7
LAKE NONA MEDICAL SERVICES		3	4	57%	7
FLORIDA HOSPITAL KISSIMMEE		4	3	43%	7
QUEST DIAGNOSTIC		3	4	57%	7
RICHMOND UNIVERSITY MEDICAL CENTER		6	1	14%	7
MAUREEN OROURKE-FUTEY			7	100%	7
FLORIDA HOSPITAL WINTER GARDEN		6	1	14%	7
SAMARITAN MEDICAL CENTER		7	_	_ ,,,	7
CARITHERS PEDIATRIC GROUP		5	2	29%	7
PINELLAS COUNTY JAIL			7	100%	7
HEALTH CARE LABORATORY SERVICES		1	6	86%	7
CARESPOT		1	6	86%	7
TOTAL ACCESS URGENT CARE			7	100%	7
HOLZER HEALTH CENTER			7	100%	7
FLORIDA CLINICAL LAB			7	100%	7
INTERMOUNTAIN CENTRAL LAB		1	6	86%	7
HOLY NAME MEDICAL CENTER		6	1	14%	7
GULF COAST MEDICAL GROUP		2	5	71%	7
KORGENE LAB		1	6	86%	7
COLORADO DEPARTMENT OF PUBLIC HEALTH AND ENVIRONMENT		Τ.	7	100%	7
PALMS MEDICAL GROUP		3	4	57%	7
MINUTECLINIC DIAGNOSTIC OF RHODE ISLAND, LLC #590			4	J1 /0	7
•		1	7	100%	7
ASCENSION ST. VINCENT'S SOUTHSIDE			1	100%	/

Data through Oct 12, 2020 verified as of Oct 13, 2020 at 09:25 AM

Data in this report are provisional and subject to change.

OCA RATON REGIONAL HOSPITAL LAB  INUTECLINIC DIAGNOSTIC MEDICAL GROUP			positive	Total
INVITECTINIC DIAGNOSTIC MEDICAL GROUP		7	100%	7
INTO LECTIVIO DIAGNOSTIO MILDIOAL GROUP	7			7
ioReference Laboratories, Inc	2	5	71%	7
ELICIDAD MEDICAL CENTER		7	100%	7
VS PHARMACY NO 10613	6	1	14%	7
UE	4	3	43%	7
ORTHSHORE UNIVERSITY HEALTHSYSTEM EVANSTON HOSPITAL LAB		7	100%	7
INLAY C. LABORATORY	3	4	57%	7
VALGREENS #03413	5	2	29%	7
MMON ANALYTICAL LABORATORIES	7			7
VANTE ST CLOUD	4	3	43%	7
IEW YORK STATE ELR - SUNY UPSTATE MEDICAL UNIVERSITY	7			7
RCHBOLD MEMORIAL HOSPITAL/LAB	3	4	57%	7
OLORADO DEPARTMENT OF HEALTH LABORATORY SERVICES DIVISION		7	100%	7
RUE HEALTH DIAGNOSTICS	1	6	86%	7
RYAN WHITFIELD MEMORIAL HOSPITAL	5	2	29%	7
112297090CV HOLLAND-23D2189684	7			7
ARRY UNIVERSITY STUDENT HEALTH SERVICES	6	1	14%	7
ARBOUR ISLAND PEDIATRICS	4	3	43%	7
ORE BIO LABS	5	2	29%	7
CCESS 365 URGENT CARE	6	1	14%	7
EAUMONT LABORATORY		7	100%	7
AY CARE		7	100%	7
VALGREENS #007354	5	1	17%	6
LOUNT MEMORIAL HOSPITAL	6			6
AREWELL 301 - WARWICK		6	100%	6
ONNECTDX	2	4	67%	6
AYCARE ALLIANT HOSPITAL		6	100%	6
NEIDA HEALTHCARE CENTER	6	-		6
AINT PETER'S UNIVERSITY HOSPITAL	6			6
IIDMICHIGAN MEDICAL CENTER		6	100%	6
OH-TAMPA BRANCH LABORATORY (MLK BLVD)	3	3	50%	6
DVENTHEALTH CENTRA CARE - SAND LAKE		6	100%	6
OH JACKSONVILLE CENTRAL LABORATORY	3	3	50%	6
MAINSTREET FAMILY SELECT	1	5	83%	6
AMIAMI LAB MILLENIUM	_	6	100%	6
OCKLEDGE FAMILY HEALTH		6	100%	6
HOTECH CLINICAL LABORATORIES, INC.		6	100%	6
LORIDA HEALTH CARE		6	100%	6
SCENSION ST VINCENT'S SOUTHSIDE	1	5	83%	6
MINUTECLINIC DIAGNOSTIC OF TEXAS, LLC #2580	6	5	03/0	6
MH PHYSICIAN PARTNERS - MONTICELLO	6			6
ERNANDINA BEACH REHAB AND NURSING	6			6
APTIST MEDICAL CENTER EAST			33%	
	4	2		6
ALMETTO HEALTH ALLIANCE	3	3	50%	6
AB UNKNOW IOVANT HEALTH GOHEALTH URGENT CARE-HARRISBURG	6 1	5	83%	6

Data through Oct 12, 2020 verified as of Oct 13, 2020 at 09:25 AM

Data in this report are provisional and subject to change.

Reporting lab	Inconclusive	Negative	Positive	Percent positive	Total
PEDIATRIC HEALTH CARE ALLIANCE			6	100%	6
EXCEL PEDIATRICS			6	100%	6
PHELPS HOSPITAL LABORATORY		6			6
CVS/PHARMACY #17637		6			6
BETH ISRAEL DEACONESS MEDICAL CENTER			6	100%	6
ISLAND URGENT CARE PLLC		6			6
UNIVERSITY HOSPITAL		4	2	33%	6
HARBORCHASE OF NAPLES		6			6
FLORIDA WOMAN CARE LABORATORY			6	100%	6
WALGREEN		2	4	67%	6
SHELBY BAPTIST MEDICAL CENTER		2	4	67%	6
VA COMMUNITY CLINIC			6	100%	6
WATAUGA MEDICAL CENTER		4	2	33%	6
VILLAGES REGIONAL HOSPITAL FREESTANDING		3	3	50%	6
HUNT CLUB MEDICAL		5	1	17%	6
WALGREENS #09353		6			6
ACH			6	100%	6
LAWTON CHILES HEALTH CENTER		1	5	83%	6
ECOLAB GROUP		2	4	67%	6
VIRTUA VOORHEES HOSPITAL		4	2	33%	6
WALGREENS #04834		6			6
CVS SC2297110CV CHARLSTON		6			6
CAPITAL HEALTH PLAN LABORATORIES			6	100%	6
ALACHUA COUNTY HEALTH DEPARTMENT			6	100%	6
LABCORP - DAYTONA BEACH			6	100%	6
NICHOLS INSTITUTE QUEST DIAGNOSTICS	1	2	3	50%	6
DOCTORS CLINICAL LABORATORY, INC		5	1	17%	6
LABCORP DIAGNOSTICS-MIAMI		2	4	67%	6
HELIX DIAGNOSTICS			6	100%	6
CHILDREN'S MEDICAL CENTER			6	100%	6
LABCORP NEW PORT RICHEY			6	100%	6
GLEN COVE HOSPITAL		6			6
PUBLIC HEALTH LAB		6			6
ASCENSION MEDICAL GROUP			6	100%	6
SEMINOLE PAVILION HEALTH CENTER			6	100%	6
ENIGMA DIAGNOSTIC, INC.			6	100%	6
GRACE REHABILITATION CENTER OF VERO BEACH		4	2	33%	6
BAYFRONT HEALTH PUNTA GORDA			6	100%	6
UM MILLER SCHOOL OF MEDICINE			6	100%	6
GENE STREET LABORATORIES, LLC		6			6
LABCORP - ORLANDO		2	4	67%	6
THE VILLAGES CLINICAL LAB		4	1	20%	5
COOPER HOSPITAL/UNIVERSITY MEDICAL		5			5
METROPOLITAN HOSPITAL CENTER		5			5
PROHEALTH CARE ASSOCIATES MOBILE		4	1	20%	5
MEDRITE		1	4	80%	5
BEACH HOUSE		5			5

Data through Oct 12, 2020 verified as of Oct 13, 2020 at 09:25 AM

Data in this report are provisional and subject to change.

Reporting lab	Inconclusive	Negative	Positive	Percent positive	Total
MINUTECLINIC #4029		5			5
PEDIATRICS IN BREVARD PA			5	100%	5
WALGREENS NO 09204		5			5
CHILDREN'S HOSPITAL OF PHILADELPHIA		5			5
BAYCARE OUTREACH LABORATORY HOSPITAL			5	100%	5
ROBERT WOOD JOHNSON HOSPITAL		4	1	20%	5
JFK MEDICAL CENTER NORTH LAB			5	100%	5
BIOTECH			5	100%	5
ST CHARLES HOSPITAL LABORATORY		5			5
UAB DIV OF INFECTIOUS DISEASES LAB		5			5
MARY IMOGENE BASSETT HOSPITAL COOPERSTOWN		5			5
QUEST DIAGNOSTICS- MELBOURNE			5	100%	5
NORTH FLORIDA PEDIATRICS JASPER			5	100%	5
CARENOW URGENT CARE-BRENTWOOD		3	2	40%	5
AEL KNOXVILLE			5	100%	5
SANFORD MOBILE LAB PGA TOUR		5			5
ST ANTHONY NORTH			5	100%	5
ISLAND COAST PEDIATRICS IN-HOUSE LAB		5			5
WEST PACIFIC MEDICAL LABORATORY			5	100%	5
HARMONY CLINIC		1	4	80%	5
OMNICARE PHARMACY OFTEXAS 1, LP DBA OMNICARE		5			5
VA GULF COAST VETERANS HEALTH CARE SYSTEM			5	100%	5
EMERGENCY MEDICAL CENTER			5	100%	5
LABCORP PHOENIX		3	2	40%	5
ERIC C MARSHAL MD, PC DBA MINUTECLINIC		5			5
COMMUNITY HEALTH OF SOUTH FLORIDA			5	100%	5
CENTRA CARE DR. PHILLIPS			5	100%	5
NEW YORK STATE ELR - ELLIS HOSPITAL LABORATORY		5			5
STATEN ISLAND UNIVERSITY HOSPITAL		5			5
NEW YORK STATE ELR - VA NEW YORK HARBOR HEALTHCARE SYSTEM		5			5
GRACE PEDIATRICS			5	100%	5
MANATEE PEDIATRICS			5	100%	5
NEW YORK STATE ELR - NEW YORK METHODIST HOSPITAL		5			5
MINUTECLINIC DIAGNOSTIC OF TEXAS, LLC		5			5
ADVENTHEALTH CARE CENTER WATERMAN			5	100%	5
WOODHULL MEDICAL AND MENTAL HEALTH CTR		5			5
FRANCES WARDE MEDICAL LABORATORY		2	3	60%	5
GUTHRIE MEDICAL GROUP LABORATORIES		5			5
GROWING TOGETHER PEDIATRICS LLC		5			5
ADVENTHEALTH CARROLLWOOD			5	100%	5
ADVENTHEALTH CENTRA CARE - SOUTH ORANGE		4	1	20%	5
CVS LA2297224CV NEW ORLEANS		5			5
ETHOS LABORATORIES		5			5
INTERNAL MEDICINE SPECIALISTS			5	100%	5
JERSEY SHORE MEDICAL CENTER		5			5
NEW YORK STATE ELR - SAMARITAN HOSPITAL LABORATORY		5			5
LINCOLN MEDICAL AND MENTAL HEALTH CENTER		5			5

Data through Oct 12, 2020 verified as of Oct 13, 2020 at 09:25 AM

Data in this report are provisional and subject to change.

Reporting lab	Inconclusive	Negative	Positive	Percent positive	Total
UNKNOWN LAB			5	100%	5
MONTEFIORE ST LUKE'S CORNWALL HOSPITAL		4	1	20%	5
THOMAS JEFFERSON UNIVERSITY HOSPITAL		4	1	20%	5
NEW YORK STATE ELR - ORANGE REGIONAL MEDICAL CENTER LABORATORY		5			5
DMH STEINHATCHEE FAMILY MEDICINE		3	2	40%	5
NORTHWESTERN MEMORIAL HOSPITAL			5	100%	5
DARDEN WELLNESS CENTER		5			5
DOCTOR'S IN-HOUSE LAB/COMMUNITY HEALTH CENTERS OF PINELLAS - PINELLAS P			5	100%	5
STATEN ISLAND UNIVERSITY HOSPITAL SEGUINE AVE		5			5
PRECISION LABS LLC		2	3	60%	5
MIAMI BEACH HEALTH CENTER			5	100%	5
XRL SXF REF LAB		5			5
WADSWORTH CENTER - DAVID AXELROD INSTITUTE		5			5
NORTH PINELLAS CHILDRENS MEDICAL CENTER			5	100%	5
VRL EUROFINS		3	2	40%	5
BROWARD COUNTY HEALTH DEPT.			5	100%	5
LUXOR SCIENTIFIC LLC			5	100%	5
AARK LABORATORY		5			5
CVS PHARMACY INC DBA CVS PHARMACY #10227		5			5
ST VINCENT'S CHILTON		4	1	20%	5
QUEENS HOSPITAL CENTER		5			5
PATHGROUP LABS, LLC		4	1	20%	5
CENTRAL FLORIDA HEALTH CARE INC			5	100%	5
MEDEX REGIONAL LABORATORIES LLC			5	100%	5
EPIPHANY HEALTH		2	3	60%	5
UPMC HEALTH SYSTEM		4	1	20%	5
FINLAY		1	3	75%	4
TELEVISIT MALABAR PEDIATRICS			4	100%	4
Northwell Lab			4	100%	4
WALGREENS #06861		4			4
ST. JUDES LABORATORIES		4			4
DELTONA HEALTH CARE			4	100%	4
PENN MEDICINE PRINCETON MEDICAL CENTER		4			4
EGL GENETICS DIAGNOSTICS			4	100%	4
QUEST DIAGNOSITCS INCORPORATED		1	3	75%	4
FAMILY HEALTH CENTERS OF SWF LABS		1	3	75%	4
SOUTHEASTERN LABORATORY			4	100%	4
WALGREENS #11293		4			4
PRECISION DIAGNOSTICS INC - NJ		4			4
WAKEMED		1	3	75%	4
CRESTVIEW REHABILITATION CENTER		3	1	25%	4
BIO-TECH CLINICAL LABORATORIES			4	100%	4
PENNSYLVANIA DEPARTMENT OF HEALTH BUREAU OF LABORATORIES			4	100%	4
TEXAS DEPARTMENT OF STATE HEALTH SERVICES		1	3	75%	4
			4	4000/	
WINTER PARK CARE AND REHABILITATION			4	100%	4
WINTER PARK CARE AND REHABILITATION  PARAMOUNT WALK-IN CLINIC		1	3	75%	4

Data through Oct 12, 2020 verified as of Oct 13, 2020 at 09:25 AM

Data in this report are provisional and subject to change.

Reporting lab	Inconclusive	Negative	Positive	Percent positive	Total
GENETIC TECHNOLOGICAL INNOVATIONS			4	100%	4
FISHERMEN'S HOSPITAL			4	100%	4
QUEST DIAGNOSTICS INC		4			4
THE MINIER URGENT CARE		2	2	50%	4
ISLAND COAST PEDIATRICS		4			4
MD ANDERSON			4	100%	4
CAPE COD HOSPITAL			4	100%	4
IRL MARKET LAB			4	100%	4
LABCORP-CRYSTAL RIVER		1	3	75%	4
NORTHERN WESTCHESTER HOSPITAL LABORATORY		3	1	25%	4
INFECTION CONTROL/ EMPHEALTH		3	1	25%	4
UAB		3	1	25%	4
SANFORD SOUTH UNIVERSITY		4			4
MEDICAL CENTER AT OCEAN REEF		1	3	75%	4
SOUTHEASTERN REGIONAL MEDICAL CENTER			4	100%	4
CARE FAST MURABELLA		2	2	50%	4
LIFE CARE CENTER OF JACKSONVILLE			4	100%	4
UAH STUDENT HEALTH CENTER		4			4
NEW YORK STATE ELR - INSTITUTE OF PATHOLOGY KINGS COUNTY		4			4
SOUTHWESTERN REGIONAL MEDICAL CENTER - TULSA		4			4
DAVITA LABORATORY		4			4
NEW YORK STATE ELR - GLENS FALLS HOSPITAL DEPARTMENT OF PATHOLOGY		4			4
UNIVERSITY OF CHICAGO MEDICAL CENTER LAB			4	100%	4
TUKA PEDIATRICS			4	100%	4
EXPRESS TESTING-ONE			4	100%	4
PARROTT MEDICAL CLINIC			4	100%	4
OKLAHOMA STATE UNIVERSITY DIAGNOSTIC LAB			4	100%	4
PATHLINE			4	100%	4
PENSACOLA PEDIATRICS - PACE		2	2	50%	4
THE CLINIC PREMISE HEALTH			4	100%	4
STUART REHABILITATION AND HEALTHCARE			4	100%	4
SONIC REFERENCE LABORATORY			4	100%	4
METHODIST MEDICAL CENTER		3	1	25%	4
SONORA QUEST LABORATORIES			4	100%	4
GENUS DIAGNOSTICS			4	100%	4
CELAL GUROL ERBAY, MD			4	100%	4
LIFE CARE OF PORT SAINT LUCIE		1	3	75%	4
PALMS OF SEBRING			4	100%	4
ABBOTT NORTHWESTERN HOSPITAL LAB		1	3	75%	4
NEW YORK STATE ELR - NEW YORK PRESBYTERIAN-LOWER MANHATTAN		4			4
NEW HAMPSHIRE DEPARTMENT OF HEALTH AND HUMAN SERVICES		3	1	25%	4
DOCTOR'S IN-HOUSE LAB/COMMUNITY HEALTH CENTERS OF PINELLAS - CLEARWAT	E		4	100%	4
CVS PHARMACY, INC DBA CVS/PHARMACY #10581		4			4
BLOUNTSTOWN HEALTH & REHAB CENTER			4	100%	4
BIOTEST PLASMA CENTER		4			4
CAREWELL 202			4	100%	4
ECLRS		1	3	75%	4

Data through Oct 12, 2020 verified as of Oct 13, 2020 at 09:25 AM

Data in this report are provisional and subject to change.

Reporting lab	Inconclusive	Negative	Positive	Percent positive	Total
QUEST DIAGNOSTIC INC TECHINICAL			4	100%	4
PRIMECARE OF DOTHAN-DALEVILLE CLINIC		4			4
COUNTY OF LOS ANGELES			4	100%	4
ADVANCED DIAGNOSTIC LABORATORY			4	100%	4
NAPHCARE, INC.			4	100%	4
NEW YORK STATE ELR - COLUMBIA MEMORIAL HOSPITAL LABORATORY		4			4
NEW YORK STATE ELR - MONTEFIORE MEDICAL CENTER LABORATORIES NORTH		4			4
FORT SANDERS REGIONAL LABORATORY		4			4
FLORIDA HOSPITAL ALTAMONTE		2	2	50%	4
TA LABCORP TAMPA			4	100%	4
IU HEALTH PATHOLOGY			4	100%	4
CALHOUN LIBERTY HOSPITAL			4	100%	4
MOLECULAR PATHOLOGY LABORATORY			4	100%	4
PEDIATRICS OF ALTAMONTE		4			4
NOVANT HEALTH INPATIENT CARE			4	100%	4
NORTHPORT MEDICAL CENTER LAB		4			4
AZALEA HEALTH		2	2	50%	4
BAPTIST ER TOWN CTR			4	100%	4
FHMG- FLORIDA HOSPITAL MEDICAL GROUP		4			4
CARENOW URGENT CARE - LAKE MARY			4	100%	4
DTR LABS		3	1	25%	4
NORTHERN DUTCHESS HOSPITAL LABORATORY		4			4
EISENHOWER ARMY MEDICAL CENTER			4	100%	4
RIVERVIEW REGIONAL MEDICAL CENTER		4			4
GEORGE SAFRAN MD PC		4			4
INTERMARKET FACILITY			4	100%	4
ILLINOIS DEPT OF PUBLIC HEALTH LAB - SPRINGFIELD			4	100%	4
MIAMI CANCER INSTITUTE			4	100%	4
MINUTECLINIC, LLC #08366		3	1	25%	4
YOUR FAMILY WALK-IN CLINIC			4	100%	4
ADVENTHEALTH MEDICAL GROUP INTERNAL MEDICINE AT WINTER HAVEN		1	3	75%	4
TANNER MEDICAL CENTER EAST AL		4			4
BAPTIST HEALTH			4	100%	4
W. FRANK WELLS NURSING HOME			4	100%	4
UNKNOWN - MI		2	2	50%	4
COLLIER COUNTY HEALTH DEPT.		2	2	50%	4
COVENIENT CARE MEDICAL CLINIC			4	100%	4
MADWAR		3	1	25%	4
MISSOURI DEPARTMENT OF HEALTH AND SENIOR SERVICES			4	100%	4
WALGREENS #17132		4			4
ST JOSEPH WOMENS HOSPITAL			4	100%	4
MEDLOGIC, LLC		1	3	75%	4
FAMILY AND INTERNAL MEDICINE AT AVALON PARK		3			3
TIMBER RIDGE LABORATORY			3	100%	3
SIGNATURE CARE EMERGENCY CENTER		2	1	33%	3
ADVENTHEALTH CENTRA CARE - KID'S CARE			3	100%	3
ABVERTITE/LETTI GENTAL TUB G G/TILE					_

Data through Oct 12, 2020 verified as of Oct 13, 2020 at 09:25 AM

Data in this report are provisional and subject to change.

Reporting lab	Inconclusive	Negative	Positive	Percent positive	Total
SHARP MEMORIAL HOSPITAL MICROBIOLOGY DEPT			3	100%	3
PRACTICE MANAGEMENT OF AMERICA, INC.			3	100%	3
IOWA DEPARTMENT OF PUBLIC HEALTH			3	100%	3
ALABAMA DEPARTMENT OF PUBLIC HEALTH		1	2	67%	3
MID-HUDSON VALLEY DIVISION OF WESTCHESTER MEDICAL		3			3
VIRGINIA DIVISION OF CONSOLIDATED LABORATORIES			3	100%	3
CPL LABS			3	100%	3
BAY CARE LAB SERVICES/ST. ANTHONY'S HOSPITAL			3	100%	3
OHIO STATE UNIVERSITY MEDICAL CENTER			3	100%	3
NORTH BROWARD HOSPITAL DISTRICT HEALTHCARE FOR THE HOMELESS			3	100%	3
DEACONESS HOSPITAL			3	100%	3
JACKSON SOUTH COMMUNITY HOSPITAL LAB			3	100%	3
MINUTE CLINIC, LLC DBA MINUTECLINIC #4505		3			3
MINUTECLINIC DIAGNOSTIC OF VIRGINIA, LLC #10454		3			3
SENTARA NORFOLK GENERAL HOSPITAL CENTRAL LAB			3	100%	3
MINUTECLINIC DIAGNOSTIC		2	1	33%	3
MONTEFIORE NYACK HOSPITAL AFFILIATED LABORATORY		3			3
ALL FLORIDA FAMILY & SPORTS MEDICINE		2	1	33%	3
CLERMONT ADVENTHEALTH CENTRA CARE			3	100%	3
WALGREENS #5317		3			3
FLORIDA DEPARTMENT OF HEALTH IN MIAMI DADE COUNTY		2	1	33%	3
LAKE PORT SQUARE			3	100%	3
SHORE ACRES CARE CENTER			3	100%	3
UNC HOSPITAL/MCLENDON CLINICAL LABORATORIES			3	100%	3
DEPARTMENT OF PATHOLOGY ROME MEMORIAL		3			3
MERCY HEALTH—MUSKEGON		3			3
FAMILY MEDICINE AT WATERMAN		3			3
LAHEY CLINIC MEDICAL CENTER			3	100%	3
NORTH NAPLES HOSPITAL RESPIRATORY THERAPY DEPARTMENT			3	100%	3
KEY WEST HEALTH AND REHAB			3	100%	3
NOT INDICATED		1	2	67%	3
JOE DIMAGGIO CHILDREN'S HOSPITAL		1	2	67%	3
EAST BANK HOSPITAL - UNIVERSITY OF MINNESOTA MEDICAL CENTER			3	100%	3
JACKSON CLINIC PA,THE			3	100%	3
MINUTECLINIC DIAGNOSTIC OF KANSAS, PA #8543		3			3
CAPTAIN JAMES A. LOVELL FEDERAL HEALTHCARE CENTER			3	100%	3
NEW YORK STATE ELR - FLUSHING HOSPITAL MEDICAL CENTER		2	1	33%	3
VISITING PHYSICIANS ASSOCIATIONS		3			3
MINUTECLINIC DIAGNOSTIC OF TEXAS		3			3
MAGNOLIA PEDIATRICS			3	100%	3
KETTERING HEALTH			3	100%	3
EAR NOSE AND THROAT ASSOCIATES OF MANATEE, P.A.		3			3
DYNACARE LABORATORIES			3	100%	3
MARYLAND STATE DEPT OF HEALTH	2		1	33%	3
PALMS WEST HOSPITAL			3	100%	3
MEMORIAL HEALTH CARE SYSTEMS			3	100%	3
MONTANA PUBLIC HEALTH LAB			3	100%	3

Data through Oct 12, 2020 verified as of Oct 13, 2020 at 09:25 AM

Data in this report are provisional and subject to change.

Reporting lab	Inconclusive	Negative	Positive	Percent positive	Total
MEDICAL CENTER ENTERPRISE			3	100%	3
WEST			3	100%	3
ESTATES MEDICAL CENTER		2	1	33%	3
ESOTERIX GENETIC LABORATORIES		3			3
ENGLEWOOD HOSPITAL AND MEDICAL CENTER			3	100%	3
ACCESS HEALTH CARE		2	1	33%	3
NEMOURS CHILDREN'S PRIMARY CARE			3	100%	3
MAYO		1	2	67%	3
LABCORP - PALM BEACH GARDENS			3	100%	3
NEW YORK STATE ELR - ERIE COUNTY PUBLIC HEALTH CLINICAL		3			3
KEY WEST URGENT CARE, INC		3			3
JACKSONVILLE KIDS PEDIATRICS, PLLC		3			3
FLORIDA CLINICAL LABORATORY - BIOREFERENCE LABORATORIES		2	1	33%	3
MADISON HEALTH AND REHAB			3	100%	3
MARSHALL MEDICAL CENTER SOUTH LAB		2	1	33%	3
MADISON COUNTY MEMORIAL HOSP		2	1	33%	3
NEW YORK STATE ELR - CHAMPLAIN VALLEY PHYSICIANS HOSPITAL		3			3
NEW YORK STATE ELR - CENTREX CLINICAL LABS INC		3			3
HEALTH FIRST IBM-UX			3	100%	3
ST LUKES HOSPITAL LABORATORY		2	1	33%	3
PATIENTS FIRST LAKE ELLA MEDICAL CENTER		3			3
AMERICAN FAMILY CARE- ORANGE BEACH			3	100%	3
CARROLL GARDENS URGENT CARE		3			3
QUEST ELR		2	1	33%	3
WALGREENS #06428		3			3
ILLINOIS DEPARTMENT OF PUBLIC HEALTH			3	100%	3
SCIENTIFIC LABORATORY DIVISION			3	100%	3
ATLANTIC CONSOLIDATED LABORATORY		3			3
BEEBE MEDICAL CENTER LABORATORY		3			3
THE WOLFF CENTER FOR CHILD & ADOLESCENT HEALTH			3	100%	3
BAYCARE MEDICAL GROUP			3	100%	3
DACH MAIN LAB			3	100%	3
VA OUTPATIENT			3	100%	3
PATIENT FIRST - ALLENTOWN			3	100%	3
WESLEY CHAPEL INTERNAL MEDICINE AND PEDIATRICS			3	100%	3
WALGREENS #19348		3			3
QUATRACOR PLLC		3			3
MPG JACKSONVILLE ATLANTIC BLVD		1	2	67%	3
THE CLINIC OF PEDIATRICS & GI MEDICINE, INC			3	100%	3
MIAMI BEACH COMM HLT CTR - NORTH			3	100%	3
MONTANA DEPARTMENT OF PUBLIC HEALTH & HUMAN SERVICES			3	100%	3
BOCA VIPEDIATRICS			3	100%	3
QHC UPSTATE MEDICAL PC			3	100%	3
TITUSVILLE FAMILY PRACTICE			3	100%	3
PRISMA HEALTH MIDLANDS			3	100%	3
PHYSICIANS REGIONAL CLINIC		3			3
WILLIAM A HINTON STATE LABORATORY INSTITUTE		1	2	67%	3

Data through Oct 12, 2020 verified as of Oct 13, 2020 at 09:25 AM

Data in this report are provisional and subject to change.

Reporting lab	Inconclusive	Negative	Positive	Percent positive	Total
LUMADOC HEALTH		3			3
SOFTLAB			3	100%	3
SSM HEALTH ST LOUIS MICROBIOLOGY LABORATORY		1	2	67%	3
NORTH SHORE HOSP. INFECTION CONTROL			3	100%	3
TREASURE COAST COMMUNITY HEALTH			3	100%	3
DAIRY ROAD URGENT CARE			3	100%	3
UNIVERSITY LAB			3	100%	3
CONSOLIDATED LABORATORY SERVICES			3	100%	3
BAYA POINTE NURSING AND REHABILITATION			3	100%	3
WIREGRASS CLINIC LLC		2	1	33%	3
INDIANA STATE DEPARTMENT OF HEALTH		1	2	67%	3
ALLIANCE LABS @LRMC			3	100%	3
AFC URGENT CARE - FARMINGDALE		3			3
COASTAL INTERNAL MEDICINE		3			3
GENEVA GENERAL HOSPITAL LABORATORY		3			3
THOMAS LANGLEY			3	100%	3
URGENT CARE - OCONEE		2	1	33%	3
LABCORP - LEESBURG			3	100%	3
US SPECIALTY LABS			3	100%	3
DELTON HEALTH CARE			3	100%	3
NORTHERN LIGHT LABORATORY		1	2	67%	3
VIDANT MEDICAL CENTER			3	100%	3
SIGNATURE CARE PFLUGERVILLE			3	100%	3
WALGREENS #10775		3			3
State Lab Unspecifd			3	100%	3
VIRACOR		2	1	33%	3
ATLANTIC URGENT CARE			3	100%	3
FLORIDA HOSPITAL LAKE MARY		3			3
COVENANT PEDIATRICS		1	2	67%	3
FHCP-PORT ORANGE			3	100%	3
THE TERRACE OF KISSIMMEE			3	100%	3
CONSULATE HEATH CARE AT WEST ALTAMONTE			3	100%	3
BARONESS ERLANGER HOSPITAL		3			3
THE UNIVERSITY OF VERMONT MEDICAL CENTER		3			3
UNIVERSITY OF WASHINGTON MEDICAL CENTER		_	3	100%	3
PALM BEACH COUNTY HEALTH DEPARTMENT LABORATORY			3	100%	3
SOLARIS HEALTHCARE DAYTONA		3	_		3
OMNICARE PHARMACY OF TEXAS 1		3			3
HILLVIEW LABORATORY		_	2	100%	2
UT PATH			2	100%	2
AMERICAN MEDICAL LABORATORIES			2	100%	2
INTERNAL MEDICINE ASSOCIATES-DUNELLON			2	100%	2
IN AND OUT URGENT CARE			2	100%	2
SABAL PALMS HEALTH AND REHAB			2	100%	2
CORTLAND REGIONAL MEDICAL CENTER		2	2	10070	2
		۷	2	100%	2
ADVANCED MEDICAL GROUP					

Data through Oct 12, 2020 verified as of Oct 13, 2020 at 09:25 AM

Data in this report are provisional and subject to change.

Reporting lab	Inconclusive	Negative	Positive	Percent positive	Total
RIVERVIEW MEDICAL CLINIC		2			2
LABCORP - OHIO			2	100%	2
TUSKAWILLA NURSING AND REHAB CENTER		1	1	50%	2
JRS LABORATORY			2	100%	2
QUEST DIAGNOSTICS-OCALA-SW HIGHWAY 200		2			2
ROHR HOME		2			2
HOME ACCESS HEALTH			2	100%	2
LABCORP SOUTH CHARLESTON			2	100%	2
CARE 365			2	100%	2
LABCORP - STUART		1	1	50%	2
ARNOLD PALMER HOSPITAL LABORATORY			2	100%	2
BIOHEALTH MEDICAL LAB INC			2	100%	2
SOUTHEAST GEORGIA HEALTH SYSTEM			2	100%	2
VILLA HEALTH & REHAB			2	100%	2
Cleveland Clinic Weston			2	100%	2
ADVANCED MEDICAL CARE			2	100%	2
UT SOUTHWESTERN MEDICAL CENTER			2	100%	2
CGH MEDICAL CENTER			2	100%	2
TALLAHASSEE MEMORIAL HEALTHCARE FAMILY MED RESIDENCY			2	100%	2
CARL R DARNALL ARMY MEDICAL CENTER			2	100%	2
ALVERNO CLINICAL LABORATORIES			2	100%	2
LEGACY LABORATORY SERVICES			2	100%	2
SARASOTA MEMORIAL MEDICAL URGENT CARE CENTER			2	100%	2
YORK HOSPITAL - LABORATORY			2	100%	2
VICAR'S LANDING NURSING HOME		2			2
VERMONT DEPARTMENT OF HEALTH LABORATORY		1	1	50%	2
VA HOSPITAL			2	100%	2
FLORIDA CENTER FOR DERMATOLOGY LABORATORY			2	100%	2
VALLEY BAPTIST MEDICAL CENTER: BROWNSVILLE			2	100%	2
ALLIANCE FOR MULTISPECIALTY RESEARCH		2			2
ASPEN VALLEY HOSPITAL			2	100%	2
WEST KENDALL HOSPITAL			2	100%	2
MAIMONIDES MEDICAL CENTER		2			2
SCDHEC BUREAU OF LABORATORIES			2	100%	2
MD NOW URGENT CARE CENTER INC.			2	100%	2
WALGREENS #02862		2			2
HEALTH NETWORK LABORATORIES		1	1	50%	2
BAYMEADOWS PRIMARY CARE		2			2
PIEDMONT HOSPITAL LAB			2	100%	2
CROSSROADS			2	100%	2
UNIVERSITY OF MICHIGAN		2			2
TEXAS MEDCLINIC			2	100%	2
TARRANT COUNTY PUBLIC HEALTH		1	1	50%	2
RUSH UNIVERSITY MEDICAL CENTER LABORATORY			2	100%	2
PM PEDIATRICS OF BAYSIDE, PLLC - MANHASSET		2			2
TUFTS MEDICAL CENTER			2	100%	2

Data through Oct 12, 2020 verified as of Oct 13, 2020 at 09:25 AM

Data in this report are provisional and subject to change.

Reporting lab	Inconclusive	Negative	Positive	Percent positive	Total
VETERANS OUTPATIENT CLINIC			2	100%	2
CITRUS PARK			2	100%	2
ADVENTHEALTH CENTRA CARE TITUSVILLE			2	100%	2
ADVENTHEALTH FAMILY MEDICINE AT TUSKAWILLA		2			2
PTC LABORATORIES			2	100%	2
PHYSICIANS LABORATORY SERVICES			2	100%	2
ADVENTIST HINSDALE HOSPITAL LABORATORY			2	100%	2
APOLLO SURGERY CENTER			2	100%	2
Robert Cranfield			2	100%	2
SUNCOAST BLOOD BANK			2	100%	2
ADVANCED URGENT CARE CENTER OF THE UPPER KEYS			2	100%	2
ADVANCED URGENT CARE LLC			2	100%	2
SPRINGS MEDICAL LAB		1	1	50%	2
SOLARIS HEALTHCARE LAKE BENNETT		2			2
SIGNATURE CARE MONTROSE		1	1	50%	2
ST. JOSEPH REGIONAL MEDICAL CENTER			2	100%	2
SCIENTIA DIAGNOSTICS			2	100%	2
GALEN BAYLOR EXTENSION		2			2
TAMPA		1	1	50%	2
HOUSTON HEALTH DEPARTMENT - BUREAU OF LABORATORY SERVICES			2	100%	2
SANFORD REGIONAL HOSPITAL WORTHINGTON		2			2
FAST TRACK URGENT CARE CENTER - DOWNTOWN			2	100%	2
ACL LABORATORIES INDUSTRIAL TOXICOLOGY			2	100%	2
SYLVAN NURSING			2	100%	2
CERTIVIA LABORATORIES			2	100%	2
SCHOOL OF PHARMACY AND PHARMACEUTICAL		2			2
CVS HEALTH			2	100%	2
CUMBERLAND MEDICAL CENTER INC		2			2
BFT LAB			2	100%	2
BIRMINGHAM VAMC		1	1	50%	2
CONEMAUGH MEMORIAL MEDICAL CENTER		2			2
NOVADX		2			2
LABORATORY CORPORTATION OF AMERICA		1	1	50%	2
COMPUNET CLINICAL LAB			2	100%	2
NORTH SHORE HEMATOLOGY-ONCOLOGY ASSOCIATES, PC		2			2
URGENT CARE OF THE PALM BEACHES, NORTH PALM BEACH			2	100%	2
NORTHEAST ALABAMA REGIONAL MEDICAL CENTER		1	1	50%	2
GEISINGER MEDICAL CENTER		2			2
FLORIDA MEDICAL CLINIC PA		2			2
ERIE COUNTY MEDICAL CTR CLINICAL LABS		2			2
BAYLOR ESOTERIC AND MOLECULAR LAB			2	100%	2
DEKALB MEDICAL CENTER LABORATORY			2	100%	2
ONSLOW MEMORIAL HOSPITAL LABORATORY		2			2
PRORENATA LABS			2	100%	2
CAREWELL URGENT CARE			2	100%	2
WALGREENS #07388		2			2
FLORIDA CANCER SPECIALISTS AND RESEARCH			2	100%	2

Data through Oct 12, 2020 verified as of Oct 13, 2020 at 09:25 AM

Data in this report are provisional and subject to change.

Reporting lab	Inconclusive	Negative	Positive	Percent positive	Tota
PREMIER LABORATORY SERVICES, LLC			2	100%	2
FEDERAL CORRECTIONAL INSTITUTION MARIANNA			2	100%	2
WALGREENS # 03852		2			2
WALGREEN EASTERN CO, INC		2			2
WALGREENS #02798		2			2
PERSONAL PEDIATRICS		2			2
BLISS HEALTHCARE SERVICES			2	100%	2
PEACEHEALTH CENTRAL		2			2
VIGILINT HEALTHCARE		1	1	50%	2
OKLAHOMA STATE DEPARTMENT OF HEALTH-PUBLIC HEALTH LABORATORY			2	100%	2
LABCORP - JACKSONVILLE			2	100%	2
FLORIDA MEDICAL SPECIALISTS		2			2
WYOMING COUNTY COMMUNITY HOSPITAL LABORATORY		2			2
UC CORAL GABLES			2	100%	2
GROVES CENTER			2	100%	2
ST PETERSBURG PEDIATRICS-EAST BAY			2	100%	2
UNIVERSITY OF KANSAS MEDICAL CENTER			2	100%	2
LEXINGTON MEDICAL CENTER			2	100%	2
SOUTH DAKOTA DEPARTMENT OF HEALTH		2			2
SUMNER REGIONAL MEDICAL CENTER		2			2
COASTAL MEDICAL LAB			2	100%	2
WALGREENS # 05818		2			2
UT MEMPHIS UNIVERSITY HEALTH SERVICES			2	100%	2
JACKSON LABORATORY OF GENOMIC MEDICINE		2			2
SOUTHERN OCEAN MEDICAL CENTER		2			2
ST LUKES HOSPITAL			2	100%	2
ORANGE COUNTY HEALTH DEPARTMENT		1	1	50%	2
MINUTECLINIC DIAGNOSTIC OF PENNSYLVANIA, LLD #1545		2			2
PHYSICIANS IMMEDIATE CARE AURORA			2	100%	2
SPECIALTY LABORATORIES			2	100%	2
CELERION			2	100%	2
LIFE CARE CENTER AT WELLS CROSSING		2			2
MD NOW URGENT CARE - DELRAY WEST			2	100%	2
SPARROW CENTRAL LAB			2	100%	2
CENTRA CARE WINTER HAVEN		1	1	50%	2
JOHNNIE RUTH CLARKE LAB			2	100%	2
LAB CORP PHOENIX			2	100%	2
RAINBOW PEDIATRICS			2	100%	2
RAPID CITY RUGENT CARE			2	100%	2
ADVENTHEALTH MEDICAL GROUP LAKE NONA		2			2
WHOLE CHILD PEDIATRICS			2	100%	2
BAY COUNTY JAIL ANNEX		2			2
JOHN D. ARCHBOLD MEM. HOSPITAL			2	100%	2
INTERSCIENCE DIAGNOSTIC LABORATORY		2			2
		2			2
ABSOLUTE HEALTH INTERNAL MED & PEDIATRICS					
ABSOLUTE HEALTH INTERNAL MED & PEDIATRICS BRITO MEDICAL CENTER		2	2	100%	2

Data through Oct 12, 2020 verified as of Oct 13, 2020 at 09:25 AM

Data in this report are provisional and subject to change.

Reporting lab	Inconclusive	Negative	Positive	Percent positive	Tota
WALGREENS #03136		2			2
WALGREENS #04152		2			2
ANY LAB TEST NOW			2	100%	2
WALGREENS #4705		2			2
LAKEVIEW CENTER, INC.		2			2
UK HEALTHCARE			2	100%	2
ADVENT HEALTH CENTRA CARE LAKE MARY		1	1	50%	2
SEMINOLE SPORTS AND FAMILY MEDICINE		2			2
PREMIER MEDICAL LABORATORY			2	100%	2
PIONEER CLINICAL LAB, LLC		2			2
MEMORIAL SLOAN KETTERING CANCER CENTER		1	1	50%	2
SJH			2	100%	2
PALOS COMMUNITY HOSPTAL LABORATORY			2	100%	2
NATIONAL JEWISH HEALTH			2	100%	2
COMMONWEALTH OF MASSACHUSETTS			2	100%	2
UW MEDICINE VIROLOGY LAB			2	100%	2
UNIVERSITY OF AL STUDENT HEALTH CENTER			2	100%	2
MEDRITE URGENT CARE			2	100%	2
RHEA MEDICAL CENTER		2			2
VIRGINIA DEPT OF HEALTH OFFICE OF EPIDEMIOLOGY			2	100%	2
RJ LEE GROUP		2			2
ROANE MEDICAL CENTER		1	1	50%	2
WALGREENS #04417		2			2
RAINBOW PEDIATRIC CENTER			2	100%	2
QUEST DIAGNOSTICS-OCALA-SE 3RD		2			2
MEDLABS DIAGNOSTICS		2			2
RAINY LAKE MEDICAL CENTER			2	100%	2
ORCHID COVE			2	100%	2
FIRST CARE - MIDDLESBORO			2	100%	2
TMH EC NORTHEAST LABORATORY			2	100%	2
UF HEALTH FAMILY MEDICINE-KERNAN SQUARE			2	100%	2
MARSHFIELD LABORATORIES			2	100%	2
NORTHSIDE HOSPITAL		2			2
NORTHWELL HEALTH			2	100%	2
NATIONWIDE LABORATORY SERVICES		1	1	50%	2
NOT GIVEN		1	1	50%	2
ROCKEFELLER UNIVERSITY CLINICAL GENOMICS LABORATOR		2			2
PINELLAS POINT NURSING AND REHAB			2	100%	2
NEW YORK STATE ELR - MONTEFIORE MEDICAL CENTER LABORATORIES - WEILER		1	1	50%	2
JOHNSON CITY MEDICAL CENTER		1	1	50%	2
LAKEVIEW HEALTH SYSTEMS		_	2	100%	2
PALM CITY NURSING AND REHAB CENTER			2	100%	2
PEACE RIVER MEDICAL CENTER		2	_		2
ST JOSEPHS CHILDRENS HOSPITAL OUTREACH		_	2	100%	2
NORTH DAKOTA DEPT OF HEALTH MICROBIOLOGY			2	100%	2
IN & OUT URGENT CARE METAIRIE			2	100%	2
NLC LABS			2	100%	2

Data through Oct 12, 2020 verified as of Oct 13, 2020 at 09:25 AM

Data in this report are provisional and subject to change.

Reporting lab	Inconclusive	Negative	Positive	Percent positive	Total
GEORGIA DEPARTMENT OF PUBLIC HEALTH			2	100%	2
EMORY UNIVERSITY HOSPITAL			2	100%	2
THE CANOPY AT HARPER LAKE			2	100%	2
TRINITAS REGIONAL MEDICAL CENTER		1	1	50%	2
MAILBOX DIAGNOSTICS		1	1	50%	2
LAKEWOOD RANCH ER 24/7			2	100%	2
LAKESIDE OAKS			2	100%	2
FAMILY CARE PARTNERS		1	1	50%	2
MADISON COUNTY HEALTH DEPARTMENT		2			2
MOUNT SINAI HOSPITAL LABORATORY		1	1	50%	2
BAPTIST HEALTH MEDICAL CENTER			2	100%	2
ORANGE COUNTY HEALTH DEPT			2	100%	2
LEEESBURG REGIONAL MEDICAL CENTER		1	1	50%	2
LABS PLUS LLC		2			2
OHIO DEPARTMENT OF HEALTH LABORATORY		2			2
GREENVILLE MEMORIAL HOSPITAL LAB			2	100%	2
MV MEDICAL PRACTICE DBA PRIMARY URGENT CARE		2			2
NOVANT HEALTH PRESBYTERIAN		1	1	50%	2
ALTRU DIAGNOSTICS INC			2	100%	2
TREASURE COAST MEDICAL ASSOCIATES			2	100%	2
GYN PATH SERVICES			2	100%	2
UNIVERSITY OF MARYLAND MEDICAL CENTER			2	100%	2
MUNSON MEDICAL CENTER			2	100%	2
VIRTUA MEMORIAL HOSPITAL BURLINGTON COUNTY			2	100%	2
HARTFORD HOSPITAL ANCILLARY LAB		1	1	50%	2
MEDFUSION		2			2
FLOMEDILAB			2	100%	2
MEMORIAL HERMANN CONSOLIDATED LABORATORY SERVICES			2	100%	2
MEDSTAR HARBOR HOSPITAL			2	100%	2
NEW YORK STATE ELR - MERCY MEDICAL CENTER		2			2
TRICORE REFERENCE LABORATORY		1	1	50%	2
OMNI			2	100%	2
OSWEGO HOSPITAL LABORATORY		2			2
FLORIDA CLINICAL LABORATORY INC			2	100%	2
UNIVERSITY HOSPITAL OF BROOKLYN		2			2
GENETIC ASSAYS INC			2	100%	2
FLORIDA KEYS PED & ADOLES CTR			2	100%	2
URGENT CARE NEW SMYRNA BEACH			2	100%	2
GANDY CROSSING CARE CENTER			2	100%	2
LONG ISLAND JEWISH FOREST HILLS HOSPITAL		2			2
SPRING HILL REGIONAL HOSPITAL			2	100%	2
NEBRASKA MEDICAL CENTER			2	100%	2
PRECISION DIAGNOSTIC INC		2			2
NATURE COAST REGIONAL MEDICAL CENTER			2	100%	2
PLAINVIEW URGENT CARE		2			2
NEW YORK STATE ELR - AUBURN COMMUNITY HOSPITAL		2			2
FREEDOM SQUARE HEALTH CARE CENTER			2	100%	2

Data through Oct 12, 2020 verified as of Oct 13, 2020 at 09:25 AM

Data in this report are provisional and subject to change.

Reporting lab	Inconclusive	Negative	Positive	Percent positive	Tota
SHANDS AT LAKE SHORE LAB			2	100%	2
DOTHAN PEDIATRIC CLINIC			2	100%	2
SOUTHEASTERN PEDIATRIC ASSOCIATES			2	100%	2
NEW YORK STATE DEPARTMENT OF HEALTH		1	1	50%	2
FHCP-ORANGE CITY			2	100%	2
FCHC (OB)-DARWIN SQUARE CTR.			2	100%	2
PUBLIC HEALTH LABORATORY	1		1	50%	2
MINUTECLINIC DIAGNOSTIC OF PA LLC		2			2
MEDICAL CENTER LABORATORY			2	100%	2
MAKO MEDICAL			2	100%	2
PEACEHEALTH LABORATORIES		1	1	50%	2
MED PLUS FLORENCE		2			2
STEWARD ST ELIZABETH MEDICAL CENTER			2	100%	2
PINELLAS PARK HEALTH CENTER - PINELLAS CHD			2	100%	2
MID FLORIDA CLINICAL LABORATORY		1	1	50%	2
LOWELL GENERAL HOSPITAL			2	100%	2
GREATER MOBILE URGENT CARE – SPRINGHILL			2	100%	2
INDIAN RIVER CLINICAL LABORATORY, INC.		1			1
INNOVATIVE RESEARCH OF WEST FLORIDA			1	100%	1
EMERALD COAST HOSPICE - CRESTVIEW		1			1
SV MOBILE HEALTH			1	100%	1
WISCONSIN STATE LABORATORY OF HYGIENE			1	100%	1
VA GREATER LOS ANGELES HEALTH CARE SYSTEM			1	100%	1
LYSTER ACH FT RUCKER AL		1			1
INNOVATIVE COVID-DIVERSEY			1	100%	1
INFECTION CONTROL DEPT			1	100%	1
FLORIDA HOSPITAL APOPKA			1	100%	1
UNITED MEMORIAL MEDICAL CENTER			1	100%	1
ADVANCED LABORATORY SERVICES			1	100%	1
TOTTENVILLE CIRCLE URGENT CARE		1			1
ELMHURST MEMORIAL HOSPITAL			1	100%	1
LABCORP RICHMOND			1	100%	1
DMC UNIVERSITY LABORATORIES		1			1
LABCORP-MIAMI BRANCH			1	100%	1
GRAND VIEW HOSPITAL			1	100%	1
THE HEART HOSPITAL BAYLOR PLANO			1	100%	1
EAST TENNESSEE STATE UNIVERSITY		1			1
WALGREENS #06961		1			1
TENNESSEE DOH - KNOXVILLE			1	100%	1
HEALTH ALLIANCE			1	100%	1
JACKSONVILLE STATEFL			1	100%	1
WEST COAST CLINICAL LABS INC			1	100%	1
HUNTINGTON STATION URGENT CARE		1			1
UT AUSTIN UNIVERSITY HEALTH SERVICES			1	100%	1
WEST VIRGINIA UNIVERSITY HOSPITALS			1	100%	1
TRUMAN MEDICAL CENTER - HOSPITAL HILL			1	100%	1
INTERMOUNTAIN MEDICAL CENTER			1	100%	1

Data through Oct 12, 2020 verified as of Oct 13, 2020 at 09:25 AM

Data in this report are provisional and subject to change.

Reporting lab	Inconclusive	Negative	Positive	Percent positive	Tota
Lourdes Hospital			1	100%	1
LABORATORIO MEDICO CENTRAL CONDOMINO MD			1	100%	1
UMASS MEMORIAL MEDICAL CENTER, INC		1			1
TIEHH BIOTERRORISM RESPONSE LAB			1	100%	1
DERMDX, DIV OF AURORA DIAGNOSTICS/BERNHARDT LAB		1			1
EXPRESSCARE URGENT CARE CENTER			1	100%	1
OPTUMCARE FLORIDA LLC			1	100%	1
ONPOINT URGENT CARE			1	100%	1
BARBARA O'REILLY MD PA		1			1
ORMC-ARDEN/EOI			1	100%	1
OCALA FAMILY MEDICAL CENTER		1			1
ST JOHNS EPISCOPAL HOSPITAL SOUTH SHORE		1			1
ST. VINCENT HOSPITAL			1	100%	1
NORTON HEALTHCARE			1	100%	1
VIVEX/UMTB BIOMEDICAL			1	100%	1
PLANT CITY PEDIATRICS		1			1
SCIENTIFIC LABORATORY		1			1
BEAUFORT MEMORIAL			1	100%	1
PORT ORANGE NURSING & REHAB			1	100%	1
SCIENTIFIC LABORATORY COMPANY		1			1
SILVERMAN			1	100%	1
SMITH KLINE			1	100%	1
BASCOM PALMER-MICRO LAB			1	100%	1
SHARON REGIONAL MEDICAL CENTER			1	100%	1
VILKOR SCIENTIFIC			1	100%	1
UCH LAB			1	100%	1
WALGREENS #18075		1			1
TWIN			1	100%	1
UNIVERSITY OF IOWA HOSPITALS & CLINICS			1	100%	1
AFC URGENT CARE DENVER HIGHLANDS			1	100%	1
ALTA BATES SUMMIT MEDICAL CENTER CLINICAL LAB			1	100%	1
VELOCITY CARE			1	100%	1
UW HOSPITAL AND CLINICS			1	100%	1
SUNY UPSTATE MEDICAL UNIVERSITY			1	100%	1
ADVANCED URGENT CARE OF MARATHON			1	100%	1
STANFORD HEALTH CARE ANATOMIC PATHOLOGY & CLINICAL LAB			1	100%	1
ATHENS LIMESTONE HOSPITAL		1			1
THE CHILDREN'S HOSPITAL OF PHILADELPHIA		1			1
APOLLO HEALTH & REHABILITATION			1	100%	1
ADVENT HEALTH PRIMARY CARE AT OWASA			1	100%	1
Walker BaptistMedCtr			1	100%	1
WALK IN URGENT CARE			1	100%	1
BEAUMONT HOSPITAL, GROSSE POINTE			1	100%	1
STANLY REGIONAL MEDICAL CENTER			1	100%	1
NORTH SHORE MEDICAL CENTER - SALEM HOSPITAL			1	100%	1
STUART URGENT CARE			1	100%	1
					_

Data through Oct 12, 2020 verified as of Oct 13, 2020 at 09:25 AM

Data in this report are provisional and subject to change.

Reporting lab	Inconclusive	Negative	Positive	Percent positive	Tota
CHARLOTTE CHD PORT CHARLOTTE		1			1
VA LONG BEACH HEALTHCARE			1	100%	1
OAK HAVEN REHAB AND NURSING CENTER			1	100%	1
SRMC AVALON			1	100%	1
NORTHSIDE HOSPITAL DULUTH			1	100%	1
TIMPANOGOS REGIONAL HOSPITAL			1	100%	1
UNKN			1	100%	1
MCH PHYSICIANS GROUP			1	100%	1
MEDICAL UNIVERSITY SC HOSPITAL			1	100%	1
MHS LAB		1			1
URGENT DOC - URGENT CARE CLINIC			1	100%	1
CLIFTON-FINE HOSPITAL LABORATORY		1			1
TENNOVA HEALTHCARE - CLEVELAND			1	100%	1
UPMC NORTHWEST HOSPITAL			1	100%	1
RUSSELL MEDICAL CENTER		1			1
PATHOLOGY REFERENCE LAB LLC			1	100%	1
CAREWELL 203			1	100%	1
SANFORD PGA CH BUFFALO RIDGE SPRINGS		1			1
PHYSICIANS URGENT CARE			1	100%	1
PRIMEX CLINICAL LABORATORIES INC			1	100%	1
BETTERMED URGENT CARE			1	100%	1
RCP OF MEMORIAL WEST			1	100%	1
PRECISION HEALTH RESOURCES, LLC			1	100%	1
VAIL VALLEY MEDICAL CENTER			1	100%	1
PALMA CEIA MED GROUP-SWANN		1			1
SPARTANBURG REGIONAL MEDICAL CENTER			1	100%	1
SOUTHWEST FLORIDA DIVISION LAB			1	100%	1
VALLEY MEDICAL LABORATORY			1	100%	1
PARAMOUNT URGENT CARE VILLAGES		1	_		1
PARTNERS IN PRIMARY CARE		1			1
SELF REGIONAL HEALTHCARE		_	1	100%	1
CATHEDRAL GERONTOLOGY CENTER DBA CATHEDRAL CARES			1	100%	1
MEDONE URGENT CARE			1	100%	1
MEDICAL CITY DALLAS HOSPITAL			1	100%	1
MC DIAGNOSTIC OF CONNECTICUT PC #459		1	_	200%	1
MEDSTAR HEALTH URGENT CARE			1	100%	1
NEW YORK CITY DEPARTMENT OF HEALTH			1	100%	1
MORTON PLANT			1	100%	1
MINUTECLINIC, LLC #03268		1	-	100%	1
PALM BEACH CDH - DELRAY BEACH		_	1	100%	1
OXY-GENLAB			1	100%	1
ORCHID TERRACE		1		100%	
PARKLAND HEALTH & HOSPITAL		Т	1	100%	1
			1		
MARION COUNTY HEALTH DEPARTMENT		1	T	100%	1
LAKE MARY HEALTH AND REHABILITATION CENTER  LAKE LURE HEALTH CENTER		1	1	100%	1
			1	100%	- 1

Data through Oct 12, 2020 verified as of Oct 13, 2020 at 09:25 AM

Data in this report are provisional and subject to change.

Reporting lab	Inconclusive	Negative	Positive	Percent positive	Tota
MERCY HEALTH LAB			1	100%	1
MARIANNA HEALTH AND REHAB		1			1
MACCLENNY NURSING AND REHAB			1	100%	1
MERCY MEDICAL CENTER			1	100%	1
NDX-CORE LAB			1	100%	1
MISSION HOSPITAL			1	100%	1
MERITER LABORATORIES			1	100%	1
OCEAN VIEW NURSING AND REHAB CENTER			1	100%	1
NORTH RIVER FAMILY HEALTH CENTER			1	100%	1
NORTH CAROLINA STATE LABORATORY OF PUBLIC HEALTH, SPECTRUM LAB NETWORK			1	100%	1
LABCORP - ORANGE PARK			1	100%	1
LRGHEALTHCARE		1			1
LAWRENCE GENERAL HOSPITAL			1	100%	1
LARGO MEDICAL CENTER INDIAN ROCKS			1	100%	1
BAYSHORE LABORATORY			1	100%	1
BAPTIST PEDIATRICS		1			1
INNOVATIVE HEALTH DIAGNOSTIC OF CALIFORNIA			1	100%	1
BORINQUEN HEALTH CENTER			1	100%	1
CBC LAB			1	100%	1
CAROLINAS HEALTHCARE SYSTEM LAB			1	100%	1
BORLAND GROOVER			1	100%	1
GULFVIEW MEDICAL INSTITUTE		1			1
GSM OCED Subsection			1	100%	1
GENESIS MICROBIOLOGY LAB		1			1
GWINNETT MEDICAL CENTER			1	100%	1
IDAHO HEALTH DEPARTMENT			1	100%	1
HOLYOKE MEDICAL CENTER			1	100%	1
HANCOCK REGIONAL HOSPITAL		1			1
CEDARS-SINAI MEDICAL CENTER			1	100%	1
MOSAIC MEDICAL CENTER MARYVILLE			1	100%	1
MINUTECLINIC DIAGNOSTICS MEDICAL GROUP		1			1
MINUTE CLINIC DIAGNOSTIC OF VIRGINIA		1			1
NAVAL MEDICAL CENTER			1	100%	1
OHIO CVS STORES, LLC DBA		1			1
NORTH FLORIDA CHILD DEVELOPMENT, INC			1	100%	1
NEW YORK STATE ELR - ST BARNABAS HOSPITAL		1			1
LIBERTY HEALTH CENTER			1	100%	1
CONSULATE HEALTH CARE		1			1
CENTRAL FLORIDA HOSPITALIST			1	100%	1
MARYLAND DEPARTMENT OF HEALTH AND MENTAL HYGIENE-LABORATORIES			1	100%	1
MICHIGAN HEALTH CLINIC LABORATORIES		1			1
MEDICAL CLINIC OF HOUSTON			1	100%	1
MEDCOMP SCIENCES, LLC			1	100%	1
NEW GEN LABS			1	100%	1
CHRISTIANA HOSPITAL		1			1
CAROMONT HEALTH			1	100%	1
CANOMONI HEALITI					

Data through Oct 12, 2020 verified as of Oct 13, 2020 at 09:25 AM

Data in this report are provisional and subject to change.

Reporting lab	Inconclusive	Negative	Positive	Percent positive	Total
CLAYMED OF NORTH FLORIDA			1	100%	1
LAKELAND MEDICAL CENTER			1	100%	1
COMPREHENSIVE CHILDCARE			1	100%	1
COBLESKILL REGIONAL HOSPITAL		1			1
APS-SUMMIT CARE PHARMACY, LLC DBA OMNICARE		1			1
ACCESSLAB		1			1
MEDICAL ASSOCIATES OF CARTER		1			1
BEAUMONT REFERENCE LABORATORY			1	100%	1
BUFFALO VAMC			1	100%	1
BRANDON REGIONAL EMERGENCY CTR			1	100%	1
BELLIN HEALTH LAB			1	100%	1
LATE HOURS URGENT CARE			1	100%	1
MONROE COUNTY HEALTH DEPARTMENT			1	100%	1
MINUTECLINIC DIAGNOSTIC OF OHIO #6192		1			1
MINNESOTA DEPARTMENT OF HEALTH LABORATORY			1	100%	1
MORTON PLANT MEASE			1	100%	1
NEW YORK UNIVERSITY MEDICAL CENTER			1	100%	1
NAVAL BRANCH MEDICAL CLINIC			1	100%	1
MOUNT SINAI HOSPITAL			1	100%	1
MARCO ISLAND HOSPITAL INC D/B/A			1	100%	1
MAGNOLIA ADULT, LLC			1	100%	1
LUMICO LIFE INSURANCE COMPANY		1			1
MAXHEALTH			1	100%	1
MIAMI BEACH URGENT CARE			1	100%	1
METRO HEALTH HOSPITAL LABORATORY		1			1
MERCY MEDICAL URGENT CARE			1	100%	1
GREENTREE MEDICAL CENTER			1	100%	1
GOLDING-GRANADO MEDICAL ASSOCIATES		1			1
FREEPORT ER DOX URGENT CARE		1			1
HARLEM HOSPITAL CENTER		1			1
HENRY FORD WEST BLOOMFIELD HOSPITAL			1	100%	1
HEARTLAND REGIONAL MEDICAL CENTER		1			1
HEALGEN SCIENTIFIC			1	100%	1
DESERT HOSPITAL/CPHU CLINICAL LABORATORY			1	100%	1
CVS/PHARMACY # 07762		1			1
CVS PHARMACY, INC DBA CVS/PHARMACY #00988		1			1
DSI LABORATORIES-NAPLES-7TH			1	100%	1
FLORIDA EPIDEMIOLOGY PROGRAM			1	100%	1
EXCEPTIONAL EMERGENCY CENTER			1	100%	1
EDGAR PRICE FAMILY & CHILDREN HEALTHCARE CENTER			1	100%	1
HIGHLANDS CLINICAL LABORATORY			1	100%	1
KINGS BAY PEDIATRICS LLC			1	100%	1
KEY WEST BRANCH MEDICAL CLINIC			1	100%	1
KETTERING MEDICAL CENTER			1	100%	1
LABCORP - FT LAUDERDALE		1	_		1
Masonic Medical Research Institute		_	1	100%	1
			_		

Data through Oct 12, 2020 verified as of Oct 13, 2020 at 09:25 AM

Data in this report are provisional and subject to change.

Reporting lab	Inconclusive	Negative	Positive	Percent positive	Tota
LABCORP - LADY LAKE			1	100%	1
JOHN D. ARCHBOLD MEMORIAL HOSPITAL			1	100%	1
JERICHO URGENT CARE		1			1
INTERNAL MEDICINE GROUP OF CENTRAL FLORIDA			1	100%	1
KANSAS DEPARTMENT OF HEALTH			1	100%	1
KENTUCKY CABINET FOR HEALTH AND FAMILY SERVICES			1	100%	1
JEFFERSON COUNTY HEALTH DEPARTMENT-MONTICELLO		1			1
LABONE		1			1
ALLIANCE LABORATORY SERVICES			1	100%	1
AFFILIATED LABORATORIES INC			1	100%	1
CITYMD		1			1
AUGUSTA HEALTH CLINICAL LABORATORY			1	100%	1
BOROPARK URGENT CARE		1			1
BIOMAT ORLANDO		1			1
BARDMOOR LABORATORY			1	100%	1
BOULDER COMMUNITY HOSPITAL			1	100%	1
BLUFFTON HEALTH CENTER			1	100%	1
BLOOD SYSTEMS LABORATORIES			1	100%	1
CAH ACQUISITION COMPANY 11 LLC			1	100%	1
CITIZENS BAPTIST MEDICAL CENTERS LAB		1			1
CHIEFLAND MEDICAL CENTER			1	100%	1
CATHOLIC HEALTH SYSTEM DEPT LABORATORY		1			1
BOSTON MEDICAL CENTER			1	100%	1
BAPTIST OUTPATIENT SERVICES			1	100%	1
BAPTIST MEMORIAL HEALTH CARE		1			1
BAPTIST HEALTH LEXINGTON			1	100%	1
BAYONET POINT HOSPITAL LAB			1	100%	1
CENTRAL DUPAGE HOSPITAL			1	100%	1
BRISTOL REGINAL MEDICAL CENTER			1	100%	1
BIODORON LABORATORIES			1	100%	1
CAREMED INTERNAL MEDICINE			1	100%	1
BROOKSVILLE REGIONAL HOSPITAL			1	100%	1
BRANDON OUTREACH CLINIC			1	100%	1
CHILDRENS MEDICAL CENTER			1	100%	1
ALABAMA REFERENCE LAB			1	100%	1
AHEC CLINIC		1			1
ADVANCED MEDICAL LABORATORIES (AML)			1	100%	1
BAYLOR GENETICS		1			1
AVERA ST. MARY'S HOSPITAL			1	100%	1
AUSTIN REGIONAL CLINIC MICROBIOLOGY LAB			1	100%	1
BEAUMONT HOSPITAL			1	100%	1
BUENA VIDA ESTATES			1	100%	1
BMC/NASSAU			1	100%	1
BIOMERIEUX			1	100%	1
ALPHA CLINICAL LABORATORY CORP.			1	100%	1
ALBIBI			1	100%	1
			_		_

Data through Oct 12, 2020 verified as of Oct 13, 2020 at 09:25 AM

Data in this report are provisional and subject to change.

ABIZDINA STATE LABORATORY	Reporting lab	Inconclusive	Negative	Positive	Percent positive	Total
ARAMASS EPERITMENT OF HEATH  ARABICANS ASTAL EABORATORY  ALBIEDRA STATE LABORATORY  ALBIEDRA STATE LAB	ALTAMONTE PEDIATRIC ASSOC			1	100%	1
ARAMASS EPERITMENT OF HEATH  ARABICANS ASTAL EABORATORY  ALBIEDRA STATE LABORATORY  ALBIEDRA STATE LAB	ASPIRUS RIVERVIEW HOSPITAL & CLINICS INC		1			1
CALIFORNIA PUBLIC HEALTH LABORATORY         1         100%         1           AWANTE INVERNESS         1         100%         1           ALSTIN PUBLIC HEALTH         1         100%         1           ALDOR COMMINION HOSDITAL LABORATORY         1         100%         1           BAYCARE OLIFEACH LAB         1         100%         1           GCHERRATOR         1         100%         1           GCHERRATOR HADDE CITY         1         100%         1           GELEBRATION HOSPITAL         1         100%         1           CHELBRATORIO HADDE CITY         1         100%         1           CHELBRATORIO HADE CENTER         1         100%         1           CHELBRATORIO HADE CENTER         1         100%         1           CONCES	ARKANSAS DEPARTMENT OF HEALTH			1	100%	1
AVANTE INVERNESS	ARIZONA STATE LABORATORY			1	100%	1
AUSTIN PUBLIC HEALTH AUBUM Community Despital Laboratory BANCARE OUTFEACH LAB BANCARE OUTFEACH LAB BL DIARNOSTICS LLC BE DIARNOSTICS LLC BANTOR COLLEGE OF MEDICINE BAYFRONT HEALTH DADE CITY CPCHI - FROSTPROOF BAYBRACE REGIONAL MEDICAL CENTER CALBERT BAYBRACE REGIONAL MEDICAL CENTER CALBERT BAYBRACE REGIONAL MEDICAL CENTER COMMAY MEDICAL CENTER CONTRAL I GROBE PEDIATRICS CORRES UNGENT CARE CRESTWOOD MEDICAL CENTER CRESTWOO	CALIFORNIA PUBLIC HEALTH LABORATORY			1	100%	1
Aubum Community Mospital Laboratory  BAYCARC OUTREACH LAB  BLO LASM STEEL LC  BE LO LASM STEEL LC  BE LO LASM STEEL LC  BE LO LASM STEEL LC  BAYLOR COLLEGE OF MEDICINE  CELEBRATION HOSPITAL  CELEBRATION HOSPITAL  CANDLER HOSPITAL LABORATORY  CANDLER HOSPITAL  CANDLER HOSPITAL  CANDLER HOSPITAL  CANDLER HOSPITAL LABORATORY  CANDLER HOSPITAL  CANDLER H	AVANTE INVERNESS			1	100%	1
BAYCARE OUTREACH LAB	AUSTIN PUBLIC HEALTH			1	100%	1
B DIAGNOSTICS LLC BAYLOR COLLEGE OF MEDICINE BAYFRORT HEALTH DADE CITY  CFCH - FROSTPROOF  CFCH - FROSTPROOF	Auburn Community Hospital Laboratory			1	100%	1
BAVIDRO COLLEGE OF MEDICINE         1         100%         1           BAYRRONT HEALTH DADE CITY         1         100%         1           CECHCH - FROSTPROOF         1         100%         1           CELEBRATION HOSPITAL         1         100%         1           CANDLER ROSPITAL         1         100%         1           AFC PATRIOT URGENT CARE         1         100%         1           AFC PATRIOT URGENT CARE         1         100%         1           ACCESS HEALTH CARE PHYSICIANS         1         100%         1           CONWAY MEDICAL CENTER         1         100%         1           CONWAY MEDICAL CENTER         1         100%         1           COENTRAL FLORIDA PEDIATRIOS         1         100%         1           DOCS URGENT CARE         1         100%         1           DEACONIESS URGENT CARE         1         100%         1           CHESTWOOD MEDICAL CENTER         1         100%         1           EH FARGO HOSPITAL LABORATORY         1         100%         1           EF ERSTWOOD MEDICAL CENTER         1         100%         1           ERDOX         1         1         100%         1	BAYCARE OUTREACH LAB			1	100%	1
BAYFRONT HEALTH DADE CITY         1         100%         1           CPCH - FROSTPROOF         1         100%         1           CALEBBATION HOSPITAL         1         100%         1           CHESPABUR REGIONAL MEDICAL CENTER         1         100%         1           ACC PATRIOT URGENT CARE         1         100%         1           ACCESS HEALTH CARE PHYSICIANS         1         100%         1           CONTRAL REORIDA PEDIATRICS         1         100%         1           CONTRAL REORIDA PEDIATRICS         1         100%         1           DECS URGENT CARE         1         100%         1           DECS URGENT CARE CENTER         1         100%         1           CRESTWOOD MEDICAL CENTER         1         100%         1           CRESTWOOD MEDICAL CENTER         1         100%         1           ERFANCIO DISCHALITE LABORATORY         1         100%         1           ERFOLIZA LEURGENT CARE OF NJ         1         100%         1           ERFOLIZA LEURGENT CARE OF NJ         1         100%         1           LEDCOP LA LORGEN SARSOTA         1         1         100%         1           LEDCOP LA LORGEN SARSOTA         1	BL DIAGNOSTICS LLC			1	100%	1
CPCH - FROSTPROOF         1         100%         1           CELEBRATION HOSPITAL         1         100%         1           CANDLER HOSPITAL         1         100%         1           CHESAPEAKE REGIONAL MEDICAL CENTER         1         100%         1           AFC PATRIOT URGENT CARE         1         100%         1           AFC CESS HEALTH CARE PHYSICIANS         1         100%         1           CONIVAY MEDICAL CENTER         1         100%         1           CENTRAL ELORIDA PEDIATRICS         1         100%         1           DECONUSS URGENT CARE CENTER         1         100%         1           CERTRAC HOSPITAL LABORATORY         1         100%         1           CERTRAC HOSPITAL LABORATORY         1         100%         1           ERROW SANGANTA         1         100%         1           ERROW SANGANTA         1         100%         1           ERROW SANGANTA         1         1         1           ERROW SANGANTA         1         1         1           ELBOORP - SARRASTA         1         1         1           JEFFERSON WASHINGTON TOWNSHIP HOSPITAL         1         1         1           GENO	BAYLOR COLLEGE OF MEDICINE			1	100%	1
CELEBRATION HOSPITAL         1         100%         1           CANDLER HOSPITAL         1         100%         1           CHESAPEARE REGIONAL MEDICAL CENTER         1         100%         1           AFC PATRICT URGENT CARE         1         100%         1           ACCESS HEALTH CARE PHYSICIANS         1         100%         1           CONWAY MEDICAL CENTER         1         100%         1           CONTRAL FLORIDA PEDIATRICS         1         100%         1           DECONITALE TORIDA PEDIATRICS         1         100%         1           DECONITAL FLORIDA PEDIATRICS         1         100%         1           DECONITAL TARRET         1         100%         1           DECONITAL SECRETER         1         100%         1           DEACONESS URGENT CARE CENTER         1         100%         1           EL FARGO HOSPITAL LABORATORY         1         100%         1           EL FARGO HOSPITAL LABORATORY         1         100%         1           LABORDA SARASOTA         1         1         1         1           LABORDA SARASOTA         1         1         1         1           LEFERSON WASHINGTON TOWNSHIP HOSPITAL         1	BAYFRONT HEALTH DADE CITY			1	100%	1
CANDLER HOSPITAL         1         100%         1           CHESAPEAKE REGIONAL MEDICAL CENTER         1         100%         1           AFC PATRIOT LORGENT CARE         1         100%         1           ACCESS HEALTH CARE PHYSICIANS         1         100%         1           CENTRAL FLORIDA PEDIATRICS         1         100%         1           CENTRAL FLORIDA PEDIATRICS         1         100%         1           DECO SURGENT CARE         1         100%         1           DECO SURGENT CARE         1         100%         1           CRESTWOOD MEDICAL CENTER         1         100%         1           CRESTWOOD MEDICAL CENTER         1         100%         1           EH FARGO HOSPITAL LABORATORY         1         100%         1           EFIGINIEW SOUTHDALE         1         100%         1           EROX         1         100%         1           EFIGURY SOUTHDALE         1         100%         1           EFIGURY SOUTHDALE<	CFCH - FROSTPROOF			1	100%	1
CHESAPEAKE REGIONAL MEDICAL CENTER         1         100%         1           AFC PATRIOT URGENT CARE         1         100%         1           AFC CESS HEALTH CARE PHYSICIANS         1         100%         1           CONMAY MEDICAL CENTER         1         100%         1           CENTRAL FLORIDA PEDIATRICS         1         100%         1           DICS URGENT CARE         1         100%         1           DEACONESS URGENT CARE CENTER         1         100%         1           CRESTWOOD MEDICAL CENTER         1         100%         1           ENEAGO HOSPITAL LABORATORY         1         100%         1           ENERGY GURDER         1         100%         1           ENERGY LABORATORY         1         100%         1           ENERGY SARSOTA         1         100%         1           ESCEL LABORATORY         1         100%         1           ESCEPSEA WASHINGT	CELEBRATION HOSPITAL			1	100%	1
ACC EST HEALTH CARE PHYSICIANS  CONWAY MEDICAL CENTER  CONWAY MEDICA	CANDLER HOSPITAL			1	100%	1
ACC EST HEALTH CARE PHYSICIANS  CONWAY MEDICAL CENTER  CONWAY MEDICA	CHESAPEAKE REGIONAL MEDICAL CENTER			1	100%	1
CONWAY MEDICAL CENTER         1         100%         1           CENTRAL FLORIDA PEDIATRICS         1         100%         1           DOCS LURGENT CARE         1         100%         1           DEACONESS LURGENT CARE CENTER         1         100%         1           CRESTWOOD MEDICAL CENTER         1         100%         1           EH FARGO HOSPITAL LABORATORY         1         100%         1           FARRIVEW SOUTHDALE         1         100%         1           EXCEL LURGENT CARE OF NJ         1         100%         1           ERDOX         1         1         10         1           EABCORP - SARASOTA         1         1         1         1           LEGENEX INC         1         1         10         1           LEGENEX INC         1         1         10         1           CUEUNTIA NGS, LLC         1         100%         1           CUEUNTIA NGS, LLC         1         100%         1           LAFAYETTE NURSING AND REHAB         1         100%         1           EVERESS LAB LIVINGSTON LEGENTARE         1         100%         1           ELINGYSILLE CIRCLE URGENT CARE         1         100%	AFC PATRIOT URGENT CARE			1	100%	
CENTRAL FLORIDA PEDIATRICS       1       10%       1         DOSC URGENT CARE       1       10%       1         DEAGONESS URGENT CARE CENTER       1       10%       1         CRESTWOOD MEDICAL CENTER       1       10%       1         EH FARGO HOSPITAL LABORATORY       1       10%       1         FAIRVIEW SOUTHDALE       1       10%       1         EXCEL URGENT CARE OF NJ       1       10%       1         ERDOX       1       10%       1         LABCORP - SARASOTA       1       1       1         JEFFERSON WASHINGTON TOWNSHIP HOSPITAL       1       10%       1         GUENEX INC       1       10%       1         LABCORP - SARASOTA       1       10%       1         GUENEX INC       1       10%       1         COLORIS RUBON WASHINGTON TOWNSHIP HOSPITAL       1       10%       1         COPER CLINIC       1       10%       1         COPER CLINIC       1       10%       1         ELITE SURSING AND REHAB       1       10%       1         FLORIDA COMMUNITY HEALTH CENTERS, INC.       1       10%       1         ELITE SURSING ALIVERSON CONTEXT CARE	ACCESS HEALTH CARE PHYSICIANS			1	100%	1
DOGS URGENT CARE         1         10%         1           DEAGONESS URGENT CARE CENTER         1         10%         1           CRESTWOOD MEDICAL CENTER         1         10%         1           EH FARGO HOSPITAL LABORATORY         1         10%         1           FARRYIEW SOUTHDALE         1         10%         1           EXCEL URGENT CARE OF NJ         1         10%         1           ENDOX         1         10%         1           EARDOX         1         10%         1           EARDOX         1         1         1         1           EARDOX         1         1         1         1         1         1         1         1         1	CONWAY MEDICAL CENTER			1	100%	1
DEACONESS URGENT CARE CENTER         1         10%         1           CRESTWOOD MEDICAL CENTER         1         10%         1           EH FARGO HOSPITAL LABORATORY         1         10%         1           FAIRVIEW SOUTHDALE         1         10%         1           EXCEL URGENT CARE OF NJ         1         10%         1           ERDOX         1         10%         1           LABCORP - SARASOTA         1         1         1           JEFFERSON WASHINGTON TOWNSHIP HOSPITAL         1         1         1           IGENEX INC         1         10%         1           LOUGHTHA MOS, LLC         1         10%         1           COUENTIA MOS, LLC         1         10%         1           COPER CLINIC         1         10%         1           LAFAYETTE NURSING AND REHAB         1         10%         1           FLORIDA COMMUNITY HEALTH CENTERS, INC.         1         10%         1           EXPRESS LAB LIVINGSTON         1         10%         1           ELTINGVILLE CIRCLE URGENT CARE         1         10%         1           GOLOTORS HOSPITAL OF LAREDO         1         10%         1           FITALIFIE MED	CENTRAL FLORIDA PEDIATRICS			1	100%	1
CRESTWOOD MEDICAL CENTER       1       10%       1         EH FARGO HOSPITAL LABORATORY       1       10%       1         FAIRYEW SOUTHDALE       1       10%       1         EXCEL URGENT CARE OF NJ       1       10%       1         ERDOX       1       1       1         LABCORP - SARASOTA       1       1       1         JEFFERSON WASHINGTON TOWNSHIP HOSPITAL       1       1       1         IGENEX INC       1       10%       1         CQUENTIA NGS, LLC       1       10%       1         CODER CLINIC       1       10%       1         LAFAYETE NURSING AND REHAB       1       10%       1         ELORIDA COMMUNITY HEALTH CENTERS, INC.       1       10%       1         ELVINOSTON       1       10%       1         DOCTORS HOSPITAL OF LAREDO       1       10%       1         ELTINGVILLE CIRCLE URGENT CARE       1       10%       1         GALWAS HEALTHCARE, INC       1       10%       1         GALVES HOSPITAL OF LAREDO       1       1       10%       1         FIGURIA MEDICAL CENTER       1       10%       1         GALVES HOSPITAL LEGAL CENTER<	DOCS URGENT CARE			1	100%	1
EH FARGO HOSPITAL LABORATORY         1         10%         1           FAIRVIEW SOUTHDALE         1         10%         1           EXCEL URGENT CARE OF NI         1         10%         1           ERDOX         1         1         1           LABCORP - SARASOTA         1         2         1           LABCORP - SARASOTA         1         1         1           ISPERSON WASHINGTON TOWNSHIP HOSPITAL         1         10%         1           CQUENTIA NGS, LLC         1         10%         1           CALPACHATING	DEACONESS URGENT CARE CENTER			1	100%	1
FAIRVIEW SOUTHDALE       1       10%       1         EXCEL URGENT CARE OF NJ       1       10%       1         ERDOX       1	CRESTWOOD MEDICAL CENTER		1			1
EXCEL URGENT CARE OF NJ  ERDOX  1 100%  1 1 100%  1 1 100%  1 1 100%  1 1 1 100%  1 1 1 1 1 1 1 1 1 1 1 1 1 1 1 1 1 1 1	EH FARGO HOSPITAL LABORATORY			1	100%	1
ERDOX       1 <td>FAIRVIEW SOUTHDALE</td> <td></td> <td></td> <td>1</td> <td>100%</td> <td>1</td>	FAIRVIEW SOUTHDALE			1	100%	1
ERDOX       1 <td>EXCEL URGENT CARE OF NJ</td> <td></td> <td></td> <td>1</td> <td>100%</td> <td>1</td>	EXCEL URGENT CARE OF NJ			1	100%	1
JEFFERSON WASHINGTON TOWNSHIP HOSPITAL         1	ERDOX		1			
JEFFERSON WASHINGTON TOWNSHIP HOSPITAL       1	LABCORP - SARASOTA		1			1
LabCorp L#09258090 M#09258105       1 100%       1         CQUENTIA NGS, LLC       1 100%       1         COOPER CLINIC       1 100%       1         LAFAYETTE NURSING AND REHAB       1 100%       1         FLORIDA COMMUNITY HEALTH CENTERS, INC.       1 100%       1         EXPRESS LAB LIVINGSTON       1 100%       1         ELTINGVILLE CIRCLE URGENT CARE       1 100%       1         DOCTORS HOSPITAL OF LAREDO       1 100%       1         FIT4LIFE MEDICAL CENTER       1 100%       1         GAMMA HEALTHCARE, INC       1 100%       1         GALVESTON COUNTY HEALTH DISTRICT       1 100%       1         FLORIDA MEDICAL CLINIC - MULTI SPECIALTY CAMPUS       1 100%       1         DALLAS MEDICAL CENTER       1 100%       1         HERNANDO COUNTY HEALTH DEPT       1 100%       1         GLOBAL CENTRA LABS AT PPD       1 100%       1         DALYONA BEACH CENTRA CARE       1 100%       1	JEFFERSON WASHINGTON TOWNSHIP HOSPITAL		1			
LabCorp L#09258090 M#09258105       1 100%       1         CQUENTIA NGS, LLC       1 100%       1         COOPER CLINIC       1 100%       1         LAFAYETTE NURSING AND REHAB       1 100%       1         FLORIDA COMMUNITY HEALTH CENTERS, INC.       1 100%       1         EXPRESS LAB LIVINGSTON       1 100%       1         ELTINGVILLE CIRCLE URGENT CARE       1 100%       1         DOCTORS HOSPITAL OF LAREDO       1 100%       1         FIT4LIFE MEDICAL CENTER       1 100%       1         GAMMA HEALTHCARE, INC       1 100%       1         GALVESTON COUNTY HEALTH DISTRICT       1 100%       1         FLORIDA MEDICAL CLINIC - MULTI SPECIALTY CAMPUS       1 100%       1         DALLAS MEDICAL CENTER       1 100%       1         HERNANDO COUNTY HEALTH DEPT       1 100%       1         GLOBAL CENTRA LABS AT PPD       1 100%       1         DALYONA BEACH CENTRA CARE       1 100%       1	IGENEX INC		1			1
COOPER CLINIC       1       100%       1         LAFAYETTE NURSING AND REHAB       1       100%       1         FLORIDA COMMUNITY HEALTH CENTERS, INC.       1       100%       1         EXPRESS LAB LIVINGSTON       1       100%       1         ELTINGVILLE CIRCLE URGENT CARE       1       100%       1         DOCTORS HOSPITAL OF LAREDO       1       100%       1         FIT4LIFE MEDICAL CENTER       1       100%       1         GAMMA HEALTHCARE, INC       1       100%       1         GALVESTON COUNTY HEALTH DISTRICT       1       100%       1         FLORIDA MEDICAL CLINIC - MULTI SPECIALTY CAMPUS       1       100%       1         DALLAS MEDICAL CENTER       1       100%       1         HERNANDO COUNTY HEALTH DEPT       1       100%       1         GLOBAL CENTRAL LABS AT PPD       1       100%       1         DAYLONA BEACH CENTRA CARE       1       100%       1	LabCorp L#09258090 M#09258105			1	100%	
COOPER CLINIC       1       100%       1         LAFAYETTE NURSING AND REHAB       1       100%       1         FLORIDA COMMUNITY HEALTH CENTERS, INC.       1       100%       1         EXPRESS LAB LIVINGSTON       1       100%       1         ELTINGVILLE CIRCLE URGENT CARE       1       100%       1         DOCTORS HOSPITAL OF LAREDO       1       100%       1         FIT4LIFE MEDICAL CENTER       1       100%       1         GAMMA HEALTHCARE, INC       1       100%       1         GALVESTON COUNTY HEALTH DISTRICT       1       100%       1         FLORIDA MEDICAL CLINIC - MULTI SPECIALTY CAMPUS       1       100%       1         DALLAS MEDICAL CENTER       1       100%       1         HERNANDO COUNTY HEALTH DEPT       1       100%       1         GLOBAL CENTRAL LABS AT PPD       1       100%       1         DAYLONA BEACH CENTRA CARE       1       100%       1	CQUENTIA NGS, LLC			1	100%	1
FLORIDA COMMUNITY HEALTH CENTERS, INC. 1 100% 1 1 EXPRESS LAB LIVINGSTON 1 100% 1 1 1 1	COOPER CLINIC			1	100%	
FLORIDA COMMUNITY HEALTH CENTERS, INC. 1 100% 1 1 EXPRESS LAB LIVINGSTON 1 100% 1 1 1 1	LAFAYETTE NURSING AND REHAB			1	100%	1
ELTINGVILLE CIRCLE URGENT CARE  DOCTORS HOSPITAL OF LAREDO  1 100% 1 FIT4LIFE MEDICAL CENTER  1 100% 1 GAMMA HEALTHCARE, INC 1 100% 1 FLORIDA MEDICAL CLINIC - MULTI SPECIALTY CAMPUS  DALLAS MEDICAL CENTER  1 100% 1 HERNANDO COUNTY HEALTH DEPT GLOBAL CENTRAL LABS AT PPD  DAYTONA BEACH CENTRA CARE  1 100% 1 1 100% 1 1 100% 1 1 100% 1	FLORIDA COMMUNITY HEALTH CENTERS, INC.			1	100%	
DOCTORS HOSPITAL OF LAREDO  FIT4LIFE MEDICAL CENTER  GAMMA HEALTHCARE, INC  1 100% 1  GALVESTON COUNTY HEALTH DISTRICT  FLORIDA MEDICAL CLINIC - MULTI SPECIALTY CAMPUS  DALLAS MEDICAL CENTER  HERNANDO COUNTY HEALTH DEPT  GLOBAL CENTRAL LABS AT PPD  1 100% 1  DAYTONA BEACH CENTRA CARE  1 100% 1 1 100% 1	EXPRESS LAB LIVINGSTON			1	100%	1
FIT4LIFE MEDICAL CENTER  GAMMA HEALTHCARE, INC  GALVESTON COUNTY HEALTH DISTRICT  FLORIDA MEDICAL CLINIC - MULTI SPECIALTY CAMPUS  DALLAS MEDICAL CENTER  HERNANDO COUNTY HEALTH DEPT  GLOBAL CENTRAL LABS AT PPD  DAYTONA BEACH CENTRA CARE  1 100%	ELTINGVILLE CIRCLE URGENT CARE		1			1
GAMMA HEALTHCARE, INC  GALVESTON COUNTY HEALTH DISTRICT  FLORIDA MEDICAL CLINIC - MULTI SPECIALTY CAMPUS  DALLAS MEDICAL CENTER  HERNANDO COUNTY HEALTH DEPT  GLOBAL CENTRAL LABS AT PPD  DAYTONA BEACH CENTRA CARE  1 100%  1	DOCTORS HOSPITAL OF LAREDO			1	100%	1
GALVESTON COUNTY HEALTH DISTRICT  FLORIDA MEDICAL CLINIC - MULTI SPECIALTY CAMPUS  DALLAS MEDICAL CENTER  1 100%  1 10	FIT4LIFE MEDICAL CENTER			1	100%	
GALVESTON COUNTY HEALTH DISTRICT  FLORIDA MEDICAL CLINIC - MULTI SPECIALTY CAMPUS  DALLAS MEDICAL CENTER  1 100%  1 10	GAMMA HEALTHCARE, INC		1			1
DALLAS MEDICAL CENTER  1 100% 1 HERNANDO COUNTY HEALTH DEPT  GLOBAL CENTRAL LABS AT PPD  1 100% 1 DAYTONA BEACH CENTRA CARE  1 100% 1	GALVESTON COUNTY HEALTH DISTRICT			1	100%	
DALLAS MEDICAL CENTER  1 100% 1 HERNANDO COUNTY HEALTH DEPT  GLOBAL CENTRAL LABS AT PPD  1 100% 1 DAYTONA BEACH CENTRA CARE  1 100% 1	FLORIDA MEDICAL CLINIC - MULTI SPECIALTY CAMPUS			1	100%	1
GLOBAL CENTRAL LABS AT PPD  DAYTONA BEACH CENTRA CARE  1 100% 1	DALLAS MEDICAL CENTER			1	100%	
GLOBAL CENTRAL LABS AT PPD  DAYTONA BEACH CENTRA CARE  1 100% 1	HERNANDO COUNTY HEALTH DEPT			1	100%	1
	GLOBAL CENTRAL LABS AT PPD		1			
DOCTOR'S IN-HOUSE LAB/COMMUNITY HEALTH CENTERS OF PINELLAS – JOHNNIE R 1 100% 1	DAYTONA BEACH CENTRA CARE			1	100%	1
	DOCTOR'S IN-HOUSE LAB/COMMUNITY HEALTH CENTERS OF PINELLAS - JOHNNIE R			1	100%	1

Data through Oct 12, 2020 verified as of Oct 13, 2020 at 09:25 AM

Data in this report are provisional and subject to change.

Reporting lab	Inconclusive	Negative	Positive	Percent positive	Tota
DOCTOR'S WALK-IN CLINIC / QUEST DIAGNOSTICS			1	100%	1
DIAGNOSTICS		1			1
GEORGE WASHINGTON UNIVERSITY HOSPITAL			1	100%	1
FLORIDA KEYS PED AND ADOLES CTR			1	100%	1
ER NEAR ME HULEN		1			1
GEORGETOWN URGENT CARE			1	100%	1
HILTON HEAD HOSPITAL/INPATIENT			1	100%	1
HEALTHY STEPS PEDIATRICS			1	100%	1
HARDIN MEMORIAL HOSPITAL - HEARTLAND PATHOLOGY CONSULTANTS			1	100%	1
CLEVELAND TENNESSEE HOSPITAL COMPANY		1			1
CHRISTUS SPOHN HOSPITAL			1	100%	1
CHATSWORTH ASSISTED LIVING COMMUNITY AT PGA NATIONAL			1	100%	1
CLINICAL LABORATORY DEPARTMENT			1	100%	1
DICKSON MEDICAL ASSOCIATES PC PATH LAB		1			1
DEPARTMENT OF HEALTH AND HUMAN SERVICES DIVISION OF BEHAVIORAL HEALTH		1			1
CONSULATE HEALTH CARE SAFETY HARBOR			1	100%	1
HYDE PARK MEDICAL CENTER		1			1
FIRST QUALITY LABORATORY			1	100%	1
EAST FL CORE LAB			1	100%	1
DELAWARE DIAGNOSTICS LABS			1	100%	1
FLORIDA DEPARTMENT OF HEALTH PALM BEACH COUNTY			1	100%	1
GIFFORD MEMORIAL HOSPITAL		1	_		1
FLORIDA HOSPITAL TRANSPLANT CENTER		1			1
FLORIDA HOSPITAL LAB		_	1	100%	1
LABCORP KANSAS CITY			1	100%	1
JACKSON MADISON CO. GEN. HOSPITAL			1	100%	1
ISLAND URGENT CARE PLLC DBA AFC URGENT CARE		1		10070	1
LAKEVIEW REGIONAL HOSPITAL		-	1	100%	1
DAYSPRING SENIOR LIVING		1		100%	1
CVS/PHARMACY #12000		1			1
CROSSVILLE MEDICAL GROUP		1			1
AMD		_	1	100%	1
AFFINITY URGENT CARE			1	100%	1
WILDLIGHT LAB			1	100%	1
ANGEL KIDS PEDIATRICS- NORMANDY LOCATION		1	т_	100%	
BAYSTATE MEDICAL CENTER		Τ	1	100%	1
			1		
BABTIST HOSPITAL  ACCENCION CT. MICHAELIC HOSPITAL LAB			1	100%	1
ASCENSION ST. MICHAEL'S HOSPITAL LAB		4	1	100%	1
VIBRANT AMERICA		1	4	4000/	1
VA OUT PATIENT CENTER			1	100%	1
USF PHYSICIANS GROUP		4	1	100%	1
WALGREENS #10125		1		4000/	1
WARDE MEDICAL LABORATORY			1	100%	1
WARD MEMORIAL HOSPITAL		1			1
WALKIN MEDICAL URGENT CARE, NEW CITY			1	100%	1
BERKSHIRE MEDICAL CENTER			1	100%	1
DE TAR HOSPITAL			1	100%	1

Data through Oct 12, 2020 verified as of Oct 13, 2020 at 09:25 AM

Data in this report are provisional and subject to change.

Reporting lab	Inconclusive	Negative	Positive	Percent positive	Total
CVS UT2297068CV SALT LAKE CITY		1			1
CULVER CITY URGENT CARE			1	100%	1
DHEC - S.C PUBLIC HEALTH LAB			1	100%	1
FALMOUTH BY THE SEA			1	100%	1
ELITE CARE			1	100%	1
DUKE HEALTH REGIONAL HOSPITAL			1	100%	1
CAREWELL URGENT CARE FITCHBURG			1	100%	1
BMC/JACSONVILLE		1			1
BLUEWATER TOXICOLOGY			1	100%	1
CHILDREN'S HEALTHCARE OF ATLANTA/EGLESTON		1			1
CRUC CMCH-COVID-19		1			1
CLEVELAND CLINIC OHIO LABORATORIES			1	100%	1
CHP COVID-19 (TX)			1	100%	1
PALMETTO PEDIATRICS			1	100%	1
PALM GARDEN OF JACKSONVILLE		1			1
ORLANDO REGIONAL HEALTH SERVICES		1			1
PEDIATRIC HEALTHCARE ALLIANCE			1	100%	1
PRISMA HEALTH TUOMEY LABORATORY			1	100%	1
PINNACLE DIALYSIS		1			1
PERDIDO URGENT CARE			1	100%	1
WEST PALM BEACH VAMC			1	100%	1
WELLINGTON WEST 100176			1	100%	1
WASHINGTON STATE DEPARTMENT OF HEALTH PUBLIC HEALTH LABORATORIES			1	100%	1
WESTON COUNTY HEALTH SERVICES			1	100%	1
YUMA REGIONAL MEDICAL CENTER			1	100%	1
WHEATON FRANCISCAN LABORATORY			1	100%	1
WESTOX LABS		1			1
PUTNAM HOSPITAL CENTER LABORATORY		1			1
TENNOVA ER - SANGO			1	100%	1
TENNESSEE VALLEY HCS			1	100%	1
ST. MARY MEDICAL CENTER		1			1
TGH Brandon Healthplex Laboratory			1	100%	1
UNIVERSITY OF MISSOURI HEALTHCARE			1	100%	1
UNIVERSITY OF BALTIMORE WASHINGTON MEDICAL CENTER			1	100%	1
TMH CANCER CENTER LABORATORY			1	100%	1
SIGNATURE CARE COLLEGE STATION			1	100%	1
SANTA MONICA CA-UCLA MC			1	100%	1
QUEST - HOUSTON LAB			1	100%	1
SOLARIS HEALTHCARE PLANT CITY		1			1
SPECTRUM LABORATORY			1	100%	1
SOUTHWEST REGIONAL PCR LABORATORY			1	100%	1
SOUTH LAKE FAMILY HEALTH CENTER			1	100%	1
FIRST CHOICE MEDICAL PC			1	100%	1
UNIVERSITY OF ALABAMA BIRMINGHAM HOSPITAL LABORATORIES		1			1
UF STUDENT HEALTH CARED CENTER			1	100%	1
SYNERGENE LABORATORY			1	100%	1
UNIVERSITY OF MARYLAND PATHOLOGY ASSOCIATES			1	100%	1

Data through Oct 12, 2020 verified as of Oct 13, 2020 at 09:25 AM

Data in this report are provisional and subject to change.

Reporting lab	Inconclusive	Negative	Positive	Percent positive	Tota
WALGREENS #10275		1			1
WALGREENS #07636		1			1
USC VERDUGO HILLS HOSPITAL			1	100%	1
SHORE MEDICAL CENTER		1			1
RIVERSIDE METHODIST HOSPITAL LAB			1	100%	1
REFERENCE LABORATORY			1	100%	1
SPECTRUM ADVANCED TECHNOLOGY LABORATORY			1	100%	1
SURETOX LABORATORY LLC			1	100%	1
STEPHENS COUNTY HOSPITAL			1	100%	1
ST MARY'S OF SAGINAW		1			1
WESTWOOD NURSING AND REHABILITATION			1	100%	1
SKY RIDGE MEDICAL CENTER - MICRO			1	100%	1
SIGNATURE CARE MEMORIAL CITY			1	100%	1
SHAMRA MEDICAL LABORATORY			1	100%	1
SOLARIS HEALTHCARE			1	100%	1
SUN CLINICAL LABORATORIES			1	100%	1
SUMMIT LABORATORY			1	100%	1
ST VINCENT'S ST CLAIR HOSPITAL LABORATORY		1			1
RAPID CITY REGIONAL HOSPITAL -579 ATTN. LABORATORY		1			1
QUEST DIAGNOSTICS-WEST HILLS		1			1
QUEST DIAGNOSTICS MASSACHUSETTS LLC		1			1
RIVIERA BEACH HEALTH CENTER LAB			1	100%	1
SHAH			1	100%	1
SAINT BARNABAS MEDICAL CENTER		1			1
ROCKLEDGE HEALTH & REHABILITATION CENTER			1	100%	1
LOUNDY		1			1
LIFELINK TRANSPLANT INSTITUTE LAB			1	100%	1
LABCORP SEATTLE			1	100%	1
LUCID DIAGNOSTICS LABS			1	100%	1
MDS PHARMA SERVICES		1			1
MARYLAND DEPARTMENT OF HEALTH AND MENTAL HYGIENE			1	100%	1
MARINA DEL REY HOSPITAL LAB			1	100%	1
ILLINOIS DEPT OF PUBLIC HEALTH LABS			1	100%	1
HORIZON MEDICAL CENTER			1	100%	1
HACKENSACK UNIVERSITY MEDICAL CENTER		1			1
INSPIRIT SENIOR LIVING			1	100%	1
LABCORP LAFAYETTE		1			1
LABCORP - HOLLYWOOD			1	100%	1
ISLAND DOCTORS DAYTONA			1	100%	1
MEDICAL CENTER OF CENTRAL GEORGIA			1	100%	1
NORTHWEST FLORIDA CLINICAL LAB			1	100%	1
NEIGHBORCARE PHARMACY SERVICES		1			1
MONMOUTH MEDICALC ENTER		1			1
OCALA REGIONAL DIALYSIS- NORTH			1	100%	1
PINELLAS CHD - CLEARWATER			1	100%	1
PEACHEALTH LABORATORIES		1			1
PCR DIAGNOSTICS			1	100%	1

Data through Oct 12, 2020 verified as of Oct 13, 2020 at 09:25 AM

Data in this report are provisional and subject to change.

Reporting lab	Inconclusive	Negative	Positive	Percent positive	Total
MERCYONE DES MOINES MEDICAL CENTER			1	100%	1
MERCY - NORTH IOWA			1	100%	1
MEMORIAL HEALTH UNIVERSITY MEDICAL CENTER			1	100%	1
MERITUS MEDICAL CENTER			1	100%	1
MIZELL MEMORIAL HOSPITAL			1	100%	1
MISSOURI DEPARTMENT OF HEALTH AND SENIOR SERVICES - STATE PH LAB		1			1
MILFORD REGIONAL HOSPITAL			1	100%	1
LAWNWOOD REGIONAL MED CENTER		1			1
ST VINCENT'S MEDICAL CENTER			1	100%	1
SPRING LAKE REHABILITATION CENTER			1	100%	1
LEESBURG FAMILY MEDICINE		1			1
MCR HEALTH LAWTON CHILES ADMINISTRATION STE A		1			1
MAYO CLINIC LABS			1	100%	1
LOYOLA UNIVERSITY MEDICAL CENTER LABORATORY			1	100%	1
REMISE OCCUPATIONAL HEALTH SOLUTIONS INC			1	100%	1
REGIONAL MEDICAL LABORATORY			1	100%	1
QUEST DIAGNOSITCS		1			1
RENOWN REGIONAL MEDICAL CENTER			1	100%	1
SEA LEVEL LABS			1	100%	1
RIVERSIDE COUNTY PUBLIC HEALTH LABORATORY			1	100%	1
RIDGEWOOD DIAGNOSTIC LABORATORY			1	100%	1
MEDICAL ARTS LABORATORY			1	100%	1
PHYSICIAN PARTNERS PERRY			1	100%	1
PEDIATRIC ASSOCIATES - MIAMI LAKES		1			1
PARADIGM LABORATORIES			1	100%	1
ST.ELIZABETH HEALTH CENTER	1				1
UNIVERSITY OF FLORIDA			1	100%	1
UMASS MEMORIAL/MARLBORO HOSPITAL			1	100%	1
UF KANAPAHA LAB BEAKER		1			1
NEW YORK PRESBYTERIAN HOSPITAL			1	100%	1
Mt Sinai Aventura			1	100%	1
MID FLORIDA COMMUNITY SERVICES			1	100%	1
NFRC CLINICAL LAB			1	100%	1
OCEAN MEDICAL CENTER		1			1
OCCUPATIONAL HEALTH CENTER		1			1
NORDX			1	100%	1
IVAN, MAYA			1	100%	1
HIGHLAND PARK LAKEWOOD PRESTON HOLLOW			1	100%	1
HENRICO DOCTOR'S LABORATORY			1	100%	1
JS HEALTHCARE			1	100%	1
LABCORP HOUSTON			1	100%	1
Lab MSMC Hialeah			1	100%	1
KANA MEDICAL			1	100%	1
ENZO LABS INC			1	100%	1
DUKE UNIVERSITY POINT OF CARE TESTING PROGRAM			1	100%	1
NORTH BROWARD MEDICAL CENTER			1	100%	1
ESOTERIC LAB			1	100%	1

Data through Oct 12, 2020 verified as of Oct 13, 2020 at 09:25 AM

Data in this report are provisional and subject to change.

Reporting lab	Inconclusive	Negative	Positive	Percent positive	Tota
HAWAII DEPARTMENT OF HEALTH LAB			1	100%	1
HAVASU REGIONAL MEDICAL CENTER			1	100%	1
GRAMERCY PARK URGENT CARE		1			1
LABORTORY COPRORATION OF AMERICA			1	100%	1
PHYSICIANS PRIMARY CARE LEHIGH PEDS			1	100%	1
PENINSULA REGIONAL MED CTR LAB			1	100%	1
PEDIATRICS IN BREVARD PA- ROCKLEDGE			1	100%	1
POMONA VALLEY COMMUNITY HOSPITAL			1	100%	1
PROPATH			1	100%	1
PRIME CARE FAMILY MEDICINE			1	100%	1
PRACTITIONERS IN MOTION			1	100%	1
ORDRS, INC.			1	100%	1
OPIS ISLAND LAKE CENTER		1			1
OAKWOOD HOSPITAL - SOUTHSHORE			1	100%	1
PALM SPRINGS GENERAL HOSPITAL			1	100%	1
PEDIATRIC ASSOCIATES - JACKSONVILLE			1	100%	1
PATHOLOGYT & LAB MEDICINE SERVICES			1	100%	1
PALMETTO PRIMARY CARE PHYSICIANS			1	100%	1
UNIVERSITY URGENT CARE			1	100%	1
PARKWAY REGIONAL MEDICAL CENTER LAB			1	100%	1
OMNICARE PHARMACY OF TEXAS 1, LP		1			1
OHIO DEPARTMENT OF HEALTH			1	100%	1
PORT SAINT JOHN FAMILY PRACTICE			1	100%	1
QUALITY LAB			1	100%	1
PROFESSIONAL HEALTH EXAMINERS			1	100%	1
POUDRE VALLEY HOSPITAL			1	100%	1
VAULT MEDICAL SERVICES			1	100%	1
VAULT HEALTH			1	100%	1
UTMB PATHOLOGY CLINICAL SERVICES LABORATORY			1	100%	1
WALGREENS # 7308		1			1
YORKVILLE PEDIATRIC URGENT CARE		1			1
WYOMING PUBLIC HEALTH LAB			1	100%	1
WINDERMERE MEDICAL CENTER			1	100%	1
REGIONAL MEDICAL CENTER BAYONET POINT			1	100%	1
THYROID SPECIALTY LABORATORY			1	100%	1
SYNAPSE ANALYTICAL LABS		1			1
SUNY AT STONY BROOK			1	100%	1
UNITED LABORATORY SERVICES CORP			1	100%	1
WALGREENS #05711		1			1
WALGREENS #03234		1			1
US LABORATORIES			1	100%	1
SCRIPPS CLINIC MEDICAL			1	100%	1
SAINT JOSEPHS HOSPITAL OF ATLANTA			1	100%	1
SACRED HEART MEDICAL GROUP			1	100%	1
SIGNATURE CARE MIDLAND			1	100%	1
ST. LUKE'S HOSPITAL - BETHLEHEM CAMPUS		1			1
ST. LUCIE COUNTY HEALTH DEPARTMENT		1			1

Data through Oct 12, 2020 verified as of Oct 13, 2020 at 09:25 AM

Data in this report are provisional and subject to change.

Reporting lab	Inconclusive	Negative	Positive	Percent positive	Total
SPECTRUM LUDINGTON			1	100%	1
PHYSICIANS IMMEDIATE CARE ELGIN			1	100%	1
WILMINGTON VA MEDICAL CENTER			1	100%	1
WELLNOW URGENT CARE-OSWEGO			1	100%	1
PROGENESIS INC			1	100%	1
SKIPPACK MEDICAL LAB			1	100%	1
SCIENCE CARE			1	100%	1
RHODE ISLAND DEPARTMENT OF HEALTH			1	100%	1
Viracor Eurofins			1	100%	1
VALLEY HOSPITAL MEDICAL CENTER		1			1
VA OUTPATIENT CLINIC			1	100%	1
VISTA DEL SOL MED ASSOC		1			1
WALGREENS #05362		1			1
WALGREENS # 19866		1			1
VITAE DIAGNOSTICS			1	100%	1
SMITH NORTHVIEW HOSPITAL LAB			1	100%	1
UNIVERSITY HOSPITALS OF CLEVELAND			1	100%	1
UNITED HEALTHCARE			1	100%	1
THOMAS HOSPITAL			1	100%	1
UNIVERSITY OF FLORIDA LAB-OUTPATIENT			1	100%	1
UPSON REGIONAL MEDICAL CENTER			1	100%	1
UNKNOWN LAB IN IL			1	100%	1
UNIVERSITY OF MISSOURI HEALTH CARE			1	100%	1
ST CATHERINE HOSPITAL LABORATORY			1	100%	1
SPINE & PAIN CONSULTANT PLLC		1			1
SPECIALTY DRUG TESTING			1	100%	1
STARR COUNTY MEMORIAL HOSPITAL			1	100%	1
TERRELL URGENT CARE			1	100%	1
TAYLOR CARE CENTER			1	100%	1
TAMPA GENERAL MEDICAL GROUP LABORATORY HEALTHPARK			1	100%	1
Total	43,773	7,048,383	950,606	12%	8,042,762