### COVID-19: summary of persons monitored, persons tested, and cases

Data through Oct 8, 2020 verified as of Oct 9, 2020 at 09:25 AM

Data in this report are provisional and subject to change.

Monitored persons: people the Florida Department of Health was notified of for possible monitoring because they are a contact of a case, traveled from China, or were identified by the Centers for Disease Control and Prevention (CDC) as a part of a airline/ship contact investigation

Total reports	289,475
Total persons of high, medium, or unknown risk	285,835
High/medium/unknown risk still being monitored	21,647

Persons tested: includes PCR and antigen test results received by the Department of Health from the state public health laboratory (BPHL), as well as commercial and hospital laboratories

	Florida residents	Non-Florida residents
Total tested	5,503,775	21,636
Positive	720,001	8,920
Negative	4,776,570	12,671
Inconclusive	7.204	45

Cases: people with positive PCR or antigen test re	sult				
Total cases	728,921				
Florida residents	720,001				
Non-Florida residents	8,920				
Type of testing					
Florida residents	720,001				
Positive by BPHL/CDC	25,702				
Positive by commercial/hospital lab	694,299				
PCR positive	699,734				
Antigen positive	20,267				
Non-Florida residents	8,920				
Positive by BPHL/CDC	266				
Positive by commercial/hospital lab	8,654				
PCR positive	8,361				
Antigen positive	559				
Characteristics					
Florida residents hospitalized	45,675				
Florida resident deaths	15,186				
Non-Florida resident deaths	186				
Hospitalized counts include anyone who was hospitalized at some point during their illness. It does not reflect the number of people currently hospitalized.					

hospitalized.

More information on deaths identified through death certificate data is available on the National Center for Health Statistics website at www.cdc.gov/nchs/nvss/vsrr/COVID19/index.htm.

#### Risk factors for Florida residents

Travel	ed	6,135
Contac	ct with a known case	266,762
Travele	ed and contact with a known case	6,516
Neithe	r	440,588
No	travel and no contact	93,654
Tra	vel is unknown	243,733
Cor	ntact is unknown	189,382
Cor	ntact is pending	138,161

Travel can be unknown and contact can be unknown or pending for the same case, these numbers will sum to more than the "neither" total.

### COVID-19: cases and laboratory testing over time

Data through Oct 8, 2020 verified as of Oct 9, 2020 at 09:25 AM

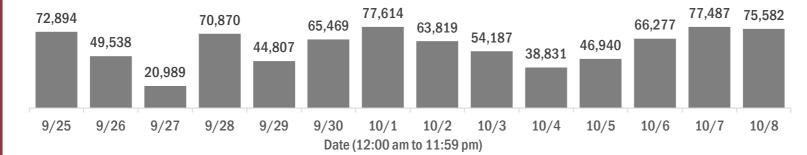
Data in this report are provisional and subject to change.



#### Laboratory testing for Florida residents over the past 2 weeks

#### Number of Florida residents tested per day

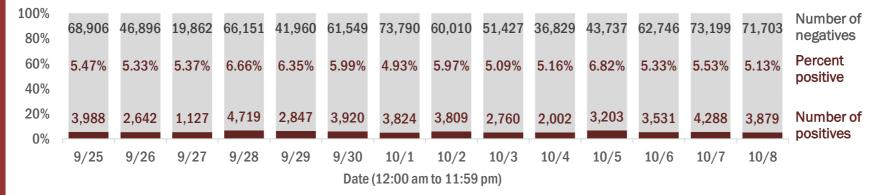
These counts include the number of people for whom the Department received PCR or antigen laboratory results by day. People tested on multiple days will be included for each day a new result was received. A person is only counted once for each day they are tested, regardless of whether multiple specimens are tested or multiple results are received.



#### Number and percent of Florida residents with positive test results

#### The percent of positive results ranged from 4.93% to 6.82% over the past 2 weeks and was 5.13% yesterday.

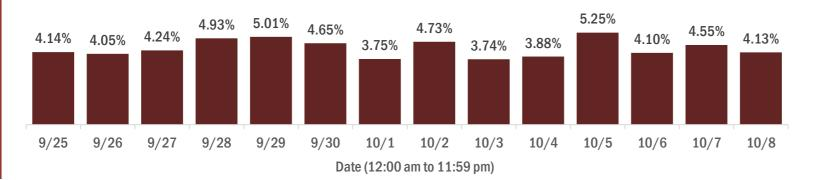
These counts include the number of people for whom the Department received PCR or antigen laboratory results by day. People tested on multiple days will be included for each day a new result was received. A person is only counted once for each day they are tested, regardless of whether multiple specimens are tested or multiple results are received. If a person has a positive specimen and a negative specimen in the same day, only the positive result is counted.



#### Percent positivity for new cases in Florida residents

#### The percent of positive results ranged from 3.74% to 5.25% over the past 2 weeks and was 4.13% yesterday.

This percent is the number of people who test PCR- or antigen-positive for the first time divided by all the people tested that day, excluding people who have previously tested positive.



Data through Oct 8, 2020 verified as of Oct 9, 2020 at 09:25 AM

Data in this report are provisional and subject to change.

Age group	Cases		Hospital	izations	Death	s
0-4 years	12,338	2%	292	1%	0	0%
5-14 years	30,945	4%	269	1%	5	0%
15-24 years	115,043	16%	1,184	3%	32	0%
25-34 years	131,741	18%	2,559	6%	89	1%
35-44 years	115,267	16%	3,854	8%	267	2%
45-54 years	113,461	16%	5,747	13%	629	4%
55-64 years	93,707	13%	8,040	18%	1,674	11%
65-74 years	55,625	8%	9,057	20%	3,239	21%
75-84 years	32,264	4%	8,491	19%	4,411	29%
85+ years	18,625	3%	6,175	14%	4,840	32%
Unknown	985	0%	7	0%	0	0%
Total	720,001		45,675		15,186	

Gender	Cases	
Female	370,431	51%
Male	346,085	48%
Unknown	3,485	0%
Total	720,001	

Ethnicity	Cases		Hospitali	zations	Deaths	6
Hispanic	209,615	29%	13,169	29%	3,858	25%
Non-Hispanic	303,630	42%	29,813	65%	10,011	66%
Unknown	206,756	29%	2,693	6%	1,317	9%
Total	720,001		45,675		15,186	

Race and ethnicity	Cases		Hospitali	zations	Deaths	
White	330,006	46%	27,604	60%	10,371	68%
Hispanic	137,695	19%	9,170	20%	3,024	20%
Non-Hispanic	169,029	23%	17,468	38%	6,815	45%
Unknown	23,282	3%	966	2%	532	4%
Black	111,539	15%	10,756	24%	2,884	19%
Hispanic	5,193	1%	462	1%	114	1%
Non-Hispanic	96,808	13%	9,992	22%	2,649	17%
Unknown	9,538	1%	302	1%	121	1%
Other race	97,907	14%	5,680	12%	1,200	8%
Hispanic	49,810	7%	3,183	7%	580	4%
Non-Hispanic	32,137	4%	2,209	5%	496	3%
Unknown	15,960	2%	288	1%	124	1%
Unknown race	180,549	25%	1,635	4%	731	5%
Hispanic	16,917	2%	354	1%	140	1%
Non-Hispanic	5,656	1%	144	0%	51	0%
Unknown	157,976	22%	1,137	2%	540	4%
Total	720,001		45,675		15,186	

**Hospitalization** counts include anyone who was hospitalized at some point during their illness. It does not reflect the number of people currently hospitalized. **Other race** includes any person with a race of American Indian/Alaskan native, Asian, native Hawaiian/Pacific Islander, or other.

# **COVID-19:** deaths in Florida residents and staff of long-term care facilities

Data through Oct 8, 2020 verified as of Oct 9, 2020 at 09:25 AM

Data in this report are provisional and subject to change.

For current cases in residents or staff of long-term care facilities, please visit: https://floridahealthcovid19.gov/

		•		. ,,		<b>O</b> '		
County	Deaths		County	Deaths		County	Deaths	
Dade	816	13%	Charlotte	66	1%	Washington	12	0%
Palm Beach	632	10%	Jackson	61	1%	Gilchrist	10	0%
Pinellas	542	9%	Okaloosa	60	1%	Gadsden	9	0%
Broward	421	7%	Indian River	59	1%	Lafayette	7	0%
Hillsborough	324	5%	Osceola	58	1%	Calhoun	6	0%
Polk	295	5%	Clay	57	1%	Jefferson	6	0%
Lee	250	4%	Suwannee	50	1%	Baker	3	0%
Duval	201	3%	Citrus	46	1%	Flagler	3	0%
Brevard	192	3%	St. Johns	36	1%	Taylor	3	0%
Sarasota	169	3%	Highlands	35	1%	Bradford	2	0%
St. Lucie	155	3%	Bay	33	1%	Hardee	2	0%
Marion	151	2%	Leon	32	1%	Holmes	2	0%
Seminole	151	2%	Alachua	30	0%	Levy	2	0%
Orange	148	2%	Sumter	25	0%	Monroe	2	0%
Volusia	148	2%	Nassau	23	0%	Desoto	1	0%
Manatee	133	2%	Columbia	21	0%	Dixie	1	0%
Escambia	119	2%	Hendry	19	0%	Gulf	1	0%
Collier	105	2%	Santa Rosa	18	0%	Wakulla	1	0%
Pasco	101	2%	Okeechobee	15	0%	Total	6,169	
Lake	93	2%	Putnam	15	0%			
Martin	93	2%	Madison	14	0%			
Hernando	70	1%	Walton	14	0%			

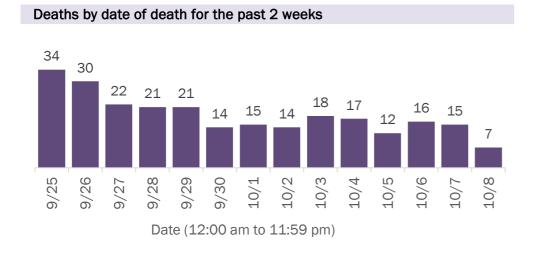
**Note:** cases are summarized by the county of usual residence. Residents and staff may be cases associated with facilities that are not in their county of usual residence, resulting in cases being included below for counties that do not have facilities with known cases.

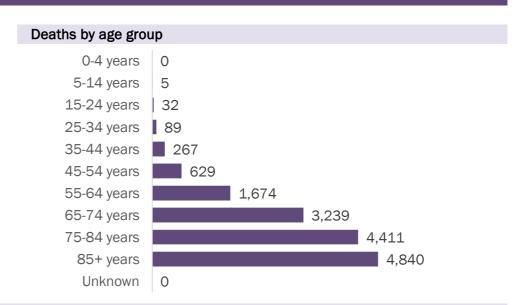
#### COVID-19: cases in Florida residents who have died

Data through Oct 8, 2020 verified as of Oct 9, 2020 at 09:25 AM

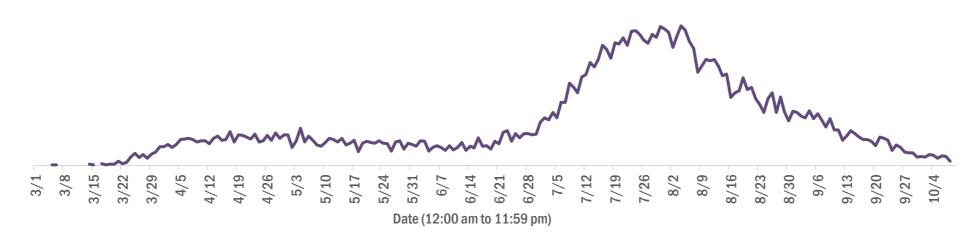
Data in this report are provisional and subject to change.

Demographics for all identified COVID-19 deaths: 15,186





Deaths by date of death since March 2020



Age group	Deaths	Cases	Case fatality	Mortality rate per
0-4 years	0	12,338	0.0%	0.0
5-14 years	5	30,945	0.0%	0.2
15-24 years	32	115,043	0.0%	1.3
25-34 years	89	131,741	0.1%	3.1
35-44 years	267	115,267	0.2%	10.2
45-54 years	629	113,461	0.6%	22.6
55-64 years	1,674	93,707	1.8%	57.9
65-74 years	3,239	55,625	5.8%	133.5
75-84 years	4,411	32,264	13.7%	314.1
85+ years	4,840	18,625	26.0%	838.0
Unknown	0	985	0.0%	
Total	15,186	720,001	2.1%	70.3

Race	Deaths	Cases	Case fatality	Mortality rate per
White	10,371	330,006	3.1%	62.1
Black	2,884	111,539	2.6%	78.9
Other	1,200	97,907	1.2%	96.4
Unknown	731	180,549	0.4%	
Total	15,186	720,001	2.1%	70.3

Gender	Deaths	Cases	Case fatality	Mortality rate per
Female	6,784	370,431	1.8%	61.4
Male	8,400	346,085	2.4%	79.6
Unknown	2	3,485	0.1%	
Total	15,186	720,001	2.1%	70.3

Ethnicity	Deaths	Cases	Case fatality	Mortality rate per
Hispanic	3,858	209,615	1.8%	67.9
Non-Hispanic	10,011	303,630	3.3%	62.9
Unknown	1,317	206,756	0.6%	
Total	15,186	720,001	2.1%	70.3

# **COVID-19:** characteristics of 728,921 cases

Data through Oct 8, 2020 verified as of Oct 9, 2020 at 09:25 AM

Data in this report are provisional and subject to change.

Tables below include cases in Florida residents and non-Florida residents.

All 67 Florida counties have cases:

			Non-FL	Total	FL	FL
County	FL resident c	ases	resident	cases	resident	death
			cases	Cases	deaths	rate
Dade	172,939	24%	1,173	174,112	3,409	2.0%
Broward	78,116	11%	679	78,795	1,455	1.9%
Palm Beach	47,232	7%	416	47,648	1,425	3.0%
Hillsborough	43,580	6%	228	43,808	691	1.6%
Orange	41,368	6%	454	41,822	502	1.2%
Duval	31,308	4%	361	31,669	474	1.5%
Pinellas	22,750	3%	160	22,910	780	3.4%
Lee	20,847	3%	328	21,175	481	2.3%
Polk	20,840	3%	89	20,929	552	2.6%
Collier	13,005	2%	134	13,139	234	1.8%
Osceola	12,938	2%	85	13,023	172	1.3%
Escambia	11,438	2%	1,173	12,611	255	2.2%
Manatee	11,873	2%	126	11,999	300	2.5%
Volusia	11,304	2%	74	11,378	284	2.5%
Leon	10,805	2%	327	11,132	90	0.8%
Marion	10,083	1%	19	10,102	317	3.1%
Brevard	9,739	1%	38	9,777	317	3.3%
Pasco	9,654	1%	66	9,720	216	2.2%
Seminole	9,340	1%	37	9,377	232	2.5%
Alachua	8,735	1%	82	8,817	68	0.8%
Sarasota	8,498	1%	66	8,564	280	3.3%
St. Lucie	8,297	1%	29	8,326	298	3.6%
Lake	7,811	1%	51	7,862	202	2.6%
Bay	6,131	1%	137	6,268	120	2.0%
St. Johns	5,529	1%	111	5,640	76	1.4%
Santa Rosa	5,461	1%	53	5,514	82	1.5%
Clay	5,390	1%	17	5,407	110	2.0%
Okaloosa	5,280	1%	43	5,323	122	2.3%
Martin	5,016	1%	34	5,050	145	2.9%
Columbia	3,953	1%	13	3,966	62	1.6%
Indian River	3,389	0%	27	3,416	119	3.5%
Hernando	3,292	0%	19	3,311	146	4.4%
Charlotte	3,194	0%	8	3,202	143	4.5%
Gadsden	2,944	0%	9	2,953	50	1.7%
Jackson	2,897	0%	35	2,932	83	2.9%

County	FL resider	nt cases	Non-FL resident cases	Total cases	FL resident deaths	FL death rate
Citrus	2,903	0%	11	2,914	115	4.0%
Suwannee	2,801	0%	18	2,819	73	2.6%
Sumter	2,602	0%	10	2,612	76	2.9%
Highlands	2,301	0%	12	2,313	97	4.2%
Nassau	2,072	0%	152	2,224	49	2.4%
Putnam	2,188	0%	2	2,190	43	2.0%
Hendry	2,101	0%	2	2,103	42	2.0%
Walton	1,879	0%	193	2,072	29	1.5%
Monroe	1,889	0%	38	1,927	24	1.3%
Unknown	186	0%	1,658	1,844	0	0.0%
Flagler	1,824	0%	14	1,838	31	1.7%
Okeechobee	1,627	0%	4	1,631	32	2.0%
Baker	1,603	0%	1	1,604	15	0.9%
Desoto	1,594	0%	3	1,597	27	1.7%
Hardee	1,432	0%	7	1,439	11	0.8%
Taylor	1,379	0%	3	1,382	14	1.0%
Lafayette	1,248	0%	0	1,248	15	1.2%
Wakulla	1,173	0%	7	1,180	11	0.9%
Bradford	1,165	0%	1	1,166	10	0.9%
Washington	1,096	0%	11	1,107	24	2.2%
Levy	1,069	0%	6	1,075	10	0.9%
Madison	1,018	0%	17	1,035	22	2.2%
Union	1,016	0%	0	1,016	24	2.4%
Gulf	884	0%	10	894	15	1.7%
Hamilton	871	0%	8	879	8	0.9%
Dixie	844	0%	1	845	11	1.3%
Holmes	770	0%	14	784	9	1.2%
Franklin	658	0%	4	662	4	0.6%
Calhoun	637	0%	1	638	14	2.2%
Jefferson	575	0%	11	586	9	1.6%
Glades	577	0%	0	577	5	0.9%
Gilchrist	523	0%	0	523	16	3.1%
Liberty	520	0%	0	520	9	1.7%
Total	720,001		8,920	728,921	15,186	2.1%

Data through Oct 8, 2020 verified as of Oct 9, 2020 at 09:25 AM

Data in this report are provisional and subject to change.

City and county	Cases
Miami, Dade	98,704
Orlando, Orange	30,744
Jacksonville, Duval	28,948
Tampa, Hillsborough	25,605
Hialeah, Dade	24,064
Fort Lauderdale, Broward	16,878
Hollywood, Broward	14,604
West Palm Beach, Palm Beach	11,661
Homestead, Dade	11,264
Kissimmee, Osceola	10,230 9,913
Tallahassee, Leon Naples, Collier	9,913
Pensacola, Escambia	9,717
Saint Petersburg, Pinellas	9,210
Pompano Beach, Broward	8,883
Fort Myers, Lee	8,579
Bradenton, Manatee	8,052
Ocala, Marion	7,778
Gainesville, Alachua	7,197
Boca Raton, Palm Beach	7,031
Lakeland, Polk	6,831
Lake Worth, Palm Beach	6,351
Sarasota, Sarasota	5,957
Miramar, Broward	5,035
Port Saint Lucie, St. Lucie	4,912
Cape Coral, Lee	4,848
Miami Gardens, Dade	4,806
Clearwater, Pinellas	4,511
Boynton Beach, Palm Beach	4,189
Lehigh Acres, Lee	3,954
Winter Haven, Polk	3,927
Panama City, Bay	3,918
Lake City, Columbia	3,679
Miami Beach, Dade	3,561
Coral Springs, Broward	3,485
Delray Beach, Palm Beach	3,237
Missing, Broward	3,205
Davie, Broward	2,914
Sunrise, Broward	2,913
Saint Augustine, St. Johns	2,896
Milton, Santa Rosa	2,863
Fort Pierce, St. Lucie	2,860
Miami Lakes, Dade	2,816
Coral Gables, Dade	2,805
Melbourne, Brevard	2,794
Plant City, Hillsborough	2,775
Riverview, Hillsborough	2,756
Brandon, Hillsborough	2,739
Daytona Beach, Volusia	2,639
Apopka, Orange	2,559
Missing, Dade	2,449
Cutler Ridge, Dade	2,428 2,364
Vero Beach, Indian River Largo, Pinellas	
Stuart, Martin	2,363 2,345
Immokalee, Collier	2,345
Live Oak, Suwannee	2,337
Sanford, Seminole	2,306
North Miami Beach, Dade	2,282
North Midini Death, Date	Z,Z41

Data through Oct 8, 2020 verified as of Oct 9, 2020 at 09:25 AM

Data in this report are provisional and subject to change.

City and county	Cases
Plantation, Broward	2,234
Deerfield Beach, Broward	2,207
Orange Park, Clay	2,187
Opa Locka, Dade	2,179
Saint Cloud, Osceola	2,172
Tamarac, Broward	2,165
New Port Richey, Pasco	2,115
Jupiter, Palm Beach	2,089
Palm Bay, Brevard	2,082
Doral, Dade	2,031
Clermont, Lake	1,961
Deltona, Volusia	1,938
Weston, Broward	1,904
Palmetto, Manatee	1,744
Margate, Broward	1,733
Deland, Volusia	1,722
Spring Hill, Hernando	1,701
Fort Walton Beach, Okaloosa	1,685
Port Charlotte, Charlotte	1,658
Lake Worth Beach, Palm Beach	1,656
Davenport, Polk	1,644
Winter Park, Orange	1,579
Haines City, Polk	1,573
Coconut Creek, Broward	1,554
Palm Beach Gardens, Palm Beach	1,553
Okeechobee, Okeechobee	1,513
Winter Garden, Orange	1,513
Oviedo, Seminole	1,497
North Lauderdale, Broward	1,495
Altamonte Springs, Seminole	1,474
Ocoee, Orange	1,474
Hallandale, Broward	1,455
Arcadia, Desoto	1,416
North Miami, Dade	1,379
Quincy, Gadsden	1,379
Palm Coast, Flagler	1,378
Land O Lakes, Pasco	1,341
Wellington, Palm Beach	1,340
Palm Harbor, Pinellas	1,335
Bonita Springs, Lee	1,310
Leesburg, Lake	1,303
Wesley Chapel, Pasco	1,300
Ruskin, Hillsborough	1,287
Perry, Taylor	1,240
Valrico, Hillsborough	1,231
Missing, Palm Beach	1,218
Mayo, Lafayette	1,209
Lutz, Hillsborough	1,206
Royal Palm Beach, Palm Beach	1,181
Middleburg, Clay	1,179
Punta Gorda, Charlotte	1,176
Oakland Park, Broward	1,175
Brooksville, Hernando	1,170
Carol City, Dade	1,141
Pinellas Park, Pinellas	1,141
Seminole, Pinellas	1,123
	1,123
Crossings, Dade	
Crestview, Okaloosa	1,093 1,093
Clewiston, Hendry	±,∪93

Data through Oct 8, 2020 verified as of Oct 9, 2020 at 09:25 AM

Data in this report are provisional and subject to change.

City and county	Cases
Pembroke Pines, Broward	1,076
North Port, Sarasota	1,076
Longwood, Seminole	1,063
Coconut Grove, Dade	1,050
Casselberry, Seminole	1,033
Ormond Beach, Volusia	1,030
Bartow, Polk	1,023
Palatka, Putnam	1,020
Wimauma, Hillsborough	1,008
Belle Glade, Palm Beach	1,007
Sebring, Highlands	993
Windermere, Orange	988
Cocoa, Brevard	986
Indiantown, Martin	973
Green Cove Springs, Clay	963
Crawfordville, Wakulla	946
Cantonment, Escambia	943
Jacksonville Beach, Duval	937
Century, Escambia	934
Lynn Haven, Bay	933
Biscayne Park, Dade	913
Auburndale, Polk	904
Kissimmee, Polk	892
Port Orange, Volusia	885
Key West, Monroe	873
Lake Mary, Seminole	851
Lake Wales, Polk	850
Graceville, Jackson	849
Chipley, Washington	839
Marianna, Jackson	836
Starke, Bradford	830
Florida City, Dade	827
Everglades National Park, Dade	826
Dade City, Pasco	814
Hudson, Pasco	799
Zephyrhills, Pasco	796
Gulf Breeze, Santa Rosa	794
Missing, Hillsborough	791
Venice, Sarasota	786
Port Richey, Pasco	786
Panama City Beach, Bay	779
North Fort Myers, Lee	766 750
Tavares, Lake Merritt Island, Brevard	738
	736
Inverness, Citrus Saint Johns, St. Johns	730
Aventura, Dade	731
Fernandina Beach, Nassau	722
El Portal, Dade	722
Tarpon Springs, Pinellas	720
Mulberry, Polk	705
Labelle, Hendry	694
Navarre, Santa Rosa	693
Missing, Duval	690
Sanderson, Baker	682
Loxahatchee, Palm Beach	680
Seffner, Hillsborough	678
Lake Butler, Union	676
Niceville, Okaloosa	674
,	<u> </u>

Data through Oct 8, 2020 verified as of Oct 9, 2020 at 09:25 AM

Data in this report are provisional and subject to change.

, , ,	
City and county	Cases
Destin, Okaloosa	674
Riviera Beach, Palm Beach	664
The Villages, Sumter	661
Avon Park, Highlands	658
Ponte Vedra Beach, St. Johns	653
Sarasota, Manatee	649
Wauchula, Hardee	644
Fleming Island, Clay	641
Cooper City, Broward	639
Titusville, Brevard	634
Maitland, Orange	634
Santa Rosa Beach, Walton	632
Coleman, Sumter	625
Eustis, Lake	623
Holiday, Pasco	623
Defuniak Springs, Walton	615
Missing, Collier	613
Winter Springs, Seminole	612
Missing, Orange	608
Mount Dora, Lake	607
Palm City, Martin	607
Jasper, Hamilton	606
Orange City, Volusia	600
Dover, Hillsborough	594
Dunedin, Pinellas	592
Rockledge, Brevard	587
Coral, Dade	585
Olympia Heights, Dade	585
Madison, Madison	583
New Smyrna Beach, Volusia	578
Uleta, Dade	578
Parrish, Manatee	571
Macclenny, Baker	568
Bonifay, Holmes	559
Key Biscayne, Dade	555 547
Missing, Pasco Havana, Gadsden	543
Groveland, Lake	539
Missing, Polk	538
Parkland, Broward	536
Gibsonton, Hillsborough	535
Dania, Broward	533
Moore Haven, Glades	525
Estero, Lee	516
Chattahoochee, Gadsden	516
Hobe Sound, Martin	515
Odessa, Hillsborough	512
South Bay, Palm Beach	510
Missing, St. Lucie	505
Monticello, Jefferson	499
Missing, St. Johns	494
Wewahitchka, Gulf	493
Lantana, Palm Beach	490
Cross City, Dixie	481
Pahokee, Palm Beach	473
Lithia, Hillsborough	473
Missing, Santa Rosa	466
Pace, Santa Rosa	461
Palm Springs, Palm Beach	437
· · · · · · · · · · · · · · · · · · ·	

Data through Oct 8, 2020 verified as of Oct 9, 2020 at 09:25 AM

Data in this report are provisional and subject to change.

City and county	Cases
Wildwood, Sumter	434
Alachua, Alachua	434
Atlantic Beach, Duval	429
Oldsmar, Pinellas	421
Sun City Center, Hillsborough	419
Fellsmere, Indian River	418
Lauderdale Lakes, Broward	415
Debary, Volusia	411
Crescent City, Putnam	409
South Miami, Dade	409
Yulee, Nassau	406
Bristol, Liberty	404
Summerfield, Marion	401
Blountstown, Calhoun	397
Missing, Brevard	396
Polk City, Polk	394
Carrabelle, Franklin	392
Frostproof, Polk	391
Lake Placid, Highlands	389
Pinecrest, Dade	387
Missing, Volusia	379
Crystal River, Citrus	375
Lauderhill, Broward	372
North Palm Beach, Palm Beach	371
Sebastian, Indian River	369
Belleview, Marion	364
Bowling Green, Hardee	363
Centerville, Leon	363
Apollo Beach, Hillsborough	362
Callahan, Nassau	353
Florida State University, Leon	353
Missing, Osceola	351
Dunnellon, Marion	347 346
Missing, Marion Missing, Citrus	345
Ponte Vedra, St. Johns	345
Sweetwater, Dade	340
Williston, Levy	339
Homosassa, Citrus	338
Newberry, Alachua	337
Fort Meade, Polk	330
Lady Lake, Lake	330
Ellenton, Manatee	329
Jensen Beach, Martin	323
Hilliard, Nassau	321
Wilton Manors, Broward	318
Bushnell, Sumter	316
Fisher Island, Dade	314
Safety Harbor, Pinellas	300
Trenton, Gilchrist	297
Old Town, Dixie	293
Missing, Hernando	282
Chiefland, Levy	280
Sneads, Jackson	274
Port Saint Joe, Gulf	273
Lecanto, Citrus	273
Edgewater, Volusia	269
Missing, Hendry	267
Raiford, Union	264

Data through Oct 8, 2020 verified as of Oct 9, 2020 at 09:25 AM

Data in this report are provisional and subject to change.

, , , , ,	
City and county	Cases
Key Largo, Monroe	262
Beverly Hills, Citrus	261
Malone, Jackson	258
Missing, Okaloosa	257
Mary Esther, Okaloosa	256
Missing, Seminole	255
Lake Alfred, Polk	253
Shalimar, Okaloosa	252
Missing, Hardee	249
Freeport, Walton	248
Keystone Heights, Clay	241
Missing, Highlands	235
Mascotte, Lake	231
Thonotosassa, Hillsborough	230
Glen Saint Mary, Baker	226
Bronson, Levy	224
Missing, Sarasota	223
Southwest Ranches, Broward	223
Missing, Madison	223
Dunnellon, Citrus	223
Satellite Beach, Brevard	221
Missing, Lake	220
Missing, Indian River	220
Palmetto Bay, Dade	217
Cocoa Beach, Brevard	216
Missing, Lee	215
Marco Island, Collier	215
Jacksonville, St. Johns	213 213
Minneola, Lake Marathon, Monroe	213
Spring Hill, Pasco	207
Missing, Nassau	207
Midway, Gadsden	199
Nokomis, Sarasota	199
Neptune Beach, Duval	196
Belle Isle, Orange	195
Fort White, Columbia	194
West Melbourne, Brevard	193
High Springs, Alachua	192
Cottondale, Jackson	192
Citra, Marion	192
Oakland, Orange	192
Missing, Martin	184
Sorrento, Lake	179
Englewood, Charlotte	177
Indialantic, Brevard	175
Miramar Beach, Walton	174
Fruitland Park, Lake	174
Hernando, Citrus	173
Pierson, Volusia	172
Myakka City, Manatee	171
Missing, Monroe	171
Missing, Pinellas	170
Missing, Flagler	165
Missing, Clay	162
Umatilla, Lake	160
Clearwater Beach, Pinellas	159
Lake Park, Palm Beach	158
Bell, Gilchrist	158

Data through Oct 8, 2020 verified as of Oct 9, 2020 at 09:25 AM

Data in this report are provisional and subject to change.

City and county	Cases
Zolfo Springs, Hardee	158
Jennings, Hamilton	157
Silver Springs, Marion	156
Jay, Santa Rosa	156
De Leon Springs, Volusia	155
Haverhill, Palm Beach	151
South Daytona, Volusia	151
Missing, Desoto	151
Missing, Wakulla	151
Molino, Escambia	149
Gulfport, Pinellas	149
Holly Hill, Volusia	149
Bunnell, Flagler	145
Tavernier, Monroe	145
Missing, Jackson	144
Lawtey, Bradford	140
Bay Harbor Islands, Dade	138
Englewood, Sarasota	138
Edgewood, Orange	138
Oxford, Sumter	137
Palm Beach, Palm Beach	137
Medley, Dade	136
Gretna, Gadsden	135
Youngstown, Bay	135
Flagler Beach, Flagler	133
Branford, Suwannee	133
Kenneth City, Pinellas	131
Missing, Gadsden	130
Ocklawaha, Marion	130
Trinity, Pasco	129
Archer, Alachua	128
Interlachen, Putnam	128
Tequesta, Palm Beach	127
Missing, Baker	126
Greenville, Madison Missing, Manatee	124 124
East Palatka, Putnam	122
Missing, Leon	121
Weeki Wachee, Hernando	121
Montverde, Lake	120
Alva, Lee	120
Greenwood, Jackson	118
Hawthorne, Alachua	117
Eagle Lake, Polk	117
Missing, Sumter	116
Missing, Bradford	116
Missing, Bay	115
Missing, Gulf	115
Cape Canaveral, Brevard	113
Apalachicola, Franklin	113
Baker, Okaloosa	110
Lehigh, Lee	110
Altha, Calhoun	110
Floral City, Citrus	109
Missing, Okeechobee	109
South Pasadena, Pinellas	109
Clair-Mel City, Hillsborough	108
Mims, Brevard	108
Missing, Levy	108

Data through Oct 8, 2020 verified as of Oct 9, 2020 at 09:25 AM

Data in this report are provisional and subject to change.

Note that city is not always received as part of the	ic iiiidai iid
City and county	Cases
Dundee, Polk	107
O Brien, Suwannee	106
Melbourne Beach, Brevard	105
Missing, Washington	102
Missing, Alachua	102
Satsuma, Putnam	100
White Springs, Hamilton	99
Rotunda West, Charlotte	98
Missing, Suwannee	97
Gotha, Orange	97
Hastings, St. Johns	96
Melrose, Putnam	96
Osprey, Sarasota	96
Webster, Sumter	94
Southport, Bay	94
Missing, Walton	93
Hiawassee, Orange	92
Fort Myers Beach, Lee	91
Azalea Park, Orange	90
Chuluota, Seminole	87
Eastpoint, Franklin	87
Grand Ridge, Jackson	87
Zellwood, Orange	87
Indian Harbour Beach, Brevard	85
Geneva, Seminole	85
Grand Island, Lake	85
Missing, Calhoun	84
Missing, Taylor	83
Lake Panasoffkee, Sumter	82
Reddick, Marion	81
Vernon, Washington	80
Alford, Jackson	79 78
Ave Maria, Collier	78
Eglin Air Force Base, Okaloosa Pomona Park, Putnam	77
Indian Rocks Beach, Pinellas	76
Mcdavid, Escambia	74
Missing, Holmes	72
San Antonio, Pasco	71
Westville, Holmes	71
Wellborn, Suwannee	71
Mcalpin, Suwannee	70
Elkton, St. Johns	70
Lockhart, Orange	70
Celebration, Osceola	69
Lee, Madison	68
Malabar, Brevard	67
Fountain, Bay	67
Avon Park, Polk	66
West Miami, Dade	66
Anthony, Marion	66
Temple Terrace, Hillsborough	66
Weirsdale, Marion	65
Lakewood Ranch, Manatee	65
Surfside, Dade	64
Morriston, Levy	63
Astatula, Lake	62
Ponce De Leon, Holmes	62
Bryceville, Nassau	62

Data through Oct 8, 2020 verified as of Oct 9, 2020 at 09:25 AM

Data in this report are provisional and subject to change.

, , ,	
City and county	Cases
Missing, Escambia	62
Juno Beach, Palm Beach	62
Valparaiso, Okaloosa	61
University Of FI, Alachua	61
Missing, Gilchrist	60
Missing, Franklin	59
Missing, Columbia	59
Poinciana, Polk	57
Fort Mccoy, Marion	57
Mangonia Park, Palm Beach	57
Greenacres, Palm Beach	57
Missing, Putnam	56
Hosford, Liberty	56
Missing, Liberty	56
Cloud Lake, Palm Beach	55
Air Mail Facility, Dade	55
Sanibel, Lee	55
Eatonville, Orange	55
Missing, Dixie	54
Bay Lake, Orange	54 54
Islamorada, Monroe	54
Missing, Union	53 53
Inlet Beach, Walton	53
Stock Island, Monroe Bokeelia, Lee	53
Center Hill, Sumter	52
Howey-In-The-Hills, Lake	52
Sebastian, Brevard	52
Bal Harbour, Dade	51
Viera, Brevard	51
Micanopy, Alachua	51
Fern Park, Seminole	50
Seville, Volusia	50
Babson Park, Polk	50
Lake Helen, Volusia	50
Caryville, Washington	50
Citrus Springs, Citrus	50
Dinsmore, Duval	49
Laurel Hill, Okaloosa	49
Belleair, Pinellas	48
Carrollwood, Hillsborough	48
Lake Hamilton, Polk	48
Missing, Jefferson	48
Atlantis, Palm Beach	47
Steinhatchee, Taylor	45
Cutler Bay, Dade	45
Sumterville, Sumter	45
University Of Central Florida, Orange	45
Christmas, Orange	43
Hallandale Beach, Broward	42
San Mateo, Putnam	42
Summerland Key, Monroe	42
Greensboro, Gadsden	41
Osteen, Volusia	41
Lady Lake, Sumter	40
South Fort Myers, Lee	40
Holt, Okaloosa	40
Waldo, Alachua	39
Lauderdale By The Sea, Broward	39

Data through Oct 8, 2020 verified as of Oct 9, 2020 at 09:25 AM

Data in this report are provisional and subject to change.

City and county	Cases
Brooker, Bradford	38
Welaka, Putnam	38
Matlacha, Lee	38
The Villages, Lake	38
Big Pine Key, Monroe	38
Sewalls Point, Martin	37
Madeira Beach, Pinellas	37
Princeton, Dade	36
Missing, Charlotte	36
University Of South Florida, Hillsborough	36
Altoona, Lake	36
Odessa, Pasco	35
Grant-Valkaria, Brevard	35
Sopchoppy, Wakulla	35
Cinco Bayou, Okaloosa	34
Astor, Lake	34
Missing, Unknown	34
Hypoluxo, Palm Beach	34
Canal Point, Palm Beach	33
Barefoot Bay, Brevard	33
Flemington, Marion	33
Hampton, Bradford	33
Yalaha, Lake	32
F M, Lee	32
Sunny Isles Beach, Dade	31
University Of Central FI, Orange	31
Manalapan, Palm Beach	31
Golden Beach, Dade	30
Kendall, Dade	30
Felda, Hendry	30
Saint James City, Lee	30
Missing, Lafayette	30
Campbellton, Jackson	29
Destin, Walton	29
Placida, Charlotte	29
Kindred, Osceola	29
Clarksville, Calhoun	29
Belleair Beach, Pinellas	28
Palm Beach Shores, Palm Beach	28
Missing, Glades	28
Lamont, Jefferson	28
Panacea, Wakulla	28
Patrick Air Force Base, Brevard	28
Oak Hill, Volusia	28
Holmes Beach, Manatee	28
Inglis, Levy	28 28
Bradenton Beach, Manatee	28
Bascom, Jackson	28
Paisley, Lake Palma Ceia, Hillsborough	27
Hollister, Putnam	27
Callaway, Bay	27
Ochopee, Collier	27
Naranja, Dade	26
Longboat Key, Manatee	26
Crystal Beach, Pinellas	25
South Miami Heights, Dade	25
Florida State, Leon	25
Fruit Cove, St. Johns	25
Trait Gove, on Johns	25

Data through Oct 8, 2020 verified as of Oct 9, 2020 at 09:25 AM

Data in this report are provisional and subject to change.

City and county         Cases           Florahome, Putnam         24           Baldwin, Duval         24           Winter Park, Seminole         23           Ponce Inlet, Volusia         23           Jupiter, Martin         23           Alafaya, Orange         23           Florida Dept Of Corrections, Union         22           Village Of Wellington, Palm Beach         22           Georgetown, Putnam         21           Waverly, Polk         21           Singer Island, Palm Beach         21           Florida Gulf Coast Univ, Lee         21           Bonita Beach, Lee         20           Miami Springs, Dade         20           Pinetta, Madison         20           Lutz, Pasco         20           Harmony, Osceola         20           Highland Beach, Lee         20           Highland Beach, Palm Beach         19           Lighthouse Point, Broward         19           Highland Beach, Palm Beach         18           Tierra Verde, Pinellas         18           Saint Pete Beach, Pinellas         18           Saint Pete Beach, Pinellas         18           Saint Leo, Pasco         18           Ona,		
Baldwin, Duval         24           Winter Park, Seminole         23           Ponce Inlet, Volusia         23           Jupiter, Martin         23           Alafaya, Orange         23           Florida Dept Of Corrections, Union         22           Village Of Wellington, Palm Beach         22           Georgetown, Putnam         21           Waverly, Polk         21           Singer Island, Palm Beach         21           Florida Gulf Coast Univ, Lee         21           Bonita Beach, Lee         20           Miami Springs, Dade         20           Pinetta, Madison         20           Lutz, Pasco         20           Harmony, Osceola         20           Highland Beach, Palm Beach         19           Lighthouse Point, Broward         19           Highland Beach, Palm Beach         18           Tierra Verde, Pinellas         18           Saint Pete Beach, Pinellas         18           Saint Pete Beach, Pinellas         18           Saint Leo, Pasco         18           Ona, Hardee         18           Walnut Hill, Escambia         18           Fort Denaud, Hendry         17           Lorida,	City and county	Cases
Winter Park, Seminole         23           Ponce Inlet, Volusia         23           Jupiter, Martin         23           Alafaya, Orange         23           Florida Dept Of Corrections, Union         22           Village Of Wellington, Palm Beach         22           Georgetown, Putnam         21           Waverly, Polk         21           Singer Island, Palm Beach         21           Florida Gulf Coast Univ, Lee         21           Bonita Beach, Lee         20           Miami Springs, Dade         20           Pinetta, Madison         20           Lutz, Pasco         20           Harmony, Osceola         29           Hialeah Gardens, Dade         19           Lighthouse Point, Broward         19           Highland Beach, Palm Beach         18           Tierra Verde, Pinellas         18           Saint Pete Beach, Pinellas         18           Saint Pete Beach, Pinellas         18           Saint Leo, Pasco         18           Ona, Hardee         18           Walnut Hill, Escambia         18           Fort Denaud, Hendry         17           Lorida, Highlands         17           Fort Denau	Florahome, Putnam	24
Ponce Inlet, Volusia         23           Jupiter, Martin         23           Alafaya, Orange         23           Florida Dept Of Corrections, Union         22           Village Of Wellington, Palm Beach         22           Georgetown, Putnam         21           Waverly, Polk         21           Singer Island, Palm Beach         21           Florida Gulf Coast Univ, Lee         21           Bonita Beach, Lee         20           Miami Springs, Dade         20           Linta Beach, Lee         20           Miami Springs, Dade         20           Linta Beach, Lee         20           Miami Springs, Dade         20           Linta Beach, Lee         20           Hialeah Gardens, Dade         19           Lighthouse Point, Broward         19           Highland Beach, Palm Beach         18           Tierra Verde, Pinellas         18           Saint Pete Beach, Pinellas         18           Saint Leo, Pasco         18           Ona, Hardee         18           Walnut Hill, Escambia         18           Fort Denaud, Hendry         17           Lorida, Highlands         17           Buena Ventura	Baldwin, Duval	24
Jupiter, Martin         23           Alafaya, Orange         23           Florida Dept Of Corrections, Union         22           Village Of Wellington, Palm Beach         22           Georgetown, Putnam         21           Waverly, Polk         21           Singer Island, Palm Beach         21           Florida Gulf Coast Univ, Lee         21           Bonita Beach, Lee         20           Miami Springs, Dade         20           Pinetta, Madison         20           Lutz, Pasco         20           Harmony, Osceola         20           Hialeah Gardens, Dade         19           Lighthouse Point, Broward         19           Highland Beach, Palm Beach         18           Tierra Verde, Pinellas         18           Saint Pete Beach, Pinellas         18           Saint Pete Beach, Pinellas         18           Ona, Hardee         18           Walnut Hill, Escambia         18           Fort Denaud, Hendry         17           Lorida, Highlands         17           Fort Denaud, Hendry         17           Lorida, Highlands         17           Fort Denaud, Hendry         17           Lorida, High	Winter Park, Seminole	23
Alafaya, Orange         23           Florida Dept Of Corrections, Union         22           Village Of Wellington, Palm Beach         22           Georgetown, Putnam         21           Waverly, Polk         21           Singer Island, Palm Beach         21           Florida Gulf Coast Univ, Lee         21           Bonita Beach, Lee         20           Miami Springs, Dade         20           Pinetta, Madison         20           Lutz, Pasco         20           Harmony, Osceola         20           Hialeah Gardens, Dade         18           Tierra Verde, Pinellas         18           Saint Pete Beach, Pinellas         18           Walnut Hill, Escambia         18	Ponce Inlet, Volusia	23
Florida Dept Of Corrections, Union   22	Jupiter, Martin	23
Village Of Wellington, Palm Beach         22           Georgetown, Putnam         21           Waverly, Polk         21           Singer Island, Palm Beach         21           Florida Gulf Coast Univ, Lee         21           Bonita Beach, Lee         20           Miami Springs, Dade         20           Pinetta, Madison         20           Lutz, Pasco         20           Harmony, Osceola         20           Hialeah Gardens, Dade         19           Lighthouse Point, Broward         18           Mighland Beach, Palm Beach         18           Saint Leo, Pasco         18           Ona, Hardee         18           Saint Leo, Pasco         18           Ona, Hardee         18           Walnut Hill, Escambia         17 <t< td=""><td>Alafaya, Orange</td><td>23</td></t<>	Alafaya, Orange	23
Georgetown, Putnam         21           Waverly, Polk         21           Singer Island, Palm Beach         21           Florida Gulf Coast Univ, Lee         21           Bonita Beach, Lee         20           Miami Springs, Dade         20           Pinetta, Madison         20           Lutz, Pasco         20           Harmony, Osceola         20           Hialeah Gardens, Dade         19           Lighthouse Point, Broward         19           Highland Beach, Palm Beach         18           Tierra Verde, Pinellas         18           Saint Pete Beach, Pinellas         18           Okahumpka, Lake         18           Tice, Lee         18           Saint Leo, Pasco         18           Ona, Hardee         18           Walnut Hill, Escambia         18           Fort Denaud, Hendry         17           Lorida, Highlands         17           Buena Ventura Lakes, Osceola         17           Terra Ceia, Manatee         17           Miami, Unknown         17           West Panama City Beach, Bay         17           Bellview, Escambia         16           Sydney, Hillsborough         16 <td>Florida Dept Of Corrections, Union</td> <td>22</td>	Florida Dept Of Corrections, Union	22
Waverly, Polk         21           Singer Island, Palm Beach         21           Florida Gulf Coast Univ, Lee         21           Bonita Beach, Lee         20           Miami Springs, Dade         20           Pinetta, Madison         20           Lutz, Pasco         20           Harmony, Osceola         20           Hialeah Gardens, Dade         19           Lighthouse Point, Broward         19           Highland Beach, Palm Beach         18           Tierra Verde, Pinellas         18           Saint Pete Beach, Pinellas         18           Saint Pete Beach, Pinellas         18           Saint Leo, Pasco         18           Ona, Hardee         18           Saint Leo, Pasco         18           Ona, Hardee         18           Walnut Hill, Escambia         18           Fort Denaud, Hendry         17           Lorida, Highlands         17           Fort Denaud, Hendry         17           Lorida, Highlands         17           Fort Denaud, Hendry         17           Lorida, Highlands         17           Fort Denaud, Hendry         17           Lorida, Highlands         17     <	Village Of Wellington, Palm Beach	22
Singer Island, Palm Beach         21           Florida Gulf Coast Univ, Lee         21           Bonita Beach, Lee         20           Miami Springs, Dade         20           Pinetta, Madison         20           Lutz, Pasco         20           Harmony, Osceola         20           Hialeah Gardens, Dade         19           Lighthouse Point, Broward         19           Highland Beach, Palm Beach         18           Tierra Verde, Pinellas         18           Saint Pete Beach, Pinellas         18           Saint Pete Beach, Pinellas         18           Saint Leo, Pasco         18           Ona, Hardee         18           Walnut Hill, Escambia         18           Fort Denaud, Hendry         17           Lorida, Highlands         17           Burna Ventura Lakes, Osceola         17           Terra Ceia, Manatee         17           Miami Shores, Dade         17           North Bay Village, Dade         17           Miami, Unknown         17           West Panama City Beach, Bay         17           Bellview, Escambia         16           Sydney, Hillsborough         16           Santa Fe, Al	_	
Florida Gulf Coast Univ, Lee	Waverly, Polk	
Bonita Beach, Lee         20           Miami Springs, Dade         20           Pinetta, Madison         20           Lutz, Pasco         20           Harmony, Osceola         20           Hialeah Gardens, Dade         19           Lighthouse Point, Broward         19           Highland Beach, Palm Beach         18           Tierra Verde, Pinellas         18           Saint Pete Beach, Pinellas         18           Saint Pete Beach, Pinellas         18           Saint Leo, Pasco         18           Ona, Hardee         18           Walnut Hill, Escambia         18           Fort Denaud, Hendry         17           Lorida, Highlands         17           Burna Ventura Lakes, Osceola         17           Terra Ceia, Manatee         17           Miami Shores, Dade         17           North Bay Village, Dade         17           Miami, Unknown         17           West Panama City Beach, Bay         17           Bellview, Escambia         16           Sydney, Hillsborough         16           Santa Fe, Alachua         16           Tioga, Alachua         16           University Of Tampa, Hillsborough<	_	
Miami Springs, Dade         20           Pinetta, Madison         20           Lutz, Pasco         20           Harmony, Osceola         20           Hialeah Gardens, Dade         19           Lighthouse Point, Broward         19           Highland Beach, Palm Beach         18           Tierra Verde, Pinellas         18           Saint Pete Beach, Pinellas         18           Okahumpka, Lake         18           Tice, Lee         18           Saint Leo, Pasco         18           Ona, Hardee         18           Walnut Hill, Escambia         18           Fort Denaud, Hendry         17           Lorida, Highlands         17           Bort Denaud, Hendry         17           Lorida, Highlands         17           Terra Ceia, Manatee         17           Miami Shores, Dade         17           North Bay Village, Dade         17           Miami, Unknown         17           West Panama City Beach, Bay         17           Bellview, Escambia         16           Sydney, Hillsborough         16           Santa Fe, Alachua         16           Tioga, Alachua         16		
Pinetta, Madison         20           Lutz, Pasco         20           Harmony, Osceola         20           Hialeah Gardens, Dade         19           Lighthouse Point, Broward         19           Highland Beach, Palm Beach         18           Tierra Verde, Pinellas         18           Saint Pete Beach, Pinellas         18           Saint Pete Beach, Pinellas         18           Saint Leo, Pasco         18           Ona, Hardee         18           Walnut Hill, Escambia         18           Fort Denaud, Hendry         17           Lorida, Highlands         17           Horida, Highlands         17		
Lutz, Pasco         20           Harmony, Osceola         20           Hialeah Gardens, Dade         19           Lighthouse Point, Broward         19           Highland Beach, Palm Beach         18           Tierra Verde, Pinellas         18           Saint Pete Beach, Pinellas         18           Okahumpka, Lake         18           Tice, Lee         18           Saint Leo, Pasco         18           Ona, Hardee         18           Walnut Hill, Escambia         18           Fort Denaud, Hendry         17           Lorida, Highlands         17           Brott Denaud, Hendry         17           Lorida, Highlands         17           Fort Denaud, Hendry         17           Lorida, Highlands         17           Tora, Highlands         17           Fort Denaud, Hendry         17           Lorida, Highlands         17           Tora, Hardee         18           Walnut Hill, Escambia         18           Fort Denaud, Hendry         17           Lorida, Highlands         17           Miami Shores, Dade         17           Miami Shores, Dade         16		
Harmony, Osceola       20         Hialeah Gardens, Dade       19         Lighthouse Point, Broward       19         Highland Beach, Palm Beach       18         Tierra Verde, Pinellas       18         Saint Pete Beach, Pinellas       18         Okahumpka, Lake       18         Tice, Lee       18         Saint Leo, Pasco       18         Ona, Hardee       18         Walnut Hill, Escambia       18         Fort Denaud, Hendry       17         Lorida, Highlands       17         Buena Ventura Lakes, Osceola       17         Terra Ceia, Manatee       17         Miami Shores, Dade       17         North Bay Village, Dade       17         Miami, Unknown       17         West Panama City Beach, Bay       17         Bellview, Escambia       16         Sydney, Hillsborough       16         Santa Fe, Alachua       16         Tioga, Alachua       16         West Park, Broward       16         University Of Tampa, Hillsborough       16         Dania Beach, Broward       15         Balm, Hillsborough       15         Pensacola Beach, Santa Rosa       15		
Hialeah Gardens, Dade       19         Lighthouse Point, Broward       19         Highland Beach, Palm Beach       18         Tierra Verde, Pinellas       18         Saint Pete Beach, Pinellas       18         Okahumpka, Lake       18         Tice, Lee       18         Saint Leo, Pasco       18         Ona, Hardee       18         Walnut Hill, Escambia       18         Fort Denaud, Hendry       17         Lorida, Highlands       17         Buena Ventura Lakes, Osceola       17         Terra Ceia, Manatee       17         Miami Shores, Dade       17         North Bay Village, Dade       17         Miami, Unknown       17         West Panama City Beach, Bay       17         Bellview, Escambia       16         Sydney, Hillsborough       16         Santa Fe, Alachua       16         Tioga, Alachua       16         West Park, Broward       16         University Of Tampa, Hillsborough       16         Dania Beach, Broward       15         Balm, Hillsborough       15         Eaton Park, Polk       15         Pensacola Beach, Santa Rosa       15		_
Lighthouse Point, Broward       19         Highland Beach, Palm Beach       18         Tierra Verde, Pinellas       18         Saint Pete Beach, Pinellas       18         Okahumpka, Lake       18         Tice, Lee       18         Saint Leo, Pasco       18         Ona, Hardee       18         Walnut Hill, Escambia       18         Fort Denaud, Hendry       17         Lorida, Highlands       17         Buena Ventura Lakes, Osceola       17         Terra Ceia, Manatee       17         Miami Shores, Dade       17         North Bay Village, Dade       17         Miami, Unknown       17         West Panama City Beach, Bay       17         Bellview, Escambia       16         Sydney, Hillsborough       16         Sydney, Hillsborough       16         Santa Fe, Alachua       16         West Park, Broward       16         University Of Tampa, Hillsborough       16         Dania Beach, Broward       15         Balm, Hillsborough       15         Eaton Park, Polk       15         Pensacola Beach, Santa Rosa       15         Palm Shores, Brevard       15 <td>·</td> <td></td>	·	
Highland Beach, Palm Beach       18         Tierra Verde, Pinellas       18         Saint Pete Beach, Pinellas       18         Okahumpka, Lake       18         Tice, Lee       18         Saint Leo, Pasco       18         Ona, Hardee       18         Walnut Hill, Escambia       18         Fort Denaud, Hendry       17         Lorida, Highlands       17         Buena Ventura Lakes, Osceola       17         Terra Ceia, Manatee       17         Miami Shores, Dade       17         North Bay Village, Dade       17         Miami, Unknown       17         West Panama City Beach, Bay       17         Bellview, Escambia       16         Sydney, Hillsborough       16         Sydney, Hillsborough       16         Sydney, Hillsborough       16         Santa Fe, Alachua       16         West Park, Broward       16         University Of Tampa, Hillsborough       16         Dania Beach, Broward       15         Balm, Hillsborough       15         Balm, Hillsborough       15         Pensacola Beach, Santa Rosa       15         Palm Shores, Brevard       15		
Tierra Verde, Pinellas         18           Saint Pete Beach, Pinellas         18           Okahumpka, Lake         18           Tice, Lee         18           Saint Leo, Pasco         18           Ona, Hardee         18           Walnut Hill, Escambia         18           Fort Denaud, Hendry         17           Lorida, Highlands         17           Buena Ventura Lakes, Osceola         17           Terra Ceia, Manatee         17           Miami Shores, Dade         17           North Bay Village, Dade         17           Miami, Unknown         17           West Panama City Beach, Bay         17           Bellview, Escambia         16           Sydney, Hillsborough         16           Santa Fe, Alachua         16           Sydney, Hillsborough         16           Santa Fe, Alachua         16           West Park, Broward         16           West Park, Broward         16           University Of Tampa, Hillsborough         16           Dania Beach, Broward         15           Balm, Hillsborough         15           Eaton Park, Polk         15           Pensacola Beach, Santa Rosa		
Saint Pete Beach, Pinellas       18         Okahumpka, Lake       18         Tice, Lee       18         Saint Leo, Pasco       18         Ona, Hardee       18         Walnut Hill, Escambia       18         Fort Denaud, Hendry       17         Lorida, Highlands       17         Buena Ventura Lakes, Osceola       17         Terra Ceia, Manatee       17         Miami Shores, Dade       17         North Bay Village, Dade       17         Miami, Unknown       17         West Panama City Beach, Bay       17         Bellview, Escambia       16         Sydney, Hillsborough       16         Santa Fe, Alachua       16         Tioga, Alachua       16         West Park, Broward       16         University Of Tampa, Hillsborough       16         Dania Beach, Broward       15         Balm, Hillsborough       15         Eaton Park, Polk       15         Pensacola Beach, Santa Rosa       15         Palm Shores, Brevard       15         North Redington Beach, Pinellas       15         Kinard, Calhoun       14         Tangerine, Orange       14		
Okahumpka, Lake         18           Tice, Lee         18           Saint Leo, Pasco         18           Ona, Hardee         18           Walnut Hill, Escambia         18           Fort Denaud, Hendry         17           Lorida, Highlands         17           Buena Ventura Lakes, Osceola         17           Terra Ceia, Manatee         17           Miami Shores, Dade         17           North Bay Village, Dade         17           Miami, Unknown         17           West Parky Village, Dade         17           Miami, Unknown         17           West Panama City Beach, Bay         17           Bellview, Escambia         16           Sydney, Hillsborough         16           Sydney, Hillsborough         16           Santa Fe, Alachua         16           West Park, Broward         16           University Of Tampa, Hillsborough         16           University Of Tampa, Hillsborough         15           Balm, Hillsborough         15           Balm, Hillsborough         15           Eaton Park, Polk         15           Pensacola Beach, Santa Rosa         15           Palm Shores, Brevard		
Tice, Lee         18           Saint Leo, Pasco         18           Ona, Hardee         18           Walnut Hill, Escambia         18           Fort Denaud, Hendry         17           Lorida, Highlands         17           Buena Ventura Lakes, Osceola         17           Terra Ceia, Manatee         17           Miami Shores, Dade         17           North Bay Village, Dade         17           Miami, Unknown         17           West Panama City Beach, Bay         17           Bellview, Escambia         16           Sydney, Hillsborough         16           Santa Fe, Alachua         16           Tioga, Alachua         16           West Park, Broward         16           University Of Tampa, Hillsborough         16           Dania Beach, Broward         15           Balm, Hillsborough         15           Eaton Park, Polk         15           Pensacola Beach, Santa Rosa         15           Palm Shores, Brevard         15           North Redington Beach, Pinellas         15           Kinard, Calhoun         14           Tangerine, Orange         14           Bay Pines, Pinellas <t< td=""><td>·</td><td></td></t<>	·	
Saint Leo, Pasco       18         Ona, Hardee       18         Walnut Hill, Escambia       18         Fort Denaud, Hendry       17         Lorida, Highlands       17         Buena Ventura Lakes, Osceola       17         Terra Ceia, Manatee       17         Miami Shores, Dade       17         North Bay Village, Dade       17         Miami, Unknown       17         West Panama City Beach, Bay       17         Bellview, Escambia       16         Sydney, Hillsborough       16         Santa Fe, Alachua       16         Tioga, Alachua       16         West Park, Broward       16         University Of Tampa, Hillsborough       16         Dania Beach, Broward       15         Balm, Hillsborough       15         Eaton Park, Polk       15         Pensacola Beach, Santa Rosa       15         Palm Shores, Brevard       15         North Redington Beach, Pinellas       15         Kinard, Calhoun       14         Tangerine, Orange       14         Bay Pines, Pinellas       14         Mexico Beach, Bay       14         University Of Miami, Dade       14	•	
Ona, Hardee 18 Walnut Hill, Escambia 18 Fort Denaud, Hendry 17 Lorida, Highlands 17 Buena Ventura Lakes, Osceola 17 Terra Ceia, Manatee 17 Miami Shores, Dade 17 North Bay Village, Dade 17 West Panama City Beach, Bay 17 Bellview, Escambia 16 Sydney, Hillsborough 16 Santa Fe, Alachua 16 Tioga, Alachua 16 West Park, Broward 16 University Of Tampa, Hillsborough 16 Dania Beach, Broward 15 Balm, Hillsborough 15 Eaton Park, Polk 15 Pensacola Beach, Santa Rosa 15 Palm Shores, Brevard 15 North Redington Beach, Pinellas 15 Kinard, Calhoun 14 Tangerine, Orange 14 Bay Pines, Pinellas 14 Mexico Beach, Bay 14 University Of Miami, Dade 14 Nocatee, Desoto 14 Kenansville, Osceola 13 Village Of Palmetto Bay, Dade 13 Sun City, Hillsborough 13 Goean Ridge, Palm Beach 13 Florida A And M University, Leon 13	,	
Walnut Hill, Escambia Fort Denaud, Hendry Lorida, Highlands Buena Ventura Lakes, Osceola Terra Ceia, Manatee 17 Miami Shores, Dade 17 North Bay Village, Dade 17 Miami, Unknown 17 West Panama City Beach, Bay Bellview, Escambia Sydney, Hillsborough Santa Fe, Alachua Tioga, Alachua 16 West Park, Broward University Of Tampa, Hillsborough 16 Dania Beach, Broward 15 Balm, Hillsborough 15 Eaton Park, Polk Pensacola Beach, Santa Rosa Palm Shores, Brevard North Redington Beach, Pinellas Kinard, Calhoun 14 Tangerine, Orange 14 Bay Pines, Pinellas 14 Mexico Beach, Bay University Of Miami, Dade Nocatee, Desoto Kenansville, Osceola Village Of Palmetto Bay, Dade 13 Sun City, Hillsborough 13 Florida A And M University, Leon 13		
Fort Denaud, Hendry Lorida, Highlands Buena Ventura Lakes, Osceola 17 Terra Ceia, Manatee 17 Miami Shores, Dade 17 North Bay Village, Dade 17 Miami, Unknown 17 West Panama City Beach, Bay 17 Bellview, Escambia Sydney, Hillsborough 16 Santa Fe, Alachua 16 Tioga, Alachua 16 University Of Tampa, Hillsborough 15 Balm, Hillsborough 15 Eaton Park, Polk 15 Pensacola Beach, Santa Rosa 15 Palm Shores, Brevard 15 North Redington Beach, Pinellas Kinard, Calhoun 14 Tangerine, Orange 14 Bay Pines, Pinellas 14 Mexico Beach, Bay 14 University Of Miami, Dade 13 Sun City, Hillsborough 13 Grean Ridge, Palm Beach 13 Florida A And M University, Leon 17		
Lorida, Highlands Buena Ventura Lakes, Osceola 17 Terra Ceia, Manatee 17 Miami Shores, Dade 17 North Bay Village, Dade 17 Miami, Unknown 17 West Panama City Beach, Bay 17 Bellview, Escambia 16 Sydney, Hillsborough 16 Santa Fe, Alachua 16 Tioga, Alachua 16 West Park, Broward 16 University Of Tampa, Hillsborough 15 Balm, Hillsborough 15 Eaton Park, Polk 15 Pensacola Beach, Santa Rosa 15 Palm Shores, Brevard 15 North Redington Beach, Pinellas Kinard, Calhoun 14 Tangerine, Orange 14 Bay Pines, Pinellas 14 Mexico Beach, Bay 14 University Of Miami, Dade 14 Nocatee, Desoto 14 Kenansville, Osceola 13 Village Of Palmetto Bay, Dade 13 Sun City, Hillsborough 13 Florida A And M University, Leon 13		
Terra Ceia, Manatee 17 Miami Shores, Dade 17 North Bay Village, Dade 17 Miami, Unknown 17 West Panama City Beach, Bay 17 Bellview, Escambia 16 Sydney, Hillsborough 16 Santa Fe, Alachua 16 Tioga, Alachua 16 West Park, Broward 16 University Of Tampa, Hillsborough 15 Balm, Hillsborough 15 Eaton Park, Polk 15 Pensacola Beach, Santa Rosa 15 Palm Shores, Brevard 15 North Redington Beach, Pinellas 15 Kinard, Calhoun 14 Tangerine, Orange 14 Bay Pines, Pinellas 14 Mexico Beach, Bay 14 University Of Miami, Dade 14 Nocatee, Desoto 14 Kenansville, Osceola 13 Village Of Palmetto Bay, Dade 13 Sun City, Hillsborough 13 Ocean Ridge, Palm Beach 13 Florida A And M University, Leon 13	Lorida, Highlands	17
Miami Shores, Dade 17 North Bay Village, Dade 17 Miami, Unknown 17 West Panama City Beach, Bay 17 Bellview, Escambia 16 Sydney, Hillsborough 16 Santa Fe, Alachua 16 Tioga, Alachua 16 University Of Tampa, Hillsborough 16 Dania Beach, Broward 15 Balm, Hillsborough 15 Eaton Park, Polk 15 Pensacola Beach, Santa Rosa 15 North Redington Beach, Pinellas 15 Kinard, Calhoun 14 Tangerine, Orange 14 Bay Pines, Pinellas 14 Mexico Beach, Bay 14 University Of Miami, Dade 14 Nocatee, Desoto 14 Kenansville, Osceola 13 Sun City, Hillsborough 13 Goean Ridge, Palm Beach 13 Florida A And M University, Leon 13	Buena Ventura Lakes, Osceola	17
North Bay Village, Dade Miami, Unknown 17 West Panama City Beach, Bay 17 Bellview, Escambia Sydney, Hillsborough 16 Santa Fe, Alachua 16 Tioga, Alachua 16 West Park, Broward 16 University Of Tampa, Hillsborough 16 Dania Beach, Broward 15 Balm, Hillsborough 15 Eaton Park, Polk 15 Pensacola Beach, Santa Rosa 15 Palm Shores, Brevard 15 North Redington Beach, Pinellas Kinard, Calhoun 14 Tangerine, Orange 14 Bay Pines, Pinellas 15 Mexico Beach, Bay 14 University Of Miami, Dade 14 Nocatee, Desoto Kenansville, Osceola 13 Village Of Palmetto Bay, Dade 13 Sun City, Hillsborough 13 Florida A And M University, Leon 13	Terra Ceia, Manatee	17
Miami, Unknown West Panama City Beach, Bay Bellview, Escambia Sydney, Hillsborough Santa Fe, Alachua Tioga, Alachua West Park, Broward University Of Tampa, Hillsborough Balm, Hillsborough Eaton Park, Polk Pensacola Beach, Santa Rosa Palm Shores, Brevard North Redington Beach, Pinellas Kinard, Calhoun Tangerine, Orange Bay Pines, Pinellas Mexico Beach, Bay University Of Miami, Dade Nocatee, Desoto Kenansville, Osceola Village Of Palmetto Bay, Dade Sun City, Hillsborough 13 Florida A And M University, Leon 16 16 16 16 17 18 16 16 17 18 16 16 17 18 16 16 17 18 16 11 17 18 11 18 11 18 11 18 18 18 19 18 18 18 18 18 18 18 18 18 18 18 18 18	Miami Shores, Dade	17
West Panama City Beach, Bay Bellview, Escambia Sydney, Hillsborough Santa Fe, Alachua Tioga, Alachua West Park, Broward University Of Tampa, Hillsborough Dania Beach, Broward Balm, Hillsborough Eaton Park, Polk Pensacola Beach, Santa Rosa Palm Shores, Brevard North Redington Beach, Pinellas Kinard, Calhoun Tangerine, Orange Bay Pines, Pinellas Mexico Beach, Bay University Of Miami, Dade Nocatee, Desoto Kenansville, Osceola Village Of Palmetto Bay, Dade Sun City, Hillsborough Dania Beach, Bay Sydney Sy	North Bay Village, Dade	17
Bellview, Escambia 16 Sydney, Hillsborough 16 Santa Fe, Alachua 16 Tioga, Alachua 16 West Park, Broward 16 University Of Tampa, Hillsborough 16 Dania Beach, Broward 15 Balm, Hillsborough 15 Eaton Park, Polk 15 Pensacola Beach, Santa Rosa 15 Palm Shores, Brevard 15 North Redington Beach, Pinellas 15 Kinard, Calhoun 14 Tangerine, Orange 14 Bay Pines, Pinellas 14 Mexico Beach, Bay 14 University Of Miami, Dade 14 Nocatee, Desoto 14 Nocatee, Desoto 14 Kenansville, Osceola 13 Village Of Palmetto Bay, Dade 13 Sun City, Hillsborough 13 Ocean Ridge, Palm Beach 13 Florida A And M University, Leon 13	Miami, Unknown	17
Sydney, Hillsborough Santa Fe, Alachua 16 Tioga, Alachua 16 West Park, Broward 16 University Of Tampa, Hillsborough Dania Beach, Broward 15 Balm, Hillsborough 15 Eaton Park, Polk Pensacola Beach, Santa Rosa Palm Shores, Brevard 15 North Redington Beach, Pinellas Kinard, Calhoun 14 Tangerine, Orange 14 Bay Pines, Pinellas 15 Mexico Beach, Bay University Of Miami, Dade Nocatee, Desoto Kenansville, Osceola Village Of Palmetto Bay, Dade Sun City, Hillsborough 13 Coean Ridge, Palm Beach Florida A And M University, Leon 16 16 16 16 16 16 16 16 16 16 16 16 16	, ,	17
Santa Fe, Alachua  Tioga, Alachua  16 West Park, Broward  University Of Tampa, Hillsborough  Dania Beach, Broward  Balm, Hillsborough  Eaton Park, Polk  Pensacola Beach, Santa Rosa  Palm Shores, Brevard  North Redington Beach, Pinellas  Kinard, Calhoun  Tangerine, Orange  Bay Pines, Pinellas  Mexico Beach, Bay  University Of Miami, Dade  Nocatee, Desoto  Kenansville, Osceola  Village Of Palmetto Bay, Dade  Sun City, Hillsborough  Ocean Ridge, Palm Beach  Florida A And M University, Leon  16  16  16  16  16  17  18  18  18  19  19  10  10  11  11  11  12  13  14  15  16  17  18  18  19  19  19  10  10  11  11  11  11  11	·	16
Tioga, Alachua 16 West Park, Broward 16 University Of Tampa, Hillsborough 16 Dania Beach, Broward 15 Balm, Hillsborough 15 Eaton Park, Polk 15 Pensacola Beach, Santa Rosa 15 Palm Shores, Brevard 15 North Redington Beach, Pinellas 15 Kinard, Calhoun 14 Tangerine, Orange 14 Bay Pines, Pinellas 14 Mexico Beach, Bay 14 University Of Miami, Dade 14 Nocatee, Desoto 14 Kenansville, Osceola 13 Village Of Palmetto Bay, Dade 13 Sun City, Hillsborough 13 Ocean Ridge, Palm Beach 13 Florida A And M University, Leon 13	Sydney, Hillsborough	
West Park, Broward University Of Tampa, Hillsborough Dania Beach, Broward Balm, Hillsborough Eaton Park, Polk Pensacola Beach, Santa Rosa Palm Shores, Brevard North Redington Beach, Pinellas Kinard, Calhoun Tangerine, Orange Bay Pines, Pinellas Mexico Beach, Bay University Of Miami, Dade Nocatee, Desoto Kenansville, Osceola Village Of Palmetto Bay, Dade Sun City, Hillsborough Ocean Ridge, Palm Beach Florida A And M University, Leon 15 15 16 17 18 18 19 19 10 11 15 15 15 15 15 15 15 15 15 15 15 15		
University Of Tampa, Hillsborough Dania Beach, Broward  Balm, Hillsborough Eaton Park, Polk Pensacola Beach, Santa Rosa Palm Shores, Brevard North Redington Beach, Pinellas Kinard, Calhoun Tangerine, Orange Bay Pines, Pinellas Mexico Beach, Bay University Of Miami, Dade Nocatee, Desoto Kenansville, Osceola Village Of Palmetto Bay, Dade Sun City, Hillsborough Ocean Ridge, Palm Beach Florida A And M University, Leon  15  15  16  17  18  18  19  19  10  11  15  15  15  15  15  16  17  18  18  19  19  10  10  11  11  15  15  15  16  17  18  18  19  19  10  10  11  11  11  11  11  11		
Dania Beach, Broward  Balm, Hillsborough  Eaton Park, Polk  Pensacola Beach, Santa Rosa  Palm Shores, Brevard  North Redington Beach, Pinellas  Kinard, Calhoun  Tangerine, Orange  Bay Pines, Pinellas  Mexico Beach, Bay  University Of Miami, Dade  Nocatee, Desoto  Kenansville, Osceola  Village Of Palmetto Bay, Dade  Sun City, Hillsborough  Ocean Ridge, Palm Beach  Florida A And M University, Leon  15  15  15  15  15  15  15  15  15  1		
Balm, Hillsborough Eaton Park, Polk 15 Pensacola Beach, Santa Rosa 15 Palm Shores, Brevard 15 North Redington Beach, Pinellas Kinard, Calhoun 14 Tangerine, Orange 14 Bay Pines, Pinellas 15 Mexico Beach, Bay 14 University Of Miami, Dade 14 Nocatee, Desoto 14 Kenansville, Osceola 13 Village Of Palmetto Bay, Dade 13 Sun City, Hillsborough 13 Coean Ridge, Palm Beach Florida A And M University, Leon 15		
Eaton Park, Polk 15 Pensacola Beach, Santa Rosa 15 Palm Shores, Brevard 15 North Redington Beach, Pinellas 15 Kinard, Calhoun 14 Tangerine, Orange 14 Bay Pines, Pinellas 14 Mexico Beach, Bay 14 University Of Miami, Dade 14 Nocatee, Desoto 14 Kenansville, Osceola 13 Village Of Palmetto Bay, Dade 13 Sun City, Hillsborough 13 Ocean Ridge, Palm Beach 13 Florida A And M University, Leon 13		
Pensacola Beach, Santa Rosa 15 Palm Shores, Brevard 15 North Redington Beach, Pinellas 15 Kinard, Calhoun 14 Tangerine, Orange 14 Bay Pines, Pinellas 14 Mexico Beach, Bay 14 University Of Miami, Dade 14 Nocatee, Desoto 14 Kenansville, Osceola 13 Village Of Palmetto Bay, Dade 13 Sun City, Hillsborough 13 Ocean Ridge, Palm Beach 13 Florida A And M University, Leon 13	2	
Palm Shores, Brevard 15 North Redington Beach, Pinellas 15 Kinard, Calhoun 14 Tangerine, Orange 14 Bay Pines, Pinellas 14 Mexico Beach, Bay 14 University Of Miami, Dade 14 Nocatee, Desoto 14 Kenansville, Osceola 13 Village Of Palmetto Bay, Dade 13 Sun City, Hillsborough 13 Ocean Ridge, Palm Beach 13 Florida A And M University, Leon 13		
North Redington Beach, Pinellas Kinard, Calhoun 14 Tangerine, Orange 14 Bay Pines, Pinellas 14 Mexico Beach, Bay 14 University Of Miami, Dade 14 Nocatee, Desoto 14 Kenansville, Osceola Village Of Palmetto Bay, Dade 13 Sun City, Hillsborough 13 Ocean Ridge, Palm Beach Florida A And M University, Leon 13		
Kinard, Calhoun 14 Tangerine, Orange 14 Bay Pines, Pinellas 14 Mexico Beach, Bay 14 University Of Miami, Dade 14 Nocatee, Desoto 14 Kenansville, Osceola 13 Village Of Palmetto Bay, Dade 13 Sun City, Hillsborough 13 Ocean Ridge, Palm Beach 13 Florida A And M University, Leon 13		
Tangerine, Orange14Bay Pines, Pinellas14Mexico Beach, Bay14University Of Miami, Dade14Nocatee, Desoto14Kenansville, Osceola13Village Of Palmetto Bay, Dade13Sun City, Hillsborough13Ocean Ridge, Palm Beach13Florida A And M University, Leon13	_	
Bay Pines, Pinellas 14  Mexico Beach, Bay 14  University Of Miami, Dade 14  Nocatee, Desoto 14  Kenansville, Osceola 13  Village Of Palmetto Bay, Dade 13  Sun City, Hillsborough 13  Ocean Ridge, Palm Beach 13  Florida A And M University, Leon 13		
Mexico Beach, Bay14University Of Miami, Dade14Nocatee, Desoto14Kenansville, Osceola13Village Of Palmetto Bay, Dade13Sun City, Hillsborough13Ocean Ridge, Palm Beach13Florida A And M University, Leon13	-	
University Of Miami, Dade 14 Nocatee, Desoto 14 Kenansville, Osceola 13 Village Of Palmetto Bay, Dade 13 Sun City, Hillsborough 13 Ocean Ridge, Palm Beach 13 Florida A And M University, Leon 13	-	
Kenansville, Osceola13Village Of Palmetto Bay, Dade13Sun City, Hillsborough13Ocean Ridge, Palm Beach13Florida A And M University, Leon13	•	14
Village Of Palmetto Bay, Dade13Sun City, Hillsborough13Ocean Ridge, Palm Beach13Florida A And M University, Leon13	Nocatee, Desoto	14
Sun City, Hillsborough13Ocean Ridge, Palm Beach13Florida A And M University, Leon13	Kenansville, Osceola	13
Ocean Ridge, Palm Beach 13 Florida A And M University, Leon 13	Village Of Palmetto Bay, Dade	13
Florida A And M University, Leon 13	Sun City, Hillsborough	13
3.	Ocean Ridge, Palm Beach	13
Intercession City, Osceola 13	-	
	Intercession City, Osceola	13

Data through Oct 8, 2020 verified as of Oct 9, 2020 at 09:25 AM

Data in this report are provisional and subject to change.

, , ,	
City and county	Cases
Bagdad, Santa Rosa	12
La Crosse, Alachua	12
Kathleen, Polk	12
Tyndall Air Force Base, Bay	12
Palmdale, Glades	12
Paxton, Walton	12
Labelle, Glades	12
Goulds, Dade	12
South Palm Beach, Palm Beach	12
Univ Of FI Student Dorms, Alachua	12
Lulu, Columbia	12
Bayonet Point, Pasco	12
Orange Lake, Marion	12
Treasure Island, Pinellas	12
Homosassa Springs, Citrus	11
Key Colony Beach, Monroe	11
Highland City, Polk	11
Hurlburt Field, Okaloosa	11
North Venice, Sarasota	11
Penney Farms, Clay	10 10
Unknown, Dade Lake Suzy, Desoto	10
Dowling Park, Suwannee	10
Cedar Key, Levy	10
Lacoochee, Pasco	10
Enterprise, Volusia	10
Hernando Beach, Hernando	9
Indian Lake Estates, Polk	9
Salt Springs, Marion	9
Wabasso, Indian River	9
Branford, Lafayette	9
Reunion, Osceola	9
Bostwick, Putnam	9
Horseshoe Beach, Dixie	9
Missing, Hamilton	9
Micco, Brevard	9
Jacksonville, Unknown	8
Bradley, Polk	8
Sparr, Marion	8
Hialeah, Unknown	8
Lake City, Suwannee	8
Ebro, Washington Plymouth, Orange	8
Aloma, Orange	8
Earleton, Alachua	8
White Springs, Columbia	8
Poinciana, Osceola	8
Eloise, Polk	8
Perdido Key, Escambia	8
Mcintosh, Marion	8
Pasadena, Pinellas	8
Perrine, Dade	8
Venus, Highlands	8
Heathrow, Seminole	8
Goodland, Collier	7
Wahneta, Polk	7
West Delray Beach, Palm Beach	7
Gonzalez, Escambia	7
Saint Marks, Wakulla	7

Data through Oct 8, 2020 verified as of Oct 9, 2020 at 09:25 AM

Data in this report are provisional and subject to change.

City and county	Cases
Tallevast, Manatee	7
Palma Sola, Manatee	7
Loughman, Polk	7
Candler, Marion	7
Hawthorne, Putnam	7
Lake Como, Putnam	7
Little Torch Key, Monroe	6
Cortez, Manatee	6
Boca Grande, Lee	6
Hallandle Beach, Broward	6
Parker, Bay	6
Kissimmee, Orange	6
Long Boat Key, Manatee	6
Champions Gate, Polk	6
Bonifay, Washington	6
Murdock, Charlotte	6
Wausau, Washington	6
Woodville, Leon	6
Homeland, Polk	6
Anna Maria, Manatee	6
Trilby, Pasco	6
Steinhatchee, Dixie	6
Rubonia, Manatee	6
Psl, Unknown	6
Gulf Breeze, Escambia	6
Gulf Hammock, Levy	6
Florida International University, Dade	6
New Smyrna, Volusia	6
Nichols, Polk	6
Evinston, Alachua Babcock Ranch, Lee	6 5
Miromar Lakes, Lee	5
Mayport Naval Station, Duval	5
Nobleton, Hernando	5
Northdale, Hillsborough	5
Port Saint John, Brevard	5
Florida State Univ Admin, Leon	5
Maxville, Duval	5
Pensacola, Unknown	5
Rosemary Beach, Walton	5
Stetson University, Volusia	5
Shady Hills, Pasco	5
Fort Charlotte, Charlotte	5
Ponce De Leon, Walton	5
Maitland, Seminole	5
Yankeetown, Levy	5
Saint George Island, Franklin	5
Forest City, Orange	5
Green Acres, Palm Beach	5
Mango, Hillsborough	5
Pine Hills, Orange	5
Lake Monroe, Seminole	5
Lowell, Marion	5
Apopka, Seminole	5
Ferndale, Lake	5
University Park, Manatee	5
Siesta Key, Sarasota	5
Ridge Manor, Pasco	5
Quail Heights, Dade	4

Data through Oct 8, 2020 verified as of Oct 9, 2020 at 09:25 AM

Data in this report are provisional and subject to change.

	iiiidai ii
City and county	Cases
Saint Lucie West, St. Lucie	4
Ponte Vedra, Duval	4
The Villages, Marion	4
Belleair Bluffs, Pinellas	4
Laud-By-The-Sea, Broward	4
Valkaria, Brevard	4
Shady Grove, Taylor	4
Mayport, Duval	4
Pembroke Park, Broward	4
Florida International Univ, Dade	4
Buckingham, Lee	4
Davenport, Osceola	4
Alturas, Polk	4
Westlake, Palm Beach	4
Long Key, Monroe	4
Redington Shores, Pinellas	4
Bayshore Gardens, Manatee	4
Cudjoe Key, Monroe	4
Ybor City, Hillsborough	4
Ft Pierce, St. Lucie	4
Leisure City, Dade	4
Citrus Hills, Citrus	4
Durant, Hillsborough	4
Oneco, Manatee	4
City Of Sunrise, Broward	4
Fanning Springs, Gilchrist	4
Holder, Citrus	4
Hollywood, Unknown	4
International Service Center, Dade	4
Gulf Stream, Palm Beach	4
Graham, Bradford	4
Westchase, Hillsborough	4
Wakulla Springs, Wakulla Virginia Gardens, Dade	4
	3
Vernon, Bay Indian River Shores, Indian River	3
Mayport Naval Housing, Duval	3
Elfers, Pasco	3
Fpo, Duval	3
Cypress Gardens, Polk	3
Braden River, Manatee	3
Salem, Taylor	3
Mount Plymouth, Lake	3
El Jobean, Charlotte	3
Basinger, Okeechobee	3
Lauderhill, Unknown	3
Roseland, Indian River	3
Point Washington, Walton	3
Mount Dora, Orange	3
West Palm Beach, Unknown	3
High Springs, Gilchrist	3
Cypress, Jackson	3
Clarcona, Orange	3
Sugarloaf, Monroe	3
Pine Castle, Orange	3
Ozona, Pinellas	3
Orchid, Indian River	3
San Carlos Park, Lee	3
Morriston, Marion	3

Data through Oct 8, 2020 verified as of Oct 9, 2020 at 09:25 AM

Data in this report are provisional and subject to change.

	initial ne
City and county	Cases
Miami Gardens, Unknown	3
Longboat Key, Sarasota	3
Lakeshore, Polk	3
Crystal Springs, Pasco	3
Daytona Beach Shores, Volusia	3
Deer Island, Lake	3
Cottondale, Washington	3
Bonita Springs, Collier	3
Grove City, Charlotte	3
Duette, Manatee	3
East Lake, Marion	3
Eglin, Okaloosa	3
Everglades City, Collier	3
Redington Beach, Pinellas	3
Port Salerno, Martin	3
Lealman, Pinellas	3
Margate, Unknown	3
Telogia, Liberty	3
Orlando, Brevard	3
Chokoloskee, Collier	3
Fort Ogden, Desoto	3
Florence Villa, Polk	3
Graceville, Holmes	3
Jacksonville, Clay	3
West Bradenton, Manatee	3
Loxahatchee Groves, Palm Beach	3
Lynbrook, Broward	3
Indian Shores, Pinellas	3
Jensen Beach, St. Lucie	3
Hallandale Beach, Unknown	3
Brooksville, Pasco	3
Captiva, Lee	3
Fort Lauderdale, Unknown	3
Trenton, Levy	3
Putnam Hall, Putnam	3
Orlando, Unknown	3
Ramrod Key, Monroe	3
River Ranch, Polk Port Charlotte, Unknown	2
Seven Springs, Pasco	2
Niceville, Walton	2
None, Dade	2
Palm City, St. Lucie	2
Fairfield, Marion	2
Archer, Levy	2
Upper Key Largo, Monroe	2
Hollywood, Dade	2
Inlet Beach, Bay	2
Grandin, Putnam	2
Clermont, Polk	2
Doctors Inlet, Clay	2
Ludlam, Dade	2
Laurel, Sarasota	2
Oklawaha, Marion	2
Tarpon Springs, Pasco	2
Watersound, Walton	2
Tampa, Pinellas	2
Sunny Hills, Washington	2
Switzerland, St. Johns	2

Data through Oct 8, 2020 verified as of Oct 9, 2020 at 09:25 AM

Data in this report are provisional and subject to change.

	THEIGH THE
City and county	Cases
White City, Gulf	2
Brewton, Escambia	2
Caryville, Holmes	2
Cassadaga, Volusia	2
Lake Harbor, Palm Beach	2
Lanark Village, Franklin	2
Scottsmoor, Brevard	2
Unknown, Orange	2
Madison, Unknown	2
Florida Power & Light Co, Dade	2
Gibsonia, Polk	2
Alligator Point, Wakulla	2
Destin, Unknown	2
Town N Country, Hillsborough	2
Wewahitchka, Calhoun	2
Mesa, Unknown	2
Jacksonville Naval Hospital, Duval	2
Sorrento, Orange	2
Pompano Beach, Unknown	2
Ormond Beach, Flagler	2
Bayou George, Bay	2
Clewiston, Palm Beach	2
Champions Gate, Osceola	2
Yeehaw, Okeechobee	2
Nalcrest, Polk	2
Rocky Point, Hillsborough	2
Deerfield Beach, Unknown	2
Glenwood, Volusia	2
Miccosukee, Leon	2
Milligan, Okaloosa	2
Lamont, Taylor	2
Sugarloaf Key, Monroe	2
Sand Lake, Orange	2
Miramar, Unknown	2
Laurel Hill, Walton	2
Miami, Martin	2
Lake Butler, Bradford	2
Jonesville, Alachua	2
Bella Collina, Lake	
Dade City, Hernando	2
Orange Springs, Marion Oakland Park, Unknown	2
Samoset, Manatee	2
Sarasota, Unknown	2
Union Park, Orange	2
Sunrise, Unknown	2
Hillsboro Beach, Broward	2
Greenville, Taylor	1
Kilgore, Dade	1
Indian Rock Beach, Pinellas	1
Island Grove, Alachua	1
Jupiter Inlet, Palm Beach	1
Bogota, Unknown	1
Dade City, Unknown	1
Crestview, Walton	1
Fernandina, Nassau	1
Suwannee, Dixie	1
Syracuse, Unknown	1
Twentynine Palms, Broward	1

Data through Oct 8, 2020 verified as of Oct 9, 2020 at 09:25 AM

Data in this report are provisional and subject to change.

Those that city is not always received as part of the	iiiidai iid
City and county	Cases
Seguin, Unknown	1
St Cloud, Orange	1
Seacrest, Walton	1
San Fernando, Unknown	1
San Marcos, Unknown	1
Plantation, Leon	1
Pooler, Broward	1
Panomo City, Bay	1
Pensacola, Dade	1
North Porte, Unknown	1
Notrealville, Polk	1
Okeechobi, Unknown	1
Mount, Lake	1
North Port, Manatee	1
North Lauderdale, Unknown	1
Miami, Broward	1
Miamksaohes, Dade	1
Metter, Manatee	1
Mexico Beach, Gulf	1
Miami Dade, Unknown	1
Vernon, Walton	1
Unknown, Manatee	1
Xifamk, Dade	1
Windermere, Unknown	1
East Rockland Key, Monroe	1
Celebration, Orange	1
Fort Lauderdale, Dade	1
Altamonte Springs, Orange Apo, Collier	1
Arcadia, Unknown	1
Astor, Volusia	1
At Large, Broward	1
Austin, Dade	1
Big Torch Key, Monroe	1
Bonifay, Unknown	1
Julington Creek, St. Johns	1
Jupiter Island, Martin	1
Lake Worth, Unknown	1
Jena, Taylor	1
Milford, Bay	1
Mims, Volusia	1
Marathon Shores, Monroe	1
Litchfield Park, Unknown	1
Los Angeles, Orange	1
Na, Dade	1
Okeechobee, Highlands	1
Orange Park, Duval	1
Orlando, Osceola	1
Palatka, Marion	1
Pensacola Naval Hospital, Escambia	1
Saco, Hillsborough	1
Port St Luice, Unknown	1
Port St. Lucie, St. Lucie	1
Seacrest, Bay	1
Stiamk, Dade	1
Tavares, Unknown	1
Temple, Palm Beach	1
Unknown, Duval	1
Venice, Dade	1

Data through Oct 8, 2020 verified as of Oct 9, 2020 at 09:25 AM

Data in this report are provisional and subject to change.

Note that city is not always received as part of the	- Initial fic
City and county	Cases
West Hollywood, Broward	1
Webster, Hernando	1
Weston, Unknown	1
Winnetka, Dade	1
Lakeland, Unknown	1
Kenilworth, Leon	1
Homeless, Hillsborough	1
Homeless, Pinellas	1
Hutchinson Island, St. Lucie	1
Mckinney, Broward	1
Miamc, Dade	1
Layton, Monroe	1
Los Angeles, Dade	1
Hallandale, Unknown	1
Hoclywsod, Dade	1
Garden City, Alachua	1
Franklin, Unknown	1
Downingtown, Hillsborough	1
Coconut Ck, Unknown	1
Carl Fisher, Dade	1
Brooklyn, Lee	1
Apollo Beach, Manatee	1
Alpharetta, Broward	1
Saint Johns, Duval	1
Pass-A-Grille Beach, Pinellas	1
Pensacola Beach, Escambia	1
Red Bay, Holmes	1
Northport, Sarasota	1
Orlo Vista, Orange	1
Other, Dade	1
Tamarac, Dade	1
Town Of Nocatee, St. Johns	1
Unkn, Duval	1
Unknown, Seminole	1
Unknown, Volusia	1
Westville, Walton	1
Venetian Islands, Dade	1
Venice, Manatee	1
Watersound, Bay	1
Wtixrat, Dade	1
Vero Beach, Unknown	1
Unk, Alachua	1
Cincinnati, Dade	1
Cape Haze, Charlotte	1
Branford, Gilchrist	1
Davie, Unknown	1
Alva, Escambia	1
Babcock Ranch, Charlotte	1
Baker, Santa Rosa	1
Duck Key, Monroe	1
Hosford, Calhoun	1
Indian Creek Village, Dade	1
Hialeahgardens, Dade	1
Interlachen, Duval	1
Jacksonville Naval Air Station, Duval	1
Kingsley Lake, Bradford	1
Kissimmee, Unknown	1
Panama City, Unknown	1
Perth Amboy, Hillsborough	1
	_

Data through Oct 8, 2020 verified as of Oct 9, 2020 at 09:25 AM

Data in this report are provisional and subject to change.

City and county	Cases
Punta Gorda, Unknown	1
Saint Lucie Village, St. Lucie	1
Sunrtise, Dade	1
Uknown, Unknown	1
Sharpes, Brevard	1
Mayaguez, Dade	1
Miramar, Dade	1
Jacksonville, Nassau	1
Lucedale, St. Lucie	1
North Fort Myers, Charlotte	1
North Laud, Unknown	1
Oldsrav, Manatee	1
Monroe, Hillsborough	1
Wilbur By The Sea, Volusia	1
Westerville, Hillsborough	1
Unknown Out Of Area, Duval	1
Winterpark, Unknown	1
Chattanooga, Dade	1
Alys Beach, Bay	1
Amelia City, Nassau	1
Apopka, Unknown	1
333, Unknown	1
Bryn Mawr, Palm Beach	1
Bellmore, Orange	1
Greenacres, Unknown	1
Homeless, Dade	1
Hickory, Lee	1
Hialeah, Broward	1
Hallandate Ben, Unknown	1
FI State Lot, Leon	1
Fort Walton Beac, Alachua	1
Fortlauderdale, Unknown	1
Ft Pierce, Unknown	1
Garland, Orange	1
Eustic, Unknown	1
Everett, Dade	1
Ebro, Bay	1
Miamt, Dade	1
Mid Florida, Seminole	1
Melrose, Bradford	1
Live Oak, Columbia	1
Innovation, Pasco	1
Jacksonville, Dade	1
Lauderdale Hill, Unknown	1
Pt St Lucie, St. Lucie	1
San Diego, Unknown	1
N/A, Duval	1
Ocala, Unknown	1
Ocean Breeze, Martin	1
Palm City, Unknown	1
Wimauma, Manatee	1
Wayne, Dade	1
Sea Ranch Lakes, Broward	1
Saint Petersburg, Dade	1
San Pedro Sula, Dade	1
Rosemary Beach, Bay	1
Sumatra, Liberty	1
Opa Locka, Unknown	1
Orange, Orange	1

Data through Oct 8, 2020 verified as of Oct 9, 2020 at 09:25 AM

Data in this report are provisional and subject to change.

Note that city is not always received as part of the	midarin
City and county	Cases
Port Charlotte FI, Unknown	1
Los Angeles, Polk	1
Miami Granders, Dade	1
Green, Clay	1
Fwb, Unknown	1
Gastonia, Polk	1
Goldenrod, Seminole	1
Grand Island, Unknown	1
Hialean, Unknown	1
Hilliard, Dade	1
Holt, Unknown	1
Bartow, Unknown	1
Boca Rotan, Unknown	1
Clermont, Unknown	1
Cornelius, Leon	1
Crestview, Dade	1
Dania, Unknown	1
Darien, Pasco	1
Deltona , Volusia	1
Duke Field Air Force Station, Okaloosa	1
Dunnellon, Levy	1
Weston, Dade	1
Wesley Chapel, Alachua	1
Worthington Springs, Union	1
Tampa Palms, Hillsborough	1
South Daytona Beach, Volusia	1
St.Petersburg, Pinellas	1
Tewksbury, Orange	1
Olustee, Baker	1
Opalocka, Dade	1
Pine Ridge, Citrus	1
Pineland, Lee	1
Riverview, Unknown	1
San Antonio, Unknown	1
Lecanto, Marion	1
Miamf, Dade	1
Okeechobee, St. Lucie	1
Dade City, Hillsborough	1
Dallas, Lee	1
Deland, Lake	1
Estero, Collier	1
Hispanic, St. Lucie	1
Fort Pierce, Martin	1
Kissimmee, Brevard	1
Boca Raton, Unknown	1
Aollywoss, Dade	1
Beverly Beach, Flagler	1
Clermont, Orange	1
Carol Stream, Orange	1
99, Unknown	1
West Villages, Sarasota	1
Coconut Creek, Unknown	1
Fort Myers, Unknown	1
Fort Pierce, Unknown	1
Harrison, Pinellas	1
Hailandale, Unknown	1
Homeless, Polk	1
Immokalee, Lee	1
Los Angeles Ca, Unknown	1
===00.00 00, 01111101111	

Data through Oct 8, 2020 verified as of Oct 9, 2020 at 09:25 AM

Data in this report are provisional and subject to change.

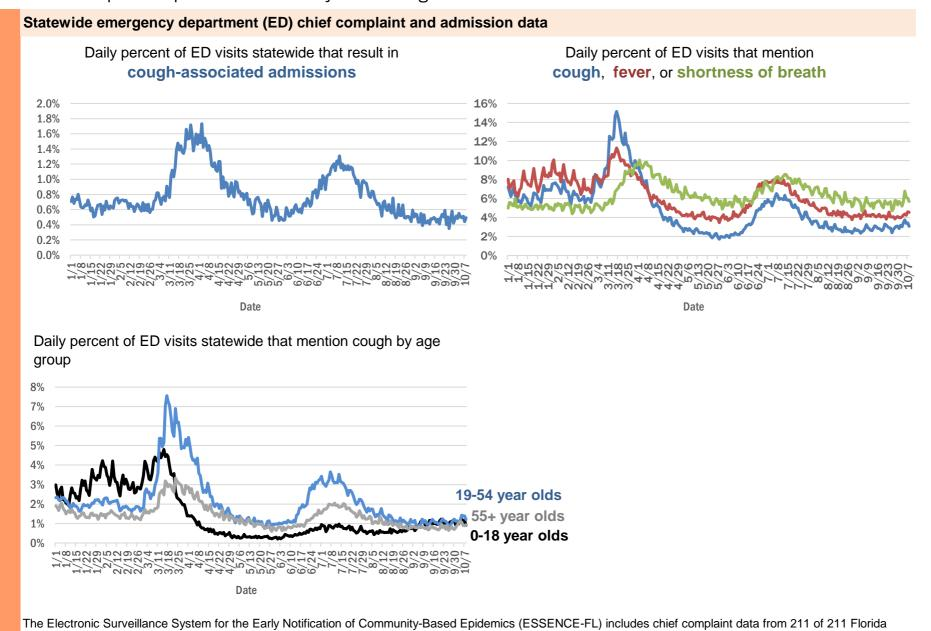
City and county	Cases
Lake Geneva, Clay	1
Peoria, Unknown	1
Orlando, Lake	1
Newark, Broward	1
Middlesburg, Duval	1
Miami, Palm Beach	1
Mount Pleasant, Gadsden	1
South Miami, Unknown	1
Spring Hill , Hernando	1
Unkown, Seminole	1
Washington, Unknown	1
Wekiva Springs, Seminole	1
Port Everglades, Broward	1
Port Saint Lucie, Martin	1
Saint Augusaintine Beach, St. Johns	1
Saint Augustine Beach, St. Johns	1
Total	720,001

#### **COVID-19: additional surveillance information**

Data through Oct 8, 2020 verified as of Oct 9, 2020 at 09:25 AM

Data in this report are provisional and subject to change.

EDs. Data are transmitted electronically to ESSENCE-FL daily or hourly.



# COVID-19: All Florida residents with test results reported

Data through Oct 8, 2020 verified as of Oct 9, 2020 at 09:25 AM

Data in this report are provisional and subject to change.

The table below includes persons with laboratory results that the Department of Health has received electronically or by mail/fax for Florida residents.

electronically or	by mail/fax for	r Florida resident	S.			
County	Awaiting testing	Inconclusive	Negative	Positive	Perc ent posit ive	Total tested
Dade	582	1,985	774,973	172,939	18%	949,897
Broward	118	885	509,831	78,116	13%	588,832
Palm Beach	225	623	334,167	47,232	12%	382,022
Hillsborough	502	528	290,252	43,580	13%	334,360
Orange	421	313	323,790	41,368	11%	365,471
Duval	237	267	257,452	31,308	11%	289,027
Pinellas	15	147	207,972	22,750	10%	230,869
Lee	34	118	129,748	20,847	14%	150,713
Polk	83	118	122,250	20,840	15%	143,208
Collier	48	103	69,468	13,005	16%	82,576
Osceola	225	142	75,905	12,938	15%	88,985
Manatee	14	77	98,778	11,873	11%	110,728
Escambia	7	58	81,164	11,438	12%	92,660
Volusia	105	121	88,268	11,304	11%	99,693
Leon	25	144	81,561	10,805	12%	92,510
Marion	20	112	67,065	10,083	13%	77,260
Brevard	11	62	101,643	9,739	9%	111,444
Pasco	150	58	86,914	9,654	10%	96,626
Seminole	178	70	78,750	9,340	11%	88,160
Alachua	39	31	94,413	8,735	8%	103,179
Sarasota	24	62	90,329	8,498	9%	98,889
St. Lucie	239	53	56,700	8,297	13%	65,050
Lake	196	104	81,127	7,811	9%	89,042
Bay	18	72	29,858	6,131	17%	36,061
St. Johns	15	45	54,966	5,529	9%	60,540
Santa Rosa	39	37	32,753			38,251
Clay	28	29	45,618		11%	51,037
Okaloosa	60	56	34,372	5,280	13%	39,708
Martin	50	47	33,793	5,016		38,856
Columbia	6	56	14,119		22%	18,128
Indian River	47	23	34,798	3,389	9%	38,210
Hernando	4	20	25,893	3,292		29,205
Charlotte	7	40	32,052	3,194	9%	35,286
Gadsden	4	43	14,309	2,944		17,296
Citrus	52	10	24,475	2,903	11%	27,388
Jackson	30	12	14,246	2,897	17%	17,155
Suwannee	4	48	8,848	2,801		11,697
Sumter	30	31	23,492	2,602		26,125
Highlands	13	11	19,768	2,301		22,080
Putnam	19	11	15,989		12%	18,188
Hendry	1	17	8,415	2,101		10,533
Nassau	48	18	20,000	2,072	9%	22,090
Monroe	48	12	16,681	1,889		18,582
Walton	1	36	11,903			13,818
Flagler	10	18	19,511	1,824	9%	21,353
Okeechobee	4	13	9,881	1,627	14%	11,521

# COVID-19: All Florida residents with test results reported

Data through Oct 8, 2020 verified as of Oct 9, 2020 at 09:25 AM

Data in this report are provisional and subject to change.

The table below includes persons with laboratory results that the Department of Health has received electronically or by mail/fax for Florida residents.

County	Awaiting testing	Inconclusive	Negative	Positive	Perc ent posit ive	Total tested
Baker	37	27	6,788	1,603	19%	8,418
Desoto	6	6	9,810	1,594	14%	11,410
Hardee	6	9	6,748	1,432	17%	8,189
Taylor	6	28	5,412	1,379	20%	6,819
Lafayette	4	13	1,496	1,248	45%	2,757
Wakulla	3	43	9,411	1,173	11%	10,627
Bradford	4	20	5,952	1,165	16%	7,137
Washington	12	21	5,954	1,096	15%	7,071
Levy		8	7,888	1,069	12%	8,965
Madison	1	11	5,196	1,018	16%	6,225
Union		17	8,793	1,016	10%	9,826
Gulf	7	6	4,952	884	15%	5,842
Hamilton	1	2	4,751	871	15%	5,624
Dixie		12	4,582	844	16%	5,438
Holmes	2	10	4,651	770	14%	5,431
Franklin	8	13	4,481	658	13%	5,152
Calhoun	1	10	4,429	637	13%	5,076
Glades		1	980	577	37%	1,558
Jefferson		15	3,406	575	14%	3,996
Gilchrist	1	9	4,284	523	11%	4,816
Liberty			3,111	520	14%	3,631
Unknown	1	37	15,235	186	1%	15,458
Total	4,136	7,204	4,776,570	720,001	13%	5,503,775

Data through Oct 8, 2020 verified as of Oct 9, 2020 at 09:25 AM

Data in this report are provisional and subject to change.

Reporting lab	Inconclusive	Negative	Positive	Percent positive	Total
LABORATORY CORPORATION OF AMERICA	1,634	973,989	123,567	11%	1,099,190
QUEST DIAGNOSTICS - TAMPA	7,522	854,829	121,003	12%	983,354
BIO REFERENCE LABORATORIES, INC	7,129	590,806	110,657	16%	708,592
CURATIVE LABS	5,886	387,364	39,565	9%	432,815
GENETWORX	661	390,587	32,880	8%	424,128
REALTOX LABS LLC	3,494	278,798	46,737	14%	329,029
ELABNETWORK	1,056	126,577	10,420	8%	138,053
NORTHWEST LABORATORY	241	118,801	6,377	5%	125,419
MAKO GENOMICS	5,406	97,331	15,953	13%	118,690
ADVENT HEALTH LAB	112	101,440	14,179	12%	115,731
MEDICAL DIAGNOSTIC LABORATORIES	921	93,938	13,516	12%	108,375
KORVALABS, INC	1,240	88,903	4,500	5%	94,643
MAYO CLINIC LABORATORIES	237	83,609	8,246	9%	92,092
RCA LABORATORY SERVICES, LLC		87,037	3,849	4%	90,886
BIOCOLLECTIONS WORLDWIDE, INC	507	72,160	10,366	12%	83,033
BAYCARE LABORATORIES LLC	390	73,112	6,296	8%	79,798
BPHL-JACKSONVILLE	17	68,343	11,200	14%	79,560
MEMORIAL REGIONAL HOSPITAL SOUTH	22	64,943	14,107	18%	79,072
QUEST DIAGNOSTICS NICHOLS INSTITUTE, INC.	353	66,027	8,373	11%	74,753
SACRED HEART HOSPITAL LABORATORY	2	62,931	7,515	11%	70,448
Florida_Hospital	72	60,971	6,073	9%	67,116
HELIX	554	57,214	6,814	11%	64,582
IMPACT HEALTH BIOMETRIC TESTING, INC	468	51,793	6,022	10%	58,283
TAMPA GENERAL HOSPITAL	4	53,182	3,974	7%	57,160
UF PATHLABS	33	53,390	3,726	7%	57,149
ORLANDO REG MED CENTER CLINICAL LAB	534	49,943	6,205	11%	56,682
DIATHERIX LABORATORIES		49,804	6,783	12%	56,587
SUNPATH MEDICAL DIAGNOSTICS LABORATORY	457	46,974	6,860	13%	54,291
BPHL-MIAMI	222	43,006	8,724	17%	51,952
TESTING MATTERS INC		43,928	5,373	11%	49,301
ARUP LABORATORIES	6	43,878	2,699	6%	46,583
BPHL-TAMPA (SPECTRUM BLVD)	45	39,596	6,269	14%	45,910
JACKSON MEMORIAL HOSPITAL CLINICAL LAB	79	35,023	7,417	17%	42,519
VIRACOR-EUROFINS LABORATORIES		31,484	9,158	23%	40,642
ST VINCENT'S MEDICAL CENTER - RIVERSIDE	1	35,759	3,998	10%	39,758
AMERICAN HEALTH ASSOCIATES	8	36,727	3,010	8%	39,745
SHANDS AT THE UNIVERSITY OF FLORIDA	250	36,224	2,062	5%	38,536
LAKELAND REGIONAL MEDICAL CENTER	97	32,554	3,637	10%	36,288
AIT LABORATORIES		30,987	3,411	10%	34,398
AKESOGEN		26,311	3,977	13%	30,288
TALLAHASSEE MEMORIAL HOSPITAL	105	24,368	2,888	11%	27,361
BAPTIST MEDICAL CENTER JACKSONVILLE	4	24,051	1,559	6%	25,614
CAPE CORAL HOSPITAL CLINICAL LABORATORY	3	21,183	3,390	14%	24,576
WALGREENS	16	20,322	3,566	15%	23,904
FULGENT DIAGNOSTICS LABORATORY	390	21,402	1,343	6%	23,135
BAPTIST HOSPITAL OF MIAMI CLINICAL LABORATORY	53	19,691	3,371	15%	23,115

Data through Oct 8, 2020 verified as of Oct 9, 2020 at 09:25 AM

Data in this report are provisional and subject to change.

Reporting lab	Inconclusive	Negative	Positive	Percent positive	Total
SHANDS JACKSONVILLE MEDICAL CENTER INC	33	18,446	1,622	8%	20,101
APPLIED INGENUITY DIAGNOSTICS LLC		19,020	975	5%	19,995
SARASOTA MEMORIAL HOSPITAL MAIN LAB	12	17,632	1,243	7%	18,887
UNIVERSITY OF MIAMI HOSPITAL	10	16,772	1,970	11%	18,752
ECCO LAB GROUP CO	331	14,498	3,245	18%	18,074
ADVENTHEALTH DAYTONA BEACH	32	16,680	1,199	7%	17,911
LAB DIAGNOSTICS LLC	349	11,534	5,064	30%	16,947
FLORIDA HOSPITAL - TAMPA	37	15,415	1,432	8%	16,884
STATLAB_MOBILE	1	14,786	1,515	9%	16,302
NICKLAUS CHILDREN'S HOSPITAL	41	13,301	2,531	16%	15,873
MILLENNIUM PHYSICIAN GROUP	1	13,154	2,335	15%	15,490
MOUNT SINAI MEDICAL CENTER	7	13,990	1,440	9%	15,437
ACCESS DX LABORATORY	162	13,472	1,527	10%	15,161
PALMETTO GENERAL HOSPITAL LAB	3	12,064	3,024	20%	15,091
ST JOSEPHS HOSPITAL LABORATORY	12	13,014	1,807	12%	14,833
NORTH FLORIDA REGIONAL MEDICAL CENTER		13,071	1,459	10%	14,530
NAPLES COMMUNITY HOSPITAL	52	12,987	1,432	10%	14,471
BIOCERNA LABS	436	12,193	1,768	12%	14,397
SOUTH MIAMI HOSPITAL LAB	27	11,837	1,459	11%	13,323
BRANDON REGIONAL HOSPITAL		11,111	1,708	13%	12,819
ABL MEDICAL CARE LLC	1	11,596	1,145	9%	12,742
JFK MEDICAL CENTER LAB	1	10,921	1,708	14%	12,630
CLEVELAND CLINIC HOSPITAL LAB	4	11,131	1,239	10%	12,374
SAINT MARY'S MEDICAL CENTER	18	10,538	1,428	12%	11,984
JUPITER MEDICAL CENTER LAB	43	10,774	1,149	10%	11,966
DRS CLACK SPENCER WHITE & MCCORMACK PA D/B/A		10,596	946	8%	11,542
INTEGRATED REGIONAL LABORATORIES LLP		9,768	1,656	14%	11,424
INDIAN RIVER MEDICAL CENTER LAB		10,774	623	5%	11,397
FLORIDA HOSPITAL WATERMAN LABORATORY	70	9,719	776	7%	10,565
MORTON PLANT HOSPITAL-ADLER INSTITUTE	8	9,784	699	7%	10,491
LARKIN COMMUNITY HOSPITAL INC DBA CARDIOTROPIC		6,822	3,624	35%	10,446
QUEST DIAGNOSTICS INFECTIOUS DISEASE INC	64	8,443	1,798	17%	10,305
QUEST NEW ENGLAND	35	9,168	1,016	10%	10,219
WELLINGTON REGIONAL MED CTR LAB	4	8,911	1,241	12%	10,219
LEESBURG REGIONAL MEDICAL CENTER	4	8,894	945	10%	9,839
PANCARE OF FLORIDA INC		8,593	787	8%	9,380
	15				
HOMESTEAD HOSPITAL CLINICAL LABORATORY	15	7,394	1,794	19%	9,203
MEMORIAL REGIONAL HOSPITAL CLINICAL LABORATORY	9	8,382	597	7%	8,988
ARNOLD PALMER MEDICAL CENTER CLINICAL LAB		8,679	296	3%	8,975
COAST DIAGNOSTICS LLC	25	8,352	579	6%	8,956
LABCORP BURLINGTON (LPP)	4	8,368	461	5%	8,833
OSCEOLA REGIONAL MEDICAL CENTER	1	7,217	1,197	14%	8,415
DELRAY MEDICAL CENTER	3	7,496	816	10%	8,315
WEST KENDALL BAPTIST HOSPITAL LABORATORY	6	6,739	1,559	19%	8,304

Data through Oct 8, 2020 verified as of Oct 9, 2020 at 09:25 AM

Data in this report are provisional and subject to change.

Reporting lab	Inconclusive	Negative	Positive	Percent positive	Tota
LAWNWOOD REGIONAL MEDICAL CENTER	1	7,190	1,069	13%	8,260
LARKIN COMMUNITY HOSPITAL	10	6,987	1,181	14%	8,178
BOSTON HEART DIAGNOSTICS CORP		6,896	1,097	14%	7,993
RUTGERS CLINICAL GENOMICS LABORATORY	34	7,658	266	3%	7,958
PATIENTS FIRST LAKE ELLA MEDICAL CENTER PA		5,816	1,995	26%	7,811
MEMORIAL HOSPITAL JACKSONVILLE	8	6,263	1,503	19%	7,774
ST ANTHONY'S HOSPITAL LAB	11	6,919	824	11%	7,754
WINTER HAVEN HOSPITAL CLINICAL LABORATORY	3	6,508	1,171	15%	7,682
EXACT SCIENCES LABORATORIES		7,189	464	6%	7,653
Lee Memorial Hospital		5,965	1,684	22%	7,649
BAPTIST MEDICAL CENTER SOUTH		7,032	511	7%	7,543
INGENIOUS PERSONALIZED MEDICINE	65	5,971	1,436	19%	7,472
AEGIS SCIENCES CORPORATION	30	6,594	622	9%	7,246
BETHESDA HOSPITAL EAST		6,561	658	9%	7,219
GOOD SAMARITAN MEDICAL CENTER LAB	1	6,166	1,002	14%	7,169
REAL DIAGNOSTICS	77	6,574	492	7%	7,143
ORANGE PARK MEDICAL CENTER	9	5,636	1,299	19%	6,944
ST JOSEPHS HOSPITAL	7	6,106	820	12%	6,933
MEASE COUNTRYSIDE LAB	1	6,307	600	9%	6,908
BAPTIST HOSPITAL OF MIAMI MOLECULAR DIAGNOSTICS	58	5,869	847	13%	6,774
AVECINA MEDICAL OAKLEAF	3		686	10%	
		5,990			6,679
PRIVA PATH LABS	18	6,342	262	4%	6,622
QUEST DIAGNOSTICS - WEST HILLS	21	6,326	247	4%	6,594
GULF COAST MEDICAL CENTER MICROLAB		5,085	1,474	22%	6,559
LUMINUS DIAGNOSTICS		6,009	521	8%	6,530
QUEST DIAGNOSTICS	4	5,979	477	7%	6,460
HALIFAX MEDICAL CENTER LAB	31	5,426	885	14%	6,342
AVECINA MEDICAL - SOUTHSIDE BLVD	17	6,095	206	3%	6,318
FLORIDA HOSPITAL HEARTLAND MED CTR CLINICAL LAB	33	5,599	655	10%	6,287
THE VILLAGES REGIONAL HOSPITAL		5,819	432	7%	6,251
WEST FLORIDA HOSPITAL LAB		5,019	1,172	19%	6,191
WEST BOCA MEDICAL CENTER LAB		5,585	529	9%	6,114
MANATEE MEMORIAL HARDRATORY	4	5,537	529	9%	6,066
BAPTIST HOSPITAL LABORATORY  ADVENTHEALTH WESLEY CHAPEL	4	5,146	898	15%	6,048
CORAL GABLES HOSPITAL CLINICAL LABORATORY	14	5,536 4,766	436 1,151	7% 19%	5,986 5,917
LARGO MEDICAL CENTER		5,256	660	11%	5,917
	1				5,910
					5,823
	_		496	9%	5,805
		4,802	957	17%	5,759
			626	11%	5,738
	3	4,706	963	17%	5,672
QUEST DIAGNOSTICS NICHOLS INSTITUTE - SJC (ELR)	34	4,873	764	13%	5,671
		4,426	1,095	20%	5,521
NORTHWEST MEDICAL CENTER  WESTSIDE REGIONAL MED CTR  PALM BEACH GARDENS MEDICAL CTR LAB  HEALTH PARK MEDICAL CENTER CLINICAL LAB  OAK HILL HOSPITAL  DOCTORS HOSPITAL  QUEST DIAGNOSTICS NICHOLS INSTITUTE - SJC (ELR)  Capital Regional Medical Ctr		5,112 4,706 4,873	957 626 963 764	17% 11% 17% 13%	5 5 5 5 5

Data through Oct 8, 2020 verified as of Oct 9, 2020 at 09:25 AM

Data in this report are provisional and subject to change.

Reporting lab	Inconclusive	Negative	Positive	Percent positive	Total
MERCY HOSPITAL A CAMPUS OF PLANTATION GEN HOSP LAB	1	4,253	1,207	22%	5,461
GENESIS REFERENCE LABORATORIES		5,040	392	7%	5,432
NCH NORTH NAPLES HOSPITAL LAB	11	4,702	696	13%	5,409
FLORIDA HOSPITAL FLAGLER	29	5,025	344	6%	5,398
AVENTURA HOSPITAL LAB		4,077	1,176	22%	5,253
INFORM DIAGNOSTICS, INC		4,943	255	5%	5,198
PALMS WEST HOSPITAL LAB	2	4,168	935	18%	5,105
FLORIDA HOSPITAL ZEPHYRHILLS	10	4,732	344	7%	5,086
FLORIDA MEDICAL CENTER - A CAMPUS OF NORTH SHORE	2	4,392	655	13%	5,049
MARTIN HOSPITAL SOUTH LAB		4,763	279	6%	5,042
BLAKE MEDICAL CENTER		4,239	791	16%	5,030
CORAL SPRINGS MED CTR		4,546	477	9%	5,023
PWN HEALTH	11	3,992	1,015	20%	5,018
NORTH SHORE MEDICAL CENTER		4,024	972	19%	4,996
BROWARD HEALTH NORTH CLINICAL LABORATORY		4,296	617	13%	4,913
UHEALTH CORAL GABLES/LENNAR MED CTR		4,687	183	4%	4,870
FLORIDA HOSPITAL DELAND	10	4,163	675	14%	4,848
FLORIDA HOSPITAL OF CARROLLWOOD	22	4,252	550	11%	4,824
REGIONAL MEDCIAL CENTER BAYONET POINT	2	4,473	347	7%	4,822
AVECINA MEDICAL JULINGTON	5	4,147	575	12%	4,727
NEMOURS CHILDRENS HOSPITAL		4,576	138	3%	4,714
MEDICAL CENTER OF TRINITY CLINICAL LABORATORY		4,146	564	12%	4,710
PLANTATION GENERAL HOSPITAL		3,733	916	20%	4,649
CLEVELAND CLINIC MARTIN SOUTH HOSPITAL		4,237	386	8%	4,623
NORTHSIDE HOSPITAL AND HEART INSTITUTE		3,984	510	11%	4,494
ACCESS MEDICAL LABORATORIES		2,911	1,548	35%	4,459
LAKE CITY MEDICAL CENTER		3,453	984	22%	4,437
MEMORIAL HOSPITAL WEST LABORATORY SERVICES	13	3,949	441	10%	4,403
BAYFRONT MEDICAL CENTER	13	3,320	1,003	23%	4,336
CLEVELAND CLINIC TRADITION HOSPITAL		3,946	293	7%	4,239
ALL CHILDREN'S HOSPITAL LAB		4,015	216	5%	4,231
NIGHT LITE PEDIATRICS	4	3,169	1,049	25%	4,222
MOFFITT CANCER CENTER	6	4,101	74	2%	4,181
DR. P. PHILLIPS HOSPITAL		4,000	166	4%	4,166
VISTA CLINICAL	2	2,171	1,971	48%	4,144
OCALA REGIONAL MEDICAL CENTER		3,614	500	12%	4,114
FULGENT DIAGNOSTICS	91	3,748	245	6%	4,084
BAPTIST MEDICAL CENTER - BEACHES		3,816	253	6%	4,069
NIGHT LITE PEDIATRICS URGENT CARE	1	3,608	431	11%	4,040
CENTRAL FLORIDA REGIONAL HOSPITAL		3,544	456	11%	4,000
CARDIOTROPIC LABS	83	3,114	724	18%	3,921
HOLY CROSS HOSPITAL CLINICAL LAB	1	3,746	104	3%	3,851
HEALTHQUEST ESOTERICS		2,776	1,051	27%	3,827
LEON MEDICAL CENTERS LLC		3,150	665	17%	3,815
MORTON PLANT-MEASE	1	3,510	270	7%	3,781
		, - = -			-,
GULF COAST MEDICAL CENTER LAB		2,993	756	20%	3,749

Data through Oct 8, 2020 verified as of Oct 9, 2020 at 09:25 AM

Data in this report are provisional and subject to change.

Reporting lab	Inconclusive	Negative	Positive	Percent positive	Total
NONA SCIENTIFIC	3	3,040	572	16%	3,615
IMPERIAL POINT MEDICAL CENTER		3,304	301	8%	3,605
LAKEWOOD RANCH MEDICAL CENTER		3,308	278	8%	3,586
UNITED CLINICAL LABORATORY LLC	2	2,779	785	22%	3,566
SOUTH LAKE HOSPITAL		3,383	171	5%	3,554
NEW YORK STATE ELR - SUNRISE MEDICAL LABORATORIES		3,364	79	2%	3,443
ST LUCIE MEDICAL CENTER		2,781	640	19%	3,421
POINCIANA MEDICAL CENTER		2,567	820	24%	3,387
WEST MARION COMMUINITY HOSPTIAL LAB		2,964	422	12%	3,386
FLORIDA HOSPITAL FISH MEMORIAL	18	2,939	405	12%	3,362
SOUTH FLORIDA BAPTIST HOSPITAL MICRO	1	2,881	457	14%	3,339
BAPTIST MEDICAL CENTER - NASSAU		3,092	151	5%	3,243
ANNE BATES LEACH EYE HOSPITAL/ ABLEH MICROBIOLOGY LABORATORY		3,168	62	2%	3,230
SOUTH SEMINOLE HOSPITAL LABORATORY		3,085	112	4%	3,197
WEST PALM HOSPITAL LAB		2,686	367	12%	3,053
STS LAB 2 LLC	1	3,029	13	0%	3,043
AVERO DIAGNOSTICS - IRVING		2,825	173	6%	2,998
PHYSICIANS REGIONAL MEDICAL CENTER - PINE RIDGE RD		2,465	525	18%	2,990
FLORIDA HOSPITAL NORTH PINELLAS	11	2,766	199	7%	2,976
WALGREENS OAKLAND PARK	5	2,669	273	9%	2,947
WESTCHESTER HOSPITAL	23	2,420	456	16%	2,899
UNIVERSITY HOSPITAL AND MEDICAL CENTER		2,189	669	23%	2,858
HIALEAH HOSPITAL	4	2,262	554	20%	2,820
QUEST DIAGNOSTICS - ATLANTA	4	2,476	319	11%	2,799
GENE BY GENE, GENOMICS RESEARCH CENTER LAB	34	2,662	74	3%	2,770
CLEVELAND CLINIC MARTIN NORTH HOSPITAL		2,445	277	10%	2,722
MEMORIAL HOSPITAL MICRO		2,450	241	9%	2,691
LABSTAT LLC	1	2,563	30	1%	2,594
HOLIDAY CVS LLC		2,512	80	3%	2,592
MEDCOMP SCIENCES LLC	29	1,300	1,236	48%	2,565
ST PETERSBURG GENERAL HOSPITAL		2,002	515	20%	2,517
FORT WALTON BEACH MEDICAL CENTER		2,130	352	14%	2,482
ADVENTHEALTH OCALA LABORATORY		2,064	380	16%	2,444
BAPTIST NORTH EMERGENCY CENTER		1,882	549	23%	2,431
WALGREEN CO	2	2,114	280	12%	2,396
MEMORIAL HOSPITAL- MIRAMAR	11	2,169	181	8%	2,361
MEASE DUNEDIN HOSPITAL	4	2,126	207	9%	2,337
RAULERSON HOSPITAL		1,912	375	16%	2,287
QUEST DIAGNOSTICS LENEXA	19	2,043	207	9%	2,269
OVIEDO MEDICAL CENTER		1,936	322	14%	2,258
DOCTORS HOSPITAL OF SARASOTA CLINICAL LABORATORY		1,971	215	10%	2,186
CITRUS MEMORIAL HOSPITAL LABORATORY		1,964	192	9%	2,156
UNKNOWN	2	1,661	436	21%	2,099
PUTNAM COMMUNITY MEDICAL CENTER		1,752	258	13%	2,010
ARCPOINT LABS - FORT MYERS	2	1,811	192	10%	2,005
PALMS OF PASADENA HOSPITAL		1,741	247	12%	1,988
LEE HEALTH COCONUT POINT CLINICAL LAB	2	1,564	366	19%	1,932

Data through Oct 8, 2020 verified as of Oct 9, 2020 at 09:25 AM

Data in this report are provisional and subject to change.

Reporting lab	Inconclusive	Negative	Positive	Percent positive	Total
GENOVA DIAGNOSTICS LABORATORY	5	1,837	88	5%	1,930
MEMORIAL HOSPITAL PEMBROKE	3	1,700	219	11%	1,922
BETHESDA HOSPITAL WEST		1,749	169	9%	1,918
P4 CLINICAL, LLC	28	1,674	200	11%	1,902
SOUTH BAY HOSPITAL MICRO		1,601	282	15%	1,883
WATSON CLINIC LLP MAIN		1,394	487	26%	1,881
TWIN CITIES HOSPITAL	1	1,667	169	9%	1,837
LOWER KEYS MEDICAL CENTER		1,602	159	9%	1,761
FLORIDA LABORATORY ANALYSIS		1,453	275	16%	1,728
BARTOW REGIONAL MEDICAL CENTER	1	1,489	233	14%	1,723
DOC SMILEY'S URGENT CARE		1,563	137	8%	1,700
SYNERGY LABORATORIES	7	1,480	160	10%	1,647
PHYSICIANS REGIONAL MEDICAL CENTER - COLLIER BLVD	1	1,271	358	22%	1,630
LAKESIDE MEDICAL CENTER		1,227	399	25%	1,626
CLARITY LAB SOLUTIONS		1,460	161	10%	1,621
MIDWAY SPECIALTY CARE CENTER DIAGNOSTICS	20	1,462	90	6%	1,572
UNIVERSITY OF MIAMI HOSPITAL & CLINICS	2	1,464	73	5%	1,539
OPTEO LABORATORY		1,506	31	2%	1,537
BMCT Molecular Diagnostics Subsection		1,279	255	17%	1,534
SACRED HEART-EMERALD COAST		1,268	210	14%	1,478
QUEST DIAGNOSTICS WOOD DALE	3	1,370	101	7%	1,474
WALGREENS ORLANDO		1,276	154	11%	1,430
QUEST DIAGNOSTICS - MIRAMAR	6	374	1,036	73%	1,416
HIGHLANDS REGIONAL MEDICAL CENTER		1,171	240	17%	1,411
AVENTUS BIOLABS	1	854	548	39%	1,403
AMELIA URGENT CARE		977	409	30%	1,386
SELECT LABORATORIES MARION COUNTY, LLC.	2	1,270	101	7%	1,373
GULF BREEZE HOSPITAL LAB	2	1,211	159	12%	1,372
PATIENTS CHOICE LABORATORIES		806	537	40%	1,343
ST VINCENT'S MEDICAL CENTER - SOUTHSIDE		1,308	32	2%	1,340
VIKOR SCIENTIFIC	2	817	483	37%	1,302
ACUTIS DIAGNOSTICS	15	1,141	142	11%	1,298
MINUTECLINIC LLC #3703		1,140	127	10%	1,267
MARINERS HOSPITAL		1,154	110	9%	1,264
UHEALTH DEERFIELD BEACH/UMSYLVESTER DEERFIELD BEACH LABORATORY	3	1,214	45	4%	1,262
LABCORP	1	778	461	37%	1,240
CLINICORE		1,124	91	7%	1,215
LABCORP RTP	3	432	759	64%	1,194
BAPTIST EMERGENCY CENTER OAKLEAF		988	196	17%	1,184
ENGLEWOOD COMMUNITY HOSPITAL		1,025	84	8%	1,109
BAPTIST HEALTH EMERGENCY CENTER COUNTRY WALK	1	930	175	16%	1,106
CENTRA CARE – WATERFORD LAKES		865	240	22%	1,105
FLOWERS HOSPITAL		996	105	10%	1,101
BAPTIST EMERGENCY CENTER CLAY		968	130	12%	1,098
ATLANTIS URGENT CARE	1	661	425	39%	1,087
DESOTO MEMORIAL HOSPITAL CLINICAL LABORATORY	3	919	164	15%	1,086
ORLANDO VA MEDICAL CENTER		859	224	21%	1,083
					,

Data through Oct 8, 2020 verified as of Oct 9, 2020 at 09:25 AM

Data in this report are provisional and subject to change.

Reporting lab	Inconclusive	Negative	Positive	Percent positive	Total
URGENT CARE CURE	2	989	86	8%	1,077
INDIAN RIVER PATHOLOGY LLC		956	80	8%	1,036
AVECINA MEDICAL		738	261	26%	999
TALLAHASSEE PRIMARY CARE ASSOCIATES		913	82	8%	995
LMHS		902	83	8%	985
PHYSICIANS STAT LAB		242	716	75%	958
MEDICAL DNA LABS LLC	2	908	43	5%	953
PATHNOSTICS		84	824	91%	908
ASSURANCE SCIENTIFIC LABORATORIES	1	733	173	19%	907
ADVANCE MEDICAL OF NAPLES		152	744	83%	896
JACKSON HOSPITAL CLINICAL LABORATORY		778	115	13%	893
TAMPA COMMUNITY HOSPITAL		698	192	22%	890
NEW YORK STATE ELR - NORTH SHORE LONG ISLAND JEWISH HEALTH		825	34	4%	859
MINUTECLINIC		759	83	10%	842
ASSOCIATED PATHOLOGISTS, LLC	3	693	142	17%	838
EGLIN AIRFORCE BASE LAB		510	320	39%	830
FLORIDA HOSPITAL ORLANDO		742	74	9%	816
SANTA ROSA MEDICAL CENTER		569	244	30%	813
BAYFRONT HEALTH SEVEN RIVERS		800	13	2%	813
LAB24 INC	3	182	626	77%	811
CAPSTONE HEALTHCARE		535	271	34%	806
ST VINCENTS CLAY COUNTY		775	26	3%	801
NXGEN MDX LLC	3	722	69	9%	794
THE CENTER FOR URGENT CARE		598	184	24%	782
BARDMOOR LABORATORY	1	680	96	12%	777
CARDIOPATH	1	687	75	10%	763
NEW YORK STATE ELR - NYU HOSPITALS CENTER CLINICAL LABORATORIES		723	16	2%	739
CENTRA CARE SAINT CLOUD		649	75	10%	724
MARTIN MEMORIAL LABORATORY AT ST LUCIE WEST		652	65	9%	717
DYNIX DIAGNOSTICS	2	504	202	29%	708
VAMC ORLANDO		304	392	56%	696
NCH NORTHEAST	5	483	207	30%	695
QUEST	5	177	482	73%	664
TOM LEE COMMUNITY HEALTH CENTER		395	266	40%	661
NONE		283	374	57%	657
STEWARD REFERENCE LABORATORY		408	238	37%	646
NORTH FLORIDA PEDIATRICS-TALLAHASSEE		595	46	7%	641
PHAROS HEALTH		497	142	22%	639
HISTOPATHOLOGY SERVICES, LLC		556	77	12%	633
MINUTECLINIC LLC		563	64	10%	627
SCIONLAB SERVICES LLC	1	599	19	3%	619
LEE MEMORIAL HOSPITAL LAB	_		618	100%	618
SUNRISE MEDICAL LABORATORIES	2	412	196	32%	610
ARCPOINT LABS OF TAMPA		496	113	19%	609
PATIENTS FIRST - MAHAN DRIVE		164	433	73%	597
	1	561	28	5%	590
MEMORIAL HOSPITAL WEST					

Data through Oct 8, 2020 verified as of Oct 9, 2020 at 09:25 AM

Data in this report are provisional and subject to change.

Reporting lab	Inconclusive	Negative	Positive	Percent positive	Total
NCH HEALTHCARE SYSTEM MICROBIOLOGY LAB		1	578	100%	579
HOLIDAY CVS LLC DBA CVSPHARMACY #5155		544	15	3%	559
EMERGENCY PHYSICIANS MEDICAL CENTER		2	554	100%	556
MAVERICK LABS		401	154	28%	555
PREMIER MEDICAL LABORATORY SERVICES	1	355	198	36%	554
NEW YORK STATE ELR - LENCO MEDICAL LABORATORY		537	17	3%	554
AMELIA EXPRESS CARE		398	153	28%	551
BAPTIST MEDICAL PLAZA AT WEST KENDALL		456	93	17%	549
ADVENT HEALTH CENTRA CARE: WATERFORD LAKES		464	83	15%	547
QUEST DIAGNOSTICS - IRVING	10	353	178	33%	541
CLINICAL REFERENCE LABORATORY		517	16	3%	533
EXPRESS GENE MOLECULAR DIAGNOSTIC LABORATORY		2	522	100%	524
HOLY CROSS HOSPITAL LABORATORY			522	100%	522
UAB HIGHLANDS LABORATORY		517	4	1%	521
LAB CORP	1	236	276	54%	513
MEDARBOR DIAGNOSTICS	1	2	508	99%	511
SOUTHEAST ALABAMA MEDICAL CENT		451	44	9%	495
EPN URGENT CARE NAPLES		453	42	8%	495
LABTECH DIAGNOSTIC		295	199	40%	494
ADVENT HEALTH CENTRA CARE		224	266	54%	490
NEW YORK STATE ELR - DEPARTMENT OF CLINICAL LABS		481	5	1%	486
ECCOLAB GROUP	1	109	344	76%	454
COASTAL MED URGENT CARE		103	344	77%	447
PANCARE OF FLORIDA, INC			445	100%	445
BAPTIST MEDICAL PLAZA AT COUNTRY WALK		369	74	17%	443
NCF DIAGNOSTICS & DNA TECHNOLOGIES	11	143	286	65%	440
POINT OF CARE TESTING SITE		409	14	3%	423
KD MEDICAL CHOICE LLC		419	1	0%	420
ORLANDO VETERANS AFFAIRS MEDICAL CENTER		112	308	73%	420
ACCESS MEDICAL LABS		252	166	40%	418
JAY HOSPITAL CLINICAL LABORATORY		313	99	24%	412
NITE LITE PEDIATRICS		188	221	54%	409
TEMPUS CLINICAL LABORATORY	1	375	27	7%	403
COASTAL LABORATORIES		329	70	18%	399
CLARITY LABS		336	62	16%	398
HEALTHLINK DIAGNOSTIC LABORATORIES		274	123	31%	397
QUEST DIAGNOSTICS NICHOLS INSTITUTE	5	374	17	4%	396
MICROGEN DX		136	257	65%	393
GESSLER CLINIC		99	286	74%	385
BAPTIST MD ANDERSON CANCER CENTER		380	3	1%	383
MEMORIAL PEMBROKE 24/7 CARE CENTER		285	94	25%	379
DAVITA LABS		338	35	9%	373
FLORIDA MEDICAL CLINIC		260	105	29%	365
NEW YORK STATE ELR - MOUNT SINAI LABORATORY		350	15	4%	365
		300	63	17%	363
BAPTIST MEDICAL PLAZA AT WESTCHESTER		000		1170	505
BAPTIST MEDICAL PLAZA AT WESTCHESTER SHORELINE PHYSICIAN GROUP		240	121	34%	361

Data through Oct 8, 2020 verified as of Oct 9, 2020 at 09:25 AM

Data in this report are provisional and subject to change.

Reporting lab	Inconclusive	Negative	Positive	Percent positive	Total
INFORM DIAGNOSTICS		349	4	1%	353
LABCORP TAMPA	1	53	298	85%	352
VENICE REGIONAL MEDICAL CENTER		307	44	13%	351
AMERICAN FAMILY CARE PACE		262	86	25%	348
ANGEL KIDS PEDIATRICS		314	33	10%	347
FLAGLER HOSPITAL	6	20	320	92%	346
GULF COAST MOLECULAR LABORATORIES	10	273	62	18%	345
BAYA URGENT CARE		4	341	99%	345
HENDRY REGIONAL MEDICAL CENTER		103	240	70%	343
SELECT REFERENCE LABORATORIES, LLC	1	325	11	3%	337
PENSACOLA PEDIATRICS		277	54	16%	331
MOLECULAR INFECTIOUS DISEASES		320	6	2%	326
VETERANS AFFAIRS MEDICAL CENTER LAB		13	311	96%	324
ISPM LABS, LLC DBA CAPSTONE DIAGNOSTICS, LLC		323			323
MINI ER ADULT AND PEDIATRIC URGENT CARE		263	57	18%	320
SANTA ROSA MEDICAL CENTER CLINICAL LAB		280	36	11%	316
THERADOC		152	163	52%	315
HOLMES REGIONAL MEDICAL CENTER		4	306	99%	310
GENUS3		293	15	5%	308
HOLIDAY CVS LLC DBA CVS PHARMACY #5154		300	5	2%	305
NEW YORK STATE ELR - NEW YORK HOSPITAL LABORATORIES	1	294	9	3%	304
NEW PLANT CITY FAMILY CARE	1	155	142	48%	298
CORE DIAGNOSTIC LABORATORIES LLC		220	76	26%	296
VENICE REGIONAL MEDICAL LAB SERVICES		234	59	20%	293
VERITOR		263	29	10%	292
BAPTIST MEDICAL PLAZA AT MIAMI LAKES		230	61	21%	291
NEW YORK STATE ELR - NEW YORK PRESBYTERIAN HOSPITAL CUMC CLINICAL		276	13	4%	289
NEW YORK STATE ELR - ENZO CLINICAL LABS INC	1	283	3	1%	287
SMA SPECIALITY MEDICAL LAB		67	220	77%	287
BAPTIST MEDICAL PLAZA AT DORAL URGENT CARE CENTER		208	72	26%	280
BAYFRONT HEALTH PORT CHARLOTTE CLINICAL LAB		257	21	8%	278
SANFORD REFERENCE LAB		266	11	4%	277
MY CLINICAL LAB		202	72	26%	274
EUROFINS NTD, LLC		241	30	11%	271
ADVENT HEALTH -TAMPA		100	169	63%	269
ST CLOUD REGIONAL MEDICAL CENTER		160	108	40%	268
AUBURN UNIVERSITY MEDICAL CLINIC		207	60	22%	267
GENESIS MEDICAL LABORATORY MIAMI FL.		80	185	70%	265
FLO-MEDILAB SERVICES		81	184	69%	265
LABSTAT		101	163	62%	264
MINUTECLINIC, LLC DBA MINUTECLINIC #4717		256	4	2%	260
ADVENTHEALTH LAB		20	239	92%	259
FLORIDA WOMAN CARE LABORATORY LLC		232	26	10%	258
HEALTHLINK DIAGNOSTIC LABORATORIES INC		228	28	11%	256
SEBASTIAN RIVER MEDICAL CENTER		186	64	26%	250
TYNDALL AFB		231	17	7%	248
ARCPOINT LABS OF WEST PALM BEACH		2	243	99%	245

Data through Oct 8, 2020 verified as of Oct 9, 2020 at 09:25 AM

Data in this report are provisional and subject to change.

MACDILA JEB STH MEDICAL GROUP   236   27   238   22   22   238	Reporting lab	Inconclusive	Negative	Positive	Percent positive	Total
NEMERACHEN PEDIATRICS	AMERICA FAMILY CARE		218	26	11%	244
SACRED FART HOSPITAL ON THE GULF         173         67         284         2           PLANTATION BAY REHABILITATION CENTER         23         5         24         2           AMBES A HABLEY TERRAS MICRO LAB         1         144         90         38%         2           MIDWAY SPECIALTY CARE CENTER         1         144         90         38%         2           LEFE CARE CENTER OF ORANGE PARK         227         7         218         97%         2           BAY PINS SWANG CLINGAL LABORATORYY         7         218         97%         2           BILLET HABLES SANGA CLINGAL LABORATORYY         8         162         155         54%         2           BILLET HABLES SCRITIAL LABORATORY         156         186         128         57%         2           QUALITOX LABORATORY INC         151         6         3%         2           SANTA ROSA CENTER FOR REHABILITATION AND HEALING         219         2         146         43         3         2           BOCA BIOLISTICS ERSERENCE LABORATORY         2         13         67         40%         2           BOCA BIOLISTICS ERSERENCE LABORATORY         2         14         34         3         2           BOCA BIOLISTICS ERSERENCE LABORATO	MACDILL AFB 6TH MEDICAL GROUP		235	7	3%	242
PLANTATION BAY REHABILITATION CENTER   JAINES A, HALEY VETERANS MICRO LAB   144   30   384   22     JAINES A, HALEY VETERANS MICRO LAB   144   30   384   22     JEE CABE CENTER OF GRANGE PARK   234   234   234     JEE CABE CENTER OF GRANGE PARK   27   218   978   22     BAY PINES YMANC CLINICAL LABORATORY   7   218   978   22     BAY PINES YMANC CLINICAL LABORATORY   7   218   978   22     BAY PINES YMANC CLINICAL LABORATORY   7   218   978   22     BOCKINAL LC	INTERLACHEN PEDIATRICS		236	5	2%	241
AMERIA HALEY VETERANS MICRO LAB   MIDWAY SPECIALTY CARE CENTER   1 144   90 387 22   234   234   234   234   234   234   234   234   234   234   235	SACRED HEART HOSPITAL ON THE GULF		173	67	28%	240
MIDWAY SPECIALTY CARE CENTER   1 144 90 38% 2 1	PLANTATION BAY REHABILITATION CENTER		233	5	2%	238
LIFE CARE CENTER OF ORANGE PARK  ASCEND CLINICAL  ASCEND CLINICAL  ASCEND CLINICAL  ASCEND CLINICAL  BASY FINES VANCE CLINICAL LABORATORY  7 218 97%  2 28 97%  2 29 11 10 0%  2 20 11 10 0%  2 20 11 10 0%  ASCENDA LO  ASCENDA LABORATORY INC  135 87 39%  2 2 11 5 6 3%  2 2 11 6 1 3 0%  2 2 11 6 1 3 0%  2 2 11 5 1 6 3 0%  2 2 11 5 1 7 4 33%  2 2 11 5 7 4 33%  2 2 11 5 7 4 33%  2 2 11 5 7 4 33%  2 2 11 5 7 4 33%  2 2 11 5 7 4 33%  2 2 11 5 7 7 4 3 3 0 7 4 0 0 0 0 0 0 0 0 0 0 0 0 0 0 0 0 0	JAMES A. HALEY VETERANS MICRO LAB			237	100%	237
ASSERID CLINICAL         227         4         2%         2           BAY PINES VAMC CLINICAL LABORATORY         7         218         97%         2           PRUITI FEALTH SANTA ROSA         224         1         0%         2           BIOCERNA LLC         8         162         55         24%         2           QUALITOX LABORATORIS         158         618         158         57%         2           UR MEDICAI LABORATORY         215         6         3%         2           SANTA ROSA CENTER FOR REHABILITATION AND HEALING         213         7         43%         2           BOCA BIOLISTICS REFERENCE LABORATORY         2         145         7         43%         2           FLORIDA HOSPITAL WALCHULA         133         87         40%         2           LUB UNIVERBITY OF ALABAMA HOSPITAL LAB         1         20         14         4	MIDWAY SPECIALTY CARE CENTER	1	144	90	38%	235
BAY PINES VAMC CLINICAL LABORATORY         7         218         97%         2           PRUITI HEALTH-SANTA ROSA         28         162         15         24%         2           BIOCERNA LLC         8         162         55         24%         2           QUALITOX LABORATORIES         96         128         67%         2           MEDSCAN LABORATORY INC         215         6         3%         2           VERY MEDICINE LABS CENTRAL LABORATORY         21         145         74         33%         2           SANTA ROSA CENTER POR REHABULTATION AND HEALING         219         2         1%         2           BOCA BIOLISTICS REFERENCE LABORATORY         2         145         74         33%         2           ELORIDA DESPITAL WAUCHULA         2         13         87         40%         2           LUBB UNIVERSITY OF ALABAMA HOSPITAL LAB         212         8         4%         2           LUCRID DI REGER CARE         161         20         14         56         2           LUEL CON UNEGER CARE         1         11         15         66         2           LUEL CON UNEGER CARE CARE         1         11         15         66         2 <t< td=""><td>LIFE CARE CENTER OF ORANGE PARK</td><td></td><td>234</td><td></td><td></td><td>234</td></t<>	LIFE CARE CENTER OF ORANGE PARK		234			234
PRUITT HEALTH SANTA ROSA         224         1         0%         2           BIOCERNA LLC         8         162         55         24%         2           BIOCERNA LLC         8         162         55%         24%         2           MEDSCAN LABORATORY INC         135         87         39%         2           UP MEDICINE LABS- CENTRAL LABORATORY         215         6         3%         2           SANTA ROSA CENTER FOR REHABILITATION AND HEALING         219         74         3%         2           BIOCA BIOLISTICS REFERENCE LABORATORY         2         145         74         40%         2           FLORIDA HOSPITAL WALCHULA         167         752         24%         2           MED HANDERSITY OF ALBAMAH AOSPITAL LAB         120         11         5%         2           MID FLORIDA PATHOLOGY         167         752         24%         2           BALDWIN PEDIATRICS         1         10         11         5%         2           BLLENTON URGENT CARE         1         10         6%         2         2           US BIOTEK LABORATORIES         1         11         7         3%         2           LEILENTON URGENT CARE         1	ASCEND CLINICAL		227	4	2%	231
BIOCERNA LLC	BAY PINES VAMC CLINICAL LABORATORY		7	218	97%	225
QUALITOX LABORATORIES         96         128         57%         2           MEDSCAN LABORATORY ING         135         67         39%         2           URINGEDICINE LABSE CENTRAL LABORATORY         215         6         3%         2           SANTA ROSA CENTER FOR REHABILITATION AND HEALING         219         2         11%         33%         2           BECAB BOLISTICS REFERENCE LABORATORY         2         145         74         33%         2           FLORIDA HOSPITAL WALCHULA         133         37         40%         2           MIDE-LORIDA PATHOLOGY         167         52         24%         2           MIDE-LORIDA PATHOLOGY         167         52         24%         2           BALDWIN PEDIATRICS         1         107         11         5%         2           BLEINTON URGENT CARE         1         107         11         5%         2           BLEINTON URGENT CARE         1         119         8         45%         2           BADYST MEDICAL PLAZA AT TAMIANI TRAIL         1         15         50         2         2           BORTH KELBORATORIES         1         1         5         5         2         2           BORT	PRUITT HEALTH-SANTA ROSA		224	1	0%	225
MEDSCAN LABORATORY INC         135         87         39%         2           UR MEDICINE LABS-CENTRAL LABORATORY         215         6         3%         2           SANTA ROSA CENTER FOR REHABILITATION AND HEALING         219         2         116         3%         2           BOCA BIOLISTICS REFERENCE LABORATORY         2         145         74         33%         2           FLORIDA HOSPITAL WALCHULA         133         87         40%         2           UAB UNIVERSITY OF ALABAMA HOSPITAL LAB         121         28         4%         2           MIDH-LORIDA PATHOLOGY         1         107         52         24%         2           BALDWIN PEDIATRICS         1         109         45         66%         22           BLLENTON URGENT CARE         7         141         56%         22           BLLENTON URGENT CARE         1         19         46         60%         28           US BIOTEK LABORATORIES         1         19         46         60%         28           LELENTON URGENT CARE         1         19         46         30%         2           LELENTON URGENT CARE         1         1         7         50         26         2	BIOCERNA LLC	8	162	55	24%	225
URI MEDICINE LABS-CENTRA LABORATORY         215         6         3%         2           SANTA ROSA CENTER FOR REHABILITATION AND HEALING         219         2         1%         33         2           BOCA BIOLISTICS REFERENCE LABORATORY         2         145         47         33%         2           FLORIDA HOSPITAL WAUCHUA         167         212         8         4%         2           BLE UNIVERSITY OF ALABAMA HOSPITAL LAB         167         52         24%         2           BLLEWITON LURGENT CARE         1         107         15         66         2           BLLEWITON LURGENT CARE         1         119         98         45%         2           BADISTI MEDICAL PLAZA AT TAMIAMI ITRAL         158         0         28         2           BADISTI MEDICAL PLAZA AT TAMIAMI ITRAL         119         64         30%         2           NORTH OKALOOSA MEDICAL CENTER         119         64         30%         2           NORTH OKALOOSA MEDICAL CENTER         1         19         64         30%         2           LIEHGH VALLEY GENOMICS         1         1         1         5         2         1         2           COW SAMARITAN         1         1 <t< td=""><td>QUALITOX LABORATORIES</td><td></td><td>96</td><td>128</td><td>57%</td><td>224</td></t<>	QUALITOX LABORATORIES		96	128	57%	224
SANTA ROSA CENTER FOR REHABILITATION AND HEALING         21         145         74         333         2           BOCA BIOLISTICS REFERENCE LABORATORY         2         145         74         333         2           LORIDA HOSPITAL WAUCHULA         132         48         40         2           UBB UNIVERSITY OF ALABAM HOSPITAL LAB         132         21         8         44         2           BALDWIN PEDIATRICS         1         207         11         55         24         2           BALDWIN PEDIATRICS         1         17         145         66         2           US BIOTEK LABORATORIES         1         11         98         45         2           US BIOTEK LABORATORIES         1         11         15         66         28         2           US BIOTEK LABORATORIES         1         11         75         55         22         3         2           BAPTIST MEDICAL PLAZA AT TAMIAMI TRAIL         1         16         60         28         2           NORTH ONAL OSAS MEDICAL CENTER         1         15         50         28         2           LUCH SHLI YURGAT NEMERICAL CENTER         1         1         50         2         1	MEDSCAN LABORATORY INC		135	87	39%	222
BOCA BIOLISTICS REFERENCE LABORATORY         2         145         74         33%         2           FLORIDA HOSPITAL INJUCHUIA         133         87         40%         2           UAB UNIVERSITY OF ALABAMA HOSPITAL LAB         212         8         4%         2           UMDIF-LORIDA PATHOLOGY         167         52         24%         2           BALDWIN PEDIATRICS         1         107         11         5%         22           BLENTON URGENT CARE         7         145         66%         28         2           US BIOTEK LABORATORIES         1         19         8         66         28         2           BAPTIST MEDICAL PLAZA AT TAMIMANI TRAIL         158         60         28         2           NORTH OKALOOSA MEDICAL CENTER         141         75         35%         2           NORTH VALLEY GENOMICS         120         2         10         2           CHIGH VALLEY GENOMICS         10         6         20         2           COOD SAMARITAN         210         1         5         2           BOCEPT         19         1         5         2         1         2           BAYSHORI DELA CENTER LAB         1         1	UR MEDICINE LABS- CENTRAL LABORATORY		215	6	3%	221
FURRIDA HOSPITAL WAUCHULA	SANTA ROSA CENTER FOR REHABILITATION AND HEALING		219	2	1%	221
BUBLINIVERSITY OF ALABAMA HOSPITAL LAB         21         8         4%         2           MID-LORIDA PATHOLOGY         167         52         24%         2           BALDWIN PEDIATRICS         1         107         11         5%         2           ELENTON URGENT CARE         74         115         5%         2           USBIOTEK LABORATORIES         1         119         98         45%         2           BAPTIST MEDICAL PLAZA AT TAMIAMI TRAIL         158         60         28%         2           NORTH OKALOOSA MEDICAL CENTER         141         75         35%         2           NORTH OKALOOSA MEDICAL CENTER         212         10%         2           GOOD SAMARITAN         210         11         5%         98%         2           BIOCEPT         198         11         5%         2           BARSHIN MEDICAL CENTER LAB         101         15         5         98%         2           BAYSHORE DIAGNOSTICS         184         22         114         2         2           BAYSHORE DIAGNOSTICS         15         16         98%         2           SPECIALTY HEALTH AND REHABILITATION CENTER         1         1         1         1 <td>BOCA BIOLISTICS REFERENCE LABORATORY</td> <td>2</td> <td>145</td> <td>74</td> <td>33%</td> <td>221</td>	BOCA BIOLISTICS REFERENCE LABORATORY	2	145	74	33%	221
MIDFLORIDA PATHOLOGY         16         52         24%         2           BALDWIN PEDIATRICS         1         207         11         5%         2           ELLENTON URGENT CARE         74         415         6%         2           SE SIOTRE LABORATORIES         1         158         60         28%         2           BAPTIST MEDICAL PLAZA AT TAMIAMI TRAIL         158         60         28%         2           NORTH OKALOOSA MEDICAL CENTER         141         75         35%         2           NORTH OKALOOSA MEDICAL CENTER         149         64         30%         2           NORTH OKALOOSA MEDICAL CENTER         149         64         30%         2           NORTH OKALOOSA MEDICAL CENTER         149         64         30%         2           CHILL YALLEY GENOMICS         1         12         10%         2           CHILL YALLEY GENOMICS         5         25         98%         2           BIOCEPT         1         1         5         25         98%         2           BIOCEPT         1         1         1         5         2         1         2           BAPSIA TIME MEDICAL CENTER LAB         1         1	FLORIDA HOSPITAL WAUCHULA		133	87	40%	220
BALDWIN PEDIATRICS         1         207         11         5%         2           ELLENTON URGENT CARE         74         145         66%         2           US BIOTEK LABORATORIES         1         119         98         45%         2           BAPTIST MEDICAL PLAZA AT TAMIAMI TRAIL         158         60         28%         2           MORTH OKALOOSA MEDICAL CENTER         158         60         28%         2           NORTH OKALOOSA MEDICAL CENTER         149         64         30%         2           LEHIGH VALLEY GENOMICS         121         100         2         2           GOOD SAMARITAN         20         5         205         98%         2           BIOCEPT         198         11         5%         2           BAYSHORE DIAGNOSTICS         184         22         11%         2           BAYSHORE DIAGNOSTICS         184         22         11%         2           SPECIALTY HEALTH AND REHABILITATION CENTER         182         13         14         2           BAYFRONT HEALTH BROOKSVILLE         19         9         45         1           COCTOR'S MEMORILA LOSPITAL         1         1         1         1	UAB UNIVERSITY OF ALABAMA HOSPITAL LAB		212	8	4%	220
ELLENTON URGENT CARE         74         145         66%         2           US BIOTEK LABORATORIES         1         119         98         45%         2           BAPTIST MEDICAL PLAZA AT TAMIAMI TRAIL         158         60         25%         2           NORTH OKALOOSA MEDICAL CENTER         141         67         35%         22           NCH HEALTHCARE BONITA         141         68         30%         22           LEHIGH YALLEY GENOMICS         210         20         2           GOOD SAMARITAN         150         215         98%         22           BILL YOUNG VA MEDICAL CENTER         5         205         98%         2           BIOCEPT         158         11         5%         2           MARTIN MEMORIAL MEDICAL CENTER LAB         101         10         5%         2           BYSHORD DIAGNOSTICS         184         22         11%         2           BYSHORD DIAGNOSTICS         158         12         13         2           BYSHORD DIAGNOSTICS         158         12         13         2           BYSHORD DIAGNOSTICS         158         12         13         2            15         15	MID-FLORIDA PATHOLOGY		167	52	24%	219
US BIOTEK LABORATORIES         1         119         98         45%         2           BAPTIST MEDICAL PLAZA AT TAMIAMI TRAIL         158         60         28%         2           NORTH OKALOOSA MEDICAL CENTER         141         75         35%         2           NCH HEALTHCARE BONITA         149         64         30%         2           LEHIGH VALLEY GENOMICS         210         210         2         2           COOD SAMARITAN         210         2         5         98%         2           BIOCEPT         198         11         5%         22           BAYSHORE DIAGNOSTICS         198         11         5%         2           BAYSHORE DIAGNOSTICS         184         22         11%         2           SPECIALTY HEALTH AND REHABILITATION CENTER         182         23         11%         2           SAYFONT HEALTH BONGKYULE         5         196         9%         2           BAYFONT HEALTH BONGKYULE         19         9         45%         1           DOCTOR'S MEMORIAL HOSPITAL         113         85         43%         1           VAMC GAINESVILLE         19         9         45%         1           VAMC GAINESVILLE<	BALDWIN PEDIATRICS	1	207	11	5%	219
BAPTIST MEDICAL PLAZA AT TAMIMIT RAIL         158         60         28%         2           NORTH OKALOOSA MEDICAL CENTER         141         75         35%         2           NCH HEALTHCARE BONTA         149         64         30%         2           LEHIGH VALLEY GENOMICS         21         10%         2           GOOD SAMARITAN         210         5         58%         22           BIOCEPT         198         11         5%         22           MARTIN MEMORIAL MEDICAL CENTER LAB         101         108         52%         22           BAYSHORE DIAGNOSTICS         184         22         11%         2           SPECIALTY HEALTH AND REHABILITATION CENTER         182         33         11%         2           VAMC WEST PALM LAB         5         196         9%         2           BAYFRONT HEALTH BROOKSVILLE         19         42         11         1           DECTOR'S MEMORIAL HOSPITAL         11         7         4         1           VAMC GAINESVILLE         19         4         2         1           VAMC GAINESVILLE         19         1         4         1           VAMC GAINESVILLE         19         7         4 <td>ELLENTON URGENT CARE</td> <td></td> <td>74</td> <td>145</td> <td>66%</td> <td>219</td>	ELLENTON URGENT CARE		74	145	66%	219
NORTH OKALOOSA MEDICAL CENTER         141         75         35%         2           NCH HEALTHCARE BONITA         149         64         30%         2           LEHIGH VALLEY GENOMICS         212         100%         2           GOOD SAMARITAN         210	US BIOTEK LABORATORIES	1	119	98	45%	218
NCH HEALTHCARE BONITA         149         64         30%         2           LEHIGH VALLEY GENOMICS         212         100%         2           GOOD SAMARITAN         210	BAPTIST MEDICAL PLAZA AT TAMIAMI TRAIL		158	60	28%	218
LEHIGH VALLEY GENOMICS         21         100%         2           GOOD SAMARITAN         210         2           CW. BILL YOUNG VA MEDICAL CENTER         5         205         98%         2           BIOCEPT         198         11         5%         2           MARTIN MEMORIAL MEDICAL CENTER LAB         101         108         52%         2           BAYSHORE DIAGNOSTICS         184         22         11%         2           SPECIALTY HEALTH AND REHABILITATION CENTER         182         23         11%         2           VAMC WEST PALM LAB         5         196         98%         2           BAYFRONT HEALTH BROOKSVILLE         5         196         98%         2           AMERICAN FAMILY CARE         109         90         45%         1           DOCTOR'S MEMORIAL HOSPITAL         113         85         43%         1           VAMC GAINESVILLE         2         196         99%         1           VAMC GAINESVILLE         19         9         45         1           VAMC GAINESVILLE         19         2         1         1           VAMC GAINESVILLE         19         2         1         1           VAM	NORTH OKALOOSA MEDICAL CENTER		141	75	35%	216
GOOD SAMARITAN         210         2           C.W. BILL YOUNG VA MEDICAL CENTER         5         205         98%         2           BIOCEPT         198         11         5%         2           MARTIN MEMORIAL MEDICAL CENTER LAB         101         108         52%         2           BAYSHORE DIAGNOSTICS         184         22         11%         2           SPECIALTY HEALTH AND REHABILITATION CENTER         182         23         11%         2           VAMC WEST PALM LAB         5         196         98%         2           BAYFRONT HEALTH BROOKSVILLE         59         142         71%         2           AMERICAN FAMILY CARE         109         90         45%         1           DOCTOR'S MEMORIAL HOSPITAL         113         85         43%         1           VAMC GAINESVILLE         12         196         99%         1           LIFE CARE CENTER OF PENSACOLA         195         2         1%         1           VAMC GAINESVILLE         195         2         1%         1           RUSKIN HEALTH CENTER         117         77         40%         1           PATH GROUP LABS LLC         10         53         1	NCH HEALTHCARE BONITA		149	64	30%	213
CW. BILL YOUNG VA MEDICAL CENTER         5         205         98%         2           BIOCEPT         198         11         5%         2           MARTIN MEMORIAL MEDICAL CENTER LAB         101         108         52%         2           BAYSHORE DIAGNOSTICS         184         22         11%         2           SPECIALTY HEALTH AND REHABILITATION CENTER         182         23         11%         2           VAMC WEST PALM LAB         5         196         98%         2           BAYFRONT HEALTH BROOKSVILLE         59         142         71%         2           AMERICAN FAMILY CARE         109         90         45%         1           DOCTOR'S MEMORIAL HOSPITAL         113         85         43%         1           VAMC GAINESVILLE         2         196         99%         1           LIFE CARE CENTER OF PENSACOLA         195         2         1%         1           RUSKIN HEALTH CENTER         117         77         40%         1           PATHGROUP LABS LLC         90         101         53%         1           PATHGROUP LABS LLC         10         10         5%         1           FLORIDA HOSPITAL HEARTLAND MED CTR LAKE PLACID	LEHIGH VALLEY GENOMICS			212	100%	212
BIOCEPT         198         11         5%         2           MARTIN MEMORIAL MEDICAL CENTER LAB         101         108         52%         2           BAYSHORE DIAGNOSTICS         184         22         11%         2           SPECIALTY HEALTH AND REHABILITATION CENTER         182         23         11%         2           VAMC WEST PALM LAB         5         196         98%         2           BAYFRONT HEALTH BROOKSVILLE         59         142         71%         2           AMERICAN FAMILY CARE         109         90         45%         1           DOCTOR'S MEMORIAL HOSPITAL         113         85         43%         1           VAMC GAINESVILLE         2         196         99%         1           LIFE CARE CENTER OF PENSACOLA         195         2         1%         1           RUSKIN HEALTH CENTER         117         77         40%         1           AURORA DIAGNOSTICS BERNHARDT LABORATORIES PATHOLOGY SERVICE         165         28         15%         1           PATHGROUP LABS LLC         90         101         53%         1           FLORIDA HOSPITAL HEARTLAND MED CTR LAKE PLACID         141         49         26%         1	GOOD SAMARITAN		210			210
MARTIN MEMORIAL MEDICAL CENTER LAB       101       108       52%       2         BAYSHORE DIAGNOSTICS       184       22       11%       2         SPECIALTY HEALTH AND REHABILITATION CENTER       182       23       11%       2         VAMC WEST PALM LAB       5       196       98%       2         BAYFRONT HEALTH BROOKSVILLE       59       142       71%       2         AMERICAN FAMILY CARE       109       90       45%       1         DOCTOR'S MEMORIAL HOSPITAL       113       85       43%       1         VAMC GAINESVILLE       2       196       99%       1         LIFE CARE CENTER OF PENSACOLA       195       2       1%       1         RUSKIN HEALTH CENTER       117       77       40%       1         AURORA DIAGNOSTICS BERNHARDT LABORATORIES PATHOLOGY SERVICE       165       28       15%       1         PATHGROUP LABS LLC       90       101       53%       1         FLORIDA HOSPITAL HEARTLAND MED CTR LAKE PLACID       141       49       26%       1         SPARROW HEALTHCARE       2       45       143       75%       1         DOLARIS HEALTHCARE PARKWAY       1       186       1       1	C.W. BILL YOUNG VA MEDICAL CENTER		5	205	98%	210
BAYSHORE DIAGNOSTICS       184       22       11%       2         SPECIALTY HEALTH AND REHABILITATION CENTER       182       23       11%       2         VAMC WEST PALM LAB       5       196       98%       2         BAYFRONT HEALTH BROOKSVILLE       59       142       71%       2         AMERICAN FAMILY CARE       109       90       45%       1         DOCTOR'S MEMORIAL HOSPITAL       113       85       43%       1         VAMC GAINESVILLE       2       196       99%       1         LIFE CARE CENTER OF PENSACOLA       195       2       1%       1         RUSKIN HEALTH CENTER       117       77       40%       1         AURORA DIAGNOSTICS BERNHARDT LABORATORIES PATHOLOGY SERVICE       165       28       15%       1         PATHGROUP LABS LLC       90       101       53%       1         FLORIDA HOSPITAL HEARTLAND MED CTR LAKE PLACID       141       49       26%       1         SPARROW HEALTHCARE       2       45       143       75%       1         DYNIX DIAGNOSTIX       180       10       5%       1         SOLARIS HEALTHCARE PARKWAY       1       1       1       1       1	BIOCEPT		198	11	5%	209
SPECIALTY HEALTH AND REHABILITATION CENTER         182         23         11%         2           VAMC WEST PALM LAB         5         196         98%         2           BAYFRONT HEALTH BROOKSVILLE         59         142         71%         2           AMERICAN FAMILY CARE         109         90         45%         1           DOCTOR'S MEMORIAL HOSPITAL         113         85         43%         1           VAMC GAINESVILLE         2         196         99%         1           LIFE CARE CENTER OF PENSACOLA         195         2         1%         1           RUSKIN HEALTH CENTER         117         77         40%         1           AURORA DIAGNOSTICS BERNHARDT LABORATORIES PATHOLOGY SERVICE         165         28         15%         1           PATHGROUP LABS LLC         90         101         53%         1           FLORIDA HOSPITAL HEARTLAND MED CTR LAKE PLACID         141         49         26%         1           SPARROW HEALTHCARE         2         45         143         75%         1           DYNIX DIAGNOSTIX         180         10         5%         1           SOLARIS HEALTHCARE PARKWAY         1         186         1         1 <t< td=""><td>MARTIN MEMORIAL MEDICAL CENTER LAB</td><td></td><td>101</td><td>108</td><td>52%</td><td>209</td></t<>	MARTIN MEMORIAL MEDICAL CENTER LAB		101	108	52%	209
VAMC WEST PALM LAB       5       196       98%       2         BAYFRONT HEALTH BROOKSVILLE       59       142       71%       2         AMERICAN FAMILY CARE       109       90       45%       1         DOCTOR'S MEMORIAL HOSPITAL       113       85       43%       1         VAMC GAINESVILLE       13       99       1         LIFE CARE CENTER OF PENSACOLA       195       2       1%       1         RUSKIN HEALTH CENTER       117       77       40%       1         AURORA DIAGNOSTICS BERNHARDT LABORATORIES PATHOLOGY SERVICE       165       28       15%       1         PATHGROUP LABS LLC       90       101       53%       1         FLORIDA HOSPITAL HEARTLAND MED CTR LAKE PLACID       141       49       26%       1         SPARROW HEALTHCARE       2       45       143       75%       1         DYNIX DIAGNOSTIX       180       10       5%       1         SOLARIS HEALTHCARE PARKWAY       1       186       1       1%       1	BAYSHORE DIAGNOSTICS		184	22	11%	206
BAYFRONT HEALTH BROOKSVILLE       59       142       71%       2         AMERICAN FAMILY CARE       109       90       45%       1         DOCTOR'S MEMORIAL HOSPITAL       113       85       43%       1         VAMC GAINESVILLE       113       85       43%       1         LIFE CARE CENTER OF PENSACOLA       195       2       1%       1         RUSKIN HEALTH CENTER       117       77       40%       1         AURORA DIAGNOSTICS BERNHARDT LABORATORIES PATHOLOGY SERVICE       165       28       15%       1         PATHGROUP LABS LLC       90       101       53%       1         FLORIDA HOSPITAL HEARTLAND MED CTR LAKE PLACID       141       49       26%       1         SPARROW HEALTHCARE       2       45       143       75%       1         DYNIX DIAGNOSTIX       180       10       5%       1         SOLARIS HEALTHCARE PARKWAY       1       186       1       1%       1	SPECIALTY HEALTH AND REHABILITATION CENTER		182	23	11%	205
AMERICAN FAMILY CARE  DOCTOR'S MEMORIAL HOSPITAL  VAMC GAINESVILLE  LIFE CARE CENTER OF PENSACOLA  RUSKIN HEALTH CENTER  AURORA DIAGNOSTICS BERNHARDT LABORATORIES PATHOLOGY SERVICE  PATHGROUP LABS LLC  FLORIDA HOSPITAL HEARTLAND MED CTR LAKE PLACID  SPARROW HEALTHCARE  DYNIX DIAGNOSTIX  SOLARIS HEALTHCARE PARKWAY  109  458  410  459  411  459  458  418  459  459  459  459  459  459  459  45	VAMC WEST PALM LAB		5	196	98%	201
DOCTOR'S MEMORIAL HOSPITAL       113       85       43%       1         VAMC GAINESVILLE       2       196       99%       1         LIFE CARE CENTER OF PENSACOLA       195       2       1%       1         RUSKIN HEALTH CENTER       117       77       40%       1         AURORA DIAGNOSTICS BERNHARDT LABORATORIES PATHOLOGY SERVICE       165       28       15%       1         PATHGROUP LABS LLC       90       101       53%       1         FLORIDA HOSPITAL HEARTLAND MED CTR LAKE PLACID       141       49       26%       1         SPARROW HEALTHCARE       2       45       143       75%       1         DYNIX DIAGNOSTIX       180       10       5%       1         SOLARIS HEALTHCARE PARKWAY       1       186       1       1%       1	BAYFRONT HEALTH BROOKSVILLE		59	142	71%	201
VAMC GAINESVILLE       2       196       99%       1         LIFE CARE CENTER OF PENSACOLA       195       2       1%       1         RUSKIN HEALTH CENTER       117       77       40%       1         AURORA DIAGNOSTICS BERNHARDT LABORATORIES PATHOLOGY SERVICE       165       28       15%       1         PATHGROUP LABS LLC       90       101       53%       1         FLORIDA HOSPITAL HEARTLAND MED CTR LAKE PLACID       141       49       26%       1         SPARROW HEALTHCARE       2       45       143       75%       1         DYNIX DIAGNOSTIX       180       10       5%       1         SOLARIS HEALTHCARE PARKWAY       1       186       1       1%       1	AMERICAN FAMILY CARE		109	90	45%	199
LIFE CARE CENTER OF PENSACOLA       195       2       1%       1         RUSKIN HEALTH CENTER       117       77       40%       1         AURORA DIAGNOSTICS BERNHARDT LABORATORIES PATHOLOGY SERVICE       165       28       15%       1         PATHGROUP LABS LLC       90       101       53%       1         FLORIDA HOSPITAL HEARTLAND MED CTR LAKE PLACID       141       49       26%       1         SPARROW HEALTHCARE       2       45       143       75%       1         DYNIX DIAGNOSTIX       180       10       5%       1         SOLARIS HEALTHCARE PARKWAY       1       186       1       1%       1	DOCTOR'S MEMORIAL HOSPITAL		113	85	43%	198
RUSKIN HEALTH CENTER 117 77 40% 1 AURORA DIAGNOSTICS BERNHARDT LABORATORIES PATHOLOGY SERVICE 165 28 15% 1 PATHGROUP LABS LLC 90 101 53% 1 FLORIDA HOSPITAL HEARTLAND MED CTR LAKE PLACID 141 49 26% 1 SPARROW HEALTHCARE 2 45 143 75% 1 DYNIX DIAGNOSTIX 180 10 5% 1 SOLARIS HEALTHCARE PARKWAY 1 186 1 1% 1	VAMC GAINESVILLE		2	196	99%	198
RUSKIN HEALTH CENTER 117 77 40% 1 AURORA DIAGNOSTICS BERNHARDT LABORATORIES PATHOLOGY SERVICE 165 28 15% 1 PATHGROUP LABS LLC 90 101 53% 1 FLORIDA HOSPITAL HEARTLAND MED CTR LAKE PLACID 141 49 26% 1 SPARROW HEALTHCARE 2 45 143 75% 1 DYNIX DIAGNOSTIX 180 10 5% 1 SOLARIS HEALTHCARE PARKWAY 1 186 1 1% 1	LIFE CARE CENTER OF PENSACOLA		195	2	1%	197
PATHGROUP LABS LLC       90       101       53%       1         FLORIDA HOSPITAL HEARTLAND MED CTR LAKE PLACID       141       49       26%       1         SPARROW HEALTHCARE       2       45       143       75%       1         DYNIX DIAGNOSTIX       180       10       5%       1         SOLARIS HEALTHCARE PARKWAY       1       186       1       1%       1	RUSKIN HEALTH CENTER		117	77	40%	194
PATHGROUP LABS LLC       90       101       53%       1         FLORIDA HOSPITAL HEARTLAND MED CTR LAKE PLACID       141       49       26%       1         SPARROW HEALTHCARE       2       45       143       75%       1         DYNIX DIAGNOSTIX       180       10       5%       1         SOLARIS HEALTHCARE PARKWAY       1       186       1       1%       1	AURORA DIAGNOSTICS BERNHARDT LABORATORIES PATHOLOGY SERVICE		165	28	15%	193
FLORIDA HOSPITAL HEARTLAND MED CTR LAKE PLACID       141       49       26%       1         SPARROW HEALTHCARE       2       45       143       75%       1         DYNIX DIAGNOSTIX       180       10       5%       1         SOLARIS HEALTHCARE PARKWAY       1       186       1       1%       1	PATHGROUP LABS LLC		90	101	53%	191
SPARROW HEALTHCARE       2       45       143       75%       1         DYNIX DIAGNOSTIX       180       10       5%       1         SOLARIS HEALTHCARE PARKWAY       1       186       1       1%       1	FLORIDA HOSPITAL HEARTLAND MED CTR LAKE PLACID		141			190
DYNIX DIAGNOSTIX       180       10       5%       1         SOLARIS HEALTHCARE PARKWAY       1       186       1       1%       1		2				190
SOLARIS HEALTHCARE PARKWAY 1 186 1 1% 1						190
		1				188
TATAL TOOL TITLE STOTION STEELE ST. OZ/0	NAVAL HOSPITAL - JACKSONVILLE		34	152	82%	186

Data through Oct 8, 2020 verified as of Oct 9, 2020 at 09:25 AM

Data in this report are provisional and subject to change.

Reporting lab	Inconclusive	Negative	Positive	Percent positive	Total
NORTHWEST FLORIDA COMMUNITY HOSPITAL	1	47	137	74%	185
ST JUDE CHILDREN'S RESEARCH HOSPITAL		173	11	6%	184
UNIVERSITY OF ALABAMA		180	4	2%	184
COMMUNITY HEALTH NORTHWEST FLORIDA	3	145	35	19%	183
FAST TRACK URGENT CARE CENTER - CARROLLWOOD			183	100%	183
LIFE CARE CENTER OF OCALA		181			181
FAST TRACK URGENT CARE CENTER		1	179	99%	180
BAPTIST HEALTH URGENT CARE AT PINECREST		155	25	14%	180
ADVENT HEALTH CARE CENTER CELEBRATION		171	7	4%	178
GARCIA CLINICAL LABORATORY		1	177	99%	178
BAYCARE HEALTH SYSTEM		2	176	99%	178
ASAP LAB LLC		95	81	46%	176
BAPTIST HEALTH URGENT CARE AT UNIVERSITY CENTRE		156	20	11%	176
LIFEBRITE	1	62	112	64%	175
BUREAU OF CLINICAL LABORATORIES		141	31	18%	172
BAYFRONT HEALTH PUNTA GORDA CLINICAL LABORATORY		163	9	5%	172
MACDILL AFB HOSPITAL		151	19	11%	170
NEO GENOMICS - FORT MYERS	1	162	4	2%	167
Community_Health		151	15	9%	166
BAPTIST MEDICAL PLAZA AT CORAL GABLES URGENT CARE		141	24	15%	165
LEHIGH REGIONAL MEDICAL CENTER LAB		144	20	12%	164
AVELLINO LAB USA, INC	1	159	4	2%	164
BAPTIST HEALTH SOUTH FLORIDA		4	157	98%	161
USAFSAM/PHE		77	83	52%	160
WUESTHOFF REF LABORATORY			158	100%	158
BAPTIST MEDICAL PLAZA AT PALMETTO BAY		127	31	20%	158
GENESIS LABORATORY MANAGEMENT	1	103	52	33%	156
FISHERMENS HOSPITAL CLINICAL LAB		149	5	3%	154
BAPTIST MEDICAL PLAZA AT PEMBROKE PINES		131	23	15%	154
ROSEN MEDICAL CENTER		137	13	9%	150
BAPTIST MEDICAL PLAZA AT BRICKELL		128	22	15%	150
HEALTH FIRST-HOLMES REGIONAL		1	148	99%	149
FULGENT GENETICS	2	115	31	21%	148
ADVENT HEALTH CENTRA CARE PALM COAST		7	141	95%	148
SYNERGY DIAGNOSTIC LABORATORY		137	10	7%	147
BAY MEDICAL CENTER SACRED HEART HEALTH SYSTEM		81	65	45%	146
ROSEWOOD HEALTHCARE & REHABILITATION CENTER		144	2	1%	146
ADVENTHEALTH CENTRA CARE WESLEY CHAPEL			143	100%	143
FLORIDA CLINICAL LABORATORY-BIOREFERENCE LABORATORIES		50	92	65%	142
PARAMOUNT URGENT CARE - WINDERMERE		127	15	11%	142
PROTEUS MOLECULAR AND CLINICAL LAB	1	119	22	15%	142
BAPTIST MEDICAL PLAZA AT DAVIE URGENT CARE CENTER		113	27	19%	140
WILLISTON CARE CENTER		138			138
BAPTIST HEALTH URGENT CARE AT KENDALL LAKES		114	24	17%	138
POINT OF CARE		59	78	57%	137
			-		
ENGLEWOOD HEALTHCARE AND REHABILITATION CENTER		137			137

Data through Oct 8, 2020 verified as of Oct 9, 2020 at 09:25 AM

Data in this report are provisional and subject to change.

Reporting lab	Inconclusive	Negative	Positive	Percent positive	Total
PORT ST LUCIE REHABILITATION AND HEALTHCARE		98	35	26%	133
AMERICAN PATHOLOGY PARTNERS		132	1	1%	133
NEW YORK STATE ELR - EMPIRECITY LABORATORIES		119	14	11%	133
EMERALD COAST URGENT CARE		102	31	23%	133
SOLARIS DIAGNOSTICS		13	120	90%	133
VAMC BAY PINES		1	131	99%	132
INTEGRATED REGIONAL LABORATORIES		119	12	9%	131
BLOCK, NATION, CHASE, AND SMOLEN FAMILY MEDICINE		106	25	19%	131
THE MANOR AT CARPENTERS		110	20	15%	130
WALGREENS COVID-19 TESTING		119	11	8%	130
MEMPHIS PATHOLOGY LABORATORY	1	124	5	4%	130
KEYSTONE REHAB		129			129
BMHSI-AEL MICROBIOLOGY LABORATORY	2	102	25	19%	129
ADVENTHEALTH CENTRA CARE OVIEDO		62	67	52%	129
MANOR AT BLUEWATER BAY		128			128
STAGEZERO LIFE SCIENCES INC		117	11	9%	128
ADVENTHEALTH CENTRA CARE ALTAMONTE SPRINGS		77	51	40%	128
EMERALD SHORES HEALTH & REHABILITATION		92	36	28%	128
EMERALD COAST URGENT CARE, LLC		74	53	42%	127
NAPLES URGENT CARE		104	22	17%	126
CHIPOLA HEALTH AND REHAB		125			125
TIDE LABORATORIES		110	15	12%	125
Quest Diag Unspecifd		84	40	32%	124
MACDILL AIR FORCE BASE		108	16	13%	124
LIFE CARE CENTER OF ALTAMONTE SPRINGS		102	20	16%	122
PALM BEACH COUNTY HEALTH DEPT LAB	1	119	2	2%	122
CONSULATE HEALTHCARE OF KISSIMMEE		120	1	1%	121
PARKVIEW HEALTH		121			121
ADVENTHEALTH CENTRA CARE		6	114	95%	120
USA HEALTH UNIVERSITY HOSPITAL CLINICAL LABORATORY		118	2	2%	120
CENTRACARE		17	103	86%	120
VAMC LAKE CITY		52	68	57%	120
REFUAH HEALTH CENTER LABORATORY		116	3	3%	119
DEPARTMENT OF VETERANS AFFAIRS JAMES A. HALEY VETERANS HOSPITAL			118	100%	118
BAYFRONT		75	43	36%	118
EDEN SPRINGS NURSING AND REHAB CENTER		113	4	3%	117
GENE BY GENE		52	62	54%	114
CVS PHARMACY NO 7881		112	2	2%	114
FAWCETT MEMORIAL HOSPITAL-LAB		39	75	66%	114
QDX PATHOLOGY SERVICES		55	58	51%	113
SIPARADIGM, DIAGNOSTIC INFORMATICS		110	2	2%	112
HOSPITAL FOR SPECIAL SURGERY		111	1	1%	112
MILLENNIUM LAB SERVICES			112	100%	112
ADVENTHEALTH CENTRA CARE LAKE MARY		51	61	54%	112
ALLIED HEALTH FORT PIERCE		112	31	<b>3</b> 170	112
MEDICAL DIAGNOSTICS LABORATORIES, INC		18	93	84%	111
LEON MEDICAL CENTER		7	104	94%	111
LEGIT INEDIO/IE CERTEIX		1	T0 <del>4</del>	J-7/0	<b>TTT</b>

Data through Oct 8, 2020 verified as of Oct 9, 2020 at 09:25 AM

Data in this report are provisional and subject to change.

Reporting lab	Inconclusive	Negative	Positive	Percent positive	Total
PARAMOUNT URGENT CARE - ORLANDO		87	24	22%	111
MEDFAST URGENT CARE			109	100%	109
SUNCOAST PATHOLOGY ASSOCIATES		101	7	6%	108
UNKNOWN - BAD FACILITY CODE		34	73	68%	107
MINI ER AND URGENT CARE		62	45	42%	107
NIGHT LITE PEDIATRICS WINTER GARDEN		88	18	17%	106
LABORATORY SPECIALISTS OF MICHIGAN		19	87	82%	106
GENETWORKX		15	91	86%	106
JW PLASTIC SURGERY		90	13	13%	103
ACCU REFERENCE MEDICAL LAB			103	100%	103
BIOREFERENCE LABORATORIES	1	44	58	56%	103
PALMETTO SUBACUTE CARE CENTER		102			102
MIAMI VA HEALTHCARE SYSTEM			101	100%	101
LONGWOOD HEALTH AND REHABILITATION CENTER		98	3	3%	101
ST. JAMES BAY HEALTH AND REHABILITATION CENTER		101			101
PRUITT HEALTH		101			101
FHMG-FLORIDA HOSPITAL MEDICAL GROUP		84	14	14%	98
MALABAR/ADVENT CENTRA CARE			98	100%	98
TIMBERRIDGE NURSING HOME & REHAB		77	20	21%	97
HEALTH CENTERS AT BRENTWOOD		96	1	1%	97
CAYUGA MEDICAL CENTER AT ITHACA		94	3	3%	97
ADVENT HEALTH CENTRA CARE LONGWOOD		15	81	84%	96
UNIVERSITY MEDICAL CENTER SUITES		84	11	12%	95
BAPTIST HEALTH URGENT CARE AT WESTON		86	8	9%	94
FLORIDA COMMUNITY HEALTH CENTERS INC			94	100%	94
ORLANDO HEALTH EMERGENCY DEPARTMENT		88	6	6%	94
DIAGNOSTIC SOLUTIONS		3	91	97%	94
BAY VIEW HEALTHCARE		74	19	20%	93
TREE HOUSE PEDIATRICS		77	14	15%	91
PPC-LAB EDI ORCHARD BI		84	5	6%	89
BAPTIST HEALTH URGENT CARE MIAMI BEACH		75	14	16%	89
GATEWAY/ADVENT CENTRA CARE		1	88	99%	89
CENTRAL FLORIDA HEALTH CARE		46	42	48%	88
ALLSOUTH URGENT CARE			88	100%	88
AVERO DIAGNOSTICS		63	24	28%	87
BAY BREEZE SENIOR LIVING AND REHABILITATION CENTER		87			87
BOND CLINIC		35	52	60%	87
ADVENTHEALTH CENTRA CARE CARROLLWOOD		1	86	99%	87
HEART OF FLORIDA REGIONAL MED CTR		29	58	67%	87
PACIFIC ANALYTICS			86	100%	86
VAVA PARTNERS LLC		10	76	88%	86
MORTON PLANT HOSPITAL			86	100%	86
AMERICAN RESEARCH LABS		4	82	95%	86
ST ANDREWS SKILLED NURSING & REHAB		85	32		85
GRAVITY DIAGNOSTICS, LLC		14	70	83%	84
PALM BAY HOSPITAL		2	81	98%	83
		_	83	100%	83

Data through Oct 8, 2020 verified as of Oct 9, 2020 at 09:25 AM

Data in this report are provisional and subject to change.

Reporting lab	Inconclusive	Negative	Positive	Percent positive	Total
CAREFAST MURABELLA		81	2	2%	83
UNITED CLINICAL LABORATORIES		82	1	1%	83
NORTH FLORIDA PEDIATRICS-LAKE CITY		6	76	93%	82
CENTRA CARE - SOUTH ORANGE		30	51	63%	81
MEDICAL VB		77	4	5%	81
UNIVERSITY OF WEST FLORIDA STUDENT HEALTH SERVICES		47	33	41%	80
VAMC			80	100%	80
BAPTIST HEALTH MEDICAL PLAZA AT CORAL SPRINGS		69	11	14%	80
ELLENTON PEDIATRICS		75	5	6%	80
PARAMOUNT URGENT CARE - OVIEDO		51	28	35%	79
BAYFRONT HEALTH PORT CHARLOTTE		22	57	72%	79
PHYSICIANS REGIONAL WALK-IN		67	11	14%	78
REHABILITATION CENTER AT PARK PLACE		78			78
BAYFRONT HEALTH ER PINELLAS PARK		45	33	42%	78
ADVENTHEALTH CENTRA CARE SANFORD		27	50	65%	77
MINUTECLINIC DIAGNOSTIC OF RHODE ISLAND, LLC #729		74	3	4%	77
FAST TRACK URGENT CARE CENTER - RIVERVIEW			77	100%	77
LABORATORY CORP OF AMERICA	2	30	45	58%	77
TRADITION MEDICAL CENTER LABORATORY		47	29	38%	76
DYNAMIC MEDICAL USA			76	100%	76
NITE LITE PEDIATRICS – JACKSONVILLE		75			75
PROVIDENCE HOSPITAL LABORATORY		71	4	5%	75
NAVY HOSPITAL			75	100%	75
DEVANSH LAB WERKS INC		64	11	15%	75
NEIGHBORHOOD MEDICAL CENTER		70	5	7%	75
QUEST DIAGNOSTIC CLINICAL LABORATORIES		68	6	8%	74
GRAVITY DIAGNOSTICS		28	46	62%	74
MED FAST URGENT CARE CENTER			74	100%	74
NORTH FLORIDA/SOUTH GEORGA VETERANS HEALTH SYSTEM			74	100%	74
NOAH CLINICAL LABORATORY		63	11	15%	74
COMMUNITY HEALTH CENTERS OF PINELLAS, INC.		2	72	97%	74
CONSULATE HEALTH CARE – LAKE MARY		72	1	1%	73
MEADOWCREST FAMILY PHYSICIANS		69	4	5%	73
FAST TRACK URGENT CARE CENTER - WESTCHASE			73	100%	73
DAVITA LABORATORY SERVICES		59	14	19%	73
HOLY CROSS HOSPITAL		1	72	99%	73
CAPE CANAVERAL HOSPITAL			73	100%	73
MAYO CLINIC LABS - ROCHESTER MAIN CAMPUS		71	2	3%	73
AMMON LABS		61	10	14%	71
NEW YORK STATE ELR - KALEIDA HEALTH CENTER FOR LABORATORY		67	4	6%	71
PERSONALIZED GENETIC TESTING			71	100%	71
LABCORP OF AMERICA	2	32	37	52%	71
ADVANCED MEDICAL CENTER		62	9	13%	71
TGH		1	70	99%	71
325TH MEDICAL GROUP		19	51	73%	70
Highlands Regional Hospital		63	7	10%	70

Data through Oct 8, 2020 verified as of Oct 9, 2020 at 09:25 AM

Data in this report are provisional and subject to change.

Reporting lab	Inconclusive	Negative	Positive	Percent positive	Total
OAKS OF KISSIMMEE HEALTH AND REHABILITATION CENTER		70			70
FLORIDA GULF COAST UNIVERSITY			70	100%	70
QPS, LLC		69	1	1%	70
ADVENTHEALTH CENTRA CARE BRANDON		16	54	77%	70
ARCADIA HEALTH AND REHABILITATION CENTER		70			70
SMA SPECIALTY MEDICAL LAB		2	67	97%	69
INTEGRITY LABORATORIES, LLC		5	64	93%	69
MOBILE INFIRMARY MED CENTER PATH LAB		61	8	12%	69
FLORIDA HOSPITAL OCALA		65	3	4%	68
FINLAY CLINICAL LABORATORY		24	44	65%	68
CENTRA CARE HUNTER'S CREEK		30	38	56%	68
HURLBURT FIELD CLINIC		29	38	57%	67
BAYFRONT HEALTH ER CITRUS HILLS		62	5	7%	67
AEL- MEMPHIS		17	50	75%	67
NEW YORK STATE ELR - MONTEFIORE MEDICAL CENTER LABORATORIES - MOSES		60	7	10%	67
PINES OF SARASOTA GARDEN		66			66
EXPRESS GENE MOLECULAR DIAGNOSTICS LABORATORY		1	65	98%	66
VISTA		6	59	91%	65
SARAPATH DIAGNOSTICS			65	100%	65
BAPTIST HEALTH URGENT CARE AT SAWGRASS		57	7	11%	64
HAVEN OF OUR LADY OF PEACE		64			64
ADVANCED LAB		60	4	6%	64
CLIFFORD CHESTER SIMS VA NURSING HOME		63	1	2%	64
VALENCIA HILLS HEALTH AND REHABILITATION CENTER		61	2	3%	63
FLORIDA HOSPITAL MEDICAL GROUP		52	10	16%	62
SUNCOAST COMMUNITY HEALTH CENTERS PEDIATRICS		17	44	72%	61
SANTA ROSA MEDICAL GROUP - DR MICHAEL BARBER		44	17	28%	61
CAREMOUNT MEDICAL - PATHOLOGY		61			61
MORTON PLANT HOSPITAL/LAB		1	60	98%	61
NEW YORK STATE ELR - WHITE PLAINS HOSPTIAL CENTER LAB		60			60
EXACT SCIENCES LABORATORIES, LLC		15	45	75%	60
ARTHREX MEDICAL CENTER		34	26	43%	60
MINUTECLINIC DIAGNOSTIC OF MICHIGAN, PC #8029		59	1	2%	60
CBS LABORATORY		1	59	98%	60
BAYCARE LAB		1	58	98%	59
NEW YORK STATE ELR - WADSWORTH HEALTH CENTER		56	3	5%	59
BROWARD HEALTH MEDICAL CENTER		3	55	95%	58
SOUTH BALDWIN REGIONAL MEDICAL CENTER		55	3	5%	58
CAREFAST+		50	7	12%	57
ADVENTHEALTH CENTRA CARE DELAND		2	55	96%	57
HEALTH FIRST-PALM BAY		1	56	98%	57
WIMAUMA COMMUNITY HEALTH CENTER		42	15	26%	57
LABCORP BIRMINGHAM	1	6	50	88%	57
OUT OF STATE		39	18	32%	57
INTERNAL LAB		50	6	11%	56
RCA LABORATORY SERVICES NEW YORK ELR		25	31	55%	56
BAPTIST PRIMARY CARE MANDARIN PEDIATRICS	1	55			56

Data through Oct 8, 2020 verified as of Oct 9, 2020 at 09:25 AM

Data in this report are provisional and subject to change.

Reporting lab	Inconclusive	Negative	Positive	Percent positive	Total
BENTON PEDIATRICS INC		42	14	25%	56
UNIVERSITY HEALTH SYSTEM INC		50	5	9%	55
ADVENTHEALTH CENTRA CARE WINTER PARK		10	45	82%	55
VA MEDICAL CENTER		7	48	87%	55
SEASIDE HEALTH AND REHABILITATION CENTER		1	54	98%	55
NCF DIAGNOSTICS & DNA TECHNOLOGIES LAB		26	29	53%	55
ADVENTHEALTH CENTRA CARE DAYTONA BEACH		33	22	40%	55
JEFFERY WEINZWEIG		2	53	96%	55
MILLENIUM PHYSICIANS GROUP		1	54	98%	55
PCB CLINIC		37	18	33%	55
NADAL PEDIATRICS - VICTORIA STREET (3385)		38	16	30%	54
LONGWOOD FAMILY PRACTICE		51	3	6%	54
PPD	2	46	5	9%	53
OPTUM LABS LLC		7	46	87%	53
CITRUS HEALTH AND REHAB		35	18	34%	53
WOMEN'S CARE FLORIDA LABORATORY		51	2	4%	53
PRIMARY CARE OF THE TREASURE COAST		40	12	23%	52
FAST TRACK URGENT CARE CENTER - SOUTH TAMPA			52	100%	52
PHYSICIANS PRIMARY CARE		48	3	6%	51
CLINICAL PATHOLOGY LABS		1	50	98%	51
GENESIS DIAGNOSTICS			51	100%	51
CENTRAL BALDWIN IMMEDIATE CARE & FAMILY PRACTICE		38	13	25%	51
SANFORD LABORATORIES		44	7	14%	51
SARASOTA CO. HEALTH DEPT # 58		40	11	22%	51
NEW YORK STATE ELR - STONY BROOK UNIVERSITY MEDICAL CENTER		47	4	8%	51
NEW YORK STATE ELR - UNIVERSITY HOSPITAL, STONY BROOK SOUTHAMPTON		49	1	2%	50
FAST TRACK URGENT CARE CENTER - BRANDON			50	100%	50
QUEST TAMPA (NEW YORK ELR)		38	12	24%	50
SIGNATURE HEALTHCARE OF NORTH FLORIDA		49	1	2%	50
HIGHLANDS MEDICAL CENTER		49	1	2%	50
BRIDGEWATER PARK HEALTH AND REHAB		50			50
LAB CORP TAMPA		2	48	96%	50
CITRUS MEMORIAL HEALTH SYSTEM LAB		2	48	96%	50
DOCTOR'S IN HOUSE LABORATORY		10	39	80%	49
UNIVERSITY OF MIAMI		1	48	98%	49
HUNTSVILLE HOSPITAL LABORATORY		39	10	20%	49
SPECTOR SCIENTIFIC LAB		2	47	96%	49
NXGEN MDX		19	30	61%	49
MILLER BIOCONNECT		43	6	12%	49
P4 DIAGNOSTIX LABORATORY NETWORK		1	48	98%	49
VILLAGE DOCTORS		39	10	20%	49
VIERA HOSPITAL			48	100%	48
CENTRA CARE WINTER PARK		40	8	17%	48
BAY CENTER HURRICANE SHELTER		48			48
SOUTH GEORGIA MEDICAL CENTER		41	7	15%	48
NEW YORK STATE ELR - WESTCHESTER MEDICAL CENTER		46	1	2%	47
			_	_, ~	7/

Data through Oct 8, 2020 verified as of Oct 9, 2020 at 09:25 AM

Data in this report are provisional and subject to change.

Reporting lab	Inconclusive	Negative	Positive	Percent positive	Total
Point of Care Testing		25	22	47%	47
VHA PUBLIC HEALTH REFERENCE LABORATORY- PALO ALTO		27	20	43%	47
BAYA PHARMACY			47	100%	47
ARCPOINT LABS OF ORANGE PARK		45	2	4%	47
SUNCOAST OPTIMAL WELLNESS		3	43	93%	46
ST. CLOUD MEDICAL GROUP		46			46
QUICK CARE MED PL CR		46			46
ANGEL KIDS PEDIATRICS-BEACH BLVD		40	6	13%	46
H LEE MOFFITT CANCER CENTER MICRO		46			46
SOUTH BALDWIN MEDICAL CENTER GULF SHORES		37	9	20%	46
EAST MANATEE FAMILY	1	1	44	96%	46
ST VINCENT'S BIRMINGHAM LABORATORY		44	1	2%	45
EGLIN REGIONAL MEDICAL CENTER		6	39	87%	45
INTERLAB		1	44	98%	45
SOUTHPORT SQUARE HARBOUR HEALTH		45			45
BAYFRONT HEALTH SPRING HILL		9	36	80%	45
LAB CORP RTP	1	3	40	91%	44
LABFIRST - DEPARTMENT OF PATHOLOGY		43	1	2%	44
SUNPATH-MDL	2	18	24	55%	44
ALLIANCE OF PHYSICIANS AGAINST COVID-19			44	100%	44
CENTRA CARE – AZALEA PARK			43	100%	43
BAPTIST PRIMARY CARE		27	16	37%	43
UNIVERSITY OF TAMPA STUDENT HEALTH AND SHC CLINICAL LABORATORY		16	27	63%	43
CENTRA CARE KIDS WINTER PARK		10	33	77%	43
ANGEL KIDS PEDIATRICS-BARTRAM PARK		42	1	2%	43
ALLIANCE PEDIATRICS		24	19	44%	43
QUEST DIAGNOSTICS-N ST PETERSBURG-5TH			43	100%	43
LAB PLUS, LLC AT SAINT THOMAS WEST HOSPITAL		33	10	23%	43
GOLDEN GATE FAMILY CLINIC		1	42	98%	43
APP-UNIPATH, LLC		42	1	2%	43
FAST TRACK URGENT CARE CENTER - WESLEY CHAPEL			43	100%	43
BRANCH MEDICAL CLINIC			43	100%	43
SEMINOLE COUNTY HEALTH DEPARTMENT		42	1	2%	43
SANDY RIDGE CENTER FOR REHABILITATION AND HEALING		42	1	2%	43
BREVARD HEALTH ALLIANCE			42	100%	42
CHILDREN'S HOSPITAL OF ALABAMA		42			42
LUTHERAN HAVEN		42			42
NEW YORK STATE ELR - CATHOLIC HEALTH SYSTEM DEPT LABORATORY		41	1	2%	42
COASTAL URGENT CARE		31	11	26%	42
FLORIDA HOSPITAL NEW SMYRNA		4	37	90%	41
GENPATH			41	100%	41
CENTRA CRARE POINCIANA		19	22	54%	41
NEW YORK STATE ELR - QUEST DIAGNOSTICS NICHOLS		39	2	5%	41
PRIDE DIAGNOSTICS		24	16	40%	40
THE PAVILION FOR HEALTH CARE		32	8	20%	40
ADVENT HEALTH CENTRA CARE- KID'S CARE		36	4	10%	40
CLINICAL RESEARCH SEQUENCING PLATFORM		8	31	79%	39

Data through Oct 8, 2020 verified as of Oct 9, 2020 at 09:25 AM

Data in this report are provisional and subject to change.

Reporting lab	Inconclusive	Negative	Positive	Percent positive	Tota
COCOA BEACH/ADVENT CENTRA		5	34	87%	39
HEALTH FIRST CAPE CANAVERAL HOSPITAL			39	100%	39
NORTH FLORIDA PEDIATRICS		4	35	90%	39
DIAGNOSTIC LABORATORY OF OKLAHOMA		34	5	13%	39
QUOTIENT SCIENCES			39	100%	39
BAYSIDE HEALTH AND REHABILITATION CENTER		38			38
MEDICAL DIAGNOSTIC LAB		2	36	95%	38
FINLAY CLINICAL LABORATORY INC		26	12	32%	38
NEW YORK STATE ELR - NEW YORK CITY DEPARTMENT OF HEALTH & MENTAL		36	2	5%	38
ADVENT HEALTH CENTRA CARE- AZALEA PARK		37	1	3%	38
CONSULATE HEALTH CARE OF WINTER HAVEN		38			38
ASSOCIATED CLINICAL LABORATORIES		37	1	3%	38
CAPITAL REGIONAL MEDICAL CENTER		2	35	95%	37
POINT WASHINGTON MEDICAL CLINIC			37	100%	37
ROLLINS COLLEGE WELLNESS CENTER		5	32	86%	37
ADVENTHEALTH CENTRA CARE LEE ROAD		20	17	46%	37
SPECIALITY LABORATORIES,INC		34	3	8%	37
NEW YORK STATE ELR - WILSON MEMORIAL REGIONAL MEDICAL CENTER		36	1	3%	37
FHMG LAKE MARY PEDS		35	2	5%	37
LAB			36	100%	36
MIAMI BEACH COMMUNITY HEALTH CENTER			36	100%	36
NITE LITE PEDIATRICS - PORT ST. LUCIE		30	6	17%	36
ADVENTHEALTH PALM COAST			36	100%	36
ADVENTHEALTH MEDICAL GROUP		34	2	6%	36
ADVENT HEALTH FISH MEMORIAL		2	33	94%	35
SOLARIS NORTH NAPLES		35			35
AMELIA MEDICAL CARE			35	100%	35
ARCPOINT LABS - BIRMINGHAM		29	6	17%	35
IRL		4	31	89%	35
QUEST DIAGNOSTICS INC.		3	31	91%	34
SCOTT LAKE HEALTH AND REHABILITATION CENTER		34			34
EXPERTUS LABORATORIES INC		13	21	62%	34
QUEST DIAGNOSTICS NICHOLS INSTITUTE- LPP		3	31	91%	34
LIFE CARE CENTER OF HILLIARD		30	4	12%	34
UNITED LABORATORY SERVICE		18	16	47%	34
SMA LAB		4	29	88%	33
KENDALL REGIONAL MEDICAL CENTER LAB	3		30	91%	33
PRIMECARE OF DOTHAN		24	9	27%	33
NEW YORK STATE ELR - NEWYORK-PRESBYTERIAN/QUEENS DIAGNOSTIC		32	1	3%	33
SOFT CELL LABORATORIES		31	2	6%	33
DESOTO MEMORIAL HOSPITAL LAB			33	100%	33
BAPTIST HEALTH EXPRESS CARE AT COUNTRY WALK		26	7	21%	33
ST FRANCIS HOSPITAL		26	6	19%	32
RASHDA ALBIBI M.D. P.A.		30	2	6%	32
MEDIPATH			32	100%	32
MEDONE URGENT CARE CENTER		2	30	94%	32
					32

Data through Oct 8, 2020 verified as of Oct 9, 2020 at 09:25 AM

Data in this report are provisional and subject to change.

Reporting lab	Inconclusive	Negative	Positive	Percent positive	Total
JAMES A. HALEY VETERANS' HOSPITAL			32	100%	32
ADVENT HEALTH CENTRA CARE - EAST ORLANDO		10	22	69%	32
NEW YORK STATE ELR - ERIE COUNTY MEDICAL CTR CLINICAL LABS		31			31
EMERALD COAST HOSPICE		31			31
NORTH SHORE UNIVERSITY HOSPITAL LABORATORY		29	2	6%	31
NEXT MOLECULAR ANALYTICS		1	30	97%	31
VA		15	16	52%	31
QUEST DIAGNOSTIC INC	1	4	26	84%	31
ST. MARYS MEDICAL CENTER		1	30	97%	31
QUEST DIAGNOSTICS-VERO BEACH-37TH ST		31			31
MANOR AT CARPENTERS		28	3	10%	31
RDX BIOSCIENCE,			30	100%	30
PRMG - EAST NAPLES		23	7	23%	30
WESTMINSTER ST AUGUSTINE		30			30
LABCORP - MIAMI		4	26	87%	30
AHSE ROP		29	1	3%	30
PARRISH MEDICAL CENTER		1	29	97%	30
BIOREFERENCE LABORATORIES, INC.		14	16	53%	30
MOLECULAR TESTING LABS		1	28	97%	29
SOLARIS HEALTHCARE IMPERIAL		29			29
LECONTE MEDICAL CENTER LAB		23	6	21%	29
PRECISION HEALTH SOLUTIONS LAB		6	23	79%	29
GENEDX		23	6	21%	29
DOH-WEST PALM BEACH BRANCH LABORATORY			29	100%	29
PALM GARDEN OF WINTER HAVEN		16	13	45%	29
LAKELAND REGIONAL HEALTH LAKE MIRIAM		5	24	83%	29
P4CLINICAL P4CLINICAL	3	2	24	83%	29
WUESTHOFF MEMORIAL HOSPITAL			29	100%	29
ADVENTHEALTH CENTRA CARE CITRUS PARK			29	100%	29
ST VINCENTS MEDICAL CENTER RIVERSIDE NURSING		4	25	86%	29
BAPTIST HEALTH EXPRESS CARE AT KEY BISCAYNE		25	4	14%	29
HUNT CLUB PEDIATRIC ASSOCIATES, P.A.		21	8	28%	29
MD LABS		11	17	61%	28
DOCTORS MEMORIAL FAMILY MEDICINE			28	100%	28
ACCURATE DIAGNOSTIC LAB		27	1	4%	28
ALTAMONTE PEDIATRIC ASSOCIATES		28			28
POPLAR HEALTHCARE PLLC	1	10	17	61%	28
UNIVERSITY OF MIAMI HEPATOLOGY DIAGNOSTIC LABORATORY			28	100%	28
Diatherix Laboratories, LLC		14	13	48%	27
CENTRA CARE- WINTER GARDEN		3	24	89%	27
BROWARD HEALTH CORAL SPRINGS EPIDEMIOLOGY DEPT			27	100%	27
ST. ANTHONY'S HOSPITAL			27	100%	27
AMEERAH LABS			27	100%	27
FHMG_CTR FOR SENIOR HEALTH		22	5	19%	27
JAMES A HALEY VETERAN'S HOSPITAL			27	100%	27
MINUTECLINIC DIAGNOSTIC OF SOUTH CAROLINA, LLC		26	1	4%	27
SUNCOAST LABS			27	100%	27

Data through Oct 8, 2020 verified as of Oct 9, 2020 at 09:25 AM

Data in this report are provisional and subject to change.

Reporting lab	Inconclusive	Negative	Positive	Percent positive	Total
CENTRA CARE CONWAY			27	100%	27
NEW YORK STATE ELR - QUEST DIAGNOSTICS INCORPORATED		24	3	11%	27
NEW YORK STATE ELR - ROCHESTER GENERAL HOSPITAL LABORATORY		26	1	4%	27
MD 365 MEDICAL CARE PLLC		27			27
MEDONE URGENT CARE AT ST. AUGUSTINE		1	26	96%	27
CDC		17	9	35%	26
NEW YORK STATE ELR - LENOX HILL HOSPITAL		23	3	12%	26
OAKTREE HEALTHCARE			26	100%	26
QUEST DIAGNOSTICS NICHOLS INSTITUTE - SJC (LPP)		21	5	19%	26
MONCRIEF ARMY HEALTH CLINIC			26	100%	26
DOH		13	12	48%	25
HEALTH FIRST-VIERA HOSPITAL		1	24	96%	25
VISITING PHYSICIANS ASSOCIATION LABORATORY		23	2	8%	25
IPSUM DIAGNOSTICS			25	100%	25
FLORIDA DEPARTMENT OF HEALTH IN POLK COUNTY		25			25
BROAD INSTITUTE CLINICAL SEQUENCING RESEARCH PLATFORM	1	22	2	8%	25
ADVENTHEALTH CENTRA CARE UNIVERSITY		3	22	88%	25
MOLECULAR DIAGNOSTICS		1	24	96%	25
NEW YORK STATE ELR - BRONX LEBANON HOSPITAL-MEDICAL CENTER		24	1	4%	25
WELLNOW URGENT CARE PC		24			24
TRUGENX		1	23	96%	24
NEW YORK STATE ELR - SARATOGA HOSPITAL LABORATORY		23	1	4%	24
PATRICK AIR FORCE BASE		1	23	96%	24
LABORATORY DYNAMICS		20	4	17%	24
WELLNOW URGENT CARE		23	1	4%	24
DIAMOND RIDGE		24			24
CONNECTICUT DEPARTMENT OF HEALTH		22	2	8%	24
EAST ALABAMA MEDICAL CENTER LABORATORY		18	6	25%	24
LAKE WALES MEDICAL CENTER INC		16	8	33%	24
GENE TOX WORLDWIDE		23			23
ADVENT HEALTH NEW SMYRNA BEACH			23	100%	23
FIRST CHOICE URGENT CARE			23	100%	23
THE TERRACE OF JACKSONVILLE		3	20	87%	23
UNIVERSITY ALABAMA		23			23
SIGNATURE HEALTHCARE AT THE COURTYARD		21	2	9%	23
LEE MEMORIAL HEALTH PARK LAB			23	100%	23
BAYFRONT MEDICAL		18	5	22%	23
AVENTIS BIO-SERVICES CTL		23			23
BIODESIX, INC.		19	4	17%	23
PRIMEHEALTH URGENT CARE		19	4	17%	23
BIOFIRE		7	16	70%	23
MAGNOLIA DIAGNOSTIC		1	22	96%	23
CARENOW		18	4	18%	22
EGL GENETIC DIAGNOSTICS		1	21	95%	22
ST. CLOUD HOSPITAL		20	2	9%	22
			22	100%	22
ST. JOSEPH'S HOSPITAL NORTH			//	<b>T()()</b> /()	

Data through Oct 8, 2020 verified as of Oct 9, 2020 at 09:25 AM

Data in this report are provisional and subject to change.

MOBILE DIVISION LABORATORY         7         15         68%           MCKSON HEALTH SYSTEM         1         21         95%           INCHY REGIONAL MEDICAL CENTER         14         8         36%           PREMIEW RIGERT CARE OF BREVARD         22         100%           PERNISYLVANIA DEPT OF HEALTH         19         3         14%           MINITEDELING DIAGNOSTIG OF RHODE ISLAND, LIC #1544         21         1         5%           STARKE FAMILY MEDICAL CENTER         19         2         10%           MASHINATOR NEHABILITATION AND NURSHING CENTER         21         100%           RESINIOR HEALTH OF WINTER PARK DUNDEE         21         100%           MULESTHOPF MEDICAL CENTERMELEDURNE         21         100%           FLORIDA DEPARTMENT OF HEALTH         14         7         33%           SINQUEST         3         18         86           EMPIRE CITY LABORATORIES ING         2         19         90%           MINUTECLING PAPASO         2         19         10 <tr< th=""><th>Reporting lab</th><th>Inconclusive</th><th>Negative</th><th>Positive</th><th>Percent positive</th><th>Total</th></tr<>	Reporting lab	Inconclusive	Negative	Positive	Percent positive	Total
AGNOSION HEATTH SYSTEM	PLANTATION BAY REHAB FACILITY		21	1	5%	22
TROY REGIONAL MEDICAL CENTER         14         8         36%           PREMIER UNGENT CARE OF BREVARD         22         100%           PREMISTURANID GOR PROP OF HEALTH         19         3         34%           MINITECLINIC DIAGNOSTIC OF BRODE ISLAND, LIC #1544         21         1         5%           STARKE FAMILY MEDICAL CENTER         19         2         10%           WASHINATON REHABILITATION AND NURSHING CENTER         21         100%           CIEVELAND CLINIC POUNDATION         11         10         88%           SENIOR HEALTH OF WINTER PARK DUNDEE         21         100%           WUSTHOPF MEDICAL CENTER MELBOURNE         21         100%           FLORIDA DEPARTMENT OF HEALTH         14         7         33%           SINQUEST         3         16         86%           BINQUEST         21         100%         10           MINUTECLINIC 94750         21         100%         10           CENTRAL ORDER SHORTHAL INC         19         1         5%           DECTORS MEMORIAL HOSPITAL INC         19         1         5%           UNITED HEALTH SUSSEMENT AND MEDICAL         20         10%         10%           SUNTRE INTERNAL HOSPITAL         20         10         <	MOBILE DIVISION LABORATORY		7	15	68%	22
IPREMISE UNICAPI CARE OF BREVARD         2         100%           PENNISYLVANIA DEPT OF HEALTH         19         3         14%           MINUTECLINC DIAGNOSTIC OF RHODE ESLAND, LIC #1544         21         1         5%           STARKE RAMILY MEDICAL CENTER         19         2         100%           WASHINGTON REHABILITATION AND NURSING CENTER         21         10         48%           CILEVELAND CLINE FOUNDATION         11         10         48%           SENIOR HEALTH OF WINTER PARK DUNDEE         21         100%           FLORIDA DEPARTMENT OF HEALTH         14         7         33%           SUNQUEST         3         18         86%           FLORIDA DEPARTMENT OF HEALTH         14         7         33%           SUNQUEST         3         18         86%           EMPIRE CITY LASORATORIES INC         21         100%           MINUTECLINIC 44750         21         100%           CVS PHARMACY         21         100%           NEW YORK STATE ELF - LOURDES HOSPITAL INC         20         100%           DICTORS MENORILL HOSPITAL         20         100%           PHEALTH NORTH ACKSONULLE         20         10         50%           ORLAND CHEATTH EMPERCINC DEPARTMENT	JACKSON HEALTH SYSTEM		1	21	95%	22
PENNSYLVANIA DEPT OF HEALTH         19         3         14%           MINUTECLINIC DIAGNOSTIC OF RHODE ISLAND, LLC #1544         21         1         5%           STARKE FAMILY REMOIGAL CENTER         19         2         10%           WASHINGTON REHABILITATION AND NURSING CENTER         21         10         48%           SENIOR HEALTH OF WINTER RARK DUNDEE         21         100%         100%           WUESTHOF MEDICAL CENTER RELBOURNE         21         100%         100%           FLORIDA DEPARTMENT OF HEALTH         14         7         33%         50%           SUNQUEST         2         19         90%         10         50%         <	TROY REGIONAL MEDICAL CENTER		14	8	36%	22
MINUTECLINIC DIAGNOSTIC OF RHODE ISLAND, LLC #1544  \$19	PREMIER URGENT CARE OF BREVARD			22	100%	22
STARKE FAMILY MEDICAL CENTER         19         2         10%           WASHINGTON REHABILITATION AND NURSING CENTER         21         CENTER AND CONTROL OF CONTROL OF A 11         10         48%           SENIOR HEALTH OF WINTER PARK DUNDEE         21         100%         100%         100%           MUESTHOFF MEDICAL CENTER-MELBOURNE         21         100%         <	PENNSYLVANIA DEPT OF HEALTH		19	3	14%	22
WASHINGTON REHABILITATION AND NURSING CENTER         21         48%           CLEVELAND CLINIC FOUNDATION         11         10         48%           SENIOR HEALTH OF WINTER PARK DUNDEE         21         100%           WLESTHOFF MEDICAL CENTER MELBOURNE         21         100%           FLORIDA DEPARTMENT OF HEALTH         13         8         86%           SINQUEST         3         18         86%           EMPIRE CITY LABORATORIES INC         2         19         90%           MINUTECLING #A750         21         100%         100%           NEW YORK STATE ELR - LOURDES HOSPITAL INC         19         1         5%           DOCTORS MEMORIAL HOSPITAL         20         100%         100%           UF HEALTH NORTH JACKSONVILLE         20         100%         100%           ORLANDO HEALTH EMERGENCY DEPARTMENT AND MEDICAL         20         100%         100%           MAYO CLINIC LABS - ROCHESTER SUPERIOR DRIVE         20         100%	MINUTECLINIC DIAGNOSTIC OF RHODE ISLAND, LLC #1544		21	1	5%	22
CLEVELAND CLINIC FOUNDATION         11         10         48%           SENIOR HEALTH OF WINTER PARK DUNDEE         21         100%           WUBSTHOFF MEDICAL CENTER MELBOURNE         21         100%           FLORIDA DEPARTMENT OF HEALTH         14         7         33%           SUNQUEST         3         18         86%           SUNQUEST         2         19         90%           EMPIRE CITY LABORATORIES INC         2         19         90%           MINUTECLINIC 44750         21         100%         10           CVS PHARMACY         19         1         5%           MEW YORK STATE ELR - LOURDES HOSPITAL INC         19         1         5%           DOCTORS MEMORIAL HOSPITAL         20         100%           DETARDATE MEDICAL         20         100%           SUSTREE INTERRAL MEDICAL         20         100%           MAYO CLINIC LABS - ROCHESTER SUPERIOR DRIVE         2         18         90%           THE CHAPPEL GROUP RESEARCH         20         1         96%           MAYO CLINIC LABS - ROCHESTER SUPERIOR DRIVE         2         18         90%           USF         1         19         95%           MAYON CLINIC LABS - ROCHESTER SUPERIOR DRIV	STARKE FAMILY MEDICAL CENTER		19	2	10%	21
SENIOR HEALTH OF WINTER PARK DUNDEE         21         100%           WUESTHOFF MEDIOAL CENTER MELBOURNE         21         100%           FLORIDA DEPARTMENT OF HEALTH         14         7         33%           SUNQUEST         3         18         86%           EMPIRE CITY LABORATORIES INC         21         100%           IMINUTECLING #4760         21         100%           CVS PHARMACY         21         100%           NEW YORK STATE EUR - LOURDES HOSPITAL INC         19         11         55%           DUCTORS MEMORIAL HOSPITAL         20         10%         10%           DELANDO HEALTH EMERGENCY DEPARTMENT AND MEDICAL         20         10%         10%           SUNTREE INTERNAL MEDICINE         20         10%         1	WASHINGTON REHABILITATION AND NURSING CENTER		21			21
FUORIDA DEPARTMENT OF HEALTH         14         7         33%	CLEVELAND CLINIC FOUNDATION		11	10	48%	21
FLORIDA DEPARTMENT OF HEALTH	SENIOR HEALTH OF WINTER PARK DUNDEE		21			21
SUNQUEST         3         18         86%           EMPIRE CITY LABORATORIES INC         2         19         90%           ININUTECLINIC #4760         21         100%           CVS PHARMACY         21         100%           DECYORK STATE ELR - LOURDES HOSPITAL INC         19         1         5%           DOCTORS MEMORIAL HOSPITAL         20         100%         1           UP HEALTH NORTH JACKSONNULE         20         100%         1           ORLANDO HEALTH EMERGENCY DEPARTMENT AND MEDICAL         20         1         50%           SUNTREE INTERNAL MEDICINE         20         1         90%         1           MAYO CLINIC LABS - ROCHESTER SUPERIOR DRIVE         2         0         1         90%         1         50%         1         90%         1         1         90%         1         1         90%         1         1         90%         1         1         90%         1         1         1         90%         1         1         1         90%         1         1         1         90%         1         1         1         1         1         1         1         1         1         1         1         1         1 <td< td=""><td>WUESTHOFF MEDICAL CENTER-MELBOURNE</td><td></td><td></td><td>21</td><td>100%</td><td>21</td></td<>	WUESTHOFF MEDICAL CENTER-MELBOURNE			21	100%	21
EMPIRE CITY LABORATORIES INC         21         10%           MINUTECLINIC #4760         21         100%           CNS PHARMACY         19         1         5%           NEW YORK STATE ELR - LOURDES HOSPITAL INC         19         1         5%           DOCTORS MEMORIAL HOSPITAL         9         11         55%           UF HEALTH NORTH JACKSONVILLE         20         100%           ORRANDO HEALTH EMERGENCY DEPARTMENT AND MEDICAL         20         1           SUNTREE INTERNAL MEDICINE         2         18         90%           MAYO CLINIC LABS - ROCHESTER SUPERIOR DRIVE         2         18         90%           THE CHAPPEL GROUP RESEARCH         20         1         18         90%           MAKO MEDICAL LABORATORIES         3         17         85%         1         15%         1         15%         1         15%         1         15%         1         15%         1         1         15%         1	FLORIDA DEPARTMENT OF HEALTH		14	7	33%	21
MINUTECLINIC #4760         21         MONOR           CVS PHARMACY         21         100%           NEW YORK STATE EIR - LOURDES HOSPITAL INC         19         11         55%           DOCTORS MEMORIAL HOSPITAL         20         100%         100%           DIF HEALTH NORTH JACKSONVILLE         20         100%         100%           ORLANDO HEALTH EMERGENCY DEPARTMENT AND MEDICAL         20         100%         100%           SUNTREE INTERNAL MEDICINE         20         18         90%         100%           MAYO CLINIC LABS - ROCHESTER SUPERIOR DRIVE         20         10         100%	SUNQUEST		3	18	86%	21
CVS PHARMACY         21         100%           NEW YORK STATE ELR - LOURDES HOSPITAL INC         19         1         5%           DOCTORS MEMORIAL HOSPITAL         9         11         5%           UF HEALTH NORTH JACKSONVILE         20         100%           ORLANDO HEALTH EMERGENCY DEPARTMENT AND MEDICAL         20         100%           SUNTREE INTERNAL MEDICINE         20         18         90%           MAYO CLINIC LABS - ROCHESTER SUPERIOR DRINE         20         18         90%           HEE CHAPPEL GROUP RESEARCH         20         18         90%           ADVENTIST HEALTH SYSTEM FLORIDA         20         19         5%           USF         1         19         95%           USF         1         19         95%           USF         1         19         95%           USF         1         19         95%           USF         1         1         95%           USF         1         1         1         95%           USF         1         1         1         5%           USF         1         1         1         5%           USA         2         1         1         <	EMPIRE CITY LABORATORIES INC		2	19	90%	21
NEW YORK STATE ELR - LOURDES HOSPITAL INC         19         15         5%           DOCTORS MEMORIAL HOSPITAL         9         11         55%           UF HEALTH NORTH JACKSONVILLE         20         10%           ORLANDO HEALTH EMERGENCY DEPARTMENT AND MEDICAL         20	MINUTECLINIC #4760		21			21
DOCTORS MEMORIAL HOSPITAL         9         11         55%           UF HEALTH NORTH JACKSONVILLE         20         100%         100%           ORLANDO HEALTH EMERGENCY DEPARTMENT AND MEDICAL         20	CVS PHARMACY			21	100%	21
UF HEALTH NORTH JACKSONVILLE       20       100%         ORLANDO HEALTH EMERGENCY DEPARTMENT AND MEDICAL       20       100%         SUNTREE INTERNAL MEDICINE       20       18       90%         MAYO CLINIC LABS - ROCHESTER SUPERIOR DRIVE       20       18       90%         THE CHAPPEL GROUP RESEARCH       20       18       90%         ADVENTIST HEALTH SYSTEM FLORIDA       20       19       85%         MAKO MEDICAL LABORATORIES       3       17       85%         USF       1       19       95%         USF       1       19       95%         USAND COAST PEDIATRICS PA       1       19       95%         ASSOCIATED PATHOLOGISTS       16       4       20%         UNIPATH       13       7       35%         UNIPATH       13       7       35%         UNIPATH       13       7       35%         UNIPATH       13       7       35%         UNIPATH       13       17       85%         UNIPATH       13       17       85%         UNIPATH       13       10       85%         UNIPATH       13       10       85%         UNIPATH	NEW YORK STATE ELR - LOURDES HOSPITAL INC		19	1	5%	20
OR LANDO HEALTH EMERGENCY DEPARTMENT AND MEDICAL       20         SUNTREE INTERNAL MEDICINE       20         MAYO CLINIC LASS - ROCHESTER SUPERIOR DRIVE       2       18       90%         THE CHAPPEL GROUP RESEARCH       20	DOCTORS MEMORIAL HOSPITAL		9	11	55%	20
SUNTREE INTERNAL MEDICINE         20           MAYO CLINIC LABS - ROCHESTER SUPERIOR DRIVE         2         18         90%           THE CHAPPEL GROUP RESEARCH         20	UF HEALTH NORTH JACKSONVILLE			20	100%	20
MAYO CLINIC LABS - ROCHESTER SUPERIOR DRIVE         2         18         90%           THE CHAPPEL GROUP RESEARCH         20	ORLANDO HEALTH EMERGENCY DEPARTMENT AND MEDICAL		20			20
THE CHAPPEL GROUP RESEARCH         20           ADVENTIST HEALTH SYSTEM FLORIDA         20           MAKO MEDICAL LABORATORIES         3         17         85%           USF         1         19         95%           USEAND COAST PEDIATRICS PA         19         1         5%           ASSOCIATED PATHOLOGISTS         16         4         20%           UNIPATH         13         7         35%           LABCORP - CLEARWATER         3         17         85%           UNITED LABS         20	SUNTREE INTERNAL MEDICINE		20			20
ADVENTIST HEALTH SYSTEM FLORIDA         20           MAKO MEDICAL LABORATORIES         3         17         85%           USF         1         19         95%           ISLAND COAST PEDIATRICS PA         19         1         5%           ASSOCIATED PATHOLOGISTS         16         4         20%           UNITHIAL LABORATORY         3         17         85%           LABCORP - CLEARWATER         20         10         4         20%           LABCORP - CLEARWATER         20         10         4         20%         10         4         20%         10         4         20%         10         4         20%         10         4         20%         10         4         20%         10         4         20%         10         4         20%         10         4         20%         10         4         20%         10         4         20%         10         4         20%         10         4         20%         10         4         20%         10         4         20%         10         10         4         10         4         10         4         10         10         10         10         10         10         10<	MAYO CLINIC LABS - ROCHESTER SUPERIOR DRIVE		2	18	90%	20
MAKO MEDICAL LABORATORIES       3       17       85%         USF       1       19       95%         ISLAND COAST PEDIATRICS PA       19       1       5%         ASSOCIATED PATHOLOGISTS       16       4       20%         UNIPATH       13       7       35%         LABCORP - CLEARWATER       13       7       35%         LABCORP - CLEARWATER       3       17       85%         LABCORP - CLEARWATER       20       10       10         UNITED LABS       20       10       10       10         PECONIC BAY MEDICAL CENTER LABORATORY       16       4       20%       10 <td< td=""><td>THE CHAPPEL GROUP RESEARCH</td><td></td><td>20</td><td></td><td></td><td>20</td></td<>	THE CHAPPEL GROUP RESEARCH		20			20
USF       1       19       95%         ISLAND COAST PEDIATRICS PA       19       1       5%         ASSOCIATED PATHOLOGISTS       16       4       20%         UNIPATH       13       7       35%         LABCORP - CLEARWATER       3       17       85%         UNITED LABS       20	ADVENTIST HEALTH SYSTEM FLORIDA		20			20
ISLAND COAST PEDIATRICS PA       19       1       5%         ASSOCIATED PATHOLOGISTS       16       4       20%         UNIPATH       13       7       35%         LABCORP - CLEARWATER       3       17       85%         UNITED LABS       20	MAKO MEDICAL LABORATORIES		3	17	85%	20
ASSOCIATED PATHOLOGISTS  UNIPATH  LABCORP - CLEARWATER  LABCORP - CLEARWATER  LABCORP - CLEARWATER  3 17 85%  UNITED LABS  PECONIC BAY MEDICAL CENTER LABORATORY  16 4 20%  CORAL GABLES HOSPITAL  19 100%  INTEGRATED REGIONAL LABORATORIES - LARGO  MEDCOMP SCIENCES  19 100%  MEDCOMP SCIENCES  19 100%  MEDCOMP SCIENCES  19 100%  MEDILE PHYSICIAN SERVICE  19 100%  HUNTINGTON HOSPITAL LABORATORY  18 1 5%  EXOSOME DIAGNOSTICS  19 100%  MED HEALTHY MINORS, LLC.  MED HEALTHY SERVICES  18 1 5%  PALO ALTO VA MEDICAL CENTER - SEMINOLE  LAKE CITY VETERANS HOSPITAL  XPRESS WELLNESS URGENT CARE  18 100%  XPRESS WELLNESS URGENT CARE  18 100%  XPRESS WELLNESS URGENT CARE  18 100%	USF		1	19	95%	20
UNIPATH       13       7       35%         LABCORP - CLEARWATER       3       17       85%         UNITED LABS       20       —         PECONIC BAY MEDICAL CENTER LABORATORY       16       4       20%         CORAL GABLES HOSPITAL       19       100%         INTEGRATED REGIONAL LABORATORIES - LARGO       19       100%         MEDCOMP SCIENCES       19       100%         LAB INTERMARKET FACILITY LAB       1       18       95%         MOBILE PHYSICIAN SERVICE       19       1       5%         HUNTINGTON HOSPITAL LABORATORY       18       1       5%         EXOSOME DIAGNOSTICS       19       1       5%         HEALTHY MINORS, LLC.       19       1       5%         MED HEALTH SERVICES       18       1       5%         PALO ALTO VA MEDICAL CENTER       1       18       95%         FAST TRACK URGENT CARE CENTER - SEMINOLE       19       100%         LAKE CITY VETERANS HOSPITAL       18       100%         XPRESS WELLNESS URGENT CARE       18       100%	ISLAND COAST PEDIATRICS PA		19	1	5%	20
LABCORP - CLEARWATER       3       17       85%         UNITED LABS       20       ————————————————————————————————————	ASSOCIATED PATHOLOGISTS		16	4	20%	20
UNITED LABS       20         PECONIC BAY MEDICAL CENTER LABORATORY       16       4       20%         CORAL GABLES HOSPITAL       19       100%         INTEGRATED REGIONAL LABORATORIES - LARGO       19       100%         MEDCOMP SCIENCES       19       100%         LAB INTERMARKET FACILITY LAB       1       18       95%         MOBILE PHYSICIAN SERVICE       19       100%         HUNTINGTON HOSPITAL LABORATORY       18       1       5%         EXOSOME DIAGNOSTICS       19       1       1       1       5%         HEALTHY MINORS, LLC.       19       1       5%       1       1       1       5%       1       <	UNIPATH		13	7	35%	20
PECONIC BAY MEDICAL CENTER LABORATORY       16       4       20%         CORAL GABLES HOSPITAL       19       100%         INTEGRATED REGIONAL LABORATORIES - LARGO       19       100%         MEDCOMP SCIENCES       19       100%         LAB INTERMARKET FACILITY LAB       1       18       95%         MOBILE PHYSICIAN SERVICE       19       100%       10	LABCORP - CLEARWATER		3	17	85%	20
CORAL GABLES HOSPITAL       19       100%         INTEGRATED REGIONAL LABORATORIES - LARGO       19       100%         MEDCOMP SCIENCES       19       100%         LAB INTERMARKET FACILITY LAB       1       18       95%         MOBILE PHYSICIAN SERVICE       19       100%	UNITED LABS		20			20
INTEGRATED REGIONAL LABORATORIES - LARGO       19       100%         MEDCOMP SCIENCES       19       100%         LAB INTERMARKET FACILITY LAB       1       18       95%         MOBILE PHYSICIAN SERVICE       19          HUNTINGTON HOSPITAL LABORATORY       18       1       5%         EXOSOME DIAGNOSTICS       19   <	PECONIC BAY MEDICAL CENTER LABORATORY		16	4	20%	20
MEDCOMP SCIENCES       19       100%         LAB INTERMARKET FACILITY LAB       1       18       95%         MOBILE PHYSICIAN SERVICE       19       100%       100%         HUNTINGTON HOSPITAL LABORATORY       18       1       5%       100%	CORAL GABLES HOSPITAL			19	100%	19
LAB INTERMARKET FACILITY LAB       1       18       95%         MOBILE PHYSICIAN SERVICE       19       ————————————————————————————————————	INTEGRATED REGIONAL LABORATORIES - LARGO			19	100%	19
MOBILE PHYSICIAN SERVICE       19         HUNTINGTON HOSPITAL LABORATORY       18       1       5%         EXOSOME DIAGNOSTICS       19	MEDCOMP SCIENCES			19	100%	19
HUNTINGTON HOSPITAL LABORATORY       18       1       5%         EXOSOME DIAGNOSTICS       19       ————————————————————————————————————	LAB INTERMARKET FACILITY LAB		1	18	95%	19
EXOSOME DIAGNOSTICS  HEALTHY MINORS, LLC.  MED HEALTH SERVICES  PALO ALTO VA MEDICAL CENTER  FAST TRACK URGENT CARE CENTER - SEMINOLE  LAKE CITY VETERANS HOSPITAL  XPRESS WELLNESS URGENT CARE  19 100%  18 100%	MOBILE PHYSICIAN SERVICE		19			19
HEALTHY MINORS, LLC.  MED HEALTH SERVICES  PALO ALTO VA MEDICAL CENTER  FAST TRACK URGENT CARE CENTER - SEMINOLE  LAKE CITY VETERANS HOSPITAL  XPRESS WELLNESS URGENT CARE  19 100%  18 100%  18 100%	HUNTINGTON HOSPITAL LABORATORY		18	1	5%	19
MED HEALTH SERVICES  PALO ALTO VA MEDICAL CENTER  FAST TRACK URGENT CARE CENTER - SEMINOLE  LAKE CITY VETERANS HOSPITAL  XPRESS WELLNESS URGENT CARE  18 100%  18 100%	EXOSOME DIAGNOSTICS		19			19
PALO ALTO VA MEDICAL CENTER  FAST TRACK URGENT CARE CENTER - SEMINOLE  LAKE CITY VETERANS HOSPITAL  XPRESS WELLNESS URGENT CARE  1 18 95%  19 100%  18 100%  18 100%	HEALTHY MINORS, LLC.		19			19
FAST TRACK URGENT CARE CENTER - SEMINOLE  LAKE CITY VETERANS HOSPITAL  XPRESS WELLNESS URGENT CARE  19 100%  18 100%  19 100%  19 100%	MED HEALTH SERVICES		18	1	5%	19
LAKE CITY VETERANS HOSPITAL 18 100%  XPRESS WELLNESS URGENT CARE 18 100%	PALO ALTO VA MEDICAL CENTER		1	18	95%	19
XPRESS WELLNESS URGENT CARE 18 100%	FAST TRACK URGENT CARE CENTER - SEMINOLE			19	100%	19
	LAKE CITY VETERANS HOSPITAL			18	100%	18
MADISON CORE LABORATORIES 17 1 6%	XPRESS WELLNESS URGENT CARE			18	100%	18
	MADISON CORE LABORATORIES		17	1	6%	18

Data through Oct 8, 2020 verified as of Oct 9, 2020 at 09:25 AM

Data in this report are provisional and subject to change.

Reporting lab	Inconclusive	Negative	Positive	Percent positive	Total
LABCORP INC		5	13	72%	18
INTERCOASTAL MEDICAL GROUP			18	100%	18
SOUTHEAST ALABAMA MEDICAL CENTER			18	100%	18
NEW YORK STATE ELR - BROOKDALE UNIVERSITY HOSPITAL		17	1	6%	18
PATHGROUP			18	100%	18
SEVEN RIVERS REGIONAL MEDICAL CENTER		5	13	72%	18
STONE WASH CLINICAL LABORATORIES		2	16	89%	18
TPCA CLINICAL LABORATORIES		15	3	17%	18
NEW YORK STATE ELR - VASSAR BROTHERS MEDICAL CENTER LABORATORY		17			17
JACKSON NORTH MEDICAL CENTER		2	15	88%	17
FHMG-FLORIDA HOSPITAL MEDICAL GROUP		14	3	18%	17
AMERICAN HEALTH ASSOCIATES OF TAMPA		2	15	88%	17
REDITUS LABORATORIES			17	100%	17
PARK WEST MEDICAL CENTER		16	1	6%	17
WATSON CLINIC LLP SOUTH			17	100%	17
MANDARIN PEDIATRICS		15	2	12%	17
MONTEFIORE NEW ROCHELLE HOSPITAL		15	1	6%	16
CENTRA CARE-LBV			16	100%	16
QUESTDIAGNOSTICS INCORPORATED		2	14	88%	16
NORTHWELL HEALTH PLAINVIEW HOSPITAL LABORATORY		14	2	13%	16
ADVENTHEALTH CENTRA CARE - KIDS LAKE MARY		14	2	13%	16
AFC URGENT CARE ST. PETERSBURG			16	100%	16
COLOR GENOMICS, INC.		15	1	6%	16
UPMC CHAUTAUQUA AT WCA LABORATORY		16			16
MINUTECLINIC DIAGNOSTIC OF RHODE ISLAND, LLC #212		16			16
DEPARTMENT OF VETERANS AFFAIRS MEDICAL CENTER			16	100%	16
CENTRA CARE – APOPKA			16	100%	16
BAYCARE OUTREACH LABORATORY SERVICES		3	13	81%	16
ADVENT HEALTH SEBRING			16	100%	16
MINUTE CLINIC LLC #2216		15	1	6%	16
NEW YORK STATE ELR - ST PETER'S BENDER LABORATORY		16			16
ADVENTHEALTH CENTRA CARE WINTER GARDEN		2	14	88%	16
CONSOLIDATED LAB SERVICES		8	8	50%	16
ASCENSION ST. VINCENT'S PRIMARY CARE			16	100%	16
ADVENTHEALTH CENTRA CARE TEMPLE TERRACE			16	100%	16
RDV SPORTSPLEX PEDIATRICS		12	4	25%	16
DIACARTA INC.		16			16
STATEN ISLAND UNIVERSITY HOSPITAL-POUCH		16			16
AFC URGENT CARE		2	14	88%	16
ORLANDO HEALTH		2	13	87%	15
MILLENNIUM PHYSICIAN GROUP LCC		_	15	100%	15
ADVENTHEALTH ZEPHYRHILLS			15	100%	15
COLLIER HMA PHYSICIAN MANAGEMENT LLC		13	2	13%	15
PHYSICIANS STAT			15	100%	15
MILTON 4707		15	10		15
UVMMC MICROBIOLOGY		14	1	7%	15
SOUTHERN LABORATORY		<u> </u>	15	100%	15
			10	_00/0	10

Data through Oct 8, 2020 verified as of Oct 9, 2020 at 09:25 AM

Data in this report are provisional and subject to change.

Reporting lab	Inconclusive	Negative	Positive	Percent positive	Total
NEW YORK STATE ELR - LONG ISLAND JEWISH MED CTR		15			15
BOZEMAN HEALTH DEACONESS HOSPITAL		12	3	20%	15
SARKIS CLINICAL TRIALS		13	2	13%	15
ARCPOINT LABS OF SARASOTA		1	14	93%	15
DIATHERIX		13	2	13%	15
URGENT CARE CLINIC OF LINCOLN		14	1	7%	15
Q ANSWER LAB		2	13	87%	15
DELRAY MEDICAL CENTER LAB		1	14	93%	15
EVERLYWELL		9	6	40%	15
QUEST DIAGNOSTICS INCORPORATED			15	100%	15
POARCH BANC CREEK INDIANS TRIBAL HEALTH DEPARTMENT			14	100%	14
LINCOLN DIAGNOSTIC LAB		14			14
PHOSPHORUS DIAGNOSTICS		12	2	14%	14
WHITE WILSON MEDICAL CENTER CLINIC			14	100%	14
WESTPAC LABS		1	13	93%	14
BAPTIST SOUTH MEDICAL CENTER		2	12	86%	14
OKEECHOBEE HEALTHCARE FACILITY			14	100%	14
FAST TRACK URGENT CARE CENTER - TYRONE			14	100%	14
CENTRA CARE - SAND LAKE			14	100%	14
NATIONS BEST FAMILY HEALTH CARE			14	100%	14
HEALTH CENTRAL HOSPITAL			14	100%	14
ADVENTHEALTH CENTRE CARE - KISSIMMEE			14	100%	14
NEW YORK STATE ELR - LABORATORY ALLIANCE OF CENTRAL NEW		14			14
CVS PHARMACY # 10423		13	1	7%	14
NEW YORK STATE ELR - GOOD SAMARITAN HOSPITAL LABORATORY		13	1	7%	14
XERA MED RESEARCH			14	100%	14
ADVENTHEALTH CENTRA CARE ORANGE CITY		1	13	93%	14
FLORIDA STATE HOSPITAL			13	100%	13
ADVENT HEALTH LAKE WALES MEDICAL GROUP		9	4	31%	13
LONGLEAF DIAGNOSTIC LABORATORIES		2	11	85%	13
FLORIDA PEDIATRICS			13	100%	13
TAYLORVILLE FAMILY MEDICINE		9	4	31%	13
CLINICAL LABORATORY SERVICES			13	100%	13
SOUTHEAST FAMILY HEALTHCARE CENTER			13	100%	13
SANTA ROSA HMA PHYS MGMT		11	2	15%	13
TEN HEALTHCARE		2	11	85%	13
NEW YORK STATE ELR - ELMHURST HOSPITAL CENTER		12	1	8%	13
EXPRESS CARE OF BELLEVIEW		13			13
NEW YORK PRESBYTERIAN - ALLEN HOSPITAL		13			13
ESCAMBIA COMMUNITY CLINIC		2	11	85%	13
TALLAHASSEE PRIMARY CARE ASSOC, PA		12	1	8%	13
ESCAMBIA COUNTY JAIL		11	2	15%	13
FLORIDA HEALTH CARE PLANS			13	100%	13
HEALTHQUEST LABORATORIES		4	9	69%	13
WEDGEWOOD HEALTHCARE CENTER		10	3	23%	13
MINUTE CLINIC INCORPORATE		12	1	8%	13
ADVANCED URGENT CARE		11	2	15%	13

Data through Oct 8, 2020 verified as of Oct 9, 2020 at 09:25 AM

Data in this report are provisional and subject to change.

Reporting lab	Inconclusive	Negative	Positive	Percent positive	Tota
CVS MINUTE CLINIC			13	100%	13
DAVID LAWRENCE CENTER		11	2	15%	13
WOODLANDS MEDICAL SPECIALISTS		10	3	23%	13
DEPARTMENT OF VETERANS AFFAIRS ORLANDO MEDICAL CENTER			12	100%	12
AYERS NURSING AND REHABILITATION CENTER		12			12
FLORIDA COMMUNITY HEALTH CENTER OF ST. LUCIE		1	11	92%	12
NEW YORK STATE ELR - NORTH CENTRAL BRONX HOSP		11	1	8%	12
FLORIDA DEPT OF HEALTH		4	8	67%	12
CANTON-POTSDAM HOSPITAL LABORATORY		12			12
ADVENTHEALTH CENTRA CARE ORMOND BEACH			12	100%	12
PROMEDICA LABORATORIES		11	1	8%	12
ED FRASER MEMORIAL HOSPITAL			12	100%	12
NEW YORK STATE ELR - JACOBI MEDICAL CENTER		12			12
LABCORP BURLINGTON CYTO		9	3	25%	12
NEW YORK STATE ELR - JAMAICA HOSPITAL MEDICAL CENTER		12			12
SHELBY COUNTY HEALTH CARE CORPORATION		9	3	25%	12
LEON CHD		12			12
AMERICAN ESOTERIC LABORATORIES			12	100%	12
SOLARIS HEALTHCARE OSCEOLA		11	1	8%	12
DYNAMIC DNA LAB		1	11	92%	12
UNIVERSITY HILLS HEALTH AND REHABILITATION CENTER		10	2	17%	12
PALM RIVER COMMUNITY HEALTH CENTER		11	1	8%	12
GLEN OAKS HEALTH AND REHABILITATION CENTER			12	100%	12
CURATIVE TEXAS		9	3	25%	12
CARESPOT OF NOCATEE			12	100%	12
CHARLES AIESI CONSULTING INC		11	1	8%	12
IREPERTOIRE_MOL_LAB		12			12
BIO-REFERENCE LABORATORIES			12	100%	12
URGENT CARE TCMA			12	100%	12
TOTAL RENAL LABORATORIES INC		7	5	42%	12
COASTAL HEALTH AND REHAB		12			12
LAB CORP OF AMERICA		4	8	67%	12
LIFE CARE CENTER OF WINTER HAVEN			12	100%	12
BROWARD DIALYSIS			12	100%	12
CVS PHARMACY, INC DBA CVS/PHARMACY #5685		12			12
SANFORD MOBILE LAB		9	2	18%	11
FHMG FLORIDA HOSPITAL MEDICAL GROUP		8	3	27%	11
MAINSTREET FAMILY CARE		1	10	91%	11
INDIAN RIVER MEDICAL CENTER		11			11
VPA PC LAB		11			11
FUNGAL REFERENCE LABORATORY		11			11
KEYS MEDICAL GROUP			11	100%	11
DELAWARE CVS PHARMACY, LLC		11			11
PROMEDICA LABORITORIES		10	1	9%	11
SMILEY MEDICAL GROUP		11			11
POCONO MEDICAL CENTER		11			11
KEY PRIMARY CASE			11	100%	11

Data through Oct 8, 2020 verified as of Oct 9, 2020 at 09:25 AM

Data in this report are provisional and subject to change.

Reporting lab	Inconclusive	Negative	Positive	Percent positive	Total
PROHEALTH			11	100%	11
GRAND ST PAUL CVS		11			11
TREASURE COAST URGENT CARE			11	100%	11
EAST LAKE PEDIATRICS			11	100%	11
NEW YORK STATE ELR - SOUTHSIDE HOSPITAL NORTHWELL HEALTH LABORATORY		10	1	9%	11
ACHS		2	9	82%	11
NORTH FLORIDA PEDIATRICS-MARIANNA		1	10	91%	11
ADVENTHEALTH PEDIATRICS/LAKE MARY PEDS		10	1	9%	11
UNIV OF MIAMI			11	100%	11
PALM BEACH PATHOLOGY		9	2	18%	11
PARKWEST MEDICAL CENTER		9	1	10%	10
NEW YORK STATE ELR - CATHOLIC HEALTH SERVICES REGIONAL LABORATORY		8	2	20%	10
BAYCARE LABORATORIES		1	9	90%	10
BAYVIEW MEDICAL		10			10
ST CATHERINE OF SIENA HOSPITAL		10			10
NEW JERSEY DEPARTMENT OF HEALTH COMMUNICABLE DISEASE SERVICE		3	7	70%	10
ONE MILO		10			10
ST ELIZABETH MEDICAL CENTER LABORATORY		9	1	10%	10
SARNO EXTENDED HOURS			10	100%	10
NULL		10			10
ASURANCE SCIENTIFIC LABORATORIES		10			10
CAPE REGIONAL MEDICAL CENTER		10			10
NEW YORK STATE ELR - HUDSON VALLEY HOSPITAL CENTER LABORATORY		9	1	10%	10
UMHC/SYLVESTER AT KENDALL		1	9	90%	10
ST VINCENT'S EAST LABORATORY		9	1	10%	10
BOCA BIOLISTIC REFERENCE LAB			10	100%	10
NORTH CAROLINA DEPARTMENT OF HEALTH & HUMAN SERVICES			10	100%	10
UNK		8	2	20%	10
BROWARD HEALTH CARE			10	100%	10
BAY PINES VA		1	9	90%	10
MEDICAL LABORATORY DIAGNOSTICS			10	100%	10
PINELLAS COUNTY HEALTH DEPARTMENT		2	8	80%	10
CENTRA CARE – LAKE NONA		1	9	90%	10
URGENT CARE WEST CLINIC		8	2	20%	10
NORTH OKALOOSA PHYSICIAN GROUP		10			10
ACCESS 365 URGENT CARE		9	1	10%	10
INTERNATIONAL MEDICAL LABORATORY		10			10
WOLFSON (USE BAPTIST)			10	100%	10
LAKE MARY KIDS CENTRA CARE			10	100%	10
ACADIAN DIAGNOSTIC LABORATORIES		8	2	20%	10
CLEVELAND CLINIC			10	100%	10
FLORIDA HOSPITAL LABS		1	9	90%	10
CORE LABORATORY		1	9	90%	10
LAKE BALDWIN CBOC		9	1	10%	10
DALE MEDICAL CENTER		5	4	44%	9
LAB CORPORATION OF AMERICA		1	8	89%	9
CREATIVE TESTING SOLUTIONS		3	6	67%	9

Data through Oct 8, 2020 verified as of Oct 9, 2020 at 09:25 AM

Data in this report are provisional and subject to change.

Reporting lab	Inconclusive	Negative	Positive	Percent positive	Tota
ADVENTHEALTH CENTRA CARE - HUNTERS CREEK			9	100%	9
PATHOGENIUS LABORATORIES		2	7	78%	9
PRATTVILLE BAPTIST HOSPITAL		8	1	11%	9
MAINSTREET FAMILY URGENT CARE			9	100%	9
PRECISION GENETICS			9	100%	9
STATE LAB		1	8	89%	9
BROOKWOOD BAPTIST MEDICAL CENTER		9			9
COMMUNITY HEALTH CENTER		2	7	78%	9
MOUNT DORA PEDIATRICS		8	1	11%	9
UNAVAILABLE/UNKNOWN/NO INFORMATION FOUND			9	100%	9
PALM BAY URGENT CARE			9	100%	9
MEDEMERGE		8	1	11%	9
CLERMONT HEALTH AND REHAB			9	100%	9
ROCKLEDGE		1	8	89%	9
NEWYORK-PRESBYTERIAN/ LAWRENCE HOSPITAL LABORATORY		9			9
FLORIDA DEPARTMENT OF HEALTH IN HILLSBOROUGH COUNTY			9	100%	9
APPLE DIAGNOSTICS LAB		3	6	67%	9
SPORTS DRUG TESTING LABORATORY			9	100%	9
CENTURY HEALTH AND REHABILITATION CENTER			9	100%	9
MICHIGAN DEPARTMENT OF HEALTH AND HUMAN SERVICES			9	100%	9
GCPM MANUAL MICROBIOLOGY		1	8	89%	9
BAY CARE OCCUPATIONAL CLINIC			9	100%	9
MASSACHUSETTS GENERAL HOSPITAL		1	8	89%	9
MHHS All Lab Subsection		9			9
PHYSICIANS PRIMARY CARE OF SOUTHWEST FLORIDA		9			9
METRO KNOXVILLE HMA		8	1	11%	9
AURORA DIAGNOSTICS		1	8	89%	9
NEW YORK STATE ELR - BROOKLYN HOSPITAL CENTER DOWNTOWN CAMPUS		9			9
FLORIDA DEPARTMENT OF HEALTH IN LAKE COUNTY		3	6	67%	9
ST JOSEPH HOSPITAL		8	1	11%	9
NORTH BAY HOSPITAL			8	100%	8
FLORIDA HOSPITAL		2	6	75%	8
HEALTHMARK REGIONAL HOSPITAL LAB		4	4	50%	8
Maury Regional Hospital		5	3	38%	8
Cleveland Clinic Laboratories		4	4	50%	8
LABORATORY CORPORATION OF AMER		5	3	38%	8
X-GENE MOLECULAR LABS		1	7	88%	8
INDIGO MANOR NURSING AND REHABILITATION CENTER			8	100%	8
RIVERSIDE MEDICAL GROUP		7	1	13%	8
LABCORP - NAPLES		1	7	88%	8
CONEY ISLAND HOSPITAL		8			8
EMERALD COAST PEDIATRICS			8	100%	8
WALGREENS #05398		7	1	13%	8
NEW YORK STATE ELR - JAMES J PETERS VA MEDICAL CENTER		6	2	25%	8
AIM LABORATORIES			8	100%	8
COVANCE CENTRAL LABORATORY			8	100%	8

Data through Oct 8, 2020 verified as of Oct 9, 2020 at 09:25 AM

Data in this report are provisional and subject to change.

Reporting lab	Inconclusive	Negative	Positive	Percent positive	Tota
LEHIGH VALLEY HOSPITAL		3	5	63%	8
GENEUS DIAGNOSTICS			8	100%	8
BAYCARE MEDICAL GROUP INC			8	100%	8
APPALACHIAN REGIONAL HEALTHCARE SYSTEM		8			8
CHEMISYS LABORATORIES			8	100%	8
MINUTECLINIC DIAGNOSTIC OF ILLINOIS		7	1	13%	8
LAKELAND REGIONAL RESPIRATORY CARE CENTER			8	100%	8
ST. JOSEPH HOSPITAL AND HEALTH CARE INC.			8	100%	8
CIAN DIAGNOSTICS			8	100%	8
CVS/PHARMACY #10373		8			8
DOCTOR'S IN HOUSE LAB			8	100%	8
PONCE THERAPY CARE CENTER		5	3	38%	8
LEE MEMORIAL LAB GULF COAST	2		6	75%	8
MICHIGAN DEPARTMENT OF COMMUNITY HEALTH		1	7	88%	8
cvs			8	100%	8
LABCORP - BRANDON		4	4	50%	8
SYLVESTER AT PLANTATION LABORATORY		7	1	13%	8
BAYONET POINT MEDICAL CENTER			8	100%	8
THE COMMONWEALTH OF MASSACHUSETTS			8	100%	8
EXECUTIVE MEDICAL SERVICES		8			8
ABBOTT			8	100%	8
PRIMARY CARE SOUTH INC			8	100%	8
BAPTIST OUTPATIENT			8	100%	8
LIFE CARE CITRUS COUNTY			8	100%	8
ARNOT OGDEN MEDICAL CENTER LABORATORY		8			8
FLORIDA CLINICAL LAB			7	100%	7
BOCA RATON REGIONAL HOSPITAL LAB			7	100%	7
COLORADO DEPARTMENT OF PUBLIC HEALTH AND ENVIRONMENT			7	100%	7
CORE BIO LABS		5	2	29%	7
INTERMOUNTAIN CENTRAL LAB		1	6	86%	7
MI2297090CV HOLLAND-23D2189684		7			7
CARITHERS PEDIATRIC GROUP		5	2	29%	7
SAMARITAN MEDICAL CENTER		7			7
ALACHUA			7	100%	7
RICHMOND UNIVERSITY MEDICAL CENTER		6	1	14%	7
COLORADO DEPARTMENT OF HEALTH LABORATORY SERVICES DIVISION			7	100%	7
ASCENSION ST. VINCENT'S SOUTHSIDE			7	100%	7
KORGENE LAB		1	6	86%	7
NEW YORK STATE ELR - LONG ISLAND JEWISH VALLEY STREAM		7			7
CARENOW URGENT CARE			7	100%	7
HOLY NAME MEDICAL CENTER		6	1	14%	7
FINLAY C. LABORATORY		3	4	57%	7
MINUTECLINIC DIAGNOSTIC MEDICAL GROUP		7			7
WESTMINSTER WOODS ON JULINGTON CREEK		7			7
NORTHSHORE UNIVERSITY HEALTHSYSTEM EVANSTON HOSPITAL LAB			7	100%	7
SUNCOAST URGENT CARE			7	100%	7
QUEST DIAGNOSTIC		3	4	57%	7

Data through Oct 8, 2020 verified as of Oct 9, 2020 at 09:25 AM

Data in this report are provisional and subject to change.

Reporting lab	Inconclusive	Negative	Positive	Percent positive	Total
LEE COUNTY HEALTH DEPARTMENT		4	3	43%	7
HEALTH CARE LABORATORY SERVICES		1	6	86%	7
AVANTE ST CLOUD		4	3	43%	7
TOTAL ACCESS URGENT CARE			7	100%	7
BARRY UNIVERSITY STUDENT HEALTH SERVICES		6	1	14%	7
ORMOND BEACH CENTRA CARE			7	100%	7
GULF COAST MEDICAL GROUP		2	5	71%	7
LAKELAND REGIONAL HEALTH			7	100%	7
DCH REGIONAL MEDICAL CENTER LABORATORY		7			7
QUE		4	3	43%	7
FLORIDA HOSPITAL KISSIMMEE		4	3	43%	7
BEAUMONT LABORATORY			7	100%	7
FLORIDA HOSPITAL WINTER GARDEN		6	1	14%	7
TRUE HEALTH DIAGNOSTICS		1	6	86%	7
PINELLAS COUNTY JAIL			7	100%	7
NO NAME		5	2	29%	7
WALGREENS #03413		5	2	29%	7
LABCORP RARITAN		7			7
NEW YORK STATE ELR - SUNY UPSTATE MEDICAL UNIVERSITY		7			7
ARCHBOLD MEMORIAL HOSPITAL/LAB		3	4	57%	7
GADSDEN REGIONAL MEDICAL CENTER		7			7
LABCORP-PORT ST.LUCIE		6	1	14%	7
ADVENT HEALTH CENTRE CARE		4	3	43%	7
BAY CARE			7	100%	7
DOCTORS URGENT CARE			7	100%	7
BIOTECH CLINICAL LABORATORIES, INC.			6	100%	6
GRACE REHABILITATION CENTER OF VERO BEACH		4	2	33%	6
MINUTECLINIC DIAGNOSTIC OF RHODE ISLAND, LLC #590		6			6
SAINT PETER'S UNIVERSITY HOSPITAL		6			6
BAYFRONT HEALTH PUNTA GORDA			6	100%	6
PARAMOUNT URGENT CARE			6	100%	6
AFTER HOURS PEDIATRICS			6	100%	6
UNIVERSITY HOSPITAL		4	2	33%	6
TAMIAMI LAB MILLENIUM			6	100%	6
GENE STREET LABORATORIES, LLC		6			6
WATAUGA MEDICAL CENTER		4	2	33%	6
MEYER PEDIATRICS		3	3	50%	6
CVS SC2297110CV CHARLSTON		6			6
MIDMICHIGAN MEDICAL CENTER			6	100%	6
CVS PHARMACY NO 10613		5	1	17%	6
PEDIATRIC CARE CENTER- JACKSONVILLE BEACH		1	5	83%	6
PHELPS HOSPITAL LABORATORY		6			6
BAYCARE ALLIANT HOSPITAL			6	100%	6
TMH PHYSICIAN PARTNERS - MONTICELLO		6			6
CONNECTDX		2	4	67%	6
		6			6
NEW YORK STATE ELR - BELLEVUE HOSPITAL CENTER DEPARTMENT		0			( )

Data through Oct 8, 2020 verified as of Oct 9, 2020 at 09:25 AM

Data in this report are provisional and subject to change.

Reporting lab	Inconclusive	Negative	Positive	Percent positive	Tota
NOVANT HEALTH GOHEALTH URGENT CARE-HARRISBURG		1	5	83%	6
ACH			6	100%	6
NICHOLS INSTITUTE QUEST DIAGNOSTICS	1	2	3	50%	6
HELIX DIAGNOSTICS			6	100%	6
WALGREENS #007354		5	1	17%	6
BioReference Laboratories, Inc		1	5	83%	6
HUNT CLUB MEDICAL		5	1	17%	6
BLOUNT MEMORIAL HOSPITAL		6			6
FLORIDA WOMAN CARE LABORATORY			6	100%	6
VIRTUA VOORHEES HOSPITAL		4	2	33%	6
PALMETTO HEALTH ALLIANCE		3	3	50%	6
ALACHUA COUNTY HEALTH DEPARTMENT			6	100%	6
MINUTECLINIC DIAGNOSTIC OF TEXAS, LLC #2580		6			6
CAPITAL HEALTH PLAN LABORATORIES			6	100%	6
BAPTIST MEDICAL CENTER EAST		4	2	33%	6
ROCKLEDGE FAMILY HEALTH			6	100%	6
ONEIDA HEALTHCARE CENTER		6			6
WALGREENS #6637		6			6
UM MILLER SCHOOL OF MEDICINE			6	100%	6
ASCENSION ST VINCENT'S SOUTHSIDE		1	5	83%	6
LAKE NONA MEDICAL SERVICES		3	3	50%	6
LABCORP NEW PORT RICHEY			6	100%	6
VA COMMUNITY CLINIC			6	100%	6
DOCTORS CLINICAL LABORATORY, INC		5	1	17%	6
LAWTON CHILES HEALTH CENTER		1	5	83%	6
MAUREEN OROURKE-FUTEY			6	100%	6
CHILDREN'S MEDICAL CENTER			6	100%	6
ADVENTHEALTH CENTRA CARE - SAND LAKE			6	100%	6
DOH JACKSONVILLE CENTRAL LABORATORY		3	3	50%	6
ENIGMA DIAGNOSTIC, INC.			6	100%	6
DOH-TAMPA BRANCH LABORATORY (MLK BLVD)		3	3	50%	6
DOH - INDIAN RIVER		5	1	17%	6
LABCORP DIAGNOSTICS-MIAMI		2	4	67%	6
MAINSTREET FAMILY SELECT		1	5	83%	6
CAREWELL 301 - WARWICK			6	100%	6
DORAL URGENT CARE			6	100%	6
ECOLAB GROUP		2	4	67%	6
SHELBY BAPTIST MEDICAL CENTER		2	4	67%	6
BETH ISRAEL DEACONESS MEDICAL CENTER			6	100%	6
LAB UNKNOW		6			6
BROWARD COUNTY HEALTH DEPT.			5	100%	5
LINCOLN MEDICAL AND MENTAL HEALTH CENTER		5			5
ISLAND URGENT CARE PLLC		5			5
UAB DIV OF INFECTIOUS DISEASES LAB		5			5
ST VINCENT'S CHILTON		4	1	20%	5
VRL EUROFINS		3	2	40%	5
STATEN ISLAND UNIVERSITY HOSPITAL		5			5

Data through Oct 8, 2020 verified as of Oct 9, 2020 at 09:25 AM

Data in this report are provisional and subject to change.

	Inconclusive	Negative	Positive	Percent positive	Total
STATEN ISLAND UNIVERSITY HOSPITAL SEGUINE AVE		5			5
SIMED LABORATORY		1	4	80%	5
GRACE PEDIATRICS			5	100%	5
DARDEN WELLNESS CENTER		5			5
MONTEFIORE ST LUKE'S CORNWALL HOSPITAL		4	1	20%	5
CVS LA2297224CV NEW ORLEANS		5			5
GLEN COVE HOSPITAL		5			5
FELICIDAD MEDICAL CENTER			5	100%	5
PRECISION LABS LLC		2	3	60%	5
XRL SXF REF LAB		5			5
WALGREENS NO 09204		5			5
PATHGROUP LABS, LLC		4	1	20%	5
ROBERT WOOD JOHNSON HOSPITAL		4	1	20%	5
INTERNAL MEDICINE SPECIALISTS			5	100%	5
AEL KNOXVILLE			5	100%	5
COMMUNITY HEALTH OF SOUTH FLORIDA			5	100%	5
UPMC HEALTH SYSTEM		4	1	20%	5
QUEST DIAGNOSTICS- MELBOURNE			5	100%	5
WALGREENS #04834		5			5
SUNRISE DIAGNOSTIC LABORATORY			5	100%	5
AMERICAN FAMILY MEDICAL		5			5
UNKNOWN LAB			5	100%	5
NEW YORK STATE ELR - VA NEW YORK HARBOR HEALTHCARE SYSTEM		5			5
LUXOR SCIENTIFIC LLC			5	100%	5
NORTH FLORIDA PEDIATRICS JASPER			5	100%	5
CENTRAL FLORIDA HEALTH CARE INC			5	100%	5
NORTHWESTERN MEMORIAL HOSPITAL			5	100%	5
MANATEE PEDIATRICS			5	100%	5
HARMONY CLINIC		1	4	80%	5
BIOTECH			5	100%	5
WEST PACIFIC MEDICAL LABORATORY			5	100%	5
THE VILLAGES CLINICAL LAB		4	1	20%	5
PROHEALTH CARE ASSOCIATES MOBILE		4	1	20%	5
AMMON ANALYTICAL LABORATORIES		5			5
WADSWORTH CENTER - DAVID AXELROD INSTITUTE		5			5
LABCORP - ORLANDO		1	4	80%	5
BEACH HOUSE		5			5
NEW YORK STATE ELR - ELLIS HOSPITAL LABORATORY		5			5
WOODHULL MEDICAL AND MENTAL HEALTH CTR		5			5
OMNICARE PHARMACY OFTEXAS 1, LP DBA OMNICARE		5			5
NEW YORK STATE ELR - SAMARITAN HOSPITAL LABORATORY		5			5
THOMAS JEFFERSON UNIVERSITY HOSPITAL		4	1	20%	5
EMERGENCY MEDICAL CENTER			5	100%	5
NEW YORK STATE ELR - NEW YORK METHODIST HOSPITAL		5			5
ADVENTHEALTH CARROLLWOOD			5	100%	5
COOPER HOSPITAL/UNIVERSITY MEDICAL		5			5

Data through Oct 8, 2020 verified as of Oct 9, 2020 at 09:25 AM

Data in this report are provisional and subject to change.

Reporting lab	Inconclusive	Negative	Positive	Percent positive	Total
MINUTECLINIC #4029		5			5
MEDRITE		1	4	80%	5
CVS/PHARMACY #17637		5			5
DMH STEINHATCHEE FAMILY MEDICINE		3	2	40%	5
ST CHARLES HOSPITAL LABORATORY		5			5
ERIC C MARSHAL MD, PC DBA MINUTECLINIC		5			5
FRANCES WARDE MEDICAL LABORATORY		2	3	60%	5
MIAMI BEACH HEALTH CENTER			5	100%	5
ST ANTHONY NORTH			5	100%	5
CVS PHARMACY INC DBA CVS PHARMACY #10227		5			5
ARCPOINT LABS		3	2	40%	5
ETHOS LABORATORIES		5			5
PEDIATRIC HEALTH CARE ALLIANCE			5	100%	5
JFK MEDICAL CENTER NORTH LAB			5	100%	5
DOCTOR'S IN-HOUSE LAB/COMMUNITY HEALTH CENTERS OF PINELLAS - PINELLAS P			5	100%	5
JERSEY SHORE MEDICAL CENTER		5			5
CHILDREN'S HOSPITAL OF PHILADELPHIA		5			5
MINUTECLINIC DIAGNOSTIC OF TEXAS, LLC		5			5
EXPRESS TESTING-ONE			4	100%	4
CARENOW URGENT CARE - LAKE MARY			4	100%	4
UNKNOWN - MI		2	2	50%	4
ABBOTT NORTHWESTERN HOSPITAL LAB		1	3	75%	4
GUTHRIE MEDICAL GROUP LABORATORIES		4			4
NEW YORK STATE ELR - INSTITUTE OF PATHOLOGY KINGS COUNTY		4			4
CARE FAST MURABELLA		2	2	50%	4
COUNTY OF LOS ANGELES			4	100%	4
WALGREEN		2	2	50%	4
NEW YORK STATE ELR - GLENS FALLS HOSPITAL DEPARTMENT OF PATHOLOGY		4			4
DOCTOR'S IN-HOUSE LAB/COMMUNITY HEALTH CENTERS OF PINELLAS - CLEARWATE			4	100%	4
OKLAHOMA STATE UNIVERSITY DIAGNOSTIC LAB			4	100%	4
TANNER MEDICAL CENTER EAST AL		4			4
CVS PHARMACY, INC DBA CVS/PHARMACY #10581		4			4
PENSACOLA PEDIATRICS - PACE		2	2	50%	4
WALGREENS #17132		4			4
TUKA PEDIATRICS			4	100%	4
PENNSYLVANIA DEPARTMENT OF HEALTH BUREAU OF LABORATORIES			4	100%	4
STUART REHABILITATION AND HEALTHCARE			4	100%	4
FAMILY HEALTH CENTERS OF SWF LABS		1	3	75%	4
NEW YORK STATE ELR - NEW YORK PRESBYTERIAN-LOWER MANHATTAN		4			4
ADVENTHEALTH MEDICAL GROUP INTERNAL MEDICINE AT WINTER HAVEN		1	3	75%	4
NEW YORK STATE ELR - ORANGE REGIONAL MEDICAL CENTER LABORATORY		4			4
JOHNS HOPKINS MEDICAL LABORATORIES		1	3	75%	4
FISHERMEN'S HOSPITAL			4	100%	4
NEW YORK STATE ELR - MONTEFIORE MEDICAL CENTER LABORATORIES NORTH		4			4
WALGREENS #11293		4			4
EGL GENETICS DIAGNOSTICS			4	100%	4
BAPTIST ER TOWN CTR			4	100%	4

Data through Oct 8, 2020 verified as of Oct 9, 2020 at 09:25 AM

Data in this report are provisional and subject to change.

Reporting lab	Inconclusive	Negative	Positive	Percent positive	Total
AZALEA HEALTH		2	2	50%	4
QUEST DIAGNOSITCS INCORPORATED		1	3	75%	4
EISENHOWER ARMY MEDICAL CENTER			4	100%	4
FLORIDA HOSPITAL ALTAMONTE		2	2	50%	4
BAPTIST HEALTH			4	100%	4
NOVANT HEALTH INPATIENT CARE			4	100%	4
Northwell Lab			4	100%	4
NORTHPORT MEDICAL CENTER LAB		4			4
NORTHERN WESTCHESTER HOSPITAL LABORATORY		3	1	25%	4
BIO-TECH CLINICAL LABORATORIES			4	100%	4
MADWAR		3	1	25%	4
QUEST DIAGNOSTIC INC TECHINICAL			4	100%	4
WALGREENS #06861		4			4
DELTONA HEALTH CARE			4	100%	4
NORTHERN DUTCHESS HOSPITAL LABORATORY		4			4
SONORA QUEST LABORATORIES			4	100%	4
UNIVERSITY OF CHICAGO MEDICAL CENTER LAB			4	100%	4
LABCORP PHOENIX		2	2	50%	4
AARK LABORATORY		4			4
WALGREENS #09353		4			4
VA GULF COAST VETERANS HEALTH CARE SYSTEM			4	100%	4
MIAMI CANCER INSTITUTE			4	100%	4
COVENIENT CARE MEDICAL CLINIC			4	100%	4
MARY IMOGENE BASSETT HOSPITAL COOPERSTOWN		4			4
YOUR FAMILY WALK-IN CLINIC			4	100%	4
QUEENS HOSPITAL CENTER		4			4
SONIC REFERENCE LABORATORY			4	100%	4
METHODIST MEDICAL CENTER		3	1	25%	4
LABCORP-CRYSTAL RIVER		1	3	75%	4
DTR LABS		3	1	25%	4
METROPOLITAN HOSPITAL CENTER		4			4
FLORIDA HEALTH CARE			4	100%	4
CAREWELL 202			4	100%	4
WAKEMED		1	3	75%	4
NAPHCARE, INC.			4	100%	4
SOUTHWESTERN REGIONAL MEDICAL CENTER - TULSA		4			4
THE CLINIC PREMISE HEALTH			4	100%	4
MEDICAL CENTER AT OCEAN REEF		1	3	75%	4
GENUS DIAGNOSTICS			4	100%	4
GEORGE SAFRAN MD PC		4			4
INTERMARKET FACILITY			4	100%	4
LIFE CARE OF PORT SAINT LUCIE		1	3	75%	4
ADVANCED DIAGNOSTIC LABORATORY			4	100%	4
COLLIER COUNTY HEALTH DEPT.		2	2	50%	4
RIVERVIEW REGIONAL MEDICAL CENTER		4			4
			4	1000/	1
CELAL GUROL ERBAY, MD			4	100%	4

Data through Oct 8, 2020 verified as of Oct 9, 2020 at 09:25 AM

Data in this report are provisional and subject to change.

Reporting lab	Inconclusive	Negative	Positive	Percent positive	Total
UCLA HEALTHCARE CLINICAL LABS			4	100%	4
TA LABCORP TAMPA			4	100%	4
EPIPHANY HEALTH		2	2	50%	4
DAVITA LABORATORY		4			4
MEDLOGIC, LLC		1	3	75%	4
ISLAND COAST PEDIATRICS		4			4
ISLAND COAST PEDIATRICS IN-HOUSE LAB		4			4
IU HEALTH PATHOLOGY			4	100%	4
MINUTECLINIC, LLC #08366		3	1	25%	4
PATHLINE			4	100%	4
MD ANDERSON			4	100%	4
CAPE COD HOSPITAL			4	100%	4
MISSOURI DEPARTMENT OF HEALTH AND SENIOR SERVICES			4	100%	4
MOLECULAR PATHOLOGY LABORATORY			4	100%	4
WINTER PARK CARE AND REHABILITATION			4	100%	4
LIFE CARE CENTER OF JACKSONVILLE			4	100%	4
PARAMOUNT WALK-IN CLINIC		1	3	75%	4
FORT SANDERS REGIONAL LABORATORY		4			4
BAYCARE OUTREACH LABORATORY HOSPITAL			4	100%	4
IRL MARKET LAB			4	100%	4
PRECISION DIAGNOSTICS INC - NJ		4			4
PARROTT MEDICAL CLINIC			4	100%	4
PEDIATRICS OF ALTAMONTE		4			4
NEW YORK STATE ELR - COLUMBIA MEMORIAL HOSPITAL LABORATORY		4			4
ILLINOIS DEPT OF PUBLIC HEALTH LAB - SPRINGFIELD			4	100%	4
GENETIC TECHNOLOGICAL INNOVATIONS			4	100%	4
NEW HAMPSHIRE DEPARTMENT OF HEALTH AND HUMAN SERVICES		3	1	25%	4
INFECTION CONTROL/ EMPHEALTH		3	1	25%	4
PRIMECARE OF DOTHAN-DALEVILLE CLINIC		4			4
SANFORD MOBILE LAB PGA TOUR		4			4
SOUTHEASTERN REGIONAL MEDICAL CENTER			4	100%	4
PENN MEDICINE PRINCETON MEDICAL CENTER		4			4
TELEVISIT MALABAR PEDIATRICS			4	100%	4
UAB		3	1	25%	4
FINLAY		1	3	75%	4
SANFORD SOUTH UNIVERSITY		4			4
UAH STUDENT HEALTH CENTER		4			4
WEST			3	100%	3
NOT INDICATED		1	2	67%	3
TEXAS DEPARTMENT OF STATE HEALTH SERVICES		1	2	67%	3
BAYCARE MEDICAL GROUP			3	100%	3
EAST BANK HOSPITAL - UNIVERSITY OF MINNESOTA MEDICAL CENTER			3	100%	3
DYNACARE LABORATORIES			3	100%	3
THE MINIER URGENT CARE		2	1	33%	3
BAY CARE LAB SERVICES/ST. ANTHONY'S HOSPITAL			3	100%	3
WALGREENS #19348		3	J		3
DELTON HEALTH CARE		J	3	100%	3

Data through Oct 8, 2020 verified as of Oct 9, 2020 at 09:25 AM

Data in this report are provisional and subject to change.

SOUTHEASTERN LABORATORY SISL PLASMA PRACTICE MANAGEMENT OF AMERICA, INC. THE UNIVERSITY OF VERMONT MEDICAL CENTER THE TERRACE OF KISSIMMEE PATIENT FIRST - ALLENTOWN WALGREENS #5317 IA OUTPATIENT MADISON COUNTY MEMORIAL HOSP AHEY CLINIC MEDICAL CENTER WESLEY CHAPEL INTERNAL MEDICINE AND PEDIATRICS MADISON HEALTH AND REHAB HARBOUR ISLAND PEDIATRICS THOMAS LANGLEY MERICAN FAMILY CARE- ORANGE BEACH SENEVA GENERAL HOSPITAL LABORATORY TIMBER RIDGE LABORATORY DEACONESS HOSPITAL BARONESS ERLANGER HOSPITAL BARONESS ERLANGER HOSPITAL DINICARE PHARMACY OF TEXAS 1. SISM HEALTH ST LOUIS MICROBIOLOGY LABORATORY PALM BEACH COUNTY HEALTH DEPARTMENT LABORATORY PALM BEACH COUNTY HEALTH DEPARTMENT LABORATORY ANALGREENS #10775 DACH MAIN LAB HARDEE MANOR HEALTH CARE CENTER PALMS OF SEBRING PRISMA HEALTH MIDLANDS QUATRACOR PLIC PALMS WEST HOSPITAL PATIENTS FIRST LAKE ELLA MEDICAL CENTER PALMS WEST HOSPITAL PATIENTS FIRST LAKE ELLA MEDICAL CENTER PALMS PORT SQUARE QHC UPSTATE MEDICAL PC ECLRS PHYSICIANS REGIONAL CLINIC	3 3 3 3 3	3 3 3 3 3 3 3 3 3 3 3 3 3 3 3 3	100% 100% 100% 100% 100% 100% 100% 100%	3 3 3 3 3 3 3 3 3 3 3 3 3
PRACTICE MANAGEMENT OF AMERICA, INC. THE UNIVERSITY OF VERMONT MEDICAL CENTER THE TERRACE OF KISSIMMEE PATIENT FIRST - ALLENTOWN WALGREENS #5317 VA OUTPATIENT MADISON COUNTY MEMORIAL HOSP ANHEY CLINIC MEDICAL CENTER WESLEY CHAPEL INTERNAL MEDICINE AND PEDIATRICS MADISON HEALTH AND REHAB HARBOUR ISLAND PEDIATRICS THOMAS LANGLEY MERICAN FAMILY CARE- ORANGE BEACH SENEVA GENERAL HOSPITAL LABORATORY TIMBER RIDGE LABORATORY DEACONESS HOSPITAL SARONESS ERLANGER HOSPITAL DIMICARE PHARMACY OF TEXAS 1 SSM HEALTH ST LOUIS MICROBIOLOGY LABORATORY PALM BEACH COUNTY HEALTH DEPARTMENT LABORATORY PACE URGENT CARE - FARMINGBALE DHIO STATE UNIVERSITY MEDICAL CENTER WALGREENS #10775 DACH MAIN LAB HARDEE MANOR HEALTH CARE CENTER PALMS OF SEBRING PRISMA HEALTH MIDLANDS QUATRACOR PLLC PALMS WEST HOSPITAL PATIENTS FIRST LAKE ELLA MEDICAL CENTER DAIRY ROAD URGENT CARE LAKE PORT SQUARE QHC UPSTATE MEDICAL CENTER DAIRY ROAD URGENT CARE LAKE PORT SQUARE QHC UPSTATE MEDICAL CENTER DAIRY ROAD URGENT CARE LAKE PORT SQUARE QHC UPSTATE MEDICAL CENTER DAIRY ROAD URGENT CARE LAKE PORT SQUARE QHC UPSTATE MEDICAL CLINIC	3 3 3 3 3	3 3 3 1 3 3 3 3 3 3 3	100%  100%  100%  100%  100%  100%  100%  100%  100%  100%  100%	3 3 3 3 3 3 3 3 3 3 3
THE UNIVERSITY OF VERMONT MEDICAL CENTER THE TERRACE OF KISSIMMEE PATIENT FIRST - ALLENTOWN WALGREENS #5317 AN OUTPATIENT MADISON COUNTY MEMORIAL HOSP ANHEY CLINIC MEDICAL CENTER WESLEY CHAPEL INTERNAL MEDICINE AND PEDIATRICS MADISON HEALTH AND REHAB HARBOUR ISLAND PEDIATRICS THOMAS LANGLEY MERICAN FAMILY CARE- ORANGE BEACH GENEVA GENERAL HOSPITAL LABORATORY TIMBER RIDGE LABORATORY DEACONESS HOSPITAL BARONESS ERLANGER HOSPITAL DIMICARE PHARMACY OF TEXAS 1 SSM HEALTH ST LOUIS MICROBIOLOGY LABORATORY PALM BEACH COUNTY HEALTH DEPARTMENT LABORATORY PACE URGENT CARE - FARMINGDALE DHIO STATE UNIVERSITY MEDICAL CENTER WALGREENS #10775 DACH MAIN LAB HARDEE MANOR HEALTH CARE CENTER PALMS OF SEBRING PRISMA HEALTH MIDLANDS QUATRACOR PLLC PALMS WEST HOSPITAL PATIENTS FIRST LAKE ELLA MEDICAL CENTER DALRY ROAD URGENT CARE CHICKS PHYSICIANS REGIONAL CLINIC	3 3 3 3 3	3 3 1 3 3 3 3 3 3 3	100% 100% 33% 100% 100% 100% 100% 100% 1	3 3 3 3 3 3 3 3 3 3 3 3
THE TERRACE OF KISSIMMEE PATIENT FIRST - ALLENTOWN  NALGREENS #5317  /A OUTPATIENT  MADISON COUNTY MEMORIAL HOSP  LAHEY CLINIC MEDICAL CENTER  MESLEY CHAPEL INTERNAL MEDICINE AND PEDIATRICS  MADISON HEALTH AND REHAB  HARBOUR ISLAND PEDIATRICS  IMMORIAN FAMILY CARE- ORANGE BEACH  SENEVA GENERAL HOSPITAL LABORATORY  IMMER RIDGE LABORATORY  DEACONESS HOSPITAL  BARONESS ERLANGER HOSPITAL  DINNICARE PHARMACY OF TEXAS 1  SISM HEALTH ST LOUIS MICROBIOLOGY LABORATORY  PALM BEACH COUNTY HEALTH DEPARTMENT LABORATORY  PALM BEACH COUNTY HEALTH DEPARTMENT LABORATORY  PALM BEACH CANTY HEALTH DEPARTMENT LABORATORY  PALM SON HEALTH CARE CENTER  WALGREENS #10775  DACH MAIN LAB  HARDEE MANOR HEALTH CARE CENTER  PALMS OF SEBRING  PRISMA HEALTH MIDLANDS  QUATRACOR PLLC  PALMS WEST HOSPITAL  PATIENTS FIRST LAKE ELLA MEDICAL CENTER  DAIRY ROAD URGENT CARE  LAKE PORT SQUARE  QHC UPSTATE MEDICAL CINIC  POLYSICIANS REGIONAL CLINIC	3 3 3 3 3	3 3 1 3 3 3 3 3 3	100%  100%  33%  100%  100%  100%  100%  100%  100%	3 3 3 3 3 3 3 3 3
PATIENT FIRST - ALLENTOWN MALGREENS #5317  /A OUTPATIENT MADISON COUNTY MEMORIAL HOSP AHEY CLINIC MEDICAL CENTER MESLEY CHAPEL INTERNAL MEDICINE AND PEDIATRICS MADISON HEALTH AND REHAB HARBOUR ISLAND PEDIATRICS HOMAS LANGLEY MERICAN FAMILY CARE- ORANGE BEACH SENEVA GENERAL HOSPITAL LABORATORY DEACONESS HOSPITAL BARONESS ERLANGER HOSPITAL BARONESS ERLANGER HOSPITAL DIMICARE PHARMACY OF TEXAS 1 BSM HEALTH ST LOUIS MICROBIOLOGY LABORATORY PALM BEACH COUNTY HEALTH DEPARTMENT LABORATORY PALM BEACH COUNTY HEALTH DEPARTMENT LABORATORY PALM BEACH COUNTY MEDICAL CENTER MALGREENS #10775 DACH MAIN LAB HARDEE MANOR HEALTH CARE CENTER PALMS OF SEBRING PRISMA HEALTH MIDLANDS QUATRACOR PLLC PALMS WEST HOSPITAL PATIENTS FIRST LAKE ELLA MEDICAL CENTER DAIRY ROAD URGENT CARE LAKE PORT SQUARE QHC UPSTATE MEDICAL PC ECLRS PHYSICIANS REGIONAL CLINIC	3 3 3	3 3 1 3 3 3 3 3 3	100%  100%  33%  100%  100%  100%  100%  100%  100%	3 3 3 3 3 3 3 3 3 3
WALGREENS #5317  /A OUTPATIENT  MADISON COUNTY MEMORIAL HOSP  AHEY CLINIC MEDICAL CENTER  WESLEY CHAPEL INTERNAL MEDICINE AND PEDIATRICS  MADISON HEALTH AND REHAB  HARBOUR ISLAND PEDIATRICS  HOMAS LANGLEY  MERICAN FAMILY CARE- ORANGE BEACH  SENEVA GENERAL HOSPITAL LABORATORY  DIEACONESS HOSPITAL  BARONESS ERLANGER HOSPITAL  DANICARE PHARMACY OF TEXAS 1  SEM HEALTH ST LOUIS MICROBIOLOGY LABORATORY  PALM BEACH COUNTY HEALTH DEPARTMENT LABORATORY  PALM SEACH COUNTY HEALTH DEPARTMENT LABORATORY  PALM SEACH COUNTY HEALTH DEPARTMENT LABORATORY  PALM SEACH COUNTY HEALTH CENTER  WALGREENS #10775  DACH MAIN LAB  HARDEE MANOR HEALTH CARE CENTER  PALMS OF SEBRING  PRISMA HEALTH MIDLANDS  QUATRACOR PLLC  PALMS WEST HOSPITAL  PATIENTS FIRST LAKE ELLA MEDICAL CENTER  DAIRY ROAD URGENT CARE  PALMS PORT SQUARE  QHC UPSTATE MEDICAL PC  ECLRS  PHYSICIANS REGIONAL CLINIC	3 3 3	3 1 3 3 3 3 3 3 3	100% 33% 100% 100% 100% 100% 100% 100%	3 3 3 3 3 3 3 3
AN OUTPATIENT MADISON COUNTY MEMORIAL HOSP LAHEY CLINIC MEDICAL CENTER MESLEY CHAPEL INTERNAL MEDICINE AND PEDIATRICS MADISON HEALTH AND REHAB HARBOUR ISLAND PEDIATRICS THOMAS LANGLEY MERICAN FAMILY CARE- ORANGE BEACH GENEVA GENERAL HOSPITAL LABORATORY TIMBER RIDGE LABORATORY DEACONESS HOSPITAL BARONESS ERLANGER HOSPITAL DIMICARE PHARMACY OF TEXAS 1 SISM HEALTH ST LOUIS MICROBIOLOGY LABORATORY PALM BEACH COUNTY HEALTH DEPARTMENT LABORATORY AFC URGENT CARE - FARMINGDALE DHIO STATE UNIVERSITY MEDICAL CENTER MALGREENS #10775 DACH MAIN LAB HARDEE MANOR HEALTH CARE CENTER PALMS OF SEBRING PRISMA HEALTH MIDLANDS QUATRACOR PLLC PALMS WEST HOSPITAL PATIENTS FIRST LAKE ELLA MEDICAL CENTER DAIRY ROAD URGENT CARE LAKE PORT SQUARE QHC UPSTATE MEDICAL PC ECLRS PHYSICIANS REGIONAL CLINIC	3 3 3	1 3 3 3 3 3 3 3	33% 100% 100% 100% 100% 100% 100%	3 3 3 3 3 3 3 3 3
MADISON COUNTY MEMORIAL HOSP LAHEY CLINIC MEDICAL CENTER MESLEY CHAPEL INTERNAL MEDICINE AND PEDIATRICS MADISON HEALTH AND REHAB HARBOUR ISLAND PEDIATRICS THOMAS LANGLEY MERICAN FAMILY CARE- ORANGE BEACH GENEVA GENERAL HOSPITAL LABORATORY TIMBER RIDGE LABORATORY DEACONESS HOSPITAL BARONESS ERLANGER HOSPITAL DIMNICARE PHARMACY OF TEXAS 1 DISM HEALTH ST LOUIS MICROBIOLOGY LABORATORY PALM BEACH COUNTY HEALTH DEPARTMENT LABORATORY AFC URGENT CARE - FARMINGDALE DHIO STATE UNIVERSITY MEDICAL CENTER MALGREENS #10775 DACH MAIN LAB HARDEE MANOR HEALTH CARE CENTER PALMS OF SEBRING PRISMA HEALTH MIDLANDS QUATRACOR PLLC PALMS WEST HOSPITAL PATIENTS FIRST LAKE ELLA MEDICAL CENTER DAIRY ROAD URGENT CARE CHES PHYSICIANS REGIONAL CLINIC	3 3	1 3 3 3 3 3 3 3	33% 100% 100% 100% 100% 100% 100%	3 3 3
AHEY CLINIC MEDICAL CENTER MESLEY CHAPEL INTERNAL MEDICINE AND PEDIATRICS MADISON HEALTH AND REHAB HARBOUR ISLAND PEDIATRICS IHOMAS LANGLEY MERICAN FAMILY CARE- ORANGE BEACH SENEVA GENERAL HOSPITAL LABORATORY IMBER RIDGE LABORATORY DEACONESS HOSPITAL BARONESS ERLANGER HOSPITAL BARONESS ERLANGER HOSPITAL DIMICARE PHARMACY OF TEXAS 1 SSM HEALTH ST LOUIS MICROBIOLOGY LABORATORY PALM BEACH COUNTY HEALTH DEPARTMENT LABORATORY AFC URGENT CARE - FARMINGDALE DHIO STATE UNIVERSITY MEDICAL CENTER MALGREENS #10775 DACH MAIN LAB HARDEE MANOR HEALTH CARE CENTER PALMS OF SEBRING PRISMA HEALTH MIDLANDS QUATRACOR PLLC PALMS WEST HOSPITAL PATIENTS FIRST LAKE ELLA MEDICAL CENTER DAIRY ROAD URGENT CARE CHESP PHYSICIANS REGIONAL CLINIC	3 3	3 3 3 3 3 3 3	100% 100% 100% 100% 100% 100%	3 3 3 3 3 3 3 3
MESLEY CHAPEL INTERNAL MEDICINE AND PEDIATRICS MADISON HEALTH AND REHAB HARBOUR ISLAND PEDIATRICS IHOMAS LANGLEY MERICAN FAMILY CARE- ORANGE BEACH GENEVA GENERAL HOSPITAL LABORATORY IMBER RIDGE LABORATORY DEACONESS HOSPITAL BARONESS ERLANGER HOSPITAL DIMICARE PHARMACY OF TEXAS 1 SSM HEALTH ST LOUIS MICROBIOLOGY LABORATORY PALM BEACH COUNTY HEALTH DEPARTMENT LABORATORY AFC URGENT CARE - FARMINGDALE DHIO STATE UNIVERSITY MEDICAL CENTER MALGREENS #10775 DACH MAIN LAB HARDEE MANOR HEALTH CARE CENTER PALMS OF SEBRING PRISMA HEALTH MIDLANDS QUATRACOR PLLC PALMS WEST HOSPITAL PATIENTS FIRST LAKE ELLA MEDICAL CENTER DAIRY ROAD URGENT CARE CHES PHYSICIANS REGIONAL CLINIC	3	3 3 3 3 3 3	100% 100% 100% 100% 100%	3 3 3 3 3 3 3
MADISON HEALTH AND REHAB HARBOUR ISLAND PEDIATRICS HOMAS LANGLEY MERICAN FAMILY CARE- ORANGE BEACH GENEVA GENERAL HOSPITAL LABORATORY PEDACONESS HOSPITAL BARONESS HOSPITAL BARONESS ERLANGER HOSPITAL DINNICARE PHARMACY OF TEXAS 1 SSM HEALTH ST LOUIS MICROBIOLOGY LABORATORY PALM BEACH COUNTY HEALTH DEPARTMENT LABORATORY AFC URGENT CARE - FARMINGDALE DHIO STATE UNIVERSITY MEDICAL CENTER MALGREENS #10775 DACH MAIN LAB HARDEE MANOR HEALTH CARE CENTER PALMS OF SEBRING PRISMA HEALTH MIDLANDS QUATRACOR PLLC PALMS WEST HOSPITAL PATIENTS FIRST LAKE ELLA MEDICAL CENTER DAIRY ROAD URGENT CARE LAKE PORT SQUARE CHC UPSTATE MEDICAL PC ECLRS PHYSICIANS REGIONAL CLINIC	3	3 3 3 3 3	100% 100% 100% 100%	3 3 3 3 3 3
HARBOUR ISLAND PEDIATRICS  THOMAS LANGLEY  AMERICAN FAMILY CARE- ORANGE BEACH GENEVA GENERAL HOSPITAL LABORATORY  TIMBER RIDGE LABORATORY  DEACONESS HOSPITAL  BARONESS ERLANGER HOSPITAL  DIMNICARE PHARMACY OF TEXAS 1  SISM HEALTH ST LOUIS MICROBIOLOGY LABORATORY  PALM BEACH COUNTY HEALTH DEPARTMENT LABORATORY  AFC URGENT CARE - FARMINGDALE  DHIO STATE UNIVERSITY MEDICAL CENTER  MALGREENS #10775  DACH MAIN LAB  HARDEE MANOR HEALTH CARE CENTER  PALMS OF SEBRING  PRISMA HEALTH MIDLANDS  QUATRACOR PLLC  PALMS WEST HOSPITAL  PATIENTS FIRST LAKE ELLA MEDICAL CENTER  DAIRY ROAD URGENT CARE  CHC UPSTATE MEDICAL PC  CCLRS  PHYSICIANS REGIONAL CLINIC	3	3 3 3 3 3	100% 100% 100% 100%	3 3 3 3 3
AMERICAN FAMILY CARE- ORANGE BEACH GENEVA GENERAL HOSPITAL LABORATORY  TIMBER RIDGE LABORATORY  DEACONESS HOSPITAL BARONESS ERLANGER HOSPITAL DIMICARE PHARMACY OF TEXAS 1  SSM HEALTH ST LOUIS MICROBIOLOGY LABORATORY  PALM BEACH COUNTY HEALTH DEPARTMENT LABORATORY  AFC URGENT CARE - FARMINGDALE DHIO STATE UNIVERSITY MEDICAL CENTER  MALGREENS #10775  DACH MAIN LAB  HARDEE MANOR HEALTH CARE CENTER  PALMS OF SEBRING  PRISMA HEALTH MIDLANDS  QUATRACOR PLLC  PALMS WEST HOSPITAL  PATIENTS FIRST LAKE ELLA MEDICAL CENTER  DAIRY ROAD URGENT CARE  CHC UPSTATE MEDICAL PC  CCLRS  PHYSICIANS REGIONAL CLINIC	3	3 3 3 3	100% 100% 100% 100%	3 3 3 3 3
AMERICAN FAMILY CARE- ORANGE BEACH GENEVA GENERAL HOSPITAL LABORATORY  DEACONESS HOSPITAL BARONESS ERLANGER HOSPITAL  DAMICARE PHARMACY OF TEXAS 1  SM HEALTH ST LOUIS MICROBIOLOGY LABORATORY  PALM BEACH COUNTY HEALTH DEPARTMENT LABORATORY  AFC URGENT CARE - FARMINGDALE  DHIO STATE UNIVERSITY MEDICAL CENTER  WALGREENS #10775  DACH MAIN LAB  HARDEE MANOR HEALTH CARE CENTER  PALMS OF SEBRING  PRISMA HEALTH MIDLANDS  QUATRACOR PLLC  PALMS WEST HOSPITAL  PATIENTS FIRST LAKE ELLA MEDICAL CENTER  DAIRY ROAD URGENT CARE  LAKE PORT SQUARE  QHC UPSTATE MEDICAL PC  ECLRS  PHYSICIANS REGIONAL CLINIC	3	3 3	100% 100% 100%	3 3 3
GENEVA GENERAL HOSPITAL LABORATORY  DEACONESS HOSPITAL  BARONESS ERLANGER HOSPITAL  DIMICARE PHARMACY OF TEXAS 1  SSM HEALTH ST LOUIS MICROBIOLOGY LABORATORY  PALM BEACH COUNTY HEALTH DEPARTMENT LABORATORY  AFC URGENT CARE - FARMINGDALE  DHIO STATE UNIVERSITY MEDICAL CENTER  WALGREENS #10775  DACH MAIN LAB  HARDEE MANOR HEALTH CARE CENTER  PALMS OF SEBRING  PRISMA HEALTH MIDLANDS  QUATRACOR PLLC  PALMS WEST HOSPITAL  PATIENTS FIRST LAKE ELLA MEDICAL CENTER  DAIRY ROAD URGENT CARE  LAKE PORT SQUARE  QHC UPSTATE MEDICAL PC  ECLRS  PHYSICIANS REGIONAL CLINIC	3	3	100% 100%	3 3 3
TIMBER RIDGE LABORATORY DEACONESS HOSPITAL BARONESS ERLANGER HOSPITAL DIMNICARE PHARMACY OF TEXAS 1 SSM HEALTH ST LOUIS MICROBIOLOGY LABORATORY PALM BEACH COUNTY HEALTH DEPARTMENT LABORATORY AFC URGENT CARE - FARMINGDALE DHIO STATE UNIVERSITY MEDICAL CENTER WALGREENS #10775 DACH MAIN LAB HARDEE MANOR HEALTH CARE CENTER PALMS OF SEBRING PRISMA HEALTH MIDLANDS QUATRACOR PLLC PALMS WEST HOSPITAL PATIENTS FIRST LAKE ELLA MEDICAL CENTER DAIRY ROAD URGENT CARE LAKE PORT SQUARE QHC UPSTATE MEDICAL PC ECLRS PHYSICIANS REGIONAL CLINIC	3	3	100%	3 3 3
DEACONESS HOSPITAL  BARONESS ERLANGER HOSPITAL  DOMNICARE PHARMACY OF TEXAS 1  SISM HEALTH ST LOUIS MICROBIOLOGY LABORATORY  PALM BEACH COUNTY HEALTH DEPARTMENT LABORATORY  AFC URGENT CARE - FARMINGDALE  DHIO STATE UNIVERSITY MEDICAL CENTER  WALGREENS #10775  DACH MAIN LAB  HARDEE MANOR HEALTH CARE CENTER  PALMS OF SEBRING  PRISMA HEALTH MIDLANDS  QUATRACOR PLLC  PALMS WEST HOSPITAL  PATIENTS FIRST LAKE ELLA MEDICAL CENTER  DAIRY ROAD URGENT CARE  QHC UPSTATE MEDICAL PC  ECLRS  PHYSICIANS REGIONAL CLINIC	3	3	100%	3
BARONESS ERLANGER HOSPITAL DMNICARE PHARMACY OF TEXAS 1 SSM HEALTH ST LOUIS MICROBIOLOGY LABORATORY PALM BEACH COUNTY HEALTH DEPARTMENT LABORATORY AFC URGENT CARE - FARMINGDALE DHIO STATE UNIVERSITY MEDICAL CENTER WALGREENS #10775 DACH MAIN LAB HARDEE MANOR HEALTH CARE CENTER PALMS OF SEBRING PRISMA HEALTH MIDLANDS QUATRACOR PLLC PALMS WEST HOSPITAL PATIENTS FIRST LAKE ELLA MEDICAL CENTER DAIRY ROAD URGENT CARE CHCKE PORT SQUARE QHC UPSTATE MEDICAL PC ECLRS PHYSICIANS REGIONAL CLINIC	3			
DMNICARE PHARMACY OF TEXAS 1 SSM HEALTH ST LOUIS MICROBIOLOGY LABORATORY PALM BEACH COUNTY HEALTH DEPARTMENT LABORATORY AFC URGENT CARE - FARMINGDALE DHIO STATE UNIVERSITY MEDICAL CENTER WALGREENS #10775 DACH MAIN LAB HARDEE MANOR HEALTH CARE CENTER PALMS OF SEBRING PRISMA HEALTH MIDLANDS QUATRACOR PLLC PALMS WEST HOSPITAL PATIENTS FIRST LAKE ELLA MEDICAL CENTER DAIRY ROAD URGENT CARE LAKE PORT SQUARE QHC UPSTATE MEDICAL PC ECLRS PHYSICIANS REGIONAL CLINIC	3	2		3
SSM HEALTH ST LOUIS MICROBIOLOGY LABORATORY PALM BEACH COUNTY HEALTH DEPARTMENT LABORATORY AFC URGENT CARE - FARMINGDALE DHIO STATE UNIVERSITY MEDICAL CENTER MALGREENS #10775 DACH MAIN LAB HARDEE MANOR HEALTH CARE CENTER PALMS OF SEBRING PRISMA HEALTH MIDLANDS QUATRACOR PLLC PALMS WEST HOSPITAL PATIENTS FIRST LAKE ELLA MEDICAL CENTER DAIRY ROAD URGENT CARE LAKE PORT SQUARE QHC UPSTATE MEDICAL PC ECLRS PHYSICIANS REGIONAL CLINIC		2		
PALM BEACH COUNTY HEALTH DEPARTMENT LABORATORY  AFC URGENT CARE - FARMINGDALE  CHIO STATE UNIVERSITY MEDICAL CENTER  MALGREENS #10775  CACH MAIN LAB  HARDEE MANOR HEALTH CARE CENTER  PALMS OF SEBRING  PRISMA HEALTH MIDLANDS  QUATRACOR PLLC  PALMS WEST HOSPITAL  PATIENTS FIRST LAKE ELLA MEDICAL CENTER  COAIRY ROAD URGENT CARE  CHACKE PORT SQUARE  QHC UPSTATE MEDICAL PC  ECLRS  PHYSICIANS REGIONAL CLINIC	1	2		3
AFC URGENT CARE - FARMINGDALE  CHIO STATE UNIVERSITY MEDICAL CENTER  WALGREENS #10775  CACH MAIN LAB  HARDEE MANOR HEALTH CARE CENTER  PALMS OF SEBRING  PRISMA HEALTH MIDLANDS  QUATRACOR PLLC  PALMS WEST HOSPITAL  PATIENTS FIRST LAKE ELLA MEDICAL CENTER  COAIRY ROAD URGENT CARE  LAKE PORT SQUARE  QHC UPSTATE MEDICAL PC  ECLRS  PHYSICIANS REGIONAL CLINIC		_	67%	3
DHIO STATE UNIVERSITY MEDICAL CENTER  WALGREENS #10775  DACH MAIN LAB HARDEE MANOR HEALTH CARE CENTER  PALMS OF SEBRING  PRISMA HEALTH MIDLANDS  QUATRACOR PLLC  PALMS WEST HOSPITAL  PATIENTS FIRST LAKE ELLA MEDICAL CENTER  DAIRY ROAD URGENT CARE  LAKE PORT SQUARE  QHC UPSTATE MEDICAL PC  ECLRS  PHYSICIANS REGIONAL CLINIC		3	100%	3
WALGREENS #10775 DACH MAIN LAB HARDEE MANOR HEALTH CARE CENTER PALMS OF SEBRING PRISMA HEALTH MIDLANDS QUATRACOR PLLC PALMS WEST HOSPITAL PATIENTS FIRST LAKE ELLA MEDICAL CENTER DAIRY ROAD URGENT CARE LAKE PORT SQUARE QHC UPSTATE MEDICAL PC ECLRS PHYSICIANS REGIONAL CLINIC	3			3
DACH MAIN LAB HARDEE MANOR HEALTH CARE CENTER PALMS OF SEBRING PRISMA HEALTH MIDLANDS QUATRACOR PLLC PALMS WEST HOSPITAL PATIENTS FIRST LAKE ELLA MEDICAL CENTER DAIRY ROAD URGENT CARE LAKE PORT SQUARE QHC UPSTATE MEDICAL PC ECLRS PHYSICIANS REGIONAL CLINIC		3	100%	3
HARDEE MANOR HEALTH CARE CENTER  PALMS OF SEBRING  PRISMA HEALTH MIDLANDS  QUATRACOR PLLC  PALMS WEST HOSPITAL  PATIENTS FIRST LAKE ELLA MEDICAL CENTER  DAIRY ROAD URGENT CARE  LAKE PORT SQUARE  QHC UPSTATE MEDICAL PC  ECLRS  PHYSICIANS REGIONAL CLINIC	3			3
PALMS OF SEBRING PRISMA HEALTH MIDLANDS QUATRACOR PLLC PALMS WEST HOSPITAL PATIENTS FIRST LAKE ELLA MEDICAL CENTER DAIRY ROAD URGENT CARE LAKE PORT SQUARE QHC UPSTATE MEDICAL PC ECLRS PHYSICIANS REGIONAL CLINIC		3	100%	3
PRISMA HEALTH MIDLANDS QUATRACOR PLLC PALMS WEST HOSPITAL PATIENTS FIRST LAKE ELLA MEDICAL CENTER DAIRY ROAD URGENT CARE LAKE PORT SQUARE QHC UPSTATE MEDICAL PC ECLRS PHYSICIANS REGIONAL CLINIC	3			3
QUATRACOR PLLC PALMS WEST HOSPITAL PATIENTS FIRST LAKE ELLA MEDICAL CENTER DAIRY ROAD URGENT CARE LAKE PORT SQUARE QHC UPSTATE MEDICAL PC ECLRS PHYSICIANS REGIONAL CLINIC		3	100%	3
PALMS WEST HOSPITAL PATIENTS FIRST LAKE ELLA MEDICAL CENTER DAIRY ROAD URGENT CARE LAKE PORT SQUARE QHC UPSTATE MEDICAL PC ECLRS PHYSICIANS REGIONAL CLINIC		3	100%	3
PATIENTS FIRST LAKE ELLA MEDICAL CENTER  DAIRY ROAD URGENT CARE  LAKE PORT SQUARE  QHC UPSTATE MEDICAL PC  ECLRS  PHYSICIANS REGIONAL CLINIC	3			3
DAIRY ROAD URGENT CARE  LAKE PORT SQUARE  QHC UPSTATE MEDICAL PC  ECLRS  PHYSICIANS REGIONAL CLINIC		3	100%	3
AKE PORT SQUARE QHC UPSTATE MEDICAL PC ECLRS PHYSICIANS REGIONAL CLINIC	3			3
QHC UPSTATE MEDICAL PC ECLRS PHYSICIANS REGIONAL CLINIC		3	100%	3
ECLRS PHYSICIANS REGIONAL CLINIC		3	100%	3
PHYSICIANS REGIONAL CLINIC		3	100%	3
	1	2	67%	3
	3			3
TITUSVILLE FAMILY PRACTICE		3	100%	3
BEEBE MEDICAL CENTER LABORATORY	3			3
THE CLINIC OF PEDIATRICS & GI MEDICINE, INC		3	100%	3
FLORIDA HOSPITAL LAKE MARY	3			3
/IRACOR		1	33%	3
ABCORP - LEESBURG	2	3	100%	3
ENGLEWOOD HOSPITAL AND MEDICAL CENTER	2	3	100%	3
OE DIMAGGIO CHILDREN'S HOSPITAL	2		67%	3
FAMILY MEDICINE AT WATERMAN	1	2		0
NDIANA STATE DEPARTMENT OF HEALTH		2		3

Data through Oct 8, 2020 verified as of Oct 9, 2020 at 09:25 AM

Data in this report are provisional and subject to change.

Reporting lab	Inconclusive	Negative	Positive	Percent positive	Total
MINUTECLINIC DIAGNOSTIC OF KANSAS, PA #8543		3			3
SIGNATURE CARE PFLUGERVILLE			3	100%	3
ALLIANCE LABS @LRMC			3	100%	3
CAPTAIN JAMES A. LOVELL FEDERAL HEALTHCARE CENTER			3	100%	3
UNIVERSITY OF WASHINGTON MEDICAL CENTER			3	100%	3
VILLAGES REGIONAL HOSPITAL FREESTANDING			3	100%	3
WILLIAM A HINTON STATE LABORATORY INSTITUTE		1	2	67%	3
LABCORP - PALM BEACH GARDENS			3	100%	3
CONSOLIDATED LABORATORY SERVICES			3	100%	3
MEMORIAL HEALTH CARE SYSTEMS			3	100%	3
ALABAMA DEPARTMENT OF PUBLIC HEALTH		1	2	67%	3
NEW YORK STATE ELR - FLUSHING HOSPITAL MEDICAL CENTER		2	1	33%	3
W. FRANK WELLS NURSING HOME			3	100%	3
FAMILY AND INTERNAL MEDICINE AT AVALON PARK		3			3
NEW YORK STATE ELR - CHAMPLAIN VALLEY PHYSICIANS HOSPITAL		3			3
NEW YORK STATE ELR - ERIE COUNTY PUBLIC HEALTH CLINICAL		3			3
ILLINOIS DEPARTMENT OF PUBLIC HEALTH			3	100%	3
MONTANA DEPARTMENT OF PUBLIC HEALTH & HUMAN SERVICES			3	100%	3
MONROE COUNTY HOSPITAL		2	1	33%	3
MONTANA PUBLIC HEALTH LAB			3	100%	3
CALHOUN LIBERTY HOSPITAL			3	100%	3
MONTEFIORE NYACK HOSPITAL AFFILIATED LABORATORY		3			3
LABCORP - DAYTONA BEACH			3	100%	3
WIREGRASS CLINIC LLC		2	1	33%	3
UNC HOSPITAL/MCLENDON CLINICAL LABORATORIES			3	100%	3
IOWA DEPARTMENT OF PUBLIC HEALTH			3	100%	3
SHARP MEMORIAL HOSPITAL MICROBIOLOGY DEPT			3	100%	3
SHORE ACRES CARE CENTER			3	100%	3
VIRGINIA DIVISION OF CONSOLIDATED LABORATORIES			3	100%	3
JACKSONVILLE KIDS PEDIATRICS, PLLC		3			3
JACKSON SOUTH COMMUNITY HOSPITAL LAB			3	100%	3
MPG JACKSONVILLE ATLANTIC BLVD		1	2	67%	3
MEDICAL CENTER ENTERPRISE			3	100%	3
FHCP-PORT ORANGE			3	100%	3
VIDANT MEDICAL CENTER			3	100%	3
JACKSON CLINIC PA,THE			3	100%	3
ASCENSION SACRED HEART BAY LABORATORY			3	100%	3
MINUTECLINIC DIAGNOSTIC OF VIRGINIA, LLC #10454		3			3
MINUTECLINIC DIAGNOSTIC OF TEXAS		3			3
VISITING PHYSICIANS ASSOCIATIONS		3			3
HENNEPIN COUNTY MEDICAL CENTER (HCMC)			3	100%	3
SOFTLAB			3	100%	3
QUEST DIAGNOSTICS INC		3			3
ST LUKES HOSPITAL LABORATORY		2	1	33%	3
DEPARTMENT OF PATHOLOGY ROME MEMORIAL		3			3
NORTH NAPLES HOSPITAL RESPIRATORY THERAPY DEPARTMENT			3	100%	3
MARYLAND STATE DEPT OF HEALTH	2		1	33%	3

Data through Oct 8, 2020 verified as of Oct 9, 2020 at 09:25 AM

Data in this report are provisional and subject to change.

Reporting lab	Inconclusive	Negative	Positive	Percent positive	Total
KETTERING HEALTH			3	100%	3
KEY WEST URGENT CARE, INC		3			3
SCIENTIFIC LABORATORY DIVISION			3	100%	3
MARSHALL MEDICAL CENTER SOUTH LAB		2	1	33%	3
FLORIDA DEPARTMENT OF HEALTH IN MIAMI DADE COUNTY		2	1	33%	3
CPL LABS			3	100%	3
ADVENTHEALTH CENTRA CARE - KID'S CARE			3	100%	3
MERCY HEALTH—MUSKEGON		3			3
ACCESS HEALTH CARE		2	1	33%	3
KEY WEST HEALTH AND REHAB			3	100%	3
NORTH BROWARD HOSPITAL DISTRICT HEALTHCARE FOR THE HOMELESS			3	100%	3
CARESPOT		1	2	67%	3
WALGREENS #06428		3			3
MAYO		1	2	67%	3
NORTHERN LIGHT LABORATORY		1	2	67%	3
MAGNOLIA PEDIATRICS			3	100%	3
SENTARA NORFOLK GENERAL HOSPITAL CENTRAL LAB			3	100%	3
FLORIDA CLINICAL LABORATORY - BIOREFERENCE LABORATORIES		2	1	33%	3
CONSULATE HEATH CARE AT WEST ALTAMONTE			3	100%	3
NORTH SHORE HOSP. INFECTION CONTROL			3	100%	3
ATLANTIC URGENT CARE			3	100%	3
MIAMI BEACH COMM HLT CTR - NORTH			3	100%	3
NORTH PINELLAS CHILDRENS MEDICAL CENTER			3	100%	3
QUEST ELR		2	1	33%	3
HEALTH FIRST IBM-UX			3	100%	3
CENTRA CARE DR. PHILLIPS			3	100%	3
COASTAL INTERNAL MEDICINE		3			3
TAMPA		1	1	50%	2
State Lab Unspecifd			2	100%	2
SPRINGS MEDICAL LAB		1	1	50%	2
PIONEER CLINICAL LAB, LLC		2			2
YORK HOSPITAL - LABORATORY			2	100%	2
ALVERNO CLINICAL LABORATORIES			2	100%	2
SPECIALTY LABORATORIES			2	100%	2
PM PEDIATRICS OF BAYSIDE, PLLC - MANHASSET		2			2
WHOLE CHILD PEDIATRICS			2	100%	2
SANFORD REGIONAL HOSPITAL WORTHINGTON		2			2
ABSOLUTE HEALTH INTERNAL MED & PEDIATRICS		2			2
ST. JOSEPH REGIONAL MEDICAL CENTER			2	100%	2
SCHOOL OF PHARMACY AND PHARMACEUTICAL		2			2
SARASOTA MEMORIAL MEDICAL URGENT CARE CENTER			2	100%	2
SPRING HILL REGIONAL HOSPITAL			2	100%	2
SCDHEC BUREAU OF LABORATORIES			2	100%	2
SEMINOLE PAVILION HEALTH CENTER			2	100%	2
ESTATES MEDICAL CENTER		2			2
FCHC (OB)-DARWIN SQUARE CTR.		_	2	100%	2
TOTIC (OD)-DARWIN SQUARE CTR.					

Data through Oct 8, 2020 verified as of Oct 9, 2020 at 09:25 AM

Data in this report are provisional and subject to change.

Reporting lab	Inconclusive	Negative	Positive	Percent positive	Total
TALLAHASSEE MEMORIAL HEALTHCARE FAMILY MED RESIDENCY			2	100%	2
SHANDS AT LAKE SHORE LAB			2	100%	2
FEDERAL CORRECTIONAL INSTITUTION MARIANNA			2	100%	2
GALEN BAYLOR EXTENSION		2			2
ESOTERIX GENETIC LABORATORIES		2			2
FAST TRACK URGENT CARE CENTER - DOWNTOWN			2	100%	2
ERIE COUNTY MEDICAL CTR CLINICAL LABS		2			2
ST JOSEPHS CHILDRENS HOSPITAL OUTREACH			2	100%	2
SCIENTIA DIAGNOSTICS			2	100%	2
ARNOLD PALMER HOSPITAL LABORATORY			2	100%	2
RAINBOW PEDIATRICS			2	100%	2
RAINY LAKE MEDICAL CENTER			2	100%	2
RAPID CITY RUGENT CARE			2	100%	2
FLORIDA CLINICAL LABORATORY INC			2	100%	2
RAINBOW PEDIATRIC CENTER			2	100%	2
ST PETERSBURG PEDIATRICS-EAST BAY			2	100%	2
PRORENATA LABS			2	100%	2
SOUTHEAST GEORGIA HEALTH SYSTEM			2	100%	2
ASPEN VALLEY HOSPITAL			2	100%	2
FLORIDA KEYS PED & ADOLES CTR			2	100%	2
FLORIDA CANCER SPECIALISTS AND RESEARCH			2	100%	2
EMORY UNIVERSITY HOSPITAL			2	100%	2
FIRST CARE - MIDDLESBORO			2	100%	2
ATLANTIC CONSOLIDATED LABORATORY		2	_		2
AMERICAN MEDICAL LABORATORIES		_	2	100%	2
WYOMING COUNTY COMMUNITY HOSPITAL LABORATORY		2	_	200%	2
SUNCOAST BLOOD BANK		_	2	100%	2
SOUTH DAKOTA DEPARTMENT OF HEALTH		2	_	200%	2
WEST KENDALL HOSPITAL		_	2	100%	2
ST LUKES HOSPITAL			2	100%	2
SUMNER REGIONAL MEDICAL CENTER		2	_	20070	2
DEKALB MEDICAL CENTER LABORATORY			2	100%	2
PUBLIC HEALTH LABORATORY	1		1	50%	2
PTC LABORATORIES	_		2	100%	2
QUEST DIAGNOSTICS-OCALA-SE 3RD		2		100%	2
BAPTIST HEALTH MEDICAL CENTER		2	2	100%	2
QUEST DIAGNOSTICS-OCALA-SW HIGHWAY 200		2	2	100%	2
FHCP-ORANGE CITY		2	2	100%	2
RUSH UNIVERSITY MEDICAL CENTER LABORATORY			2	100%	2
SIGNATURE CARE EMERGENCY CENTER		1			
		1	1	50%	2
FLORIDA MEDICAL SECIALISTS		2			2
FLORIDA MEDICAL SPECIALISTS  SIGNATURE CARE MONTROSE		2	4	E00/	2
SIGNATURE CARE MONTROSE		1	1	50%	2
APOLLO SURGERY CENTER			2	100%	2
SABAL PALMS HEALTH AND REHAB			2	100%	2
ALLIANCE FOR MULTISPECIALTY RESEARCH		2			2
PRECISION DIAGNOSTIC INC		2			2

Data through Oct 8, 2020 verified as of Oct 9, 2020 at 09:25 AM

Data in this report are provisional and subject to change.

Reporting lab	Inconclusive	Negative	Positive	Percent positive	Tota
PREMIER MEDICAL LABORATORY			2	100%	2
SPARROW CENTRAL LAB			2	100%	2
PREMIER LABORATORY SERVICES, LLC			2	100%	2
ROHR HOME		2			2
RHEA MEDICAL CENTER		2			2
SYLVAN NURSING			2	100%	2
SOUTHERN OCEAN MEDICAL CENTER		2			2
STEWARD ST ELIZABETH MEDICAL CENTER			2	100%	2
SOUTHEASTERN PEDIATRIC ASSOCIATES			2	100%	2
ANY LAB TEST NOW			2	100%	2
SJH			2	100%	2
ROANE MEDICAL CENTER		1	1	50%	2
ROCKEFELLER UNIVERSITY CLINICAL GENOMICS LABORATOR		2			2
FHMG- FLORIDA HOSPITAL MEDICAL GROUP		2			2
RIVER GARDEN HEBREW HOME FOR THE AGED		1	1	50%	2
RIVERVIEW MEDICAL CLINIC		2			2
RJ LEE GROUP		2			2
VIRGINIA DEPT OF HEALTH OFFICE OF EPIDEMIOLOGY			2	100%	2
JACKSON LABORATORY OF GENOMIC MEDICINE		2			2
VIRTUA MEMORIAL HOSPITAL BURLINGTON COUNTY			2	100%	2
MINUTECLINIC DIAGNOSTIC		1	1	50%	2
MINUTECLINIC DIAGNOSTIC OF PA LLC		2			2
MINUTECLINIC DIAGNOSTIC OF PENNSYLVANIA, LLD #1545		2			2
INTERNAL MEDICINE ASSOCIATES-DUNELLON			2	100%	2
UF HEALTH FAMILY MEDICINE-KERNAN SQUARE			2	100%	2
COMMONWEALTH OF MASSACHUSETTS			2	100%	2
NATIONAL JEWISH HEALTH			2	100%	2
UK HEALTHCARE			2	100%	2
MOUNT SINAI HOSPITAL LABORATORY		1	1	50%	2
MUNSON MEDICAL CENTER			2	100%	2
VILLA HEALTH & REHAB			2	100%	2
MID FLORIDA CLINICAL LABORATORY		1	1	50%	2
COASTAL MEDICAL LAB			2	100%	2
VIGILINT HEALTHCARE		1	1	50%	2
UNIVERSITY LAB			2	100%	2
UNIVERSITY HOSPITAL OF BROOKLYN		2			2
MID-HUDSON VALLEY DIVISION OF WESTCHESTER MEDICAL		2			2
JOHN D. ARCHBOLD MEM. HOSPITAL			2	100%	2
CARE 365			2	100%	2
MINUTE CLINIC, LLC DBA MINUTECLINIC #4505		2			2
JRS LABORATORY			2	100%	2
JOHNSON CITY MEDICAL CENTER		1	1	50%	2
JOHNNIE RUTH CLARKE LAB			2	100%	2
NATIONWIDE LABORATORY SERVICES		1	1	50%	2
TUSKAWILLA NURSING AND REHAB CENTER		1	1	50%	2
HOME ACCESS HEALTH			2	100%	2
NEW YORK STATE ELR - MERCY MEDICAL CENTER		2			2

Data through Oct 8, 2020 verified as of Oct 9, 2020 at 09:25 AM

Data in this report are provisional and subject to change.

Reporting lab	Inconclusive	Negative	Positive	Percent positive	Total
HOUSTON HEALTH DEPARTMENT - BUREAU OF LABORATORY SERVICES			2	100%	2
ADVANCED MEDICAL CARE			2	100%	2
WALGREEN EASTERN CO, INC		2			2
WALGREENS # 03852		2			2
WALGREENS # 05818		2			2
CORTLAND REGIONAL MEDICAL CENTER		2			2
WALGREENS #02798		2			2
NEW YORK STATE ELR - MONTEFIORE MEDICAL CENTER LABORATORIES - WEILER		1	1	50%	2
TUFTS MEDICAL CENTER			2	100%	2
BOCA VIPEDIATRICS			2	100%	2
BRITO MEDICAL CENTER			2	100%	2
UC CORAL GABLES			2	100%	2
NEBRASKA MEDICAL CENTER			2	100%	2
NATURE COAST REGIONAL MEDICAL CENTER			2	100%	2
UCC - WELLINGTON			2	100%	2
COMPUNET CLINICAL LAB			2	100%	2
CONEMAUGH MEMORIAL MEDICAL CENTER		2			2
IN AND OUT URGENT CARE			2	100%	2
IN & OUT URGENT CARE METAIRIE			2	100%	2
NEW YORK STATE ELR - CENTREX CLINICAL LABS INC		2			2
ADVENTHEALTH CENTRA CARE- SANDLAKE		2			2
NEW YORK STATE DEPARTMENT OF HEALTH		1	1	50%	2
NEW YORK STATE ELR - AUBURN COMMUNITY HOSPITAL		2			2
UNIVERSITY OF AL STUDENT HEALTH CENTER			2	100%	2
US SPECIALTY LABS			2	100%	2
CLERMONT ADVENTHEALTH CENTRA CARE			2	100%	2
URGENT CARE OF THE PALM BEACHES, NORTH PALM BEACH			2	100%	2
CERTIVIA LABORATORIES			2	100%	2
LOWELL GENERAL HOSPITAL			2	100%	2
ADVENTHEALTH CARE CENTER WATERMAN			2	100%	2
MADISON COUNTY HEALTH DEPARTMENT		2			2
MAKO MEDICAL			2	100%	2
LABCORP SOUTH CHARLESTON			2	100%	2
Cleveland Clinic Weston			2	100%	2
URGENT CARE NEW SMYRNA BEACH			2	100%	2
MAILBOX DIAGNOSTICS		1	1	50%	2
LABORATORY CORPORTATION OF AMERICA		1	1	50%	2
LAKESIDE OAKS			2	100%	2
LEEESBURG REGIONAL MEDICAL CENTER		1	1	50%	2
LEGACY LABORATORY SERVICES			2	100%	2
VA HOSPITAL			2	100%	2
LAKEVIEW HEALTH SYSTEMS			2	100%	2
LAKEVIEW CENTER, INC.		2			2
CITRUS PARK			2	100%	2
UT MEMPHIS UNIVERSITY HEALTH SERVICES			2	100%	2
CGH MEDICAL CENTER			2	100%	2
LONG ISLAND JEWISH FOREST HILLS HOSPITAL		2			2

Data through Oct 8, 2020 verified as of Oct 9, 2020 at 09:25 AM

Data in this report are provisional and subject to change.

Reporting lab	Inconclusive	Negative	Positive	Percent positive	Total
UT SOUTHWESTERN MEDICAL CENTER			2	100%	2
LEXINGTON MEDICAL CENTER			2	100%	2
UT PATH			2	100%	2
MARSHFIELD LABORATORIES			2	100%	2
LAB CORP PHOENIX			2	100%	2
MEDLABS DIAGNOSTICS		2			2
UNIVERSITY OF KANSAS MEDICAL CENTER			2	100%	2
VETERANS OUTPATIENT CLINIC			2	100%	2
VICAR'S LANDING NURSING HOME		2			2
UNIVERSITY OF MARYLAND MEDICAL CENTER			2	100%	2
MEDRITE URGENT CARE			2	100%	2
CARL R DARNALL ARMY MEDICAL CENTER			2	100%	2
CAREWELL URGENT CARE			2	100%	2
MEMORIAL SLOAN KETTERING CANCER CENTER		1	1	50%	2
CARROLL GARDENS URGENT CARE		2			2
MEDSTAR HARBOR HOSPITAL			2	100%	2
MEMORIAL HERMANN CONSOLIDATED LABORATORY SERVICES			2	100%	2
LABCORP - OHIO			2	100%	2
CELERION			2	100%	2
MED PLUS FLORENCE		2			2
CENTRA CARE WINTER HAVEN		1	1	50%	2
LABCORP - STUART		1	1	50%	2
ADVANCED URGENT CARE LLC			2	100%	2
ADVENTHEALTH CENTRA CARE - SOUTH ORANGE		1	1	50%	2
MEDICAL CENTER LABORATORY			2	100%	2
UNIVERSITY OF MICHIGAN		2			2
ADVANCED URGENT CARE CENTER OF THE UPPER KEYS			2	100%	2
VERMONT DEPARTMENT OF HEALTH LABORATORY		1	1	50%	2
MEDEX REGIONAL LABORATORIES LLC			2	100%	2
LABCORP - JACKSONVILLE			2	100%	2
WALGREENS #02862		2			2
BFT LAB			2	100%	2
PALOS COMMUNITY HOSPTAL LABORATORY			2	100%	2
WALGREENS #07388		2			2
TMH EC NORTHEAST LABORATORY			2	100%	2
NOT GIVEN		1	1	50%	2
TARRANT COUNTY PUBLIC HEALTH		1	1	50%	2
ORCHID COVE			2	100%	2
NORTHWELL HEALTH			2	100%	2
ACL LABORATORIES INDUSTRIAL TOXICOLOGY			2	100%	2
NORTH SHORE HEMATOLOGY-ONCOLOGY ASSOCIATES, PC		2			2
PHYSICIANS LABORATORY SERVICES			2	100%	2
NORTHEAST ALABAMA REGIONAL MEDICAL CENTER		1	1	50%	2
OSWEGO HOSPITAL LABORATORY		2			2
PHYSICIANS IMMEDIATE CARE AURORA			2	100%	2
BAYLOR ESOTERIC AND MOLECULAR LAB			2	100%	2

Data through Oct 8, 2020 verified as of Oct 9, 2020 at 09:25 AM

Data in this report are provisional and subject to change.

Reporting lab	Inconclusive	Negative	Positive	Percent positive	Total
ORANGE COUNTY HEALTH DEPARTMENT		1	1	50%	2
ADVENTHEALTH MEDICAL GROUP LAKE NONA		2			2
ONSLOW MEMORIAL HOSPITAL LABORATORY		2			2
OHIO DEPARTMENT OF HEALTH LABORATORY		2			2
OKLAHOMA STATE DEPARTMENT OF HEALTH-PUBLIC HEALTH LABORATORY			2	100%	2
OMNI			2	100%	2
ORANGE COUNTY HEALTH DEPT			2	100%	2
NOVADX		2			2
TEXAS MEDCLINIC			2	100%	2
GENETIC ASSAYS INC			2	100%	2
NOVANT HEALTH PRESBYTERIAN		1	1	50%	2
LAKEWOOD RANCH ER 24/7			2	100%	2
HARTFORD HOSPITAL ANCILLARY LAB		1	1	50%	2
GEORGIA DEPARTMENT OF PUBLIC HEALTH			2	100%	2
CROSSROADS			2	100%	2
PIEDMONT HOSPITAL LAB			2	100%	2
GANDY CROSSING CARE CENTER			2	100%	2
PINELLAS PARK HEALTH CENTER - PINELLAS CHD			2	100%	2
GROVES CENTER			2	100%	2
GREENVILLE MEMORIAL HOSPITAL LAB			2	100%	2
BIRMINGHAM VAMC		1	1	50%	2
PALM CITY NURSING AND REHAB CENTER			2	100%	2
WALGREENS #04417		2			2
PINELLAS POINT NURSING AND REHAB			2	100%	2
WALGREENS #03136		2			2
ADVENTHEALTH FAMILY MEDICINE AT TUSKAWILLA		2			2
TRICORE REFERENCE LABORATORY		1	1	50%	2
TRINITAS REGIONAL MEDICAL CENTER		1	1	50%	2
HEALTH NETWORK LABORATORIES		1	1	50%	2
BLISS HEALTHCARE SERVICES			2	100%	2
BAY COUNTY JAIL ANNEX		2			2
GEISINGER MEDICAL CENTER		2			2
NORTH DAKOTA DEPT OF HEALTH MICROBIOLOGY			2	100%	2
WALGREENS #4705		2			2
TREASURE COAST MEDICAL ASSOCIATES			2	100%	2
NLC LABS			2	100%	2
CUMBERLAND MEDICAL CENTER INC		2			2
BIOHEALTH MEDICAL LAB INC			2	100%	2
TREASURE COAST COMMUNITY HEALTH			2	100%	2
ST VINCENT'S ST CLAIR HOSPITAL LABORATORY		1			1
VAULT MEDICAL SERVICES		_	1	100%	1
UNIVERSITY OF MISSOURI HEALTHCARE			1	100%	1
WARD MEMORIAL HOSPITAL		1			1
UPMC NORTHWEST HOSPITAL		_	1	100%	1
ST MARY'S OF SAGINAW		1	_		1
VAULT HEALTH		<b>-</b>	1	100%	1
SYNAPSE ANALYTICAL LABS		1		20070	1

Data through Oct 8, 2020 verified as of Oct 9, 2020 at 09:25 AM

Data in this report are provisional and subject to change.

Reporting lab	Inconclusive	Negative	Positive	Percent positive	Tota
AFC PATRIOT URGENT CARE			1	100%	1
YUMA REGIONAL MEDICAL CENTER			1	100%	1
UNIVERSITY OF MISSOURI HEALTH CARE			1	100%	1
TGH Brandon Healthplex Laboratory			1	100%	1
THE CHILDREN'S HOSPITAL OF PHILADELPHIA		1			1
WALK IN URGENT CARE			1	100%	1
ST VINCENT'S MEDICAL CENTER			1	100%	1
Walker BaptistMedCtr			1	100%	1
ADVANCED URGENT CARE OF MARATHON			1	100%	1
ALLIANCE LABORATORY SERVICES			1	100%	1
VELOCITY CARE			1	100%	1
UNIVERSITY URGENT CARE			1	100%	1
WALKIN MEDICAL URGENT CARE, NEW CITY			1	100%	1
UNKN			1	100%	1
VA OUTPATIENT CLINIC			1	100%	1
ALTAMONTE PEDIATRIC ASSOC			1	100%	1
TAMPA GENERAL MEDICAL GROUP LABORATORY HEALTHPARK			1	100%	1
AFFILIATED LABORATORIES INC			1	100%	1
UT AUSTIN UNIVERSITY HEALTH SERVICES			1	100%	1
USF PHYSICIANS GROUP			1	100%	1
VAIL VALLEY MEDICAL CENTER			1	100%	1
WASHINGTON STATE DEPARTMENT OF HEALTH PUBLIC HEALTH LABORATORIES			1	100%	1
ALPHA CLINICAL LABORATORY CORP.			1	100%	1
UTMB PATHOLOGY CLINICAL SERVICES LABORATORY			1	100%	1
VA HOSPITAL PATH & LAB			1	100%	1
ST JOHNS EPISCOPAL HOSPITAL SOUTH SHORE		1			1
VA OUT PATIENT CENTER			1	100%	1
VA LONG BEACH HEALTHCARE			1	100%	1
VA GREATER LOS ANGELES HEALTH CARE SYSTEM			1	100%	1
UW MEDICINE VIROLOGY LAB			1	100%	1
UW HOSPITAL AND CLINICS			1	100%	1
YORKVILLE PEDIATRIC URGENT CARE		1			1
AFC URGENT CARE DENVER HIGHLANDS			1	100%	1
VALLEY BAPTIST MEDICAL CENTER: BROWNSVILLE			1	100%	1
AHEC CLINIC		1			1
WYOMING PUBLIC HEALTH LAB			1	100%	1
TENNOVA ER - SANGO			1	100%	1
ADVENT HEALTH PRIMARY CARE AT OWASA			1	100%	1
TENNOVA HEALTHCARE - CLEVELAND			1	100%	1
WARDE MEDICAL LABORATORY			1	100%	1
UPSON REGIONAL MEDICAL CENTER			1	100%	1
TERRELL URGENT CARE			1	100%	1
SYNERGENE LABORATORY			1	100%	1
TENNESSEE VALLEY HCS			1	100%	1
TAYLOR CARE CENTER			1	100%	1
TENNESSEE DOH - KNOXVILLE			1	100%	1
TEMPLOGEE BOTT TWO/WILLE					

Data through Oct 8, 2020 verified as of Oct 9, 2020 at 09:25 AM

Data in this report are provisional and subject to change.

Reporting lab	Inconclusive	Negative	Positive	Percent positive	Tota
WELLINGTON WEST 100176			1	100%	1
US LABORATORIES			1	100%	1
VALLEY MEDICAL LABORATORY			1	100%	1
AFFINITY URGENT CARE			1	100%	1
URGENT DOC - URGENT CARE CLINIC			1	100%	1
VALLEY HOSPITAL MEDICAL CENTER		1			1
ADVANCED MEDICAL GROUP			1	100%	1
STARR COUNTY MEMORIAL HOSPITAL			1	100%	1
TMH CANCER CENTER LABORATORY			1	100%	1
WALGREENS #07636		1			1
VISTA DEL SOL MED ASSOC		1			1
VIVEX/UMTB BIOMEDICAL			1	100%	1
WALGREENS #06961		1			1
UCH LAB			1	100%	1
VITAE DIAGNOSTICS			1	100%	1
UF KANAPAHA LAB BEAKER		1			1
ST.ELIZABETH HEALTH CENTER	1				1
STANFORD HEALTH CARE ANATOMIC PATHOLOGY & CLINICAL LAB			1	100%	1
ACCESS HEALTH CARE PHYSICIANS			1	100%	1
ST. VINCENT HOSPITAL			1	100%	1
UMASS MEMORIAL/MARLBORO HOSPITAL			1	100%	1
UF STUDENT HEALTH CARED CENTER			1	100%	1
STANLY REGIONAL MEDICAL CENTER			1	100%	1
UMASS MEMORIAL MEDICAL CENTER, INC		1			1
ADVENTHEALTH CENTRA CARE TITUSVILLE			1	100%	1
STUART URGENT CARE			1	100%	1
WALGREENS #03234		1			1
SUN CLINICAL LABORATORIES			1	100%	1
ADVANCED LABORATORY SERVICES			1	100%	1
WALGREENS # 19866		1			1
WALGREENS # 7308		1			1
SUMMIT LABORATORY			1	100%	1
TRUMAN MEDICAL CENTER - HOSPITAL HILL			1	100%	1
WEST VIRGINIA UNIVERSITY HOSPITALS			1	100%	1
WEST PALM BEACH VAMC			1	100%	1
WALGREENS #05711		1			1
STEPHENS COUNTY HOSPITAL			1	100%	1
TOTTENVILLE CIRCLE URGENT CARE		1			1
ALABAMA CLINICS			1	100%	1
ALABAMA REFERENCE LAB			1	100%	1
WESTOX LABS		1			1
WESTON COUNTY HEALTH SERVICES			1	100%	1
WALGREENS #05362		1			1
TWIN			1	100%	1
WALGREENS #10125		1			1
ALBIBI			1	100%	1
WINDERMERE MEDICAL CENTER			1	100%	1

Data through Oct 8, 2020 verified as of Oct 9, 2020 at 09:25 AM

Data in this report are provisional and subject to change.

Reporting lab	Inconclusive	Negative	Positive	Percent positive	Tota
WALGREENS #18075		1			1
UNIVERSITY OF BALTIMORE WASHINGTON MEDICAL CENTER			1	100%	1
WILMINGTON VA MEDICAL CENTER			1	100%	1
SUNY UPSTATE MEDICAL UNIVERSITY			1	100%	1
SUNY AT STONY BROOK			1	100%	1
UNIVERSITY OF ALABAMA BIRMINGHAM HOSPITAL LABORATORIES		1			1
THE WOLFF CENTER FOR CHILD & ADOLESCENT HEALTH			1	100%	1
UNIVERSITY OF FLORIDA			1	100%	1
WELLNOW URGENT CARE-OSWEGO			1	100%	1
UNIVERSITY OF MARYLAND PATHOLOGY ASSOCIATES			1	100%	1
THE HEART HOSPITAL BAYLOR PLANO			1	100%	1
VIBRANT AMERICA		1			1
ADVENTIST HINSDALE HOSPITAL LABORATORY			1	100%	1
UNIVERSITY OF IOWA HOSPITALS & CLINICS			1	100%	1
UNIVERSITY OF FLORIDA LAB-OUTPATIENT			1	100%	1
SV MOBILE HEALTH			1	100%	1
SURETOX LABORATORY LLC			1	100%	1
UNITED LABORATORY SERVICES CORP			1	100%	1
Viracor Eurofins			1	100%	1
WHEATON FRANCISCAN LABORATORY			1	100%	1
ST. LUKE'S HOSPITAL - BETHLEHEM CAMPUS		1			1
ST. MARY MEDICAL CENTER		1			1
TIMPANOGOS REGIONAL HOSPITAL			1	100%	1
UNITED HEALTHCARE			1	100%	1
TIEHH BIOTERRORISM RESPONSE LAB			1	100%	1
ADVANCED MEDICAL LABORATORIES (AML)			1	100%	1
ACCESSLAB		1			1
VILKOR SCIENTIFIC			1	100%	1
THOMAS HOSPITAL			1	100%	1
UNIVERSITY HOSPITALS OF CLEVELAND			1	100%	1
ST. LUCIE COUNTY HEALTH DEPARTMENT		1			1
WALGREENS #10275		1			1
UNITED MEMORIAL MEDICAL CENTER			1	100%	1
THYROID SPECIALTY LABORATORY			1	100%	1
WEST COAST CLINICAL LABS INC			1	100%	1
WILDLIGHT LAB			1	100%	1
LABCORP RICHMOND			1	100%	1
CLEVELAND TENNESSEE HOSPITAL COMPANY		1			1
LABCORP LAFAYETTE		1			1
LABCORP-MIAMI BRANCH			1	100%	1
CLEVELAND CLINIC OHIO LABORATORIES			1	100%	1
LABCORP SEATTLE			1	100%	1
LabCorp L#09258090 M#09258105			1	100%	1
LABCORP - LADY LAKE			1	100%	1
LABCORP - HOLLYWOOD			1	100%	1
LABCORP - FT LAUDERDALE		1			1
LABCORP KANSAS CITY			1	100%	1

Data through Oct 8, 2020 verified as of Oct 9, 2020 at 09:25 AM

Data in this report are provisional and subject to change.

Reporting lab	Inconclusive	Negative	Positive	Percent positive	Total
LABCORP HOUSTON			1	100%	1
LABCORP - SARASOTA		1			1
LAKEVIEW REGIONAL HOSPITAL			1	100%	1
LAKELAND MEDICAL CENTER			1	100%	1
LAKE MARY HEALTH AND REHABILITATION CENTER		1			1
CHRISTUS SPOHN HOSPITAL			1	100%	1
LARGO MEDICAL CENTER INDIAN ROCKS			1	100%	1
CITIZENS BAPTIST MEDICAL CENTERS LAB		1			1
LAKE LURE HEALTH CENTER			1	100%	1
LABORTORY COPRORATION OF AMERICA			1	100%	1
LABORATORIO MEDICO CENTRAL CONDOMINO MD			1	100%	1
LABONE		1			1
CITYMD		1			1
LAFAYETTE NURSING AND REHAB			1	100%	1
CLAYMED OF NORTH FLORIDA			1	100%	1
CLIFTON-FINE HOSPITAL LABORATORY		1			1
ISLAND DOCTORS DAYTONA			1	100%	1
INTERSCIENCE DIAGNOSTIC LABORATORY		1			1
INTERMOUNTAIN MEDICAL CENTER			1	100%	1
JACKSON MADISON CO. GEN. HOSPITAL			1	100%	1
IVAN, MAYA			1	100%	1
ISLAND URGENT CARE PLLC DBA AFC URGENT CARE		1			1
INSPIRIT SENIOR LIVING			1	100%	1
COMPREHENSIVE CHILDCARE			1	100%	1
INFECTION CONTROL DEPT			1	100%	1
INDIAN RIVER CLINICAL LABORATORY, INC.		1			1
INNOVATIVE RESEARCH OF WEST FLORIDA			1	100%	1
INNOVATIVE HEALTH DIAGNOSTIC OF CALIFORNIA			1	100%	1
INNOVATIVE COVID-DIVERSEY			1	100%	1
KEY WEST BRANCH MEDICAL CLINIC			1	100%	1
KETTERING MEDICAL CENTER			1	100%	1
KENTUCKY CABINET FOR HEALTH AND FAMILY SERVICES			1	100%	1
CLINICAL LABORATORY DEPARTMENT			1	100%	1
Lab MSMC Hialeah			1	100%	1
KINGS BAY PEDIATRICS LLC			1	100%	1
KANSAS DEPARTMENT OF HEALTH			1	100%	1
COBLESKILL REGIONAL HOSPITAL		1			1
JEFFERSON WASHINGTON TOWNSHIP HOSPITAL		1			1
JEFFERSON COUNTY HEALTH DEPARTMENT-MONTICELLO		1			1
KANA MEDICAL			1	100%	1
JS HEALTHCARE			1	100%	1
JOHN D. ARCHBOLD MEMORIAL HOSPITAL			1	100%	1
MAYO CLINIC LABS			1	100%	1
MAXHEALTH			1	100%	1
Masonic Medical Research Institute			1	100%	1
MD NOW URGENT CARE CENTER INC.			1	100%	1
MCH PHYSICIANS GROUP			1	100%	1

Data through Oct 8, 2020 verified as of Oct 9, 2020 at 09:25 AM

Data in this report are provisional and subject to change.

Reporting lab	Inconclusive	Negative	Positive	Percent positive	Tota
MC DIAGNOSTIC OF CONNECTICUT PC #459		1			1
MARYLAND DEPARTMENT OF HEALTH AND MENTAL HYGIENE-LABORATORIES			1	100%	1
MARIANNA HEALTH AND REHAB		1			1
MARCO ISLAND HOSPITAL INC D/B/A			1	100%	1
MAIMONIDES MEDICAL CENTER		1			1
MARYLAND DEPARTMENT OF HEALTH AND MENTAL HYGIENE			1	100%	1
MARION COUNTY HEALTH DEPARTMENT			1	100%	1
MARINA DEL REY HOSPITAL LAB			1	100%	1
CBC LAB			1	100%	1
MEDICAL CLINIC OF HOUSTON			1	100%	1
MEDICAL CITY DALLAS HOSPITAL			1	100%	1
CATHEDRAL GERONTOLOGY CENTER DBA CATHEDRAL CARES			1	100%	1
MEDICAL UNIVERSITY SC HOSPITAL			1	100%	1
CATHOLIC HEALTH SYSTEM DEPT LABORATORY		1			1
MEDICAL CENTER OF CENTRAL GEORGIA			1	100%	1
MEDCOMP SCIENCES, LLC			1	100%	1
CELEBRATION HOSPITAL			1	100%	1
MDS PHARMA SERVICES		1			1
MEDICAL ASSOCIATES OF CARTER		1			1
MEDICAL ARTS LABORATORY			1	100%	1
CEDARS-SINAI MEDICAL CENTER			1	100%	1
MAGNOLIA ADULT, LLC			1	100%	
CHIEFLAND MEDICAL CENTER			1	100%	1
CHILDREN'S HEALTHCARE OF ATLANTA/EGLESTON		1	_		1
LEGACY ER & URGENT CARE - FRISCO WEST		_	1	100%	1
CHATSWORTH ASSISTED LIVING COMMUNITY AT PGA NATIONAL			1	100%	1
LIBERTY HEALTH CENTER			1	100%	1
CHESAPEAKE REGIONAL MEDICAL CENTER			1	100%	1
LEESBURG FAMILY MEDICINE		1		100%	
CHRISTIANA HOSPITAL		1			1 1
LAWNWOOD REGIONAL MED CENTER		1			
LATE HOURS URGENT CARE		<u> </u>	1	100%	1
			1		1
CHILDRENS MEDICAL CENTER			1	100%	1
CHP COVID-19 (TX)			1	100%	1
LAWRENCE GENERAL HOSPITAL			1	100%	1
CENTRAL FLORIDA PEDIATRICS		4	1	100%	1
LUMICO LIFE INSURANCE COMPANY		1	4	4.0007	1
LUCID DIAGNOSTICS LABS			1	100%	1
CENTRAL DUPAGE HOSPITAL			1	100%	1
CENTRAL FLORIDA HOSPITALIST			1	100%	1
MACCLENNY NURSING AND REHAB			1	100%	1
LRGHEALTHCARE		1			1
CFCH - FROSTPROOF			1	100%	1
LIFELINK TRANSPLANT INSTITUTE LAB			1	100%	1
CHARLOTTE CHD PORT CHARLOTTE		1			1
LOYOLA UNIVERSITY MEDICAL CENTER LABORATORY			1	100%	1
Lourdes Hospital			1	100%	1

Data through Oct 8, 2020 verified as of Oct 9, 2020 at 09:25 AM

Data in this report are provisional and subject to change.

Reporting lab	Inconclusive	Negative	Positive	Percent positive	Total
LOUNDY		1			1
DERMDX, DIV OF AURORA DIAGNOSTICS/BERNHARDT LAB		1			1
DESERT HOSPITAL/CPHU CLINICAL LABORATORY			1	100%	1
FLOMEDILAB			1	100%	1
FLORIDA EPIDEMIOLOGY PROGRAM			1	100%	1
FLORIDA DEPARTMENT OF HEALTH PALM BEACH COUNTY			1	100%	1
FLORIDA COMMUNITY HEALTH CENTERS, INC.			1	100%	1
DHEC - S.C PUBLIC HEALTH LAB			1	100%	1
DICKSON MEDICAL ASSOCIATES PC PATH LAB		1			1
DMC UNIVERSITY LABORATORIES		1			1
FAMILY CARE PARTNERS			1	100%	1
FIT4LIFE MEDICAL CENTER			1	100%	1
FIRST QUALITY LABORATORY			1	100%	1
FIRST CHOICE MEDICAL PC			1	100%	1
FLORIDA MEDICAL CLINIC - MULTI SPECIALTY CAMPUS			1	100%	1
DAYSPRING SENIOR LIVING		1			1
FLORIDA KEYS PED AND ADOLES CTR			1	100%	1
GALVESTON COUNTY HEALTH DISTRICT			1	100%	1
FREEPORT ER DOX URGENT CARE		1			1
DALLAS MEDICAL CENTER			1	100%	1
DE TAR HOSPITAL			1	100%	1
FLORIDA HOSPITAL LAB			1	100%	1
DEPARTMENT OF HEALTH AND HUMAN SERVICES DIVISION OF BEHAVIORAL HEALTH		1			1
FLORIDA HOSPITAL APOPKA			1	100%	1
DEACONESS URGENT CARE CENTER			1	100%	1
FLORIDA HOSPITAL TRANSPLANT CENTER		1			1
DELAWARE DIAGNOSTICS LABS			1	100%	1
FALMOUTH BY THE SEA			1	100%	1
ELITE CARE			1	100%	1
EH FARGO HOSPITAL LABORATORY			1	100%	1
EDGAR PRICE FAMILY & CHILDREN HEALTHCARE CENTER			1	100%	1
EMERALD COAST HOSPICE - CRESTVIEW		1			1
ELTINGVILLE CIRCLE URGENT CARE		1			1
ELMHURST MEMORIAL HOSPITAL			1	100%	1
EAST TENNESSEE STATE UNIVERSITY		1			1
DUKE UNIVERSITY POINT OF CARE TESTING PROGRAM			1	100%	1
DUKE HEALTH REGIONAL HOSPITAL			1	100%	1
DSI LABORATORIES-NAPLES-7TH			1	100%	1
EAST FL CORE LAB			1	100%	1
EAR NOSE AND THROAT ASSOCIATES OF MANATEE, P.A.		1			1
DOTHAN PEDIATRIC CLINIC			1	100%	1
EXCEPTIONAL EMERGENCY CENTER			1	100%	1
EXCEL URGENT CARE OF NJ			1	100%	1
DOCS URGENT CARE			1	100%	1
FAIRVIEW SOUTHDALE			1	100%	1
EXPRESSCARE URGENT CARE CENTER			1	100%	1
EXPRESS LAB LIVINGSTON			1	100%	1

Data through Oct 8, 2020 verified as of Oct 9, 2020 at 09:25 AM

Data in this report are provisional and subject to change.

Reporting lab	Inconclusive	Negative	Positive	Percent positive	Total
ESOTERIC LAB			1	100%	1
DOCTOR'S WALK-IN CLINIC / QUEST DIAGNOSTICS			1	100%	1
DOCTOR'S IN-HOUSE LAB/COMMUNITY HEALTH CENTERS OF PINELLAS - JOHNNIE R			1	100%	1
DOCTORS HOSPITAL OF LAREDO			1	100%	1
ERDOX		1			1
ER NEAR ME HULEN		1			1
ENZO LABS INC			1	100%	1
HENRICO DOCTOR'S LABORATORY			1	100%	1
HEARTLAND REGIONAL MEDICAL CENTER		1			1
HEALTHY STEPS PEDIATRICS			1	100%	1
HIGHLAND PARK LAKEWOOD PRESTON HOLLOW			1	100%	1
HERNANDO COUNTY HEALTH DEPT			1	100%	1
HENRY FORD WEST BLOOMFIELD HOSPITAL			1	100%	1
CQUENTIA NGS, LLC			1	100%	1
HEALTH ALLIANCE			1	100%	1
HEALGEN SCIENTIFIC			1	100%	1
HAWAII DEPARTMENT OF HEALTH LAB			1	100%	1
CRESTVIEW REHABILITATION CENTER			1	100%	1
CRESTWOOD MEDICAL CENTER		1			1
CROSSVILLE MEDICAL GROUP		1			1
HYDE PARK MEDICAL CENTER		1			1
HORIZON MEDICAL CENTER			1	100%	1
CONSULATE HEALTH CARE			1	100%	1
ILLINOIS DEPT OF PUBLIC HEALTH LABS			1	100%	1
IGENEX INC		1			1
IDAHO HEALTH DEPARTMENT			1	100%	1
HOLYOKE MEDICAL CENTER			1	100%	1
HILTON HEAD HOSPITAL/INPATIENT			1	100%	1
HILLVIEW LABORATORY			1	100%	1
HIGHLANDS CLINICAL LABORATORY			1	100%	1
CONSULATE HEALTH CARE SAFETY HARBOR			1	100%	1
CONWAY MEDICAL CENTER			1	100%	1
COOPER CLINIC			1	100%	1
HAVASU REGIONAL MEDICAL CENTER			1	100%	1
GLOBAL CENTRAL LABS AT PPD		1			1
GIFFORD MEMORIAL HOSPITAL		1			1
GEORGETOWN URGENT CARE			1	100%	1
GRAND VIEW HOSPITAL			1	100%	1
GRAMERCY PARK URGENT CARE		1			1
GOLDING-GRANADO MEDICAL ASSOCIATES		1			1
GEORGE WASHINGTON UNIVERSITY HOSPITAL			1	100%	1
CVS/PHARMACY # 07762		1			1
CVS/PHARMACY #12000		1			1
GAMMA HEALTHCARE, INC		1			1
CVS PHARMACY, INC DBA CVS/PHARMACY #00988		1			1
GENESIS MICROBIOLOGY LAB		1			1
CVS UT2297068CV SALT LAKE CITY		1			1

Data through Oct 8, 2020 verified as of Oct 9, 2020 at 09:25 AM

Data in this report are provisional and subject to change.

Reporting lab	Inconclusive	Negative	Positive	Percent positive	Tota
CRUC CMCH-COVID-19		1			1
HACKENSACK UNIVERSITY MEDICAL CENTER		1			1
GYN PATH SERVICES			1	100%	1
HARLEM HOSPITAL CENTER		1			1
HARDIN MEMORIAL HOSPITAL - HEARTLAND PATHOLOGY CONSULTANTS			1	100%	1
HANCOCK REGIONAL HOSPITAL		1			1
GWINNETT MEDICAL CENTER			1	100%	1
GROWING TOGETHER PEDIATRICS LLC		1			1
GREENTREE MEDICAL CENTER			1	100%	1
CVS HEALTH			1	100%	1
GULFVIEW MEDICAL INSTITUTE		1			1
CULVER CITY URGENT CARE			1	100%	1
GSM OCED Subsection			1	100%	1
BAPTIST MEMORIAL HEALTH CARE		1			1
BAPTIST OUTPATIENT SERVICES			1	100%	1
PROPATH			1	100%	1
QUALITY LAB			1	100%	1
BAPTIST HEALTH LEXINGTON			1	100%	1
PUTNAM HOSPITAL CENTER LABORATORY		1			1
PROGENESIS INC			1	100%	1
PRIME CARE FAMILY MEDICINE			1	100%	1
PRACTITIONERS IN MOTION			1	100%	1
BARBARA O'REILLY MD PA		1			1
PROFESSIONAL HEALTH EXAMINERS			1	100%	1
PRISMA HEALTH TUOMEY LABORATORY			1	100%	1
PRIMEX CLINICAL LABORATORIES INC			1	100%	1
Auburn Community Hospital Laboratory			1	100%	1
AUGUSTA HEALTH CLINICAL LABORATORY			1	100%	1
AUSTIN PUBLIC HEALTH			1	100%	1
RCP OF MEMORIAL WEST			1	100%	1
ATHENS LIMESTONE HOSPITAL		1			1
QUEST DIAGNOSTICS-WEST HILLS		1			1
QUEST DIAGNOSTICS MASSACHUSETTS LLC		1			1
BABTIST HOSPITAL			1	100%	1
QUEST DIAGNOSITCS		1			1
QUEST - HOUSTON LAB			1	100%	1
AUSTIN REGIONAL CLINIC MICROBIOLOGY LAB			1	100%	1
AVANTE INVERNESS			1	100%	1
AVERA ST. MARY'S HOSPITAL			1	100%	1
POUDRE VALLEY HOSPITAL			1	100%	1
PEDIATRIC ASSOCIATES - JACKSONVILLE			1	100%	1
PEACHEALTH LABORATORIES		1	_		1
PEACE RIVER MEDICAL CENTER		1			1
PEDIATRICS IN BREVARD PA- ROCKLEDGE		<del>-</del>	1	100%	1
PEDIATRIC HEALTHCARE ALLIANCE			1	100%	1
PEDIATRIC ASSOCIATES - MIAMI LAKES		1	_	20070	1
PCR DIAGNOSTICS		_	1	100%	1

Data through Oct 8, 2020 verified as of Oct 9, 2020 at 09:25 AM

Data in this report are provisional and subject to change.

Reporting lab	Inconclusive	Negative	Positive	Percent positive	Total
PARTNERS IN PRIMARY CARE		1			1
PARKWAY REGIONAL MEDICAL CENTER LAB			1	100%	1
BAYFRONT HEALTH DADE CITY			1	100%	1
PATHOLOGYT & LAB MEDICINE SERVICES			1	100%	1
PATHOLOGY REFERENCE LAB LLC			1	100%	1
BAYCARE OUTREACH LAB			1	100%	1
POMONA VALLEY COMMUNITY HOSPITAL			1	100%	1
BASCOM PALMER-MICRO LAB			1	100%	1
PLANT CITY PEDIATRICS		1			1
BARDMOOR LABORATORY			1	100%	1
PORT SAINT JOHN FAMILY PRACTICE			1	100%	1
PORT ORANGE NURSING & REHAB			1	100%	1
PINNACLE DIALYSIS		1			1
PHYSICIANS IMMEDIATE CARE ELGIN			1	100%	1
PERDIDO URGENT CARE			1	100%	1
PENINSULA REGIONAL MED CTR LAB			1	100%	1
PINELLAS CHD - CLEARWATER			1	100%	1
PHYSICIANS URGENT CARE			1	100%	1
PHYSICIANS PRIMARY CARE LEHIGH PEDS			1	100%	1
SKY RIDGE MEDICAL CENTER - MICRO			1	100%	1
SKIPPACK MEDICAL LAB			1	100%	1
APOLLO HEALTH & REHABILITATION			1	100%	1
SOLARIS HEALTHCARE			1	100%	1
SMITH NORTHVIEW HOSPITAL LAB			1	100%	1
SMITH KLINE			1	100%	1
SILVERMAN			1	100%	1
SHARON REGIONAL MEDICAL CENTER			1	100%	1
SHAMRA MEDICAL LABORATORY			1	100%	1
SHAH			1	100%	1
SIGNATURE CARE MIDLAND			1	100%	1
SIGNATURE CARE MEMORIAL CITY			1	100%	1
SHORE MEDICAL CENTER		1			1
SPECTRUM LUDINGTON			1	100%	1
SPECTRUM LABORATORY			1	100%	1
SPECTRUM ADVANCED TECHNOLOGY LABORATORY			1	100%	1
ST CATHERINE HOSPITAL LABORATORY			1	100%	1
AMD			1	100%	1
SPINE & PAIN CONSULTANT PLLC		1			1
SPECIALTY DRUG TESTING			1	100%	1
SOUTH LAKE FAMILY HEALTH CENTER			1	100%	1
ANGEL KIDS PEDIATRICS- NORMANDY LOCATION		1			1
SOLARIS HEALTHCARE LAKE BENNETT		1			1
SPARTANBURG REGIONAL MEDICAL CENTER			1	100%	1
SOUTHWEST REGIONAL PCR LABORATORY			1	100%	1
SOUTHWEST FLORIDA DIVISION LAB			1	100%	1
SELF REGIONAL HEALTHCARE			1	100%	1
SELF REGIONAL HEALTHCARE					

Data through Oct 8, 2020 verified as of Oct 9, 2020 at 09:25 AM

Data in this report are provisional and subject to change.

Reporting lab	Inconclusive	Negative	Positive	Percent positive	Total
RIVERSIDE COUNTY PUBLIC HEALTH LABORATORY			1	100%	1
RIDGEWOOD DIAGNOSTIC LABORATORY			1	100%	1
ROCKLEDGE HEALTH & REHABILITATION CENTER			1	100%	1
Robert Cranfield			1	100%	1
RIVIERA BEACH HEALTH CENTER LAB			1	100%	1
RHODE ISLAND DEPARTMENT OF HEALTH			1	100%	1
REGIONAL MEDICAL CENTER BAYONET POINT			1	100%	1
ASPIRUS RIVERVIEW HOSPITAL & CLINICS INC		1			1
REFERENCE LABORATORY			1	100%	1
RENOWN REGIONAL MEDICAL CENTER			1	100%	1
REMISE OCCUPATIONAL HEALTH SOLUTIONS INC			1	100%	1
REGIONAL MEDICAL LABORATORY			1	100%	1
SCIENTIFIC LABORATORY COMPANY		1			1
SCIENCE CARE			1	100%	1
SANTA MONICA CA-UCLA MC			1	100%	1
APS-SUMMIT CARE PHARMACY, LLC DBA OMNICARE		1			1
SEA LEVEL LABS			1	100%	1
SCRIPPS CLINIC MEDICAL			1	100%	1
ARIZONA STATE LABORATORY			1	100%	1
SAINT BARNABAS MEDICAL CENTER		1			1
SACRED HEART MEDICAL GROUP			1	100%	1
ASCENSION ST. MICHAEL'S HOSPITAL LAB			1	100%	1
SANFORD PGA CH BUFFALO RIDGE SPRINGS		1			1
ARKANSAS DEPARTMENT OF HEALTH			1	100%	1
SAINT JOSEPHS HOSPITAL OF ATLANTA			1	100%	1
MOSAIC MEDICAL CENTER MARYVILLE			1	100%	1
CAH ACQUISITION COMPANY 11 LLC			1	100%	1
MORTON PLANT MEASE			1	100%	1
Mt Sinai Aventura			1	100%	1
BUFFALO VAMC			1	100%	1
MOUNT SINAI HOSPITAL			1	100%	1
CALIFORNIA PUBLIC HEALTH LABORATORY			1	100%	1
CANDLER HOSPITAL			1	100%	1
MIZELL MEMORIAL HOSPITAL			1	100%	1
MISSOURI DEPARTMENT OF HEALTH AND SENIOR SERVICES - STATE PH LAB		1			1
MORTON PLANT			1	100%	1
MONROE COUNTY HEALTH DEPARTMENT			1	100%	1
MONMOUTH MEDICALC ENTER		1			1
BRANDON REGIONAL EMERGENCY CTR			1	100%	1
NEW GEN LABS			1	100%	1
BRISTOL REGINAL MEDICAL CENTER			1	100%	1
BRANDON OUTREACH CLINIC			1	100%	1
NEW YORK PRESBYTERIAN HOSPITAL			1	100%	1
NEW YORK CITY DEPARTMENT OF HEALTH			1	100%	1
NEIGHBORCARE PHARMACY SERVICES		1			1
NAVAL BRANCH MEDICAL CLINIC			1	100%	1
BUENA VIDA ESTATES			1	100%	1

Data through Oct 8, 2020 verified as of Oct 9, 2020 at 09:25 AM

Data in this report are provisional and subject to change.

Reporting lab	Inconclusive	Negative	Positive	Percent positive	Total
MV MEDICAL PRACTICE DBA PRIMARY URGENT CARE		1			1
NDX-CORE LAB			1	100%	1
BROOKSVILLE REGIONAL HOSPITAL			1	100%	1
NAVAL MEDICAL CENTER			1	100%	1
MISSION HOSPITAL			1	100%	1
MERCY HEALTH LAB			1	100%	1
MERCY - NORTH IOWA			1	100%	1
CAREWELL 203			1	100%	1
MERITER LABORATORIES			1	100%	1
MERCYONE DES MOINES MEDICAL CENTER			1	100%	1
MERCY MEDICAL CENTER			1	100%	1
CAREWELL JW - WORCESTER LNC			1	100%	1
MEMORIAL HEALTH UNIVERSITY MEDICAL CENTER			1	100%	1
MEDSTAR HEALTH URGENT CARE			1	100%	1
MEDONE URGENT CARE			1	100%	1
CAREWELL URGENT CARE FITCHBURG			1	100%	1
CAROLINAS HEALTHCARE SYSTEM LAB			1	100%	1
CAROMONT HEALTH			1	100%	1
MINUTE CLINIC DIAGNOSTIC OF VIRGINIA		1			1
MINNESOTA DEPARTMENT OF HEALTH LABORATORY			1	100%	1
CAREMED INTERNAL MEDICINE			1	100%	1
MINUTECLINIC, LLC #03268		1			1
MINUTECLINIC DIAGNOSTICS MEDICAL GROUP		1			1
MINUTECLINIC DIAGNOSTIC OF OHIO #6192		1			1
MILFORD REGIONAL HOSPITAL			1	100%	1
MHS LAB		1			1
METRO HEALTH HOSPITAL LABORATORY		1			1
MERITUS MEDICAL CENTER			1	100%	1
MID FLORIDA COMMUNITY SERVICES			1	100%	1
MICHIGAN HEALTH CLINIC LABORATORIES		1			1
MIAMI BEACH URGENT CARE			1	100%	1
ORDRS, INC.			1	100%	1
BEAUMONT REFERENCE LABORATORY			1	100%	1
OPIS ISLAND LAKE CENTER		1			1
BEAUFORT MEMORIAL			1	100%	1
BEAUMONT HOSPITAL			1	100%	1
BEAUMONT HOSPITAL, GROSSE POINTE			1	100%	1
ONPOINT URGENT CARE			1	100%	1
OCEAN VIEW NURSING AND REHAB CENTER			1	100%	1
OCEAN MEDICAL CENTER		1			1
BELLIN HEALTH LAB			1	100%	1
OMNICARE PHARMACY OF TEXAS 1, LP		1			1
OHIO DEPARTMENT OF HEALTH			1	100%	1
OHIO CVS STORES, LLC DBA		1			1
			1	100%	1
PALMETTO PRIMARY CARE PHYSICIANS				100%	
PALMETTO PRIMARY CARE PHYSICIANS BAYMEADOWS PRIMARY CARE		1	1	100%	1

Data through Oct 8, 2020 verified as of Oct 9, 2020 at 09:25 AM

Data in this report are provisional and subject to change.

Reporting lab	Inconclusive	Negative	Positive	Percent positive	Total
PARADIGM LABORATORIES			1	100%	1
BAYLOR COLLEGE OF MEDICINE			1	100%	1
BAYLOR GENETICS		1			1
PALM SPRINGS GENERAL HOSPITAL			1	100%	1
BAYSTATE MEDICAL CENTER			1	100%	1
OXY-GENLAB			1	100%	1
ORMC-ARDEN/EOI			1	100%	1
BAYONET POINT HOSPITAL LAB			1	100%	1
PALM BEACH CDH - DELRAY BEACH			1	100%	1
BAYSHORE LABORATORY			1	100%	1
OCALA REGIONAL DIALYSIS- NORTH			1	100%	1
BLUFFTON HEALTH CENTER			1	100%	1
NFRC CLINICAL LAB			1	100%	1
NEW YORK UNIVERSITY MEDICAL CENTER			1	100%	1
NORDX			1	100%	1
BLOOD SYSTEMS LABORATORIES			1	100%	1
BLUEWATER TOXICOLOGY			1	100%	1
BMC/JACSONVILLE		1			1
BOSTON MEDICAL CENTER			1	100%	1
NEW YORK STATE ELR - LABORATORY CORPORATION OF AMERICA			1	100%	1
BOULDER COMMUNITY HOSPITAL			1	100%	1
NEW YORK STATE ELR - ST BARNABAS HOSPITAL		1			1
BMC/NASSAU			1	100%	1
BORINQUEN HEALTH CENTER			1	100%	1
NORTON HEALTHCARE			1	100%	1
BETTERMED URGENT CARE			1	100%	1
NORTHWEST FLORIDA CLINICAL LAB			1	100%	1
OCALA FAMILY MEDICAL CENTER		1			1
OAKWOOD HOSPITAL - SOUTHSHORE			1	100%	1
BERKSHIRE MEDICAL CENTER			1	100%	1
NORTHSIDE HOSPITAL DULUTH			1	100%	1
BIOMERIEUX			1	100%	1
NORTH CAROLINA STATE LABORATORY OF PUBLIC HEALTH, SPECTRUM LAB NETWORK			1	100%	1
NORTH BROWARD MEDICAL CENTER			1	100%	1
NORTH SHORE MEDICAL CENTER - SALEM HOSPITAL			1	100%	1
NORTH RIVER FAMILY HEALTH CENTER			1	100%	1
BIODORON LABORATORIES			1	100%	1
Total	43,346	6,895,066	938,197	12%	7,876,609