COVID-19: summary of persons monitored, persons tested, and cases

Data through Oct 6, 2020 verified as of Oct 7, 2020 at 09:25 AM

Data in this report are provisional and subject to change.

Monitored persons: people the Florida Department of Health was notified of for possible monitoring because they are a contact of a case, traveled from China, or were identified by the Centers for Disease Control and Prevention (CDC) as a part of a airline/ship contact investigation

Total reports	283,826
Total persons of high, medium, or unknown risk	280,185
High/medium/unknown risk still being monitored	20,778

Persons tested: includes PCR and antigen test results received by the Department of Health from the state public health laboratory (BPHL), as well as commercial and hospital laboratories

	Florida residents	Non-Florida residents
Total tested	5,445,417	21,510
Positive	713,902	8,805
Negative	4,724,344	12,660
Inconclusive	7,171	45

Cases: people with positive PCR or antigen test res	ult					
Total cases	722,707					
Florida residents	713,902					
Non-Florida residents	8,805					
Type of testing						
Florida residents	713,902					
Positive by BPHL/CDC	25,418					
Positive by commercial/hospital lab	688,484					
PCR positive	694,361					
Antigen positive	19,541					
Non-Florida residents	8,805					
Positive by BPHL/CDC	261					
Positive by commercial/hospital lab	8,544					
PCR positive	8,273					
Antigen positive	532					
Characteristics						
Florida residents hospitalized	45,259					
Florida resident deaths	14,904					
Non-Florida resident deaths	180					
Hospitalized counts include anyone who was hospitalized at some point						

Hospitalized counts include anyone who was hospitalized at some point during their illness. It does not reflect the number of people currently hospitalized.

More information on deaths identified through death certificate data is available on the National Center for Health Statistics website at www.cdc.gov/nchs/nvss/vsrr/COVID19/index.htm.

Risk factors for Florida residents

Traveled	6,037
Contact with a known case	264,026
Traveled and contact with a known case	6,393
Neither	437,446
No travel and no contact	92,351
Travel is unknown	242,910
Contact is unknown	187,694
Contact is pending	138,104

Travel can be unknown and contact can be unknown or pending for the same case, these numbers will sum to more than the "neither" total.

COVID-19: cases and laboratory testing over time

Data through Oct 6, 2020 verified as of Oct 7, 2020 at 09:25 AM

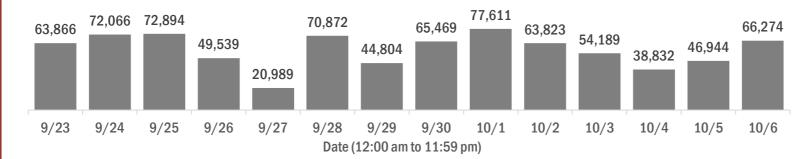
Data in this report are provisional and subject to change.



Laboratory testing for Florida residents over the past 2 weeks

Number of Florida residents tested per day

These counts include the number of people for whom the Department received PCR or antigen laboratory results by day. People tested on multiple days will be included for each day a new result was received. A person is only counted once for each day they are tested, regardless of whether multiple specimens are tested or multiple results are received.



Number and percent of Florida residents with positive test results

The percent of positive results ranged from 4.92% to 6.83% over the past 2 weeks and was 5.33% yesterday.

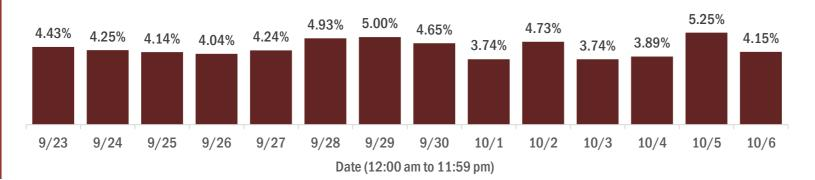
These counts include the number of people for whom the Department received PCR or antigen laboratory results by day. People tested on multiple days will be included for each day a new result was received. A person is only counted once for each day they are tested, regardless of whether multiple specimens are tested or multiple results are received. If a person has a positive specimen and a negative specimen in the same day, only the positive result is counted.



Percent positivity for new cases in Florida residents

The percent of positive results ranged from 3.74% to 5.25% over the past 2 weeks and was 4.15% yesterday.

This percent is the number of people who test PCR- or antigen-positive for the first time divided by all the people tested that day, excluding people who have previously tested positive.



Data through Oct 6, 2020 verified as of Oct 7, 2020 at 09:25 AM

Data in this report are provisional and subject to change.

Age group	Cases		Hospitalia	zations	Deaths	
0-4 years	12,247	2%	290	1%	0	0%
5-14 years	30,621	4%	267	1%	5	0%
15-24 years	113,850	16%	1,170	3%	33	0%
25-34 years	130,711	18%	2,532	6%	88	1%
35-44 years	114,419	16%	3,809	8%	265	2%
45-54 years	112,572	16%	5,709	13%	616	4%
55-64 years	92,948	13%	7,971	18%	1,641	11%
65-74 years	55,057	8%	8,972	20%	3,176	21%
75-84 years	31,971	4%	8,405	19%	4,323	29%
85+ years	18,521	3%	6,128	14%	4,757	32%
Unknown	985	0%	6	0%	0	0%
Total	713,902		45,259		14,904	

Gender	Cases	
Female	367,325	51%
Male	343,116	48%
Unknown	3,461	0%
Total	713,902	

Ethnicity	Cases		Hospital	izations	Deaths	;
Hispanic	208,125	29%	13,083	29%	3,796	25%
Non-Hispanic	299,593	42%	29,496	65%	9,788	66%
Unknown	206,184	29%	2,680	6%	1,320	9%
Total	713,902		45,259		14,904	

Race and ethnicity	Cases		Hospital	izations	Deaths	5
White	326,291	46%	27,315	60%	10,146	68%
Hispanic	136,742	19%	9,122	20%	2,968	20%
Non-Hispanic	166,401	23%	17,238	38%	6,649	45%
Unknown	23,148	3%	955	2%	529	4%
Black	110,757	16%	10,686	24%	2,831	19%
Hispanic	5,160	1%	461	1%	111	1%
Non-Hispanic	96,092	13%	9,923	22%	2,601	17%
Unknown	9,505	1%	302	1%	119	1%
Other race	96,879	14%	5,623	12%	1,190	8%
Hispanic	49,348	7%	3,146	7%	578	4%
Non-Hispanic	31,663	4%	2,196	5%	487	3%
Unknown	15,868	2%	281	1%	125	1%
Unknown race	179,975	25%	1,635	4%	737	5%
Hispanic	16,875	2%	354	1%	139	1%
Non-Hispanic	5,437	1%	139	0%	51	0%
Unknown	157,663	22%	1,142	3%	547	4%
Total	713,902		45,259		14,904	

Hospitalization counts include anyone who was hospitalized at some point during their illness. It does not reflect the number of people currently hospitalized. **Other race** includes any person with a race of American Indian/Alaskan native, Asian, native Hawaiian/Pacific Islander, or other.

COVID-19: deaths in Florida residents and staff of long-term care facilities

Data through Oct 6, 2020 verified as of Oct 7, 2020 at 09:25 AM

Data in this report are provisional and subject to change.

For current cases in residents or staff of long-term care facilities, please visit: https://floridahealthcovid19.gov/

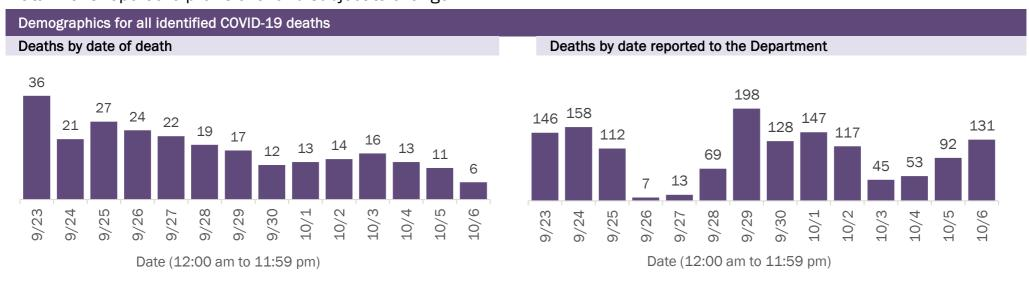
	mi reciacinte di etam di ieng	,	admirios, prodos vic	, , , , , , , , , , , , , , , , , , ,				
County	Deaths		County	Deaths		County	Deaths	
Dade	811	13%	Charlotte	65	1%	Washington	12	0%
Palm Beach	621	10%	Jackson	60	1%	Gilchrist	10	0%
Pinellas	540	9%	Okaloosa	60	1%	Gadsden	8	0%
Broward	415	7%	Indian River	59	1%	Lafayette	8	0%
Hillsborough	318	5%	Clay	56	1%	Calhoun	6	0%
Polk	289	5%	Osceola	55	1%	Jefferson	6	0%
Lee	249	4%	Suwannee	49	1%	Taylor	4	0%
Duval	194	3%	Citrus	44	1%	Baker	3	0%
Brevard	190	3%	St. Johns	36	1%	Flagler	3	0%
Sarasota	162	3%	Highlands	35	1%	Bradford	2	0%
St. Lucie	153	3%	Bay	29	0%	Hardee	2	0%
Seminole	151	2%	Leon	29	0%	Holmes	2	0%
Marion	147	2%	Alachua	27	0%	Levy	2	0%
Volusia	144	2%	Sumter	24	0%	Monroe	2	0%
Orange	143	2%	Nassau	23	0%	Desoto	1	0%
Manatee	130	2%	Columbia	21	0%	Dixie	1	0%
Escambia	116	2%	Hendry	18	0%	Gulf	1	0%
Collier	103	2%	Santa Rosa	17	0%	Total	6,059	
Pasco	100	2%	Putnam	14	0%			
Lake	92	2%	Okeechobee	13	0%			
Martin	91	2%	Walton	13	0%			
Hernando	68	1%	Madison	12	0%			

Note: cases are summarized by the county of usual residence. Residents and staff may be cases associated with facilities that are not in their county of usual residence, resulting in cases being included below for counties that do not have facilities with known cases.

COVID-19: cases in Florida residents who have died

Data through Oct 6, 2020 verified as of Oct 7, 2020 at 09:25 AM

Data in this report are provisional and subject to change.



Median age: 79	years			
Age group	Deaths	Cases	Case fatality rate	Mortality rate per 100,000 population
0-4 years	0	12,247	0.0%	0.0
5-14 years	5	30,621	0.0%	0.2
15-24 years	33	113,850	0.0%	1.3
25-34 years	88	130,711	0.1%	3.1
35-44 years	265	114,419	0.2%	10.2
45-54 years	616	112,572	0.5%	22.1
55-64 years	1,641	92,948	1.8%	56.7
65-74 years	3,176	55,057	5.8%	130.9
75-84 years	4,323	31,971	13.5%	307.9
85+ years	4,757	18,521	25.7%	823.7
Unknown	0	985	0.0%	
Total	14,904	713,902	2.1%	69.0

				Mortality rate per
			Case fatality	100,000
Race	Deaths	Cases	rate	population
White	10,146	326,291	3.1%	60.8
Black	2,831	110,757	2.6%	77.4
Other	1,190	96,879	1.2%	95.6
Unknown	737	179,975	0.4%	
Total	14,904	713,902	2.1%	69.0

Gender	Deaths	Cases	Case fatality rate	Mortality rate per 100,000 population
Female	6,656	367,325	1.8%	60.3
Male	8,246	343,116	2.4%	78.1
Unknown	2	3,461	0.1%	
Total	14,904	713,902	2.1%	69.0

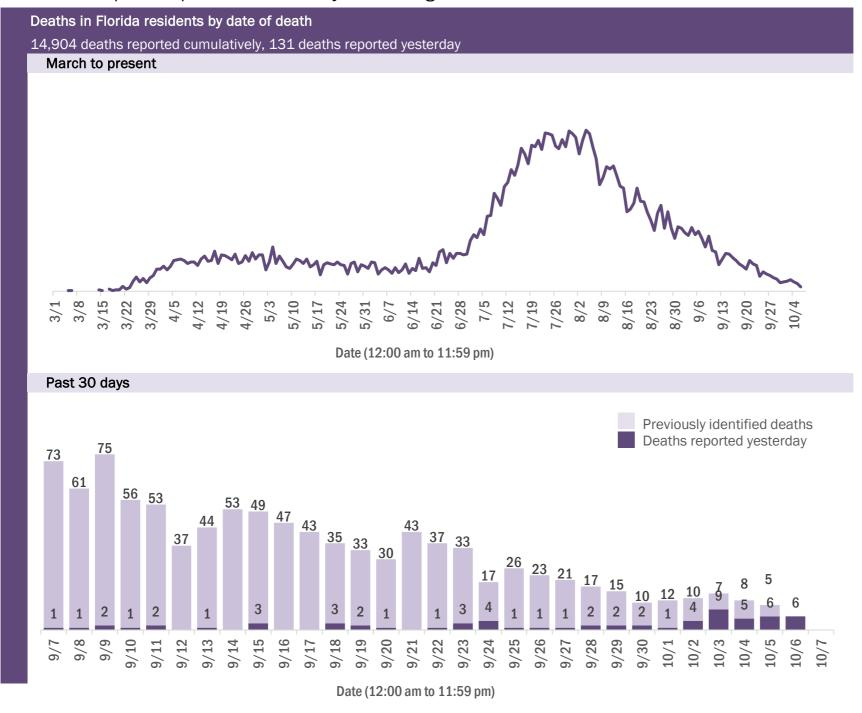
Ethnicity	Deaths	Cases	Case fatality rate	Mortality rate per 100,000 population
Hispanic	3,796	208,125	1.8%	66.8
Non-Hispanic	9,788	299,593	3.3%	61.5
Unknown	1,320	206,184	0.6%	
Total	14,904	713,902	2.1%	69.0



COVID-19: cases in Florida residents who have died

Data through Oct 6, 2020 verified as of Oct 7, 2020 at 09:25 AM

Data in this report are provisional and subject to change.



COVID-19: characteristics of 722,707 cases

Data through Oct 6, 2020 verified as of Oct 7, 2020 at 09:25 AM

Data in this report are provisional and subject to change.

Tables below include cases in Florida residents and non-Florida residents.

All 67 Florida counties have cases:

			Non-FL	Total	FL	FL
County	FL resident cases		resident		resident	death
			cases	cases	deaths	rate
Dade	172,112	24%	1,168	173,280	3,368	2.0%
Broward	77,699	11%	675	78,374	1,440	1.9%
Palm Beach	46,970	7%	414	47,384	1,408	3.0%
Hillsborough	43,084	6%	220	43,304	675	1.6%
Orange	40,958	6%	451	41,409	491	1.2%
Duval	31,027	4%	356	31,383	452	1.5%
Pinellas	22,541	3%	156	22,697	774	3.4%
Lee	20,618	3%	326	20,944	477	2.3%
Polk	20,601	3%	86	20,687	542	2.6%
Collier	12,883	2%	127	13,010	230	1.8%
Osceola	12,815	2%	84	12,899	168	1.3%
Escambia	11,391	2%	1,160	12,551	247	2.2%
Manatee	11,752	2%	126	11,878	296	2.5%
Volusia	11,162	2%	73	11,235	271	2.4%
Leon	10,649	1%	324	10,973	86	0.8%
Marion	10,005	1%	19	10,024	311	3.1%
Pasco	9,503	1%	66	9,569	210	2.2%
Brevard	9,532	1%	36	9,568	311	3.3%
Seminole	9,273	1%	36	9,309	229	2.5%
Alachua	8,564	1%	78	8,642	64	0.7%
Sarasota	8,391	1%	66	8,457	271	3.2%
St. Lucie	8,240	1%	29	8,269	295	3.6%
Lake	7,719	1%	51	7,770	199	2.6%
Bay	6,101	1%	126	6,227	114	1.9%
St. Johns	5,480	1%	109	5,589	75	1.4%
Santa Rosa	5,426	1%	51	5,477	77	1.4%
Clay	5,334	1%	17	5,351	107	2.0%
Okaloosa	5,189	1%	43	5,232	118	2.3%
Martin	4,979	1%	32	5,011	142	2.9%
Columbia	3,921	1%	13	3,934	61	1.6%
Indian River	3,335	0%	27	3,362	119	3.6%
Hernando	3,258	0%	19	3,277	141	4.3%
Charlotte	3,167	0%	8	3,175	140	4.4%
Gadsden	2,912	0%	9	2,921	49	1.7%
Jackson	2,870	0%	34	2,904	79	2.8%

			Non-FL		FL	FL
County	FL residen	t cases	resident	Total cases	resident	death
			cases		deaths	rate
Citrus	2,874	0%	9	2,883	112	3.9%
Suwannee	2,777	0%	18	2,795	72	2.6%
Sumter	2,485	0%	10	2,495	73	2.9%
Highlands	2,273	0%	12	2,285	97	4.3%
Nassau	2,060	0%	151	2,211	48	2.3%
Putnam	2,163	0%	2	2,165	42	1.9%
Hendry	2,092	0%	2	2,094	40	1.9%
Walton	1,847	0%	187	2,034	28	1.5%
Monroe	1,857	0%	38	1,895	23	1.2%
Unknown	181	0%	1,640	1,821	0	0.0%
Flagler	1,798	0%	14	1,812	31	1.7%
Okeechobee	1,610	0%	4	1,614	28	1.7%
Desoto	1,587	0%	3	1,590	27	1.7%
Baker	1,555	0%	1	1,556	14	0.9%
Hardee	1,416	0%	7	1,423	11	0.8%
Taylor	1,361	0%	3	1,364	14	1.0%
Lafayette	1,243	0%	0	1,243	14	1.1%
Wakulla	1,162	0%	7	1,169	10	0.9%
Bradford	1,156	0%	1	1,157	9	0.8%
Washington	1,089	0%	11	1,100	24	2.2%
Levy	1,057	0%	6	1,063	10	0.9%
Madison	1,013	0%	17	1,030	20	2.0%
Union	1,009	0%	0	1,009	23	2.3%
Gulf	880	0%	10	890	15	1.7%
Hamilton	867	0%	6	873	8	0.9%
Dixie	838	0%	1	839	10	1.2%
Holmes	760	0%	14	774	9	1.2%
Franklin	647	0%	4	651	4	0.6%
Calhoun	633	0%	1	634	13	2.1%
Jefferson	559	0%	11	570	9	1.6%
Glades	553	0%	0	553	5	0.9%
Gilchrist	520	0%	0	520	16	3.1%
Liberty	519	0%	0	519	8	1.5%
Total	713,902		8,805	722,707	14,904	2.1%

Data through Oct 6, 2020 verified as of Oct 7, 2020 at 09:25 AM

Data in this report are provisional and subject to change.

City and county	Cases
Miami, Dade	98,269
Orlando, Orange	30,444
Jacksonville, Duval	28,711
Tampa, Hillsborough	25,344
Hialeah, Dade	23,977
Fort Lauderdale, Broward	16,817
Hollywood, Broward	14,548
West Palm Beach, Palm Beach	11,595
Homestead, Dade	11,213
Kissimmee, Osceola	10,157 9,764
Tallahassee, Leon Naples, Collier	9,764
Pensacola, Escambia	9,018
Saint Petersburg, Pinellas	9,177
Pompano Beach, Broward	8,843
Fort Myers, Lee	8,494
Bradenton, Manatee	7,985
Ocala, Marion	7,719
Gainesville, Alachua	7,068
Boca Raton, Palm Beach	6,977
Lakeland, Polk	6,746
Lake Worth, Palm Beach	6,325
Sarasota, Sarasota	5,901
Miramar, Broward	5,009
Port Saint Lucie, St. Lucie	4,878
Cape Coral, Lee	4,800
Miami Gardens, Dade	4,780
Clearwater, Pinellas	4,480
Boynton Beach, Palm Beach	4,173
Lehigh Acres, Lee	3,940
Panama City, Bay	3,906
Winter Haven, Polk	3,888
Lake City, Columbia	3,655
Miami Beach, Dade	3,523
Coral Springs, Broward	3,457
Delray Beach, Palm Beach	3,216
Missing, Broward	3,149
Sunrise, Broward	2,894
Davie, Broward	2,891
Saint Augustine, St. Johns	2,876
Fort Pierce, St. Lucie	2,850
Milton, Santa Rosa	2,848
Miami Lakes, Dade	2,807
Coral Gables, Dade	2,780
Plant City, Hillsborough	2,756
Melbourne, Brevard	2,737
Riverview, Hillsborough	2,724
Brandon, Hillsborough	2,712
Daytona Beach, Volusia Apopka, Orange	2,607 2,548
Cutler Ridge, Dade	2,420
Missing, Dade	2,420
Largo, Pinellas	2,343
Immokalee, Collier	2,343
Stuart, Martin	2,334
Vero Beach, Indian River	2,334
Live Oak, Suwannee	2,292
Sanford, Seminole	2,232
North Miami Beach, Dade	2,225
	_,

Data through Oct 6, 2020 verified as of Oct 7, 2020 at 09:25 AM

Data in this report are provisional and subject to change.

, , ,	
City and county	Cases
Plantation, Broward	2,221
Deerfield Beach, Broward	2,191
Orange Park, Clay	2,171
Opa Locka, Dade	2,162
Tamarac, Broward	2,157
Saint Cloud, Osceola	2,145
New Port Richey, Pasco	2,083
Jupiter, Palm Beach	2,079
Palm Bay, Brevard	2,031
Doral, Dade	2,013
Clermont, Lake	1,944
Deltona, Volusia	1,915
Weston, Broward	1,884
Palmetto, Manatee	1,730
Margate, Broward	1,727
Deland, Volusia	1,699
Spring Hill, Hernando	1,685
Fort Walton Beach, Okaloosa	1,667
Lake Worth Beach, Palm Beach	1,654
Port Charlotte, Charlotte	1,647
Davenport, Polk	1,618
Winter Park, Orange	1,554
Haines City, Polk	1,550
Coconut Creek, Broward	1,548
Palm Beach Gardens, Palm Beach Okeechobee, Okeechobee	1,538 1,503
Winter Garden, Orange	1,492
North Lauderdale, Broward	1,490
Oviedo, Seminole	1,479
Altamonte Springs, Seminole	1,464
Hallandale, Broward	1,447
Ocoee, Orange	1,445
Arcadia, Desoto	1,409
North Miami, Dade	1,373
Palm Coast, Flagler	1,364
Quincy, Gadsden	1,359
Land O Lakes, Pasco	1,328
Wellington, Palm Beach	1,328
Palm Harbor, Pinellas	1,322
Bonita Springs, Lee	1,300
Leesburg, Lake	1,293
Wesley Chapel, Pasco	1,282
Ruskin, Hillsborough	1,273
Perry, Taylor	1,222
Valrico, Hillsborough	1,217
Mayo, Lafayette	1,205
Missing, Palm Beach	1,200
Lutz, Hillsborough Royal Palm Beach, Palm Beach	1,189 1,179
Oakland Park, Broward	1,169
Middleburg, Clay	1,165
Punta Gorda, Charlotte	1,165
Brooksville, Hernando	1,157
Carol City, Dade	1,141
Pinellas Park, Pinellas	1,128
Seminole, Pinellas	1,104
Crossings, Dade	1,103
Clewiston, Hendry	1,088
Crestview, Okaloosa	1,078

Data through Oct 6, 2020 verified as of Oct 7, 2020 at 09:25 AM

Data in this report are provisional and subject to change.

City and county	Cases
Pembroke Pines, Broward	1,067
Longwood, Seminole	1,061
North Port, Sarasota	1,058
Coconut Grove, Dade	1,045
Casselberry, Seminole	1,026
Ormond Beach, Volusia	1,016
Bartow, Polk	1,010
Palatka, Putnam	1,010
Wimauma, Hillsborough	1,002
Belle Glade, Palm Beach	1,001
Windermere, Orange	982
Sebring, Highlands	977
Indiantown, Martin	970
Cocoa, Brevard	964
Green Cove Springs, Clay	956
Crawfordville, Wakulla	938
Cantonment, Escambia	937
Century, Escambia	934
Lynn Haven, Bay	928
Jacksonville Beach, Duval	924
Biscayne Park, Dade	911 898
Auburndale, Polk	889
Kissimmee, Polk Port Orange, Volusia	869
Key West, Monroe	853
Lake Mary, Seminole	848
Graceville, Jackson	847
Lake Wales, Polk	840
Chipley, Washington	834
Florida City, Dade	827
Everglades National Park, Dade	824
Starke, Bradford	823
Marianna, Jackson	822
Dade City, Pasco	806
Hudson, Pasco	793
Gulf Breeze, Santa Rosa	788
Zephyrhills, Pasco	787
Port Richey, Pasco	778
Venice, Sarasota	770
Panama City Beach, Bay	768
North Fort Myers, Lee	762
Missing, Hillsborough	748
Tavares, Lake	742 731
Inverness, Citrus Merritt Island, Brevard	731
Saint Johns, St. Johns	723
El Portal, Dade	719
Fernandina Beach, Nassau	715
Tarpon Springs, Pinellas	714
Aventura, Dade	713
Mulberry, Polk	699
Labelle, Hendry	692
Navarre, Santa Rosa	689
Sanderson, Baker	681
Loxahatchee, Palm Beach	676
Lake Butler, Union	671
Missing, Duval	671
Seffner, Hillsborough	671
Riviera Beach, Palm Beach	664

Data through Oct 6, 2020 verified as of Oct 7, 2020 at 09:25 AM

Data in this report are provisional and subject to change.

City and county	Cases
Destin, Okaloosa	664
Niceville, Okaloosa	663
Avon Park, Highlands	653
The Villages, Sumter	649
Ponte Vedra Beach, St. Johns	646
Sarasota, Manatee	642
Cooper City, Broward	637
Wauchula, Hardee	637
Fleming Island, Clay	637
Santa Rosa Beach, Walton	619
Maitland, Orange	619
Eustis, Lake	615
Titusville, Brevard	613
Holiday, Pasco	610
Defuniak Springs, Walton	609
Mount Dora, Lake	607
Jasper, Hamilton	605
Winter Springs, Seminole	603
Missing, Collier	600
Palm City, Martin	597
Orange City, Volusia	596
Missing, Orange	594
Dover, Hillsborough	592
Coral, Dade	584
Dunedin, Pinellas	583
Madison, Madison	583
Olympia Heights, Dade	583
Rockledge, Brevard	579
Uleta, Dade	577 569
New Smyrna Beach, Volusia Parrish, Manatee	560
Bonifay, Holmes	553
Key Biscayne, Dade	551
Havana, Gadsden	539
Coleman, Sumter	537
Parkland, Broward	535
Groveland, Lake	532
Dania, Broward	530
Macclenny, Baker	527
Missing, Polk	525
Gibsonton, Hillsborough	521
Missing, Pasco	515
Chattahoochee, Gadsden	513
South Bay, Palm Beach	510
Hobe Sound, Martin	509
Estero, Lee	508
Odessa, Hillsborough	508
Moore Haven, Glades	503
Wewahitchka, Gulf	493
Missing, St. Lucie	491
Missing, St. Johns	489
Lantana, Palm Beach	488
Monticello, Jefferson	485
Cross City, Dixie	481
Pahokee, Palm Beach	472
Lithia, Hillsborough	467
Missing, Santa Rosa	463
Pace, Santa Rosa	455
Palm Springs, Palm Beach	434

Data through Oct 6, 2020 verified as of Oct 7, 2020 at 09:25 AM

Data in this report are provisional and subject to change.

Note that city is not always received as part of the	ic iiiidai iid
City and county	Cases
Wildwood, Sumter	429
Alachua, Alachua	426
Atlantic Beach, Duval	425
Sun City Center, Hillsborough	418
Oldsmar, Pinellas	416
Fellsmere, Indian River	415
Lauderdale Lakes, Broward	415
South Miami, Dade	408
Crescent City, Putnam	407
Debary, Volusia	406
Yulee, Nassau	405
Bristol, Liberty	404
Blountstown, Calhoun	394
Polk City, Polk	394
Summerfield, Marion	392
Carrabelle, Franklin	390
Pinecrest, Dade	388
Lake Placid, Highlands	385
Missing, Brevard	383
Frostproof, Polk	383
Missing, Volusia	377
Crystal River, Citrus	372
Lauderhill, Broward	372
North Palm Beach, Palm Beach	370
Belleview, Marion	363
Centerville, Leon	362
Sebastian, Indian River	360
Bowling Green, Hardee	359
Apollo Beach, Hillsborough	354
Callahan, Nassau	353
Florida State University, Leon	350
Dunnellon, Marion	346
Missing, Marion	344
Missing, Citrus	343
Ponte Vedra, St. Johns	340
Sweetwater, Dade	340
Williston, Levy	334
Homosassa, Citrus	332
Missing, Osceola	330
Newberry, Alachua Fort Meade, Polk	326 325
Lady Lake, Lake	323
Ellenton, Manatee	323
Hilliard, Nassau	320
Jensen Beach, Martin	318
Wilton Manors, Broward	314
Bushnell, Sumter	312
Fisher Island, Dade	311
Trenton, Gilchrist	296
Safety Harbor, Pinellas	295
Old Town, Dixie	287
Chiefland, Levy	279
Missing, Hernando	278
Sneads, Jackson	272
Port Saint Joe, Gulf	271
Lecanto, Citrus	268
Missing, Hendry	265
Raiford, Union	262
Key Largo, Monroe	261

Data through Oct 6, 2020 verified as of Oct 7, 2020 at 09:25 AM

Data in this report are provisional and subject to change.

City and county	Cases
Beverly Hills, Citrus	260
Edgewater, Volusia	260
Malone, Jackson	258
Lake Alfred, Polk	251
Mary Esther, Okaloosa	250
Missing, Seminole	248
Shalimar, Okaloosa	247
Missing, Hardee	247
Freeport, Walton	244
Missing, Okaloosa	238
Keystone Heights, Clay	233
Missing, Highlands	233
Mascotte, Lake	229
Thonotosassa, Hillsborough	225
Southwest Ranches, Broward	222
Glen Saint Mary, Baker	222
Missing, Madison	222
Bronson, Levy	221
Satellite Beach, Brevard	220
Dunnellon, Citrus	219
Palmetto Bay, Dade	217
Missing, Sarasota	215
Missing, Jarasota Missing, Indian River	213
Missing, Lake	213
Jacksonville, St. Johns	213
Minneola, Lake	210
,	208
Cocoa Beach, Brevard Marathon, Monroe	207
Marco Island, Collier	207
·	202
Missing, Nassau Spring Hill, Pasco	202
	198
Midway, Gadsden Missing, Lee	195
Belle Isle, Orange	195
Fort White, Columbia	193
Nokomis, Sarasota	193
	193
Neptune Beach, Duval Oakland, Orange	192
Citra, Marion	191
	191
West Melbourne, Brevard	189
High Springs, Alachua	189
Cottondale, Jackson Missing, Martin	182
Englewood, Charlotte	177
	175
Sorrento, Lake	173
Hernando, Citrus	171
Myakka City, Manatee	
Pierson, Volusia	171 171
Indialantic, Brevard	
Missing, Monroe	170
Miramar Beach, Walton Missing, Pinellas	168 168
C.	
Fruitland Park, Lake	167
Lake Park, Palm Beach	158
Bell, Gilchrist	157
Umatilla, Lake	157
Missing, Clay	156
Silver Springs, Marion	156
Missing, Flagler	155

Data through Oct 6, 2020 verified as of Oct 7, 2020 at 09:25 AM

Data in this report are provisional and subject to change.

City and county	Cases
Zolfo Springs, Hardee	155
Jennings, Hamilton	155
Jay, Santa Rosa	155
Clearwater Beach, Pinellas	154
De Leon Springs, Volusia	153
Missing, Desoto	151
Haverhill, Palm Beach	150
Missing, Wakulla	150
Molino, Escambia	149
South Daytona, Volusia	149
Holly Hill, Volusia	149
Gulfport, Pinellas	146
Bunnell, Flagler	143
Tavernier, Monroe	143
Missing, Jackson	140
Lawtey, Bradford	140
Edgewood, Orange	138
Oxford, Sumter	136
Palm Beach, Palm Beach	136
Gretna, Gadsden	135
Youngstown, Bay	135
Bay Harbor Islands, Dade	135
Englewood, Sarasota	135
Medley, Dade	135
Flagler Beach, Flagler	133
Kenneth City, Pinellas	130
Branford, Suwannee	129
Trinity, Pasco	129
Ocklawaha, Marion	129
Tequesta, Palm Beach	127
Missing, Gadsden	126
Interlachen, Putnam	125
Archer, Alachua	124
Missing, Baker	124
East Palatka, Putnam	122
Greenville, Madison	122
Alva, Lee	121
Weeki Wachee, Hernando	119
Montverde, Lake	118
Missing, Leon	118
Greenwood, Jackson	116
Eagle Lake, Polk	116
Hawthorne, Alachua	116
Missing, Bradford	115
Missing, Bay	114
Missing, Manatas	113
Missing, Manatee	112
Apalachicola, Franklin	112
Cape Canaveral, Brevard	112
Altha, Calhoun	110
Missing, Sumter	110 109
South Pasadena, Pinellas	
Clair-Mel City, Hillsborough	108 108
Floral City, Citrus	108
Missing, Levy Dundee, Polk	108
Baker, Okaloosa	107
Mims, Brevard	105
Melbourne Beach, Brevard	105
Memberne beach, blevalu	103

Data through Oct 6, 2020 verified as of Oct 7, 2020 at 09:25 AM

Data in this report are provisional and subject to change.

City and county	Cases
O Brien, Suwannee	103
Missing, Washington	102
Missing, Okeechobee	102
Satsuma, Putnam	99
White Springs, Hamilton	98
Rotunda West, Charlotte	97
Gotha, Orange	97
Missing, Suwannee	96
Osprey, Sarasota	96
Hastings, St. Johns	95
Lehigh, Lee	95
Southport, Bay	94
Webster, Sumter	94
Melrose, Putnam	93
Hiawassee, Orange	92
Missing, Walton	91
Fort Myers Beach, Lee	91
Azalea Park, Orange	90
Missing, Alachua	88
Chuluota, Seminole Grand Ridge, Jackson	87 87
Zellwood, Orange	87
Grand Island, Lake	85
Geneva, Seminole	85
Missing, Calhoun	84
Indian Harbour Beach, Brevard	84
Missing, Taylor	82
Eastpoint, Franklin	82
Lake Panasoffkee, Sumter	82
Reddick, Marion	81
Vernon, Washington	80
Alford, Jackson	79
Ave Maria, Collier	78
Eglin Air Force Base, Okaloosa	78
Pomona Park, Putnam	77
Mcdavid, Escambia	74
Indian Rocks Beach, Pinellas	72
San Antonio, Pasco	71
Wellborn, Suwannee	71
Missing, Holmes	70
Westville, Holmes	70 70
Elkton, St. Johns Celebration, Osceola	69
Lockhart, Orange	69
Mcalpin, Suwannee	68
Fountain, Bay	67
Avon Park, Polk	66
Anthony, Marion	66
West Miami, Dade	66
Lee, Madison	66
Lakewood Ranch, Manatee	65
Weirsdale, Marion	64
Temple Terrace, Hillsborough	64
Juno Beach, Palm Beach	62
Malabar, Brevard	62
Bryceville, Nassau	62
Surfside, Dade	62
Morriston, Levy	62
Astatula, Lake	62

Data through Oct 6, 2020 verified as of Oct 7, 2020 at 09:25 AM

Data in this report are provisional and subject to change.

,	
City and county	Cases
Ponce De Leon, Holmes	61
Missing, Escambia	61
Missing, Gilchrist	60
Valparaiso, Okaloosa	60
University Of FI, Alachua	60
Poinciana, Polk	57
Greenacres, Palm Beach	57
Mangonia Park, Palm Beach	57
Missing, Franklin	56
Missing, Liberty	56
Cloud Lake, Palm Beach	55
Air Mail Facility, Dade	55
Hosford, Liberty	55
Eatonville, Orange	55
Missing, Dixie	54
Bay Lake, Orange	54
Fort Mccoy, Marion	54
Missing, Union	53
Inlet Beach, Walton	53
Islamorada, Monroe	53
Stock Island, Monroe	53
Sanibel, Lee	53
Missing, Putnam	52
Center Hill, Sumter	52
Missing, Columbia	52
Howey-In-The-Hills, Lake	52
Viera, Brevard	51
Sebastian, Brevard	51
Bokeelia, Lee	51
Micanopy, Alachua	51
Bal Harbour, Dade	50
Citrus Springs, Citrus	50
Seville, Volusia	50
Babson Park, Polk	50
Lake Helen, Volusia	50
Caryville, Washington	49
Laurel Hill, Okaloosa	49
Belleair, Pinellas	48
Fern Park, Seminole	48
Missing, Jefferson	48
Carrollwood, Hillsborough	48
Lake Hamilton, Polk	48
Atlantis, Palm Beach	47
Steinhatchee, Taylor	46
Cutler Bay, Dade	45
Sumterville, Sumter	44
Dinsmore, Duval	44
Christmas, Orange	43
Hallandale Beach, Broward	42
San Mateo, Putnam	42
Greensboro, Gadsden	41
Osteen, Volusia	41
Summerland Key, Monroe	41
Holt, Okaloosa	40
University Of Central Florida, Orange	40
Lady Lake, Sumter	40
Lauderdale By The Sea, Broward	39
Waldo, Alachua	39
The Villages, Lake	38

Data through Oct 6, 2020 verified as of Oct 7, 2020 at 09:25 AM

Data in this report are provisional and subject to change.

Note that city is not always received as part of the	midain
City and county	Cases
Welaka, Putnam	38
Sewalls Point, Martin	37
Brooker, Bradford	37
Big Pine Key, Monroe	37
Matlacha, Lee	36
Princeton, Dade	35
Odessa, Pasco	35
Altoona, Lake	35
Hypoluxo, Palm Beach	34
University Of South Florida, Hillsborough	34
Cinco Bayou, Okaloosa	34
Grant-Valkaria, Brevard	34
Madeira Beach, Pinellas	34
Sopchoppy, Wakulla	34
Missing, Charlotte	34
Hampton, Bradford	33
South Fort Myers, Lee	33
Canal Point, Palm Beach	33
Flemington, Marion	33
Missing, Unknown	33
Yalaha, Lake	32
Barefoot Bay, Brevard	32
Manalapan, Palm Beach	31
Sunny Isles Beach, Dade	31
Astor, Lake	31
Saint James City, Lee	30
Golden Beach, Dade	30
Kendall, Dade	30
Felda, Hendry	30
University Of Central FI, Orange	29
Destin, Walton	29
Campbellton, Jackson	29 29
Missing, Lafayette Bascom, Jackson	28
Bradenton Beach, Manatee	28
Placida, Charlotte	28
Holmes Beach, Manatee	28
Patrick Air Force Base, Brevard	28
Oak Hill, Volusia	28
Clarksville, Calhoun	28
Belleair Beach, Pinellas	28
Palm Beach Shores, Palm Beach	28
Ochopee, Collier	27
Panacea, Wakulla	27
Kindred, Osceola	27
Callaway, Bay	27
F M, Lee	26
Hollister, Putnam	26
Inglis, Levy	26
Longboat Key, Manatee	26
Naranja, Dade	26
Paisley, Lake	26
Palma Ceia, Hillsborough	26
Lamont, Jefferson	26
Missing, Glades	26
South Miami Heights, Dade	25
Florida State, Leon	25
Crystal Beach, Pinellas	25
Baldwin, Duval	24

Data through Oct 6, 2020 verified as of Oct 7, 2020 at 09:25 AM

Data in this report are provisional and subject to change.

	iiiidai iid
City and county	Cases
Florahome, Putnam	24
Fruit Cove, St. Johns	24
Winter Park, Seminole	23
Ponce Inlet, Volusia	23
Alafaya, Orange	23
Jupiter, Martin	23
Florida Dept Of Corrections, Union	22
Village Of Wellington, Palm Beach	22
Georgetown, Putnam	21
Waverly, Polk	21
Singer Island, Palm Beach	21
Miami Springs, Dade	20
Pinetta, Madison	20
Harmony, Osceola	20
Lutz, Pasco	19
Hialeah Gardens, Dade	19
Florida Gulf Coast Univ, Lee	19
Lighthouse Point, Broward	19
Highland Beach, Palm Beach	18
Bonita Beach, Lee	18
Ona, Hardee	18
Walnut Hill, Escambia	18
Fort Denaud, Hendry	17
Buena Ventura Lakes, Osceola	17
Terra Ceia, Manatee	17
Tierra Verde, Pinellas	17
West Panama City Beach, Bay	17
Miami Shores, Dade	17
Saint Pete Beach, Pinellas	17 17
Okahumpka, Lake Tice, Lee	17
Sydney, Hillsborough	16
Bellview, Escambia	16
North Bay Village, Dade	16
Miami, Unknown	16
Santa Fe, Alachua	16
Lorida, Highlands	16
West Park, Broward	16
Tioga, Alachua	16
Balm, Hillsborough	15
Eaton Park, Polk	15
Dania Beach, Broward	15
Palm Shores, Brevard	15
Pensacola Beach, Santa Rosa	15
Bay Pines, Pinellas	14
Mexico Beach, Bay	14
Florida A And M University, Leon	14
North Redington Beach, Pinellas	14
Kinard, Calhoun	14
Nocatee, Desoto	14
Saint Leo, Pasco	14
Ocean Ridge, Palm Beach	13
Village Of Palmetto Bay, Dade	13
Sun City, Hillsborough	13
University Of Miami, Dade	13
Intercession City, Osceola	13
Tangerine, Orange	13
La Crosse, Alachua	12
Bagdad, Santa Rosa	12

Data through Oct 6, 2020 verified as of Oct 7, 2020 at 09:25 AM

Data in this report are provisional and subject to change.

City and county Casses Kathleen, Pollk 12 Tyndall Air Force Base, Bay 12 Palmdale, Glades 12 Labelle, Glades 12 Univ Of FI Student Dorms, Alachua 12 Goulds, Dade 12 Kenansville, Osceola 12 Lulu, Columbia 12 Bayonet Point, Pasco 12 Orange Lake, Marion 12 Treasure Island, Pinellas 12 Homosassa Springs, Citrus 11 Key Colony Beach, Monroe 11 Highland City, Polik 11 South Palm Beach, Palm Beach 11 Paxton, Walton 11 North Venice, Sarasota 11 Reunion, Osceola 10 Unknown, Dade 10 Lake Suzy, Desoto 10 Dowling Park, Suwannee 10 Cedar Key, Levy 10 Enterprise, Volusia 10 Hernando Beach, Hernando 1 Lacochee, Pasco 9 Indian Lake Estates, Polk		_
Tyndall Air Force Base, Bay 12 Palmdale, Glades 12 Labelle, Glades 12 Univ Of Fl Student Dorms, Alachua 12 Goulds, Dade 12 Kenansville, Osceola 12 Lulu, Columbia 12 Bayonet Point, Pasco 12 Orange Lake, Marion 12 Treasure Island, Pinellas 12 Homosassa Springs, Citrus 11 Key Colony Beach, Monroe 11 Highland City, Polik 11 South Palm Beach, Palm Beach 11 Paxton, Walton 11 North Venice, Sarasota 11 Reunion, Osceola 10 Unknown, Dade 10 Lake Suzy, Desoto 10 Dowling Park, Suwannee 10 Cedar Key, Levy 10 Enterprise, Volusia 10 Hernando Beach, Hernando 9 Lacochee, Pasco 19 Indian Lake Estates, Polk 9 Salt Springs, Marion 9 Wabasso, Indian River <th>City and county</th> <th>Cases</th>	City and county	Cases
Palmdale, Glades 12 Labelle, Glades 12 Univ Of Fl Student Dorms, Alachua 12 Goulds, Dade 12 Kenansville, Osceola 12 Lulu, Columbia 12 Bayonet Point, Pasco 12 Orange Lake, Marion 12 Treasure Island, Pinellas 12 Homosassa Springs, Citrus 11 Key Colony Beach, Monroe 11 Highland City, Polk 11 South Palm Beach, Palm Beach 11 Paxton, Walton 11 North Venice, Sarasota 11 Reunion, Osceola 10 Unknown, Dade 10 Lake Suzy, Desoto 10 Dowling Park, Suwannee 10 Cedar Key, Levy 10 Enterprise, Volusia 10 Hernando Beach, Hernando 9 Lacoochee, Pasco 9 Indian Lake Estates, Polk 9 Salt Springs, Marion 9 Wabasso, Indian River 9 Branford, Lafayette		
Labelle, Glades 12 Univ Of Fl Student Dorms, Alachua 12 Goulds, Dade 12 Kenansville, Osceola 12 Lulu, Columbia 12 Bayonet Point, Pasco 12 Orange Lake, Marion 12 Treasure Island, Pinellas 12 Homosassa Springs, Citrus 11 Key Colony Beach, Monroe 11 Highland City, Polk 11 South Palm Beach, Palm Beach 11 Paxton, Walton 11 North Venice, Sarasota 11 Reunion, Osceola 10 Unknown, Dade 10 Lake Suzy, Desoto 10 Dowling Park, Suwannee 10 Cedar Key, Levy 10 Enterprise, Volusia 10 Hernando Beach, Hernando 9 Lacoochee, Pasco 9 Indian Lake Estates, Polk 9 Salt Springs, Marion 9 Wabasso, Indian River 9 Branford, Lafayette 9 Penney Farms, Clay		
Univ Of FI Student Dorms, Alachua 12 Goulds, Dade 12 Kenansville, Osceola 12 Lulu, Columbia 12 Bayonet Point, Pasco 12 Orange Lake, Marion 12 Treasure Island, Pinellas 12 Homosassa Springs, Citrus 11 Key Colony Beach, Monroe 11 Highland City, Polk 11 South Palm Beach, Palm Beach 11 Paxton, Walton 11 North Venice, Sarasota 11 Reunion, Osceola 10 Unknown, Dade 10 Lake Suzy, Desoto 10 Dowling Park, Suwannee 10 Cedar Key, Levy 10 Enterprise, Volusia 10 Hernando Beach, Hernando 9 Lacoochee, Pasco 9 Indian Lake Estates, Polk 9 Salt Springs, Marion 9 Wabasso, Indian River 9 Branford, Lafayette 9 Penney Farms, Clay 9 Bostwick, Putnam		
Goulds, Dade 12 Kenansville, Osceola 12 Lulu, Columbia 12 Bayonet Point, Pasco 12 Orange Lake, Marion 12 Treasure Island, Pinellas 12 Homosassa Springs, Citrus 11 Key Colony Beach, Monroe 11 Highland City, Polk 11 South Palm Beach, Palm Beach 11 Paxton, Walton 11 North Venice, Sarasota 11 Reunion, Osceola 10 Unknown, Dade 10 Lake Suzy, Desoto 10 Dowling Park, Suwannee 10 Cedar Key, Levy 10 Enterprise, Volusia 10 Hernando Beach, Hernando 9 Lacoochee, Pasco 9 Indian Lake Estates, Polk 9 Salt Springs, Marion 9 Wabasso, Indian River 9 Branford, Lafayette 9 Penney Farms, Clay 9 Bostwick, Putnam 9 Missing, Hamilton 9		
Kenansville, Osceola 12 Lulu, Columbia 12 Bayonet Point, Pasco 12 Orange Lake, Marion 12 Treasure Island, Pinellas 12 Homosassa Springs, Citrus 11 Key Colony Beach, Monroe 11 Highland City, Polk 11 South Palm Beach, Palm Beach 11 Paxton, Walton 11 North Venice, Sarasota 11 Reunion, Osceola 10 Unknown, Dade 10 Lake Suzy, Desoto 10 Dowling Park, Suwannee 10 Cedar Key, Levy 10 Enterprise, Volusia 10 Hernando Beach, Hernando 9 Lacochee, Pasco 9 Indian Lake Estates, Polk 9 Salt Springs, Marion 9 Wabasso, Indian River 9 Branford, Lafayette 9 Penney Farms, Clay 9 Bostwick, Putnam 9 Missing, Hamilton 9 Horsehoe Beach, Dixie 9 <td></td> <td></td>		
Lulu, Columbia 12 Bayonet Point, Pasco 12 Orange Lake, Marion 12 Treasure Island, Pinellas 12 Homosassa Springs, Citrus 11 Key Colony Beach, Monroe 11 Highland City, Polk 11 South Palm Beach, Palm Beach 11 Paxton, Walton 11 North Venice, Sarasota 11 Reunion, Osceola 10 Unknown, Dade 10 Lake Suzy, Desoto 10 Dowling Park, Suwannee 10 Cedar Key, Levy 10 Enterprise, Volusia 10 Hernando Beach, Hernando 9 Lacoochee, Pasco 9 Indian Lake Estates, Polk 9 Salt Springs, Marion 9 Wabasso, Indian River 9 Branford, Lafayette 9 Penney Farms, Clay 9 Bostwick, Putnam 9 Missing, Hamilton 9 Horseshoe Beach, Dixie 9 Hurlburt Field, Okaloosa <td< td=""><td></td><td></td></td<>		
Bayonet Point, Pasco 12 Orange Lake, Marion 12 Treasure Island, Pinellas 12 Homosassa Springs, Citrus 11 Key Colony Beach, Monroe 11 Highland City, Polk 11 South Palm Beach, Palm Beach 11 Paxton, Walton 11 North Venice, Sarasota 11 Reunion, Osceola 10 Unknown, Dade 10 Lake Suzy, Desoto 10 Dowling Park, Suwannee 10 Cedar Key, Levy 10 Enterprise, Volusia 10 Hernando Beach, Hernando 9 Lacoochee, Pasco 9 Indian Lake Estates, Polk 9 Salt Springs, Marion 9 Wabasso, Indian River 9 Branford, Lafayette 9 Penney Farms, Clay 9 Bostwick, Putnam 9 Missing, Hamilton 9 Horseshoe Beach, Dixie 9 Hurlburt Field, Okaloosa 9 Micco, Brevard		
Orange Lake, Marion 12 Treasure Island, Pinellas 12 Homosassa Springs, Citrus 11 Key Colony Beach, Monroe 11 Highland City, Polk 11 South Palm Beach, Palm Beach 11 Paxton, Walton 11 North Venice, Sarasota 11 Reunion, Osceola 10 Unknown, Dade 10 Lake Suzy, Desoto 10 Dowling Park, Suwannee 10 Cedar Key, Levy 10 Enterprise, Volusia 10 Hernando Beach, Hernando 9 Lacoochee, Pasco 9 Indian Lake Estates, Polk 9 Salt Springs, Marion 9 Wabasso, Indian River 9 Branford, Lafayette 9 Penney Farms, Clay 9 Bostwick, Putnam 9 Missing, Hamilton 9 Horseshoe Beach, Dixie 9 Hurlburt Field, Okaloosa 9 Micco, Brevard 9 Bradley, Polk 8		
Treasure Island, Pinellas 12 Homosassa Springs, Citrus 11 Key Colony Beach, Monroe 11 Highland City, Polk 11 South Palm Beach, Palm Beach 11 Paxton, Walton 11 North Venice, Sarasota 11 Reunion, Osceola 10 Unknown, Dade 10 Lake Suzy, Desoto 10 Dowling Park, Suwannee 10 Cedar Key, Levy 10 Enterprise, Volusia 10 Hernando Beach, Hernando 9 Lacoochee, Pasco 9 Indian Lake Estates, Polk 9 Salt Springs, Marion 9 Wabasso, Indian River 9 Branford, Lafayette 9 Penney Farms, Clay 9 Bostwick, Putnam 9 Missing, Hamilton 9 Horseshoe Beach, Dixie 9 Hurlburt Field, Okaloosa 9 Micco, Brevard 9 Bradley, Polk 8 Haialeah, Unknown 8		
Homosassa Springs, Citrus 11 Key Colony Beach, Monroe 11 Highland City, Polk 11 South Palm Beach, Palm Beach 11 Paxton, Walton 11 North Venice, Sarasota 11 Reunion, Osceola 10 Unknown, Dade 10 Lake Suzy, Desoto 10 Dowling Park, Suwannee 10 Cedar Key, Levy 10 Enterprise, Volusia 10 Hernando Beach, Hernando 9 Lacoochee, Pasco 9 Indian Lake Estates, Polk 9 Salt Springs, Marion 9 Wabasso, Indian River 9 Branford, Lafayette 9 Penney Farms, Clay 9 Bostwick, Putnam 9 Missing, Hamilton 9 Horseshoe Beach, Dixie 9 Hurlburt Field, Okaloosa 9 Micco, Brevard 9 Bradley, Polk 8 Hialeah, Unknown 8 Sparr, Marion 8	_	
Key Colony Beach, Monroe 11 Highland City, Polk 11 South Palm Beach, Palm Beach 11 Paxton, Walton 11 North Venice, Sarasota 11 Reunion, Osceola 10 Unknown, Dade 10 Lake Suzy, Desoto 10 Dowling Park, Suwannee 10 Cedar Key, Levy 10 Enterprise, Volusia 10 Hernando Beach, Hernando 9 Lacoochee, Pasco 9 Indian Lake Estates, Polk 9 Salt Springs, Marion 9 Wabasso, Indian River 9 Branford, Lafayette 9 Penney Farms, Clay 9 Bostwick, Putnam 9 Missing, Hamilton 9 Horseshoe Beach, Dixie 9 Hurlburt Field, Okaloosa 9 Micco, Brevard 9 Bradley, Polk 8 Hialeah, Unknown 8 Sparr, Marion 8 Lake City, Suwannee 8	·	
Highland City, Polk 11 South Palm Beach, Palm Beach 11 Paxton, Walton 11 North Venice, Sarasota 11 Reunion, Osceola 10 Unknown, Dade 10 Lake Suzy, Desoto 10 Dowling Park, Suwannee 10 Cedar Key, Levy 10 Enterprise, Volusia 10 Hernando Beach, Hernando 9 Lacoochee, Pasco 9 Indian Lake Estates, Polk 9 Salt Springs, Marion 9 Wabasso, Indian River 9 Branford, Lafayette 9 Penney Farms, Clay 9 Bostwick, Putnam 9 Missing, Hamilton 9 Horseshoe Beach, Dixie 9 Horseshoe Beach, Dixie 9 Hurlburt Field, Okaloosa 9 Micco, Brevard 9 Bradley, Polk 8 Hialeah, Unknown 8 Sparr, Marion 8 Lake City, Suwannee 8 <		
South Palm Beach, Palm Beach 11 Paxton, Walton 11 North Venice, Sarasota 11 Reunion, Osceola 10 Unknown, Dade 10 Lake Suzy, Desoto 10 Dowling Park, Suwannee 10 Cedar Key, Levy 10 Enterprise, Volusia 10 Hernando Beach, Hernando 9 Lacoochee, Pasco 9 Indian Lake Estates, Polk 9 Salt Springs, Marion 9 Wabasso, Indian River 9 Branford, Lafayette 9 Penney Farms, Clay 9 Bostwick, Putnam 9 Missing, Hamilton 9 Horseshoe Beach, Dixie 9 Hurlburt Field, Okaloosa 9 Micco, Brevard 9 Bradley, Polk 8 Hialeah, Unknown 8 Sparr, Marion 8 Lake City, Suwannee 8 Ebro, Washington 8 Aloma, Orange 8 Earleton,		
Paxton, Walton 11 North Venice, Sarasota 11 Reunion, Osceola 10 Unknown, Dade 10 Lake Suzy, Desoto 10 Dowling Park, Suwannee 10 Cedar Key, Levy 10 Enterprise, Volusia 10 Hernando Beach, Hernando 9 Lacoochee, Pasco 9 Indian Lake Estates, Polk 9 Salt Springs, Marion 9 Wabasso, Indian River 9 Branford, Lafayette 9 Penney Farms, Clay 9 Bostwick, Putnam 9 Missing, Hamilton 9 Horseshoe Beach, Dixie 9 Hurlburt Field, Okaloosa 9 Micco, Brevard 9 Bradley, Polk 8 Hialeah, Unknown 8 Sparr, Marion 8 Lake City, Suwannee 8 Ebro, Washington 8 Aloma, Orange 8 Earleton, Alachua 8 Poinciana, Osceola <td></td> <td></td>		
North Venice, Sarasota 11 Reunion, Osceola 10 Unknown, Dade 10 Lake Suzy, Desoto 10 Dowling Park, Suwannee 10 Cedar Key, Levy 10 Enterprise, Volusia 10 Hernando Beach, Hernando 9 Lacoochee, Pasco 9 Indian Lake Estates, Polk 9 Salt Springs, Marion 9 Wabasso, Indian River 9 Branford, Lafayette 9 Penney Farms, Clay 9 Bostwick, Putnam 9 Missing, Hamilton 9 Horseshoe Beach, Dixie 9 Hurlburt Field, Okaloosa 9 Micco, Brevard 9 Bradley, Polk 8 Hialeah, Unknown 8 Sparr, Marion 8 Lake City, Suwannee 8 Ebro, Washington 8 Aloma, Orange 8 Earleton, Alachua 8 Poinciana, Osceola 8 Eloise, Polk	·	
Reunion, Osceola 10 Unknown, Dade 10 Lake Suzy, Desoto 10 Dowling Park, Suwannee 10 Cedar Key, Levy 10 Enterprise, Volusia 10 Hernando Beach, Hernando 9 Lacoochee, Pasco 9 Indian Lake Estates, Polk 9 Salt Springs, Marion 9 Wabasso, Indian River 9 Branford, Lafayette 9 Penney Farms, Clay 9 Bostwick, Putnam 9 Missing, Hamilton 9 Horseshoe Beach, Dixie 9 Horseshoe Beach, Dixie 9 Horseshoe Beach, Dixie 9 Hurlburt Field, Okaloosa 9 Micco, Brevard 9 Bradley, Polk 8 Hialeah, Unknown 8 Sparr, Marion 8 Lake City, Suwannee 8 Ebro, Washington 8 Aloma, Orange 8 Earleton, Alachua 8 Poinciana, Osceo	,	
Unknown, Dade 10 Lake Suzy, Desoto 10 Dowling Park, Suwannee 10 Cedar Key, Levy 10 Enterprise, Volusia 10 Hernando Beach, Hernando 9 Lacoochee, Pasco 9 Indian Lake Estates, Polk 9 Salt Springs, Marion 9 Wabasso, Indian River 9 Branford, Lafayette 9 Penney Farms, Clay 9 Bostwick, Putnam 9 Missing, Hamilton 9 Horseshoe Beach, Dixie 9 Hurlburt Field, Okaloosa 9 Micco, Brevard 9 Bradley, Polk 8 Hialeah, Unknown 8 Sparr, Marion 8 Lake City, Suwannee 8 Ebro, Washington 8 Aloma, Orange 8 Earleton, Alachua 8 Poinciana, Osceola 8 Eloise, Polk 8 Venus, Highlands 8 Pasadena, Pinellas		
Lake Suzy, Desoto 10 Dowling Park, Suwannee 10 Cedar Key, Levy 10 Enterprise, Volusia 10 Hernando Beach, Hernando 9 Lacoochee, Pasco 9 Indian Lake Estates, Polk 9 Salt Springs, Marion 9 Wabasso, Indian River 9 Branford, Lafayette 9 Penney Farms, Clay 9 Bostwick, Putnam 9 Missing, Hamilton 9 Horseshoe Beach, Dixie 9 Hurlburt Field, Okaloosa 9 Micco, Brevard 9 Bradley, Polk 8 Hialeah, Unknown 8 Sparr, Marion 8 Lake City, Suwannee 8 Ebro, Washington 8 Aloma, Orange 8 Earleton, Alachua 8 Poinciana, Osceola 8 Eloise, Polk 8 Venus, Highlands 8 Pasadena, Pinellas 8 Perrine, Dade		
Dowling Park, Suwannee 10 Cedar Key, Levy 10 Enterprise, Volusia 10 Hernando Beach, Hernando 9 Lacoochee, Pasco 9 Indian Lake Estates, Polk 9 Salt Springs, Marion 9 Wabasso, Indian River 9 Branford, Lafayette 9 Penney Farms, Clay 9 Bostwick, Putnam 9 Missing, Hamilton 9 Horseshoe Beach, Dixie 9 Hurlburt Field, Okaloosa 9 Micco, Brevard 9 Bradley, Polk 8 Hialeah, Unknown 8 Sparr, Marion 8 Lake City, Suwannee 8 Ebro, Washington 8 Aloma, Orange 8 Earleton, Alachua 8 Poinciana, Osceola 8 Eloise, Polk 8 Venus, Highlands 8 Pasadena, Pinellas 8 Perrine, Dade 8 Mcintosh, Marion <t< td=""><td></td><td></td></t<>		
Cedar Key, Levy10Enterprise, Volusia10Hernando Beach, Hernando9Lacoochee, Pasco9Indian Lake Estates, Polk9Salt Springs, Marion9Wabasso, Indian River9Branford, Lafayette9Penney Farms, Clay9Bostwick, Putnam9Missing, Hamilton9Horseshoe Beach, Dixie9Hurlburt Field, Okaloosa9Micco, Brevard9Bradley, Polk8Hialeah, Unknown8Sparr, Marion8Lake City, Suwannee8Ebro, Washington8Aloma, Orange8Earleton, Alachua8Poinciana, Osceola8Eloise, Polk8Venus, Highlands8Pasadena, Pinellas8Perrine, Dade8Mcintosh, Marion8Heathrow, Seminole8Goodland, Collier7Wahneta, Polk7West Delray Beach, Palm Beach7Perdido Key, Escambia7Tallevast, Manatee7Saint Marks, Wakulla7University Of Tampa, Hillsborough7	•	
Enterprise, Volusia 10 Hernando Beach, Hernando 9 Lacoochee, Pasco 9 Indian Lake Estates, Polk 9 Salt Springs, Marion 9 Wabasso, Indian River 9 Branford, Lafayette 9 Penney Farms, Clay 9 Bostwick, Putnam 9 Missing, Hamilton 9 Horseshoe Beach, Dixie 9 Hurlburt Field, Okaloosa 9 Micco, Brevard 9 Bradley, Polk 8 Hialeah, Unknown 8 Sparr, Marion 8 Lake City, Suwannee 8 Ebro, Washington 8 Aloma, Orange 8 Earleton, Alachua 9 Poinciana, Osceola 8 Eloise, Polk 8 Venus, Highlands 8 Perrine, Dade 8 Mcintosh, Marion 8 Heathrow, Seminole 8 Goodland, Collier 7 Wahneta, Polk 7 West Delray Beach, Palm Beach 7 Perdido Key, Escambia 7 White Springs, Columbia 7 University Of Tampa, Hillsborough 7		
Hernando Beach, Hernando Lacoochee, Pasco Indian Lake Estates, Polk Salt Springs, Marion Wabasso, Indian River Branford, Lafayette Penney Farms, Clay Bostwick, Putnam Missing, Hamilton Horseshoe Beach, Dixie Hurlburt Field, Okaloosa Micco, Brevard Bradley, Polk Hialeah, Unknown Sparr, Marion Lake City, Suwannee Ebro, Washington Aloma, Orange Earleton, Alachua Poinciana, Osceola Eloise, Polk Venus, Highlands Pasadena, Pinellas Perrine, Dade Mcintosh, Marion Heathrow, Seminole Goodland, Collier Wahneta, Polk West Delray Beach, Palm Beach Perdido Key, Escambia 7 White Springs, Columbia 7 Gonzalez, Escambia 7 Tallevast, Manatee 7 Saint Marks, Wakulla 7 University Of Tampa, Hillsborough		
Lacoochee, Pasco 9 Indian Lake Estates, Polk 9 Salt Springs, Marion 9 Wabasso, Indian River 9 Branford, Lafayette 9 Penney Farms, Clay 9 Bostwick, Putnam 9 Missing, Hamilton 9 Horseshoe Beach, Dixie 9 Hurlburt Field, Okaloosa 9 Micco, Brevard 9 Bradley, Polk 8 Hialeah, Unknown 8 Sparr, Marion 8 Lake City, Suwannee 8 Ebro, Washington 8 Aloma, Orange 8 Earleton, Alachua 8 Poinciana, Osceola 8 Eloise, Polk 8 Venus, Highlands 8 Pasadena, Pinellas 8 Perrine, Dade 8 Mcintosh, Marion 8 Heathrow, Seminole 8 Goodland, Collier 7 Wahneta, Polk 7 West Delray Beach, Palm Beach 7 Perdido Key, Escambia 7 White Springs, Columbia 7 Gonzalez, Escambia 7 Tallevast, Manatee 7 Saint Marks, Wakulla 7 University Of Tampa, Hillsborough 7		
Indian Lake Estates, Polk 9 Salt Springs, Marion 9 Wabasso, Indian River 9 Branford, Lafayette 9 Penney Farms, Clay 9 Bostwick, Putnam 9 Missing, Hamilton 9 Horseshoe Beach, Dixie 9 Hurlburt Field, Okaloosa 9 Micco, Brevard 9 Bradley, Polk 8 Hialeah, Unknown 8 Sparr, Marion 8 Lake City, Suwannee 8 Ebro, Washington 8 Aloma, Orange 8 Earleton, Alachua 8 Poinciana, Osceola 8 Eloise, Polk 8 Venus, Highlands 8 Pasadena, Pinellas 8 Perrine, Dade 8 Mcintosh, Marion 8 Heathrow, Seminole 8 Goodland, Collier 7 Wahneta, Polk 7 West Delray Beach, Palm Beach 7 Perdido Key, Escambia <td< td=""><td></td><td></td></td<>		
Salt Springs, Marion Wabasso, Indian River Branford, Lafayette Penney Farms, Clay Bostwick, Putnam Missing, Hamilton Horseshoe Beach, Dixie Hurlburt Field, Okaloosa Micco, Brevard Bradley, Polk Hialeah, Unknown Sparr, Marion Lake City, Suwannee Ebro, Washington Aloma, Orange Earleton, Alachua Poinciana, Osceola Eloise, Polk Venus, Highlands Pasadena, Pinellas Perrine, Dade Mcintosh, Marion Heathrow, Seminole Goodland, Collier Wahneta, Polk West Delray Beach, Palm Beach Perdido Key, Escambia 7 White Springs, Columbia 7 Gonzalez, Escambia 7 Tallevast, Manatee Saint Marks, Wakulla 7 University Of Tampa, Hillsborough 7		
Wabasso, Indian River9Branford, Lafayette9Penney Farms, Clay9Bostwick, Putnam9Missing, Hamilton9Horseshoe Beach, Dixie9Hurlburt Field, Okaloosa9Micco, Brevard9Bradley, Polk8Hialeah, Unknown8Sparr, Marion8Lake City, Suwannee8Ebro, Washington8Aloma, Orange8Earleton, Alachua8Poinciana, Osceola8Eloise, Polk8Venus, Highlands8Pasadena, Pinellas8Perrine, Dade8Mcintosh, Marion8Heathrow, Seminole8Goodland, Collier7Wahneta, Polk7West Delray Beach, Palm Beach7Perdido Key, Escambia7White Springs, Columbia7Gonzalez, Escambia7Tallevast, Manatee7Saint Marks, Wakulla7University Of Tampa, Hillsborough7	·	
Branford, Lafayette 9 Penney Farms, Clay 9 Bostwick, Putnam 9 Missing, Hamilton 9 Horseshoe Beach, Dixie 9 Hurlburt Field, Okaloosa 9 Micco, Brevard 9 Bradley, Polk 8 Hialeah, Unknown 8 Sparr, Marion 8 Lake City, Suwannee 8 Ebro, Washington 8 Aloma, Orange 8 Earleton, Alachua 8 Poinciana, Osceola 8 Eloise, Polk 8 Venus, Highlands 8 Pasadena, Pinellas 8 Perrine, Dade 8 Mcintosh, Marion 8 Heathrow, Seminole 8 Goodland, Collier 7 Wahneta, Polk 7 West Delray Beach, Palm Beach 7 Perdido Key, Escambia 7 Gonzalez, Escambia 7 Tallevast, Manatee 7 Saint Marks, Wakulla 7 University Of Tampa, Hillsborough 7		
Penney Farms, Clay Bostwick, Putnam Missing, Hamilton Horseshoe Beach, Dixie 9 Hurlburt Field, Okaloosa 9 Micco, Brevard 9 Bradley, Polk Hialeah, Unknown Sparr, Marion Lake City, Suwannee Ebro, Washington Aloma, Orange Earleton, Alachua Poinciana, Osceola Eloise, Polk Venus, Highlands Pasadena, Pinellas Perrine, Dade Mcintosh, Marion Heathrow, Seminole Goodland, Collier Wahneta, Polk West Delray Beach, Palm Beach Perdido Key, Escambia Tallevast, Manatee Saint Marks, Wakulla Venus, Washington 7 University Of Tampa, Hillsborough		
Bostwick, Putnam 9 Missing, Hamilton 9 Horseshoe Beach, Dixie 9 Hurlburt Field, Okaloosa 9 Micco, Brevard 9 Bradley, Polk 8 Hialeah, Unknown 8 Sparr, Marion 8 Lake City, Suwannee 8 Ebro, Washington 8 Aloma, Orange 8 Earleton, Alachua 8 Poinciana, Osceola 8 Eloise, Polk 8 Venus, Highlands 8 Pasadena, Pinellas 8 Perrine, Dade 8 Mcintosh, Marion 8 Heathrow, Seminole 8 Goodland, Collier 7 Wahneta, Polk 7 West Delray Beach, Palm Beach 7 Perdido Key, Escambia 7 White Springs, Columbia 7 Gonzalez, Escambia 7 Tallevast, Manatee 7 Saint Marks, Wakulla 7 University Of Tampa, Hillsborough 7	-	
Missing, Hamilton 9 Horseshoe Beach, Dixie 9 Hurlburt Field, Okaloosa 9 Micco, Brevard 9 Bradley, Polk 8 Hialeah, Unknown 8 Sparr, Marion 8 Lake City, Suwannee 8 Ebro, Washington 8 Aloma, Orange 8 Earleton, Alachua 8 Poinciana, Osceola 8 Eloise, Polk 8 Venus, Highlands 8 Pasadena, Pinellas 8 Perrine, Dade 8 Mcintosh, Marion 8 Heathrow, Seminole 8 Goodland, Collier 7 Wahneta, Polk 7 West Delray Beach, Palm Beach 7 Perdido Key, Escambia 7 White Springs, Columbia 7 Gonzalez, Escambia 7 Tallevast, Manatee 7 Saint Marks, Wakulla 7 University Of Tampa, Hillsborough 7	•	
Horseshoe Beach, Dixie Hurlburt Field, Okaloosa Micco, Brevard Bradley, Polk Hialeah, Unknown Sparr, Marion Lake City, Suwannee Ebro, Washington Aloma, Orange Earleton, Alachua Poinciana, Osceola Eloise, Polk Venus, Highlands Pasadena, Pinellas Perrine, Dade Mcintosh, Marion Heathrow, Seminole Goodland, Collier Wahneta, Polk West Delray Beach, Palm Beach Perdido Key, Escambia 7 White Springs, Columbia Gonzalez, Escambia 7 Tallevast, Manatee 7 Saint Marks, Wakulla University Of Tampa, Hillsborough		
Hurlburt Field, Okaloosa Micco, Brevard Bradley, Polk Hialeah, Unknown Sparr, Marion Lake City, Suwannee Ebro, Washington Aloma, Orange Earleton, Alachua Poinciana, Osceola Eloise, Polk Venus, Highlands Pasadena, Pinellas Perrine, Dade Mcintosh, Marion Heathrow, Seminole Goodland, Collier Wahneta, Polk West Delray Beach, Palm Beach Perdido Key, Escambia 7 White Springs, Columbia 7 Tallevast, Manatee 7 Saint Marks, Wakulla 7 University Of Tampa, Hillsborough 7 B B B B B B B B B B B B	G,	
Micco, Brevard Bradley, Polk Bradley, Polk Hialeah, Unknown Sparr, Marion Lake City, Suwannee Ebro, Washington Aloma, Orange Earleton, Alachua Poinciana, Osceola Eloise, Polk Venus, Highlands Pasadena, Pinellas Perrine, Dade Mcintosh, Marion Heathrow, Seminole Goodland, Collier Wahneta, Polk Terdido Key, Escambia Tallevast, Manatee 7 Saint Marks, Wakulla University Of Tampa, Hillsborough 8 8 Bearleton, Alachua 8 8 Berrie, Nachua 8 8 8 Perrine, Dade 8 9 8 8 8 9 8 8 9 8 8 9 8 8 9 8 7 7 8 8 8 9 8 8 9 8 8 9 8 8 9 8 8 9 8 8 9 8 8 9 8 7 8 8 9 8 9		
Bradley, Polk Hialeah, Unknown Sparr, Marion Lake City, Suwannee Ebro, Washington Aloma, Orange Earleton, Alachua Poinciana, Osceola Eloise, Polk Venus, Highlands Pasadena, Pinellas Perrine, Dade Mcintosh, Marion Heathrow, Seminole Goodland, Collier Wahneta, Polk Terdido Key, Escambia Tallevast, Manatee 7 Saint Marks, Wakulla University Of Tampa, Hillsborough 8 8 Baserre 8 8 8 8 8 8 8 8 8 8 8 8 8		
Hialeah, Unknown Sparr, Marion Lake City, Suwannee Ebro, Washington Aloma, Orange Earleton, Alachua Poinciana, Osceola Eloise, Polk Venus, Highlands Pasadena, Pinellas Perrine, Dade Mcintosh, Marion Heathrow, Seminole Goodland, Collier Wahneta, Polk Terdido Key, Escambia Tallevast, Manatee 7 Saint Marks, Wakulla University Of Tampa, Hillsborough 8 8 Ebro, Washington 8 8 8 8 8 Poinciana, Osceola 8 8 8 8 Perrine, Dade 8 8 7 8 8 8 8 9 8 8 7 8 8 8 8 9 8 8 7 8 8 8 8		
Sparr, Marion8Lake City, Suwannee8Ebro, Washington8Aloma, Orange8Earleton, Alachua8Poinciana, Osceola8Eloise, Polk8Venus, Highlands8Pasadena, Pinellas8Perrine, Dade8Mcintosh, Marion8Heathrow, Seminole8Goodland, Collier7Wahneta, Polk7West Delray Beach, Palm Beach7Perdido Key, Escambia7White Springs, Columbia7Gonzalez, Escambia7Tallevast, Manatee7Saint Marks, Wakulla7University Of Tampa, Hillsborough7		
Lake City, Suwannee Ebro, Washington Aloma, Orange Earleton, Alachua Poinciana, Osceola Eloise, Polk Venus, Highlands Pasadena, Pinellas Perrine, Dade Mcintosh, Marion Heathrow, Seminole Goodland, Collier Wahneta, Polk West Delray Beach, Palm Beach Perdido Key, Escambia 7 White Springs, Columbia 7 Gonzalez, Escambia 7 Tallevast, Manatee 7 Saint Marks, Wakulla 7 University Of Tampa, Hillsborough 7		
Ebro, Washington Aloma, Orange Earleton, Alachua Poinciana, Osceola Eloise, Polk Venus, Highlands Pasadena, Pinellas Perrine, Dade Mcintosh, Marion Heathrow, Seminole Goodland, Collier Wahneta, Polk West Delray Beach, Palm Beach Perdido Key, Escambia 7 White Springs, Columbia 7 Tallevast, Manatee 7 Saint Marks, Wakulla 7 University Of Tampa, Hillsborough		
Aloma, Orange 8 Earleton, Alachua 8 Poinciana, Osceola 8 Eloise, Polk 8 Venus, Highlands 8 Pasadena, Pinellas 8 Perrine, Dade 8 Mcintosh, Marion 8 Heathrow, Seminole 8 Goodland, Collier 7 Wahneta, Polk 7 West Delray Beach, Palm Beach 7 Perdido Key, Escambia 7 White Springs, Columbia 7 Gonzalez, Escambia 7 Tallevast, Manatee 7 Saint Marks, Wakulla 7 University Of Tampa, Hillsborough 7		8
Poinciana, Osceola Eloise, Polk Venus, Highlands Pasadena, Pinellas Perrine, Dade Mcintosh, Marion Heathrow, Seminole Goodland, Collier Wahneta, Polk West Delray Beach, Palm Beach Perdido Key, Escambia 7 White Springs, Columbia 7 Gonzalez, Escambia 7 Tallevast, Manatee 7 Saint Marks, Wakulla 7 University Of Tampa, Hillsborough		8
Eloise, Polk Venus, Highlands Pasadena, Pinellas Perrine, Dade Mcintosh, Marion Heathrow, Seminole Goodland, Collier Wahneta, Polk West Delray Beach, Palm Beach Perdido Key, Escambia 7 White Springs, Columbia 7 Tallevast, Manatee 7 Saint Marks, Wakulla 7 University Of Tampa, Hillsborough	Earleton, Alachua	8
Venus, Highlands8Pasadena, Pinellas8Perrine, Dade8Mcintosh, Marion8Heathrow, Seminole8Goodland, Collier7Wahneta, Polk7West Delray Beach, Palm Beach7Perdido Key, Escambia7White Springs, Columbia7Gonzalez, Escambia7Tallevast, Manatee7Saint Marks, Wakulla7University Of Tampa, Hillsborough7	Poinciana, Osceola	8
Pasadena, Pinellas Perrine, Dade Mcintosh, Marion Heathrow, Seminole Goodland, Collier Wahneta, Polk West Delray Beach, Palm Beach Perdido Key, Escambia 7 White Springs, Columbia 7 Gonzalez, Escambia 7 Tallevast, Manatee 7 Saint Marks, Wakulla 7 University Of Tampa, Hillsborough	Eloise, Polk	8
Perrine, Dade 8 Mcintosh, Marion 8 Heathrow, Seminole 8 Goodland, Collier 7 Wahneta, Polk 7 West Delray Beach, Palm Beach 7 Perdido Key, Escambia 7 White Springs, Columbia 7 Gonzalez, Escambia 7 Tallevast, Manatee 7 Saint Marks, Wakulla 7 University Of Tampa, Hillsborough 7	Venus, Highlands	8
Mcintosh, Marion8Heathrow, Seminole8Goodland, Collier7Wahneta, Polk7West Delray Beach, Palm Beach7Perdido Key, Escambia7White Springs, Columbia7Gonzalez, Escambia7Tallevast, Manatee7Saint Marks, Wakulla7University Of Tampa, Hillsborough7	Pasadena, Pinellas	8
Heathrow, Seminole 8 Goodland, Collier 7 Wahneta, Polk 7 West Delray Beach, Palm Beach 7 Perdido Key, Escambia 7 White Springs, Columbia 7 Gonzalez, Escambia 7 Tallevast, Manatee 7 Saint Marks, Wakulla 7 University Of Tampa, Hillsborough 7	Perrine, Dade	8
Goodland, Collier7Wahneta, Polk7West Delray Beach, Palm Beach7Perdido Key, Escambia7White Springs, Columbia7Gonzalez, Escambia7Tallevast, Manatee7Saint Marks, Wakulla7University Of Tampa, Hillsborough7	Mcintosh, Marion	8
Wahneta, Polk 7 West Delray Beach, Palm Beach 7 Perdido Key, Escambia 7 White Springs, Columbia 7 Gonzalez, Escambia 7 Tallevast, Manatee 7 Saint Marks, Wakulla 7 University Of Tampa, Hillsborough 7	Heathrow, Seminole	8
West Delray Beach, Palm Beach 7 Perdido Key, Escambia 7 White Springs, Columbia 7 Gonzalez, Escambia 7 Tallevast, Manatee 7 Saint Marks, Wakulla 7 University Of Tampa, Hillsborough 7	Goodland, Collier	7
Perdido Key, Escambia 7 White Springs, Columbia 7 Gonzalez, Escambia 7 Tallevast, Manatee 7 Saint Marks, Wakulla 7 University Of Tampa, Hillsborough 7	Wahneta, Polk	7
White Springs, Columbia 7 Gonzalez, Escambia 7 Tallevast, Manatee 7 Saint Marks, Wakulla 7 University Of Tampa, Hillsborough 7	West Delray Beach, Palm Beach	7
Gonzalez, Escambia 7 Tallevast, Manatee 7 Saint Marks, Wakulla 7 University Of Tampa, Hillsborough 7	Perdido Key, Escambia	7
Tallevast, Manatee7Saint Marks, Wakulla7University Of Tampa, Hillsborough7	White Springs, Columbia	7
Saint Marks, Wakulla 7 University Of Tampa, Hillsborough 7	Gonzalez, Escambia	7
University Of Tampa, Hillsborough 7	Tallevast, Manatee	7
	Saint Marks, Wakulla	7
Loughman, Polk 7		7
	Loughman, Polk	7

Data through Oct 6, 2020 verified as of Oct 7, 2020 at 09:25 AM

Data in this report are provisional and subject to change.

Note that dity is not always received as part of the	c iiiidai iid
City and county	Cases
Palma Sola, Manatee	7
Plymouth, Orange	7
Candler, Marion	7
Jacksonville, Unknown	7
Lake Como, Putnam	7
Little Torch Key, Monroe	6
Hawthorne, Putnam	6
Hallandle Beach, Broward	6
Kissimmee, Orange	6
Murdock, Charlotte	6
Woodville, Leon	6
Long Boat Key, Manatee	6
Champions Gate, Polk	6
Bonifay, Washington	6
Homeland, Polk	6
Anna Maria, Manatee	6
Trilby, Pasco	6
Steinhatchee, Dixie	6
Psl, Unknown	6
Rubonia, Manatee	6
Gulf Breeze, Escambia	6
Gulf Hammock, Levy	6
New Smyrna, Volusia	6
Nichols, Polk	6
Evinston, Alachua Florida International University, Dade	6
Mayport Naval Station, Duval	5
Nobleton, Hernando	5
Northdale, Hillsborough	5
Port Saint John, Brevard	5
Miromar Lakes, Lee	5
Florida State Univ Admin, Leon	5
Maxville, Duval	5
Stetson University, Volusia	5
Pensacola, Unknown	5
Rosemary Beach, Walton	5
Ponce De Leon, Walton	5
Maitland, Seminole	5
Forest City, Orange	5
Green Acres, Palm Beach	5
Yankeetown, Levy	5
Wausau, Washington	5
Saint George Island, Franklin	5
Mango, Hillsborough	5
Parker, Bay	5
Cortez, Manatee	5
Boca Grande, Lee	5
Lake Monroe, Seminole	5
Lowell, Marion	5
Apopka, Seminole	5
Ferndale, Lake	5
Siesta Key, Sarasota	5
Ridge Manor, Pasco	5
Quail Heights, Dade	4
Saint Lucie West, St. Lucie	4
Ponte Vedra, Duval	4
The Villages, Marion	4
University Park, Manatee Belleair Bluffs, Pinellas	4
Denoun Dians, Finenas	4

Data through Oct 6, 2020 verified as of Oct 7, 2020 at 09:25 AM

Data in this report are provisional and subject to change.

City and county	Cases
	Cases
Laud-By-The-Sea, Broward	4
Jensen Beach, St. Lucie	4
Valkaria, Brevard	4
Buckingham, Lee	4
Florida International Univ, Dade	4
Pembroke Park, Broward	4
Pine Hills, Orange	4
Shady Grove, Taylor	4
Mayport, Duval	4
Unknown, Orange	
Westlake, Palm Beach	4
Davenport, Osceola Alturas, Polk	
·	4
Long Key, Monroe Redington Shores, Pinellas	4
Bayshore Gardens, Manatee	4
Cudjoe Key, Monroe	4
Fort Charlotte, Charlotte	4
Ybor City, Hillsborough	4
Ft Pierce, St. Lucie	4
Shady Hills, Pasco	4
Oneco, Manatee	4
Fanning Springs, Gilchrist	4
City Of Sunrise, Broward	4
Babcock Ranch, Lee	4
Holder, Citrus	4
Hollywood, Unknown	4
International Service Center, Dade	4
Gulf Stream, Palm Beach	4
Graham, Bradford	4
Westchase, Hillsborough	4
Wakulla Springs, Wakulla	4
Leisure City, Dade	4
Citrus Hills, Citrus	4
Durant, Hillsborough	4
El Jobean, Charlotte	3
Basinger, Okeechobee	3
Lauderhill, Unknown	3
Roseland, Indian River	3
Point Washington, Walton	3
West Palm Beach, Unknown	3
Virginia Gardens, Dade	3
Vernon, Bay	3
Indian River Shores, Indian River	3
Mayport Naval Housing, Duval	3
Braden River, Manatee	3
Elfers, Pasco	3
Fpo, Duval	3
Cypress Gardens, Polk	3
Salem, Taylor	3
Mount Plymouth, Lake	3
San Carlos Park, Lee	3
Morriston, Marion	3
Miami Gardens, Unknown	3
Longboat Key, Sarasota	3
Lakeshore, Polk	3
Cypress, Jackson	3
Clarcona, Orange	3
Sugarloaf, Monroe	3

Data through Oct 6, 2020 verified as of Oct 7, 2020 at 09:25 AM

Data in this report are provisional and subject to change.

Note that city is not always received as part of the	iniciai ne
City and county	Cases
Pine Castle, Orange	3
Ozona, Pinellas	3
Orchid, Indian River	3
Everglades City, Collier	3
Eglin, Okaloosa	3
Grove City, Charlotte	3
Cottondale, Washington	3
Crystal Springs, Pasco	3
Daytona Beach Shores, Volusia	3
Deer Island, Lake	3
Duette, Manatee	3
East Lake, Marion	3
Redington Beach, Pinellas	3
Port Salerno, Martin	3
Lealman, Pinellas	3
Margate, Unknown	3
Chokoloskee, Collier	3
Fort Ogden, Desoto	3
Telogia, Liberty	3
Orlando, Brevard	3
Florence Villa, Polk	3
Graceville, Holmes	3
Jacksonville, Clay	3
West Bradenton, Manatee	3
Indian Shores, Pinellas	3
Hallandale Beach, Unknown	3
Loxahatchee Groves, Palm Beach	3
Lynbrook, Broward	3
Brooksville, Pasco Captiva, Lee	3
Fort Lauderdale, Unknown	3
Trenton, Levy	3
Putnam Hall, Putnam	3
Orlando, Unknown	3
Ramrod Key, Monroe	2
River Ranch, Polk	2
Port Charlotte, Unknown	2
Seven Springs, Pasco	2
Niceville, Walton	2
None, Dade	2
Palm City, St. Lucie	2
Fairfield, Marion	2
Archer, Levy	2
Upper Key Largo, Monroe	2
Hollywood, Dade	2
Inlet Beach, Bay	2
Grandin, Putnam	2
Clermont, Polk	2
Doctors Inlet, Clay	2
Ludlam, Dade	2
Laurel, Sarasota	2
Oklawaha, Marion	2
Tarpon Springs, Pasco	2
Tampa, Pinellas	2
Watersound, Walton	2
Sunny Hills, Washington	2
Switzerland, St. Johns	2
White City, Gulf	2
Scottsmoor, Brevard	2

Data through Oct 6, 2020 verified as of Oct 7, 2020 at 09:25 AM

Data in this report are provisional and subject to change.

Note that city is not always received as part of the	initial fic
City and county	Cases
Brewton, Escambia	2
Caryville, Holmes	2
Cassadaga, Volusia	2
Lake Harbor, Palm Beach	2
Lanark Village, Franklin	2
Madison, Unknown	2
Destin, Unknown	2
Alligator Point, Wakulla	2
Bonita Springs, Collier	2
Gibsonia, Polk	2
Florida Power & Light Co, Dade	2
Town N Country, Hillsborough	2
Wewahitchka, Calhoun	2
Nalcrest, Polk	2
Unknown, Seminole	2
Deerfield Beach, Unknown	2
Glenwood, Volusia	2
High Springs, Gilchrist	2
Miccosukee, Leon	2
Milligan, Okaloosa	2
Lamont, Taylor	2
Mesa, Unknown	2
Jacksonville Naval Hospital, Duval	2
Ormond Beach, Flagler	2
Sorrento, Orange	2
Pompano Beach, Unknown	2
Bayou George, Bay	2
Clewiston, Palm Beach	2
Champions Gate, Osceola	2
Yeehaw, Okeechobee	2
Orange Springs, Marion Oakland Park, Unknown	2
Samoset, Manatee	2
Sarasota, Unknown	2
Union Park, Orange	2
Sunrise, Unknown	2
Hillsboro Beach, Broward	2
Sugarloaf Key, Monroe	2
Sand Lake, Orange	2
Mount Dora, Orange	2
Miramar, Unknown	2
Laurel Hill, Walton	2
Miami, Martin	2
Haines City, Orange	2
Jonesville, Alachua	2
Lake Butler, Bradford	2
Bella Collina, Lake	2
Dade City, Hernando	2
East Rockland Key, Monroe	1
Celebration, Orange	1
Fort Lauderdale, Dade	1
Altamonte Springs, Orange	1
Apo, Collier	1
Arcadia, Unknown	1
Astor, Volusia	1
At Large, Broward	1
Austin, Dade	1
Big Torch Key, Monroe	1
Bonifay, Unknown	1

Data through Oct 6, 2020 verified as of Oct 7, 2020 at 09:25 AM

Data in this report are provisional and subject to change.

City and county	Cases
Lake Worth, Unknown	1
Julington Creek, St. Johns	1
Jupiter Island, Martin	1
Jena, Taylor	1
Milford, Bay	1
Marathon Shores, Monroe	1
Litchfield Park, Unknown	1
Los Angeles, Orange	1
Na, Dade	1
Okeechobee, Highlands	1
Orange Park, Duval	1
Orlando, Osceola	1
Palatka, Marion	1
Port St Luice, Unknown	1
Port St. Lucie	1
Pensacola Naval Hospital, Escambia	1
Tavares, Unknown	1
Temple, Palm Beach	1
Seacrest, Bay	1
Stiamk, Dade	1
Unknown, Duval	1
Venice, Dade	1
Weston, Unknown West Hollywood, Broward	1
Webster, Hernando	1
Winnetka, Dade	1
Greenville, Taylor	1
Kilgore, Dade	1
Indian Rock Beach, Pinellas	1
Island Grove, Alachua	1
Jupiter Inlet, Palm Beach	1
Dade City, Unknown	1
Crestview, Walton	1
Fernandina, Nassau	1
Bogota, Unknown	1
Suwannee, Dixie	1
Sydney, Seminole	1
Syracuse, Unknown	1
Twentynine Palms, Broward	1
Seguin, Unknown	1
St Cloud, Orange	1
Seacrest, Walton	1
San Fernando, Unknown	1
San Marcos, Unknown	1
Plantation, Leon	1
Pooler, Broward	1
Panomo City, Bay	1
Pensacola, Dade	1
North Porte, Unknown Notrealville, Polk	1
Okeechobi, Unknown	1
Mount, Lake	1
North Port, Manatee	1
North Lauderdale, Unknown	1
Miami, Broward	1
Miamksaohes, Dade	1
Metter, Manatee	1
Mexico Beach, Gulf	1
Miami Dade, Unknown	1

Data through Oct 6, 2020 verified as of Oct 7, 2020 at 09:25 AM

Data in this report are provisional and subject to change.

au .	
City and county	Cases
Vernon, Walton	1
Unknown, Manatee	1
Xifamk, Dade	1
Windermere, Unknown	1
Wtixrat, Dade	1
Unk, Alachua	1
Watersound, Bay	1
Vero Beach, Unknown	1
Cincinnati, Dade	1
Cape Haze, Charlotte	1
Branford, Gilchrist	1
Davie, Unknown	1
Alva, Escambia	1
Babcock Ranch, Charlotte	1
Baker, Santa Rosa	1
Duck Key, Monroe	1
Hosford, Calhoun	1
Indian Creek Village, Dade	1
Hialeahgardens, Dade	1
Interlachen, Duval	1
Jacksonville Naval Air Station, Duval	1
Kingsley Lake, Bradford	1
Kissimmee, Unknown	1
Perth Amboy, Hillsborough	1
Panama City, Unknown	1
Punta Gorda, Unknown	1
Saint Lucie Village, St. Lucie	1
Sharpes, Brevard	1
Sunrtise, Dade Uknown, Unknown	1
Oldsrav, Manatee	1
North Fort Myers, Charlotte	1
North Laud, Unknown	1
Monroe, Hillsborough	1
Miramar, Dade	1
Jacksonville, Nassau	1
Lucedale, St. Lucie	1
Lakeland, Unknown	1
Istachatta, Hernando	1
Kenilworth, Leon	1
Homeless, Hillsborough	1
Homeless, Pinellas	1
Hutchinson Island, St. Lucie	1
Mckinney, Broward	1
Miamc, Dade	1
Layton, Monroe	1
Los Angeles, Dade	1
Hoclywsod, Dade	1
Hallandale, Unknown	1
Garden City, Alachua	1
Franklin, Unknown	1
Downingtown, Hillsborough	1
Coconut Ck, Unknown	1
Carl Fisher, Dade	1
Brooklyn, Lee	1
Apollo Beach, Manatee	1
Alpharetta, Broward	1
Unknown, Volusia	1
Venetian Islands, Dade	1

Data through Oct 6, 2020 verified as of Oct 7, 2020 at 09:25 AM

Data in this report are provisional and subject to change.

, ,	
City and county	Cases
Venice, Manatee	1
Westville, Walton	1
Tamarac, Dade	1
Town Of Nocatee, St. Johns	1
Unkn, Duval	1
Northport, Sarasota	1
Orlo Vista, Orange	1
Other, Dade	1
Pass-A-Grille Beach, Pinellas	1
Pensacola Beach, Escambia	1
Red Bay, Holmes	1
Rocky Point, Hillsborough	1
Saint Johns, Duval	1
Wilbur By The Sea, Volusia	1
Winterpark, Unknown	1
Westerville, Hillsborough	1
Unknown Out Of Area, Duval	1
FI State Lot, Leon	1
Fort Walton Beac, Alachua	1
Fortlauderdale, Unknown	1
Ft Pierce, Unknown	1
Garland, Orange	1
Ebro, Bay	1
Eustic, Unknown	1
Everett, Dade	1
Greenacres, Unknown	1
Hallandate Ben, Unknown	1
Homeless, Dade	1
Hickory, Lee	1
Hialeah, Broward	1
Bryn Mawr, Palm Beach	1
Alys Beach, Bay	1
Amelia City, Nassau	1
Apopka, Unknown	1
Bellmore, Orange	1
Chattanooga, Dade	1
Melrose, Bradford	1
Miamt, Dade	1
Mid Florida, Seminole	1
Jacksonville, Dade	1
Innovation, Pasco	1
Lauderdale Hill, Unknown	1
Live Oak, Columbia	1
Pt St Lucie, St. Lucie	1
San Diego, Unknown	1
Palm City, Unknown	1
Ocala, Unknown	1
Ocean Breeze, Martin	1
N/A, Duval	1
Los Angeles, Polk	1
Miami Granders, Dade	1
Green, Clay	1
Fwb, Unknown	1
Gastonia, Polk	1
Goldenrod, Seminole	1
Grand Island, Unknown	1
Hisland, Dada	1
Hilliard, Dade	1
Holt, Unknown	1

Data through Oct 6, 2020 verified as of Oct 7, 2020 at 09:25 AM

Data in this report are provisional and subject to change.

	iniciai ne
City and county	Cases
Bartow, Unknown	1
Boca Rotan, Unknown	1
Crestview, Dade	1
Dania, Unknown	1
Darien, Pasco	1
Deltona, Volusia	1
Duke Field Air Force Station, Okaloosa	1
Dunnellon, Levy	1
Sea Ranch Lakes, Broward	1
Saint Petersburg, Dade	1
San Pedro Sula, Dade	1
Rosemary Beach, Bay	1
Port Charlotte FI, Unknown	1
Putnam, Volusia	1
Wimauma, Manatee	1
Sumatra, Liberty	1
Wayne, Dade	1
Palm Coast, Orange	1
Opa Locka, Unknown	1
Orange, Orange	1
Orl, Orange	1
Worthington Springs, Union	1
Weston, Dade	1
Wesley Chapel, Alachua	1
Tewksbury, Orange	1
Tampa Palms, Hillsborough	1
South Daytona Beach, Volusia	1
San Antonio, Unknown	1
Olustee, Baker	1
Opalocka, Dade	1
Pine Ridge, Citrus	1
Pineland, Lee	1
Riverview, Unknown	1
Lecanto, Marion	1
Miamf, Dade	1
Okeechobee, St. Lucie	1
Palmetto, Duval	1
Dade City, Hillsborough	1
Dallas, Lee	1
Deland, Lake	1
Estero, Collier	1
Hispanic, St. Lucie	1
Fort Pierce, Martin	1
Kissimmee, Brevard	1
Boca Raton, Unknown	1
Aollywoss, Dade	1
Beverly Beach, Flagler	1
Clermont, Orange	1
Carol Stream, Orange	1
99, Unknown	1
West Villages, Sarasota	1
Coconut Creek, Unknown	1
Fort Myers, Unknown	1
Fort Pierce, Unknown	1
Los Angeles Ca, Unknown	1
Lake Geneva, Clay	1
Harrison, Pinellas	1
Hailandale, Unknown	1
Homeless, Polk	1

Data through Oct 6, 2020 verified as of Oct 7, 2020 at 09:25 AM

Data in this report are provisional and subject to change.

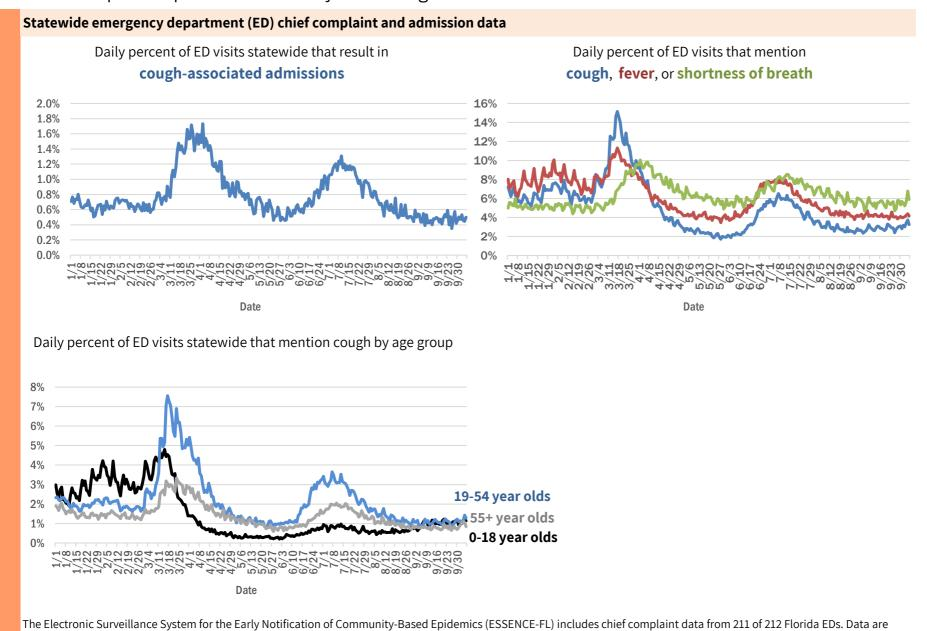
City and county	Cases
Immokalee, Lee	1
Peoria, Unknown	1
Orlando, Lake	1
Newark, Broward	1
Middlesburg, Duval	1
Miami, Palm Beach	1
Mount Pleasant, Gadsden	1
South Miami, Unknown	1
Spring Hill , Hernando	1
Unkown, Seminole	1
Washington, Unknown	1
Wekiva Springs, Seminole	1
Port Everglades, Broward	1
Port Saint Lucie, Martin	1
Saint Augusaintine Beach, St. Johns	1
Saint Augustine Beach, St. Johns	1
Total	713,902

COVID-19: additional surveillance information

Data through Oct 6, 2020 verified as of Oct 7, 2020 at 09:25 AM

Data in this report are provisional and subject to change.

transmitted electronically to ESSENCE-FL daily or hourly.



COVID-19: All Florida residents with test results reported

Data through Oct 6, 2020 verified as of Oct 7, 2020 at 09:25 AM

Data in this report are provisional and subject to change.

The table below includes persons with laboratory results that the Department of Health has received electronically or by mail/fax for Florida residents.

electronically or	by mail/fax for	r Florida residents	S.			
County	Awaiting testing	Inconclusive	Negative	Positive	Perc ent posit ive	Total tested
Dade	569	1,983	767,284	172,112	18%	941,379
Broward	114	879	504,675	77,699	13%	583,253
Palm Beach	227	623	330,843	46,970	12%	378,436
Hillsborough	471	526	286,598	43,084	13%	330,208
Orange	432	313	320,532	40,958	11%	361,803
Duval	238	274	254,909	31,027	11%	286,210
Pinellas	16	140	205,856	22,541	10%	228,537
Lee	31	118	128,125	20,618	14%	148,861
Polk	84	112	120,620	20,601	15%	141,333
Collier	49	103	68,604	12,883	16%	81,590
Osceola	223	138	74,960	12,815	15%	87,913
Manatee	15	76	97,743	11,752	11%	109,571
Escambia	6	58	80,411	11,391	12%	91,860
Volusia	104	120	87,236	11,162	11%	98,518
Leon	20	145	80,619	10,649	12%	91,413
Marion	19	112	66,164	10,005	13%	76,281
Brevard	11	64	100,467	9,532	9%	110,063
Pasco	149	57	85,820	9,503	10%	95,380
Seminole	173	70	77,936	9,273	11%	87,279
Alachua	38	30	93,634	8,564	8%	102,228
Sarasota	23	60	89,147	8,391	9%	97,598
St. Lucie	238	54	55,831	8,240	13%	64,125
Lake	188	105	80,294	7,719	9%	88,118
Bay	18	70	29,349	6,101	17%	35,520
St. Johns	16	42	54,149	5,480	9%	59,671
Santa Rosa	38	37	32,318	5,426	14%	37,781
Clay	27	28	45,013	5,334	11%	50,375
Okaloosa	50	56	33,915	5,189	13%	39,160
Martin	49	47	33,348	4,979	13%	38,374
Columbia	6	56	14,005	3,921	22%	17,982
Indian River	49	23	34,157	3,335	9%	37,515
Hernando	4	18	25,494	3,258	11%	28,770
Charlotte	7	40	31,681	3,167	9%	34,888
Gadsden	4	43	14,213	2,912	17%	17,168
Citrus	45	10	24,215	2,874	11%	27,099
Jackson	30	12	14,173	2,870	17%	17,055
Suwannee	2	47	8,686	2,777	24%	11,510
Sumter	29	30	22,981	2,485	10%	25,496
Highlands	13	11	19,605	2,273	10%	21,889
Putnam	19	11	15,828	2,163	12%	18,002
Hendry	1	17	8,374	2,092	20%	10,483
Nassau	47	18	19,777	2,060	9%	21,855
Monroe	46	12	16,447	1,857	10%	18,316
Walton	3	36	11,784	1,847	14%	13,667
Flagler	10	18	19,313	1,798	9%	21,129
Okeechobee	4	13	9,809	1,610	14%	11,432

COVID-19: All Florida residents with test results reported

Data through Oct 6, 2020 verified as of Oct 7, 2020 at 09:25 AM

Data in this report are provisional and subject to change.

The table below includes persons with laboratory results that the Department of Health has received electronically or by mail/fax for Florida residents.

County	Awaiting testing	Inconclusive	Negative	Positive	Perc ent posit ive	Total tested
Desoto	6	6	9,766	1,587	14%	11,359
Baker	37	27	6,723	1,555	19%	8,305
Hardee	5	9	6,710	1,416	17%	8,135
Taylor	6	28	5,371	1,361	20%	6,760
Lafayette	4	13	1,486	1,243	45%	2,742
Wakulla	3	43	9,308	1,162	11%	10,513
Bradford	4	20	5,914	1,156	16%	7,090
Washington	12	21	5,919	1,089	15%	7,029
Levy		8	7,799	1,057	12%	8,864
Madison	1	11	5,165	1,013	16%	6,189
Union		17	8,763	1,009	10%	9,789
Gulf	6	6	4,933	880	15%	5,819
Hamilton	1	2	4,732	867	15%	5,601
Dixie		12	4,557	838	15%	5,407
Holmes	2	10	4,621	760	14%	5,391
Franklin	7	11	4,445	647	13%	5,103
Calhoun	1	10	4,403	633	13%	5,046
Jefferson		15	3,379	559	14%	3,953
Glades		1	970	553	36%	1,524
Gilchrist	1	9	4,253	520	11%	4,782
Liberty			3,086	519	14%	3,605
Unknown	1	37	15,099	181	1%	15,317
Total	4,052	7,171	4,724,344	713,902	13%	5,445,417

Data through Oct 6, 2020 verified as of Oct 7, 2020 at 09:25 AM

Data in this report are provisional and subject to change.

QIEST DIAGNOSTICS - TAMPA 7,276 848,101 120,495 12% 976,422 DIG REFERENCE LABORATORIES, INC 7,277 587,890 130,595 16% 705,412 CURATIVE LABS 6,860 389,292 39,186 94 428,344 GENETWORK 661 390,697 32,577 8% 424,125 ELABRETWORK 1,056 126,452 10,405 8% 137,913 NORTHINEST LABORATORY 239 118,441 1,627 15% 116,067 MAD GENOMICS 391 93,545 1,586 124 1,688 AVENT HEALTH LAB 112 101,367 1,417 12% 116,688 MOYO CHINCLASO, INC 233 82,743 1,818 4,94 94,622 KORYALASE, INC 333 82,743 8,18 4,94 94,622 KORYALASE, INC 333 82,74 8,18 4,94 97,64 BOLLADORATORIES 533 82,7 8,8 4,94 97,6 KORY	Reporting lab	Inconclusive	Negative	Positive	Percent positive	Total
BIO REFERNCE LABORATORIES, INC	LABORATORY CORPORATION OF AMERICA	1,625	962,061	122,786	11%	1,086,472
CHARTINE LABS	QUEST DIAGNOSTICS - TAMPA	7,478	848,510	120,454	12%	976,442
CENETWORX 661 30.987 22.877 8% 424,125 REALTOX LABS LLC 3.469 275.977 46.52 14% 325,978 REALTOX LABS LLC 1.066 126.462 120.40 8% 317,913 NORTHWEST LABORATORY 239 118.441 6.327 5% 125,007 MANO GENOMICS 5,381 101.367 14.179 12% 115,668 MEDICAL DIAGNOSTRICS 199 33.884 13.599 12% 115,668 MEDICAL DIAGNOSTRICS 191 33.884 13.599 12% 108,282 MAYO CLINIC LABORATORIES 23 32.743 8.122 9% 91,158 ROCA LABORATORIES LIC 38 37.243 8.122 9% 91,158 BOXORAL LABORATORIES LIC 38 72,532 6.65 6% 79,185 MEMORIAL REGIONAL HOSPITAL SULTH 22 46,552 14% 78,758 BENL-LACKSONOWILE 17 67,071 1,107 14% 79,185 MEMO	BIO REFERENCE LABORATORIES, INC	7,127	587,890	110,395	16%	705,412
REALTOK LABS LLC LABNETWORK 1,086	CURATIVE LABS	5,866	383,292	39,186	9%	428,344
ELABNETWORK 1,086 126,482 10.405 8% 137,913 NORTHINESS LABORATORY 239 118,441 6,327 5% 125,007 10 121,007 126,007 10 121,007 10 126,007 10 126,008 10 126,008 10 116,008 10 12,009 10 12,009 10 12,009 12,009 10 12,009 10 12,009 10 12,009 10 12,009 10 12,009 10 12,009 10 12,009 10 12,009 10 12,009 10 10 12,009 10 10 10 12,009 10	GENETWORX	661	390,587	32,877	8%	424,125
NORTHWEST LABORATORY 239 11.8.41 6.327 5% 125,007 MAKO GENOMICS 5,91 95.643 15.861 11.41 11.45 11.56,658 MEDICAL DIAGNOSTIC LABORATORIES 919 93.84 13.09 12% 108,282 KORVALASS, INC 120 85.888 4.498 24% 94,626 MOYO CLINIC LABORATORIES 233 82,743 8.182 4% 91,158 RCA LABORATORY SERVICES, LIC 83,743 3,18 4% 87,451 BIOCOLLECTIONS WORLDWIDE LINC 503 71,610 10,341 13% 82,454 BEMORAL REGIONAL HOSPITAL SOUTH 22 66,655 14,081 78,756 79,185 BEMIL JACKSONVILLE 30 65,710 11,072 14% 78,760 GUEST DIAGNOSTICS INCHOLS INSTITUTE, INC 30 65,710 13,073 14% 79,185 BEMIL JACKSONVILLE 43 95,91 65,922 42,710 14% 76,560 CHIL JACKSON JONE 33 52,71	REALTOX LABS LLC	3,469	275,977	46,532	14%	325,978
MAKO GENOMICS	ELABNETWORK	1,056	126,452	10,405	8%	137,913
ADVENT HEALTH LAB MEDICAL DIAGNOSTIC LABORATORIES 919 93.884 13.098 12% 10.8, 288 MEDICAL DIAGNOSTIC LABORATORIES 919 93.884 13.098 12% 10.8, 289 MACO CLINIC LABORATORIES 233 82.743 8.182 9% 91.158 MCA LABORATORY SERVICES, LIC 38.743 3.118 4% 87.461 BIOCOLLECTIONS WORD LOWIDE, INC 503 71.610 10.341 13% 82.464 BAYCARE LABORATORIES LIC 388 72.532 6.265 6% 79.185 MEMORIAL REGIONAL HOSPITAL SOUTH 22 64.695 14.081 13% 78.7858 BIPHLI-JACKSON/LIC 17 67.071 11.072 14% 78.160 QUEST DIAGNOSTICS NICHOLIS INSTITUTE, INC. 350 65.710 8.390 11% 74.420 SACRED HEART HOSPITAL LABORATORY 27 67.073 11.072 14% 74.420 SACRED HEART HOSPITAL LABORATORY 27 67.073 12% 69.552 TAMPA GENERAL HOSPITAL LABORATORY 28 67.073 12% 67.552 TAMPA GENERAL HOSPITAL LABORATORY 28 49.579 67.073 12% 67.652 TAMPA GENERAL HOSPITAL LABORATORY 49.579 67.073 12% 56.833 ORLANDO REG MED CENTER CLINICAL LAB 49.579 67.073 12% 56.833 ORLANDO REG MED CENTER CLINICAL LAB 49.579 67.073 12% 57.083 HELLA KARDANTORIES 49.579 67.073 12% 57.083 BIPHLAHMAN 49.670 49.279 49.579 67.073 12% 57.083 SUNPATH MEDICAL DIAGNOSTICS LABORATORY 48 49.579 67.073 12% 57.083 BIPHL HAMIN 49.670 49.479 49.579 49.579 49.579 49.579 BIPHL HAMIN 49.670 49.479 49.579 49.579 49.579 49.579 BIPHL HAMIN 49.670 49.479 49.579 49.579 49.579 49.579 49.579 49.579 BIPHL HAMIN 49.670 49.579 49.579 49.579 49.579 49.579 49.579 49.579 BIPHL HAMIN 49.670 49.579 49.579 49.579 49.579 49.579 49.579 49.579 49.579 BIPHL HAMIN 49.670 49.579 49.579 49.579 49.579 49.579 49.579 49.579 BIPHL HAMIN 49.670 49.579 49.579 49.579 49.579 49.579 49.579 49.579 49.579 49.579 49.579 49.579 49.579 49.579 49.579 49.579 49.579 49.	NORTHWEST LABORATORY	239	118,441	6,327	5%	125,007
MEDICAL DIAGNOSTIC LABORATORIES 919 93,854 13,509 12% 108,282 KORVALABS, INC 1,240 88,888 4,488 5% 94,626 MAYO CLINIC LABORATORIES 233 82,743 8,182 9% 91,158 RICA LABORATORY SERVICES, LLC 83,743 3,718 4% 87,461 BIOCOLLECTIONS WORLDWIDE, INC 363 71,610 10,341 13% 82,454 MEWORIAL REGIONAL HOSPITAL SOUTH 2 64,655 14,081 15% 78,758 BEHL-JACKSONVILLE 17 67,071 11,072 14% 78,160 QUEST DIAGNOSTICS NICHOLS INSTITUTE, INC. 350 65,10 50,00 11% 74,420 SACRED HEART HOSPITAL LABORATORY 2 62,139 7,463 11% 69,604 FLORIDA GENERAL HOSPITAL LABORATORY 4 5,562 9% 65,552 TAMPA GENERAL LOSPITAL 4 4 9,557 3,655 6,6 56,452 LEP PATHLABS 33 52,273 3,55 6,6 </td <td>MAKO GENOMICS</td> <td>5,391</td> <td>95,643</td> <td>15,861</td> <td>14%</td> <td>116,895</td>	MAKO GENOMICS	5,391	95,643	15,861	14%	116,895
KORVALABS, INC 1,240 88,88 4,498 5% 94,626 MAYO CLINIC LISBORATORIES 233 8,273 8,132 9% 91,158 RCA LIABORATORY SERVICES, LIC 83,743 3,718 4% 87,451 BIOCOLLECTIONS WORLDWIDE, INC 503 71,610 10,341 13% 82,454 BAYCARE LABORATORIES LIC 388 72,522 6,265 6% 79,185 BEMILL REGIONAL HOSPITAL SOUTH 22 64,655 14,081 18% 78,758 BHILL JACKSONVILLE 17 6,701 11,072 14% 78,160 QUEST DIAGNOSTICS NICHOLS INSTITUTE, INC. 350 65,710 8,360 11% 74,420 SACRED HEART HOSPITAL LABORATORY 2 62,323 7,633 11% 65,652 TIDITAL PRIX LABORATORIES 33 52,797 3,655 6% 56,485 DIATHERIX LABORATORIES 33 49,371 6,180 11% 56,0485 DIATHERIX LABORATORIES 33 49,371 6,180 11% <td>ADVENT HEALTH LAB</td> <td>112</td> <td>101,367</td> <td>14,179</td> <td>12%</td> <td>115,658</td>	ADVENT HEALTH LAB	112	101,367	14,179	12%	115,658
MAYO CLINIC LABORATORIES 233 82,743 8,182 9% 91,158 RCA LABORATORY SERVICES, LLC 83,743 31,718 4% 87,461 BICCOLLECTIONS WORDIMPIG, INC 503 11,610 10,341 13% 82,454 BAYCARE LABORATORIES LLC 368 72,532 6,665 8% 79,185 MEMORIAL REGIONAL HOSPITAL SOUTH 22 64,655 14,081 11% 78,758 PHIL-JACKSONVILLE 17 67,071 11,072 14% 78,158 QUEST DIAGNOSTICS NICHOLS INSTITUTE, INC. 350 65,710 8,360 11% 74,420 SACRED HEART HOSPITAL LABORATORY 2 62,139 7,435 11% 69,604 Florida Hospital 70 59,540 5,982 9% 65,572 UF PATHLABS 33 52,797 3,655 6% 56,572 UF PATHLABS 33 52,371 4,935 6,012 11% 56,632 UF PATHLABS 33 49,371 6,102 12% <	MEDICAL DIAGNOSTIC LABORATORIES	919	93,854	13,509	12%	108,282
RCA LABORATORY SERVICES, LLC BIOCOLLECTIONS WORDCHWIDE, INC BAYCARE LABORATORIES LC BAYCARE LABORATORIES LABORATORY BAYCARE LABORATORIES BAYCA	KORVALABS, INC	1,240	88,888	4,498	5%	94,626
BIOCOLLECTIONS WORLDWIDE, INC 503 71,610 10,341 13% 82,454 BAYCARE LABORATORIES LLC 388 72,532 6,656 8% 79,185 MEMORIAL REGIONAL HOSPITAL SOUTH 22 64,655 14,081 18% 78,758 BEHL-JACKSONVILLE 17 67,071 11,072 14% 78,160 QUEST DIAGNOSTICS NICHOLS INSTITUTE, INC. 350 65,710 8,360 11% 74,420 SACRED HEART HOSPITAL LABORATORY 2 62,139 7,462 65,672 TEMPA GENERAL HOSPITAL 40 55,632 3,96 7% 56,572 UF PATHLABS 33 52,79 3,665 6% 56,848 DIATHERIA LABORATORIES 33 49,371 6,186 11% 56,833 DIATHERIA LABORATORIES 53 49,371 6,68 11% 56,833 DIATHERIA LABORATORIES 53 49,371 6,86 11% 55,836 DIATHERIA LABORATORIES 53 49,31 49,31 55,01 11%<	MAYO CLINIC LABORATORIES	233	82,743	8,182	9%	91,158
BAYCARE LABORATORIES LLC 388 72,532 6.265 8% 79,185 MEMORIAL REGIONAL HOSPITAL SOUTH 22 64,655 14,081 18% 78,788 PHIL-JACKSONVILLE 17 67,071 14,002 14% 78,160 QUEST DIAGNOSTICS NICHOLS INSTITUTE, INC. 350 65,710 8,360 11% 74,420 SACRED HEART HOSPITAL LABORATORY 2 62,339 7,463 11% 69,604 Florida, Hospital 70 59,540 5,982 9% 65,572 LAMPA GENERAL HOSPITAL 4 52,632 3,936 7% 56,572 LAMPA GENERAL HOSPITAL 33 52,797 3,655 6% 56,848 DIATHERIK LABORATORIES 33 52,797 3,655 11% 56,333 OLLANDO REG MED CENTER CLINICAL LAB 33 52,797 3,655 11% 56,333 MELEXIK 48,000 REG 49,295 6,67 11% 56,836 IMPLATINE MEDICAL CLINICAL LAB 33 49,295 6,67	RCA LABORATORY SERVICES, LLC		83,743	3,718	4%	87,461
MEMORIAL REGIONAL HOSPITAL SOUTH 2 64,655 14,081 18% 78,758 BPHLJACKSONVILLE 17 67,071 11,072 14% 78,150 QUEST DIAGNOSTICS NICHOLS INSTITUTE, INC. 35 65,710 3.63 11% 74,420 SACRED HEART HOSPITAL LABORATORY 2 62,139 7,635 11% 65,592 TAMPA GENERAL HOSPITAL 4 52,632 3,936 7% 56,5792 TAMPA GENERAL HOSPITAL 4 52,637 3,936 7% 56,5792 TAMPA GENERAL HOSPITAL 4 52,637 3,936 7% 56,5792 TAMPA GENERAL HOSPITAL 4 52,637 3,936 6% 56,485 DIATHERIX LABORATORIES 3 49,371 6,10 11% 56,833 ORLANDO REG MED CENTER CLINICAL LAB 43 49,355 6,012 11% 55,836 IMPACT HEALT H BIOMETRIC TESTING, INC 46 49,355 6,012 11% 55,836 IMPALL MARIA LABORATORIES 5 46,62 42,5	BIOCOLLECTIONS WORLDWIDE, INC	503	71,610	10,341	13%	82,454
BPHLJACKSONVILLE 17 67,071 11,072 14% 78,160 QUEST DIAGNOSTICS NICHULS INSTITUTE, INC. 350 65,710 8,360 11% 74,420 SACRED HEART HOSPITAL LABORATORY 2 62,352 7,463 11% 69,604 Florida, Hospital 70 59,540 59,82 9% 65,552 LEY ANDRA GENERAL HOSPITAL 4 52,632 3,936 7% 56,572 UF PATHLABS 33 52,797 3,655 6% 56,833 DIALHERIX LABORATORISE 33 49,371 6,180 11% 56,833 ORLANDO REG MED CENTER CLINICAL LAB 43 49,375 6,610 11% 56,833 IMPACT HEALTH BIOMETRIC TESTING, INC 469 49,355 6,012 11% 55,836 IMPACT HEALTH BIOMETRIC TESTING, INC 42 49,279 5,880 11% 55,631 SUPPATH MEDICAL DIAGNOSTICS LABORATORY 44 45,529 6,674 13 55,718 BPHL-MIAMI 10 43,524 5,357	BAYCARE LABORATORIES LLC	388	72,532	6,265	8%	79,185
QUEST DIAGNOSTICS NICHOLS INSTITUTE, INC. 350 65,710 8,360 11% 74,420 SACRED HEART HOSPITAL LABORATORY 2 62,139 7,463 11% 69,604 Florida_Hospital 70 59,50 5,982 65,592 TAMPA GENERAL HOSPITAL 4 82,632 3,936 7% 56,572 UF PATHLABS 33 52,797 3,655 6% 56,485 DIATHERIX LABORATORIES 49,597 6,736 12% 56,333 ORLANDO REG MED CENTER CLINICAL LAB 33 49,371 6,101 11% 56,084 MELX 469 49,355 6,012 11% 55,636 MPACT HEALTH BIOMETRIC TESTING, INC 462 49,279 5,890 11% 55,636 SUPHALIAMI 22 42,209 8,661 17% 51,092 SESTING MATTERS INC 43,525 6,674 13% 52,718 BPH-LTAMPA (SPECTRUM BLVD) 45 38,639 6,17 44,858 JCKSON MEMORIAL HOSPITAL CLINICAL LAB	MEMORIAL REGIONAL HOSPITAL SOUTH	22	64,655	14,081	18%	78,758
SACRED HEART HOSPITAL LABORATORY 2 62.139 7.463 11% 69.604 Florida, Jospital 70 59.540 5.982 9% 65.592 TAMPA GENERAL HOSPITAL 4 52.637 3.936 7% 56,572 TAMPA GENERAL HOSPITAL 3 52.637 3.55 6% 56,485 DIATHERIX LABORATORIES 49.97 6.736 12% 56,333 ORLANDO REG MED CENTER CLINICAL LAB 53 49.371 6.180 11% 56,084 HELIX 469 49.355 6.012 11% 55,631 MIPACT HEALTH BIOMETRIC TESTING, INC 462 49.279 5.890 11% 55,631 SUINPATH MEDICAL DIAGNOSTICS LABORATORY 448 45.25 6.61 13% 52,718 BPH-LMIAM 22 42.09 8.61 17% 51,092 TESTING MATTERS INC 4 43.62 45.09 6.67 45,092 BPH-LMIAM SUINCH 5 36.38 6.17 44,888 44,203 7.89	BPHL-JACKSONVILLE	17	67,071	11,072	14%	78,160
Florida_Hospital 70 59,540 5,982 9% 65,592 76,764 76,575 76,775 76,775 76,775 76,775 76,775 76,775 76,775 76,775 76,736 76,736 76,333 76,775 76,736 76,333 76,775 76,736 76,333 76,775 76,736 76,333 76,736 76,333 76,736 76,333 76,736 76,333 76,736 76,333 76,736 76,333 76,736 76,333 76,736 76,333 76,736 76,333 76,335	QUEST DIAGNOSTICS NICHOLS INSTITUTE, INC.	350	65,710	8,360	11%	74,420
TAMPA GENERAL HOSPITAL 4 52,632 3,936 7% 56,572 UF PATHLABS 33 52,797 3,655 6% 56,485 DIATHERIX LABORATORIES 49,597 6,736 12% 56,333 ORLANDO REG MED CENTER CLINICAL LAB 533 49,577 6,736 12% 556,333 IMPACT HEALTH BIOMETRIC TESTING, INC 462 49,279 5,890 11% 55,836 SUNPATH MEDICAL DIAGNOSTICS LABORATORY 448 45,596 6,674 13% 52,718 BPHL-MIAMI 222 42,209 8,661 17% 51,092 TESTING MATTERS INC 43,525 6,674 13% 52,718 BPHL-MIAMI 22 42,009 8,661 17% 51,092 TESTING MATTERS INC 43,525 5,357 11% 48,881 ARUP LABORATORIES 45 38,69 6,174 448,888 BPHL-TAMPA (SPECTRUM BLVD) 45 38,69 6,174 449,59 JACKSON MEMORIAL HOSPITAL CLINICAL LAB 73	SACRED HEART HOSPITAL LABORATORY	2	62,139	7,463	11%	69,604
UF PATHLABS 33 52,797 3,655 6% 56,485 DIATHERIX LABORATORIES 49,597 6,736 12% 56,333 ORLANDO REG MED CENTER CLINICAL LAB 533 49,371 6,180 11% 56,084 HELX 469 49,355 6,012 11% 55,836 IMPACT HEALTH BIOMETRIC TESTING, INC 462 49,279 5,800 11% 55,631 SUINPATH MEDICAL DIAGNOSTICS LABORATORY 448 45,566 6,674 13% 52,718 BPHL-MAMI 222 42,209 8,661 17% 51,092 TESTING MATTERS INC 43,524 5,357 11% 48,881 ARUP LABORATORIES 6 43,625 2,689 6% 46,320 BPHL-TAMPA (SPECTRUM BLVD) 45 38,639 6,174 14% 44,858 JACKSON MEMORIAL HOSPITAL CLINICAL LAB 79 34,483 7,389 18% 41,951 VINCENT'S MEDICAL CENTER - RIVERSIDE 1 31,378 2,14 40,519 38,700	Florida_Hospital	70	59,540	5,982	9%	65,592
DIATHERIX LABORATORIES 49,597 6,736 12% 56,333 ORLANDO REG MED CENTER CLINICAL LAB 533 49,371 6,180 11% 56,084 HELIX 469 49,355 6,012 11% 55,836 IMPACT HEALTH BIOMETRIC TESTING, INC 462 49,279 5,890 11% 55,631 SUNPATH MEDICAL DIAGNOSTICS LABORATORY 448 45,596 6,674 13% 52,718 BPH-LMAIM 22 43,524 5,357 11% 48,881 ARIV LABORATORIES 6 43,625 2,689 6% 46,320 BPH-L-TAMPA (SPECTRUM BLVD) 45 38,639 6,17 14% 44,858 JACKSON MEMORIAL HOSPITAL CLINICAL LAB 79 34,483 7,389 18% 41,951 VIRNCENTS MEDICAL CENTER - RIVERSIDE 1 31,378 9,141 23% 40,519 ST VINCENTS MEDICAL CENTER - RIVERSIDE 1 35,871 2,05 5% 38,170 AMERICAN HEALTH ASSOCIATES 8 35,01 2,981 <	TAMPA GENERAL HOSPITAL	4	52,632	3,936	7%	56,572
ORLANDO REG MED CENTER CLINICAL LAB 533 49,371 6,180 11% 56,084 HELIX 469 49,355 6,012 11% 55,836 IMPACT HEALTH BIOMETRIC TESTING, INC 462 49,279 5,890 11% 55,631 SUNPATH MEDICAL DIAGNOSTICS LABORATORY 488 45,596 6,674 13% 52,718 BPHL-MIAMI 222 42,209 8,661 17% 51,092 TESTING MATTERS INC 43,524 5,357 11% 48,881 ARUP LABORATORIES 6 43,622 2,689 6% 46,320 BPHL-TAMPA (SPECTRUM BLVD) 45 38,639 6,74 14% 44,858 JACKSON MEMORIAL HOSPITAL CLINICAL LAB 79 34,483 7,389 14% 41,951 VINCACOR-EUROFINS LABORATORIES 1 34,959 3,94 40,519 ST VINCENT'S MEDICAL CENTER - RIVERSIDE 1 34,959 3,94 10% 38,908 ABERICAN HEALTH ASSOCIATES 8 35,810 2,98 8% 38,80	UF PATHLABS	33	52,797	3,655	6%	56,485
HELIX 469 49,355 6,012 11% 55,836 IMPACT HEALTH BIOMETRIC TESTING, INC 462 49,279 5,890 11% 55,631 SUNPATH MEDICAL DIAGNOSTICS LABORATORY 448 45,596 6,674 13% 52,718 BPHL-MIAMI 222 42,209 8,661 17% 51,092 TESTING MATTERS INC 43,524 5,357 11% 48,881 ARUP LABORATORIES 6 43,629 6,674 14% 48,881 ARUP LABORATORIES 6 43,629 6,674 44,858 46,320 BPHL-TAMPA (SPECTRUM BLVD) 45 36,639 6,174 44,858 44,858 JCKSON MEMORIAL HOSPITAL CLINICAL LAB 7 34,483 7,389 14% 44,551 YIRACOR-EUROFINIS LABORATORIES 1 34,959 3,948 40,519 ST VINCENT'S MEDICAL CENTER - RIVERSIDE 1 34,959 3,948 38,006 SHANDS AT THE UNIVERSITY OF FLORIDA 249 35,871 2,05 38,170 LALA	DIATHERIX LABORATORIES		49,597	6,736	12%	56,333
IMPACT HEALTH BIOMETRIC TESTING, INC 462 49.279 5.890 11% 55,631 SUNPATH MEDICAL DIAGNOSTICS LABORATORY 448 45.596 6.674 13% 52,718 BPHL-MIAMI 222 42,209 8.661 17% 51,092 TESTING MATTERS INC 43,524 5,357 11% 48,881 ARUP LABORATORIES 6 43,625 2,689 6% 46,320 BPHL-TAMPA (SPECTRUM BLVD) 45 38,639 6,174 14% 44,858 JACKSON MEMORIAL HOSPITAL CLINICAL LAB 79 34,483 7,389 18% 41,951 VIRACOR-EUROFINS LABORATORIES 31,378 9,141 23% 40,519 ST VINCENT'S MEDICAL CENTER - RIVERSIDE 1 34,959 3,948 10% 38,908 MENDRAD AT HELLTH ASSOCIATES 8 35,810 2,988 8% 38,806 SHANDA AT THE UNIVERSITY OF FLORIDA 24 3,043 1,0% 35,823 AIT LABORATORIES 30,486 3,377 10% 33,863	ORLANDO REG MED CENTER CLINICAL LAB	533	49,371	6,180	11%	56,084
SUNPATH MEDICAL DIAGNOSTICS LABORATORY 448 45,596 6,674 13% 52,718 BPHL-MIAMI 222 42,209 8,661 17% 51,092 TESTING MATTERS INC 43,524 5,357 11% 48,881 ARUP LABORATORIES 6 43,625 2,689 6% 46,320 BPHL-TAMPA (SPECTRUM BLVD) 45 38,639 6,174 14% 44,858 JACKSON MEMORIAL HOSPITAL CLINICAL LAB 79 34,483 7,389 18% 41,951 VIRACOR-EUROFINS LABORATORIES 1 34,959 3,948 10% 38,908 ST VINCENT'S MEDICAL CENTER - RIVERSIDE 1 34,959 3,948 10% 38,908 AMERICAN HEALTH ASSOCIATES 8 35,810 2,988 8% 38,806 SHANDS AT THE UNIVERSITY OF FLORIDA 249 35,871 2,050 5% 38,170 LAKELAND REGIONAL MEDICAL CENTER 2 3,048 3,063 10% 35,823 ALESORATORIES 3 3,486 3,373 28,84	HELIX	469	49,355	6,012	11%	55,836
BPHL-MIAMI 222 42.209 8.661 17% 51,092 TESTING MATTERS INC 43,524 5,357 11% 48,881 ARUP LABORATORIES 6 43,625 2,689 6% 46,320 BPHL-TAMPA (SPECTRUM BLVD) 45 38,639 6,174 14% 44,858 JACKSON MEMORIAL HOSPITAL CLINICAL LAB 79 34,483 7,389 18% 41,951 VIRACOR-EUROFINS LABORATORIES 31,378 9,141 23% 40,519 ST VINCENT'S MEDICAL CENTER - RIVERSIDE 1 34,959 3,948 10% 38,908 AMERICAN HEALTH ASSOCIATES 8 35,810 2,988 8% 38,806 SHANDS AT THE UNIVERSITY OF FLORIDA 249 35,871 2,050 5% 38,170 LAKELAND REGIONAL MEDICAL CENTER 96 32,124 3,603 10% 35,823 AIT LABORATORIES 30,486 3,377 10% 33,863 AKESOGEN 25,169 3,845 13% 29,014 TALLAHASSEE MEMORIAL HOS	IMPACT HEALTH BIOMETRIC TESTING, INC	462	49,279	5,890	11%	55,631
TESTING MATTERS INC 43,524 5,357 11% 48,881 ARUP LABORATORIES 6 43,625 2,689 6% 46,320 BPHL-TAMPA (SPECTRUM BLVD) 45 38,639 6,174 14% 44,858 JACKSON MEMORIAL HOSPITAL CLINICAL LAB 79 34,483 7,389 18% 41,951 VIRACOR-EUROFINS LABORATORIES 31,378 9,141 23% 40,519 ST VINCENT'S MEDICAL CENTER - RIVERSIDE 1 34,959 3,948 10% 38,908 AMERICAN HEALTH ASSOCIATES 8 35,810 2,988 8% 38,806 SHANDS AT THE UNIVERSITY OF FLORIDA 249 35,871 2,050 5% 38,170 LAKELAND REGIONAL MEDICAL CENTER 96 32,124 3,603 10% 35,823 AIT LABORATORIES 30,486 3,377 10% 33,863 AKESOGEN 25,169 3,845 13% 29,014 TALLAHASSEE MEMORIAL HOSPITAL 105 23,732 2,831 11% 26,668 BAPTI	SUNPATH MEDICAL DIAGNOSTICS LABORATORY	448	45,596	6,674	13%	52,718
ARUP LABORATORIES 6 43,625 2,689 6% 46,320 BPHL-TAMPA (SPECTRUM BLVD) 45 38,639 6,174 14% 44,858 JACKSON MEMORIAL HOSPITAL CLINICAL LAB 79 34,483 7,389 18% 41,951 VIRACOR-EUROFINS LABORATORIES 31,378 9,141 23% 40,519 ST VINCENT'S MEDICAL CENTER - RIVERSIDE 1 34,959 3,948 10% 38,908 AMERICAN HEALTH ASSOCIATES 8 35,810 2,988 8% 38,806 SHANDS AT THE UNIVERSITY OF FLORIDA 249 35,871 2,050 5% 38,170 LAKELAND REGIONAL MEDICAL CENTER 96 32,124 3,603 10% 35,823 AIT LABORATORIES 96 32,124 3,603 10% 35,823 AIT LABORATORIES 30,486 3,377 10% 33,863 AKESOGEN 25,169 3,845 13% 29,014 TALLAHASSEE MEMORIAL HOSPITAL 105 23,732 2,831 11% 26,668 BAPTIST MEDICAL CENTER JACKSONVILLE 4 23,947 1,548 6% 25,499 CAPE CORAL HOSPITAL CLINICAL LABORATORY 3 20,892 3,360 14% 24,255 WALGREENS 16 20,129 3,533 15% 23,678 BAPTIST HOSPITAL OF MIAMI CLINICAL LABORATORY 51 19,173 3,330 15% 22,554 BROWARD GENERAL MEDICAL CENTER-CLINICAL LAB	BPHL-MIAMI	222	42,209	8,661	17%	51,092
BPHL-TAMPA (SPECTRUM BLVD) 45 38,639 6,174 14% 44,858 JACKSON MEMORIAL HOSPITAL CLINICAL LAB 79 34,483 7,389 18% 41,951 VIRACOR-EUROFINS LABORATORIES 31,378 9,141 23% 40,519 ST VINCENT'S MEDICAL CENTER - RIVERSIDE 1 34,959 3,948 10% 38,908 AMERICAN HEALTH ASSOCIATES 8 35,810 2,988 8% 38,806 SHANDS AT THE UNIVERSITY OF FLORIDA 249 35,871 2,050 5% 38,170 LAKELAND REGIONAL MEDICAL CENTER 96 32,124 3,603 10% 35,823 AIT LABORATORIES 30,486 3,377 10% 33,863 AKESOGEN 25,169 3,845 13% 29,014 TALLAHASSEE MEMORIAL HOSPITAL 105 23,732 2,831 11% 26,668 BAPTIST MEDICAL CENTER JACKSONVILLE 4 23,947 1,548 6% 25,499 CAPE CORAL HOSPITAL CLINICAL LABORATORY 3 20,892 3,533 15%	TESTING MATTERS INC		43,524	5,357	11%	48,881
JACKSON MEMORIAL HOSPITAL CLINICAL LAB 79 34,483 7,389 18% 41,951 VIRACOR-EUROFINS LABORATORIES 31,378 9,141 23% 40,519 ST VINCENT'S MEDICAL CENTER - RIVERSIDE 1 34,959 3,948 10% 38,908 AMERICAN HEALTH ASSOCIATES 8 35,810 2,988 8% 38,806 SHANDS AT THE UNIVERSITY OF FLORIDA 249 35,871 2,050 5% 38,170 LAKELAND REGIONAL MEDICAL CENTER 96 32,124 3,603 10% 35,823 AIT LABORATORIES 30,486 3,377 10% 33,863 AKESOGEN 25,169 3,845 13% 29,014 TALLAHASSEE MEMORIAL HOSPITAL 105 23,732 2,831 11% 26,668 BAPTIST MEDICAL CENTER JACKSONVILLE 4 23,947 1,548 6% 25,499 CAPE CORAL HOSPITAL CLINICAL LABORATORY 3 20,892 3,360 14% 24,255 WALGREENS 16 20,129 3,533 15% 22,554 </td <td>ARUP LABORATORIES</td> <td>6</td> <td>43,625</td> <td>2,689</td> <td>6%</td> <td>46,320</td>	ARUP LABORATORIES	6	43,625	2,689	6%	46,320
VIRACOR-EUROFINS LABORATORIES 31,378 9,141 23% 40,519 ST VINCENT'S MEDICAL CENTER - RIVERSIDE 1 34,959 3,948 10% 38,908 AMERICAN HEALTH ASSOCIATES 8 35,810 2,988 8% 38,806 SHANDS AT THE UNIVERSITY OF FLORIDA 249 35,871 2,050 5% 38,170 LAKELAND REGIONAL MEDICAL CENTER 96 32,124 3,603 10% 35,823 AIT LABORATORIES 30,486 3,377 10% 33,863 AKESOGEN 25,169 3,845 13% 29,014 TALLAHASSEE MEMORIAL HOSPITAL 105 23,732 2,831 11% 26,668 BAPTIST MEDICAL CENTER JACKSONVILLE 4 23,947 1,548 6% 25,499 CAPE CORAL HOSPITAL CLINICAL LABORATORY 3 20,892 3,360 14% 24,255 WALGREENS 16 20,129 3,533 15% 23,678 BAPTIST HOSPITAL OF MIAMI CLINICAL LABORATORY 51 19,173 3,330 15% 22,554 BROWARD GENERAL MEDICAL CENTER-CLINICAL LAB 2 19,386	BPHL-TAMPA (SPECTRUM BLVD)	45	38,639	6,174	14%	44,858
ST VINCENT'S MEDICAL CENTER - RIVERSIDE 1 34,959 3,948 10% 38,908 AMERICAN HEALTH ASSOCIATES 8 35,810 2,988 8% 38,806 SHANDS AT THE UNIVERSITY OF FLORIDA 249 35,871 2,050 5% 38,170 LAKELAND REGIONAL MEDICAL CENTER 96 32,124 3,603 10% 35,823 AIT LABORATORIES 30,486 3,377 10% 33,863 AKESOGEN 25,169 3,845 13% 29,014 TALLAHASSEE MEMORIAL HOSPITAL 105 23,732 2,831 11% 26,668 BAPTIST MEDICAL CENTER JACKSONVILLE 4 23,947 1,548 6% 25,499 CAPE CORAL HOSPITAL CLINICAL LABORATORY 3 20,892 3,360 14% 24,255 WALGREENS 16 20,129 3,533 15% 23,678 BAPTIST HOSPITAL OF MIAMI CLINICAL LABORATORY 51 19,173 3,330 15% 22,554 BROWARD GENERAL MEDICAL CENTER-CLINICAL LAB 2 19,386 2,210 10% 21,598	JACKSON MEMORIAL HOSPITAL CLINICAL LAB	79	34,483	7,389	18%	41,951
AMERICAN HEALTH ASSOCIATES SHANDS AT THE UNIVERSITY OF FLORIDA LAKELAND REGIONAL MEDICAL CENTER AIT LABORATORIES AIT LABORATORIES AKESOGEN TALLAHASSEE MEMORIAL HOSPITAL BAPTIST MEDICAL CENTER JACKSONVILLE CAPE CORAL HOSPITAL CLINICAL LABORATORY BAPTIST HOSPITAL OF MIAMI CLINICAL LABORATORY BROWARD GENERAL MEDICAL CENTER-CLINICAL LAB BROWARD GENERAL MEDICAL CENTER-CLIN	VIRACOR-EUROFINS LABORATORIES		31,378	9,141	23%	40,519
SHANDS AT THE UNIVERSITY OF FLORIDA 249 35,871 2,050 5% 38,170 LAKELAND REGIONAL MEDICAL CENTER 96 32,124 3,603 10% 35,823 AIT LABORATORIES 30,486 3,377 10% 33,863 AKESOGEN 25,169 3,845 13% 29,014 TALLAHASSEE MEMORIAL HOSPITAL 105 23,732 2,831 11% 26,668 BAPTIST MEDICAL CENTER JACKSONVILLE 4 23,947 1,548 6% 25,499 CAPE CORAL HOSPITAL CLINICAL LABORATORY 3 20,892 3,360 14% 24,255 WALGREENS 16 20,129 3,533 15% 23,678 BAPTIST HOSPITAL OF MIAMI CLINICAL LABORATORY 51 19,173 3,330 15% 22,554 BROWARD GENERAL MEDICAL CENTER-CLINICAL LAB 2 19,386 2,210 10% 21,598	ST VINCENT'S MEDICAL CENTER - RIVERSIDE	1	34,959	3,948	10%	38,908
LAKELAND REGIONAL MEDICAL CENTER 96 32,124 3,603 10% 35,823 AIT LABORATORIES 30,486 3,377 10% 33,863 AKESOGEN 25,169 3,845 13% 29,014 TALLAHASSEE MEMORIAL HOSPITAL 105 23,732 2,831 11% 26,668 BAPTIST MEDICAL CENTER JACKSONVILLE 4 23,947 1,548 6% 25,499 CAPE CORAL HOSPITAL CLINICAL LABORATORY 3 20,892 3,360 14% 24,255 WALGREENS 16 20,129 3,533 15% 23,678 BAPTIST HOSPITAL OF MIAMI CLINICAL LABORATORY 51 19,173 3,330 15% 22,554 BROWARD GENERAL MEDICAL CENTER-CLINICAL LAB 2 19,386 2,210 10% 21,598	AMERICAN HEALTH ASSOCIATES	8	35,810	2,988	8%	38,806
AIT LABORATORIES AKESOGEN 25,169 3,845 13% 29,014 TALLAHASSEE MEMORIAL HOSPITAL BAPTIST MEDICAL CENTER JACKSONVILLE CAPE CORAL HOSPITAL CLINICAL LABORATORY WALGREENS BAPTIST HOSPITAL OF MIAMI CLINICAL LABORATORY BAPTIST HOSPITAL OF MIAMI CLINICAL LABORATORY BROWARD GENERAL MEDICAL CENTER-CLINICAL LAB 20,489 30,486 3,377 10% 33,863 29,014 26,668 27,499 28,499 29,495 30,486 30,486 30,486 30,486 30,486 30,486 30,486 30,486 30,486 30,486 30,486 30,486 40,668 40,668 40,409 40,406	SHANDS AT THE UNIVERSITY OF FLORIDA	249	35,871	2,050	5%	38,170
AKESOGEN 25,169 3,845 13% 29,014 TALLAHASSEE MEMORIAL HOSPITAL 105 23,732 2,831 11% 26,668 BAPTIST MEDICAL CENTER JACKSONVILLE 4 23,947 1,548 6% 25,499 CAPE CORAL HOSPITAL CLINICAL LABORATORY 3 20,892 3,360 14% 24,255 WALGREENS 16 20,129 3,533 15% 23,678 BAPTIST HOSPITAL OF MIAMI CLINICAL LABORATORY 51 19,173 3,330 15% 22,554 BROWARD GENERAL MEDICAL CENTER-CLINICAL LAB	LAKELAND REGIONAL MEDICAL CENTER	96	32,124	3,603	10%	35,823
TALLAHASSEE MEMORIAL HOSPITAL 105 23,732 2,831 11% 26,668 BAPTIST MEDICAL CENTER JACKSONVILLE 4 23,947 1,548 6% 25,499 CAPE CORAL HOSPITAL CLINICAL LABORATORY 3 20,892 3,360 14% 24,255 WALGREENS 16 20,129 3,533 15% 23,678 BAPTIST HOSPITAL OF MIAMI CLINICAL LABORATORY 51 19,173 3,330 15% 22,554 BROWARD GENERAL MEDICAL CENTER-CLINICAL LAB 2 19,386 2,210 10% 21,598	AIT LABORATORIES		30,486	3,377	10%	33,863
BAPTIST MEDICAL CENTER JACKSONVILLE 4 23,947 1,548 6% 25,499 CAPE CORAL HOSPITAL CLINICAL LABORATORY 3 20,892 3,360 14% 24,255 WALGREENS 16 20,129 3,533 15% 23,678 BAPTIST HOSPITAL OF MIAMI CLINICAL LABORATORY 51 19,173 3,330 15% 22,554 BROWARD GENERAL MEDICAL CENTER-CLINICAL LAB 2 19,386 2,210 10% 21,598	AKESOGEN		25,169	3,845	13%	29,014
BAPTIST MEDICAL CENTER JACKSONVILLE 4 23,947 1,548 6% 25,499 CAPE CORAL HOSPITAL CLINICAL LABORATORY 3 20,892 3,360 14% 24,255 WALGREENS 16 20,129 3,533 15% 23,678 BAPTIST HOSPITAL OF MIAMI CLINICAL LABORATORY 51 19,173 3,330 15% 22,554 BROWARD GENERAL MEDICAL CENTER-CLINICAL LAB 2 19,386 2,210 10% 21,598	TALLAHASSEE MEMORIAL HOSPITAL	105	23,732	2,831	11%	26,668
CAPE CORAL HOSPITAL CLINICAL LABORATORY 3 20,892 3,360 14% 24,255 WALGREENS 16 20,129 3,533 15% 23,678 BAPTIST HOSPITAL OF MIAMI CLINICAL LABORATORY 51 19,173 3,330 15% 22,554 BROWARD GENERAL MEDICAL CENTER-CLINICAL LAB 2 19,386 2,210 10% 21,598	BAPTIST MEDICAL CENTER JACKSONVILLE	4	23,947	1,548	6%	25,499
WALGREENS 16 20,129 3,533 15% 23,678 BAPTIST HOSPITAL OF MIAMI CLINICAL LABORATORY 51 19,173 3,330 15% 22,554 BROWARD GENERAL MEDICAL CENTER-CLINICAL LAB 2 19,386 2,210 10% 21,598	CAPE CORAL HOSPITAL CLINICAL LABORATORY	3	20,892	3,360	14%	24,255
BAPTIST HOSPITAL OF MIAMI CLINICAL LABORATORY 51 19,173 3,330 15% 22,554 BROWARD GENERAL MEDICAL CENTER-CLINICAL LAB 2 19,386 2,210 10% 21,598	WALGREENS	16	20,129	3,533	15%	23,678
BROWARD GENERAL MEDICAL CENTER-CLINICAL LAB 2 19,386 2,210 10% 21,598	BAPTIST HOSPITAL OF MIAMI CLINICAL LABORATORY	51	19,173	3,330	15%	22,554
	BROWARD GENERAL MEDICAL CENTER-CLINICAL LAB	2	19,386	2,210	10%	21,598
	FULGENT DIAGNOSTICS LABORATORY	372	19,757	1,267	6%	21,396

Data through Oct 6, 2020 verified as of Oct 7, 2020 at 09:25 AM

Data in this report are provisional and subject to change.

Reporting lab	Inconclusive	Negative	Positive	Percent positive	Total
SHANDS JACKSONVILLE MEDICAL CENTER INC	33	18,265	1,608	8%	19,906
APPLIED INGENUITY DIAGNOSTICS LLC		18,883	964	5%	19,847
SARASOTA MEMORIAL HOSPITAL MAIN LAB	12	17,443	1,237	7%	18,692
UNIVERSITY OF MIAMI HOSPITAL	10	16,514	1,964	11%	18,488
ECCO LAB GROUP CO	331	14,310	3,235	18%	17,876
ADVENTHEALTH DAYTONA BEACH	32	16,570	1,193	7%	17,795
LAB DIAGNOSTICS LLC	349	11,524	5,064	30%	16,937
FLORIDA HOSPITAL - TAMPA	37	15,223	1,416	8%	16,676
STATLAB_MOBILE	1	14,595	1,501	9%	16,097
NICKLAUS CHILDREN'S HOSPITAL	41	13,165	2,523	16%	15,729
MOUNT SINAI MEDICAL CENTER	7	13,882	1,434	9%	15,323
MILLENNIUM PHYSICIAN GROUP		12,854	2,308	15%	15,162
PALMETTO GENERAL HOSPITAL LAB	3	11,827	3,020	20%	14,850
ST JOSEPHS HOSPITAL LABORATORY	12	12,880	1,794	12%	14,686
NAPLES COMMUNITY HOSPITAL	51	12,899	1,428	10%	14,378
NORTH FLORIDA REGIONAL MEDICAL CENTER		12,906	1,447	10%	14,353
ACCESS DX LABORATORY	157	12,363	1,470	11%	13,990
BIOCERNA LABS	429	11,460	1,692	12%	13,581
SOUTH MIAMI HOSPITAL LAB	26	11,539	1,442	11%	13,007
BRANDON REGIONAL HOSPITAL		10,924	1,689	13%	12,613
ABL MEDICAL CARE LLC	1	11,415	1,123	9%	12,539
JFK MEDICAL CENTER LAB	1	10,787	1,702	14%	12,490
CLEVELAND CLINIC HOSPITAL LAB	4	11,131	1,238	10%	12,373
SAINT MARY'S MEDICAL CENTER	18	10,426	1,424	12%	11,868
JUPITER MEDICAL CENTER LAB	43	10,679	1,146	10%	11,868
DRS CLACK SPENCER WHITE & MCCORMACK PA D/B/A		10,413	939	8%	11,352
INDIAN RIVER MEDICAL CENTER LAB		10,559	618	6%	11,177
INTEGRATED REGIONAL LABORATORIES LLP		9,509	1,651	15%	11,160
FLORIDA HOSPITAL WATERMAN LABORATORY	70	9,633	770	7%	10,473
LARKIN COMMUNITY HOSPITAL INC DBA CARDIOTROPIC	, 0	6,822	3,624	35%	10,446
MORTON PLANT HOSPITAL-ADLER INSTITUTE	8	9,700	694	7%	10,402
QUEST DIAGNOSTICS INFECTIOUS DISEASE INC	64	8,438	1,798	17%	10,300
QUEST NEW ENGLAND	35	9,116	1,015	10%	10,166
WELLINGTON REGIONAL MED CTR LAB	4	8,877	1,241	12%	10,122
	4				
LEESBURG REGIONAL MEDICAL CENTER		8,753	926	10%	9,679
PANCARE OF FLORIDA INC	4.5	8,534	777	8%	9,311
HOMESTEAD HOSPITAL CLINICAL LABORATORY	15	7,283	1,783	20%	9,081
COAST DIAGNOSTICS LLC	24	8,337	579	6%	8,940
MEMORIAL REGIONAL HOSPITAL CLINICAL LABORATORY	9	8,338	593	7%	8,940
ARNOLD PALMER MEDICAL CENTER CLINICAL LAB		8,548	293	3%	8,841
LABCORP BURLINGTON (LPP)	4	8,344	461	5%	8,809
OSCEOLA REGIONAL MEDICAL CENTER	1	7,116	1,187	14%	8,304
DELRAY MEDICAL CENTER	3	7,422	812	10%	8,237
WEST KENDALL BAPTIST HOSPITAL LABORATORY	6	6,665	1,547	19%	8,218

Data through Oct 6, 2020 verified as of Oct 7, 2020 at 09:25 AM

Data in this report are provisional and subject to change.

Reporting lab	Inconclusive	Negative	Positive	Percent positive	Total
LAWNWOOD REGIONAL MEDICAL CENTER	1	7,114	1,065	13%	8,180
LARKIN COMMUNITY HOSPITAL	10	6,931	1,178	15%	8,119
BOSTON HEART DIAGNOSTICS CORP		6,883	1,097	14%	7,980
RUTGERS CLINICAL GENOMICS LABORATORY	32	7,601	265	3%	7,898
MEMORIAL HOSPITAL JACKSONVILLE	8	6,187	1,496	19%	7,691
ST ANTHONY'S HOSPITAL LAB	11	6,834	820	11%	7,665
WINTER HAVEN HOSPITAL CLINICAL LABORATORY	3	6,433	1,161	15%	7,597
PATIENTS FIRST LAKE ELLA MEDICAL CENTER PA		5,613	1,966	26%	7,579
Lee Memorial Hospital		5,903	1,672	22%	7,575
BAPTIST MEDICAL CENTER SOUTH		6,989	507	7%	7,496
EXACT SCIENCES LABORATORIES		6,890	454	6%	7,344
AEGIS SCIENCES CORPORATION	30	6,570	620	9%	7,220
REAL DIAGNOSTICS	77	6,569	492	7%	7,138
BETHESDA HOSPITAL EAST		6,468	654	9%	7,122
GOOD SAMARITAN MEDICAL CENTER LAB	1	6,116	993	14%	7,110
ST JOSEPHS HOSPITAL	7	6,040	810	12%	6,857
ORANGE PARK MEDICAL CENTER	9	5,546	1,290	19%	6,845
MEASE COUNTRYSIDE LAB	1	6,236	596	9%	6,833
BAPTIST HOSPITAL OF MIAMI MOLECULAR DIAGNOSTICS	58		847	13%	
		5,865			6,770
QUEST DIAGNOSTICS - WEST HILLS	21	6,293	245	4%	6,559
INGENIOUS PERSONALIZED MEDICINE	64	5,154	1,338	20%	6,556
LUMINUS DIAGNOSTICS		6,004	520	8%	6,524
AVECINA MEDICAL OAKLEAF	3	5,844	675	10%	6,522
GULF COAST MEDICAL CENTER MICROLAB		5,015	1,462	23%	6,477
QUEST DIAGNOSTICS	4	5,868	472	7%	6,344
HALIFAX MEDICAL CENTER LAB	31	5,347	876	14%	6,254
PRIVA PATH LABS	17	5,974	251	4%	6,242
FLORIDA HOSPITAL HEARTLAND MED CTR CLINICAL LAB	33	5,530	645	10%	6,208
THE VILLAGES REGIONAL HOSPITAL		5,745	422	7%	6,167
WEST FLORIDA HOSPITAL LAB		4,957	1,166	19%	6,123
AVECINA MEDICAL - SOUTHSIDE BLVD	17	5,871	197	3%	6,085
WEST BOCA MEDICAL CENTER LAB		5,519	528	9%	6,047
MANATEE MEMORIAL HOSPITAL		5,490	526	9%	6,016
BAPTIST HOSPITAL LABORATORY	4	5,109	896	15%	6,009
ADVENTHEALTH WESLEY CHAPEL	14	5,424	429	7%	5,867
CORAL GABLES HOSPITAL CLINICAL LABORATORY	1	4,689	1,147	20%	5,836
NORTHWEST MEDICAL CENTER	1	4,759	1,071	18%	5,831
LARGO MEDICAL CENTER WESTSIDE REGIONAL MED CTR	2	5,162 4,782	655 985	11% 17%	5,817 5,769
PALM BEACH GARDENS MEDICAL CTR LAB	2	5,241	492	9%	5,733
HEALTH PARK MEDICAL CENTER CLINICAL LAB		4,738	952	17%	5,690
OAK HILL HOSPITAL		5,047	619	11%	5,666
QUEST DIAGNOSTICS NICHOLS INSTITUTE - SJC (ELR)	34	4,824	761	14%	5,619
DOCTORS HOSPITAL	3	4,632	961	17%	5,596
Capital Regional Medical Ctr		4,370	1,082	20%	5,452

Data through Oct 6, 2020 verified as of Oct 7, 2020 at 09:25 AM

Data in this report are provisional and subject to change.

Reporting lab	Inconclusive	Negative	Positive	Percent positive	Total
MERCY HOSPITAL A CAMPUS OF PLANTATION GEN HOSP LAB	1	4,166	1,204	22%	5,371
NCH NORTH NAPLES HOSPITAL LAB	11	4,658	693	13%	5,362
FLORIDA HOSPITAL FLAGLER	29	4,972	342	6%	5,343
AVENTURA HOSPITAL LAB		4,019	1,173	23%	5,192
INFORM DIAGNOSTICS, INC		4,868	254	5%	5,122
MARTIN HOSPITAL SOUTH LAB		4,763	279	6%	5,042
PALMS WEST HOSPITAL LAB	2	4,088	928	18%	5,018
FLORIDA HOSPITAL ZEPHYRHILLS	10	4,659	342	7%	5,011
FLORIDA MEDICAL CENTER - A CAMPUS OF NORTH SHORE	2	4,351	654	13%	5,007
CORAL SPRINGS MED CTR		4,531	475	9%	5,006
BLAKE MEDICAL CENTER		4,189	785	16%	4,974
NORTH SHORE MEDICAL CENTER		3,979	968	20%	4,947
GENESIS REFERENCE LABORATORIES		4,538	365	7%	4,903
BROWARD HEALTH NORTH CLINICAL LABORATORY		4,272	614	13%	4,886
FLORIDA HOSPITAL DELAND	10	4,115	671	14%	4,796
FLORIDA HOSPITAL OF CARROLLWOOD	22	4,197	548	11%	4,767
REGIONAL MEDCIAL CENTER BAYONET POINT	2	4,416	346	7%	4,764
PWN HEALTH	11	3,719	970	21%	4,700
UHEALTH CORAL GABLES/LENNAR MED CTR		4,515	182	4%	4,697
MEDICAL CENTER OF TRINITY CLINICAL LABORATORY		4,075	557	12%	4,632
NEMOURS CHILDRENS HOSPITAL		4,471	136	3%	4,607
PLANTATION GENERAL HOSPITAL		3,688	915	20%	4,603
CLEVELAND CLINIC MARTIN SOUTH HOSPITAL		4,188	384	8%	4,572
AVECINA MEDICAL JULINGTON	5	3,949	547	12%	4,501
NORTHSIDE HOSPITAL AND HEART INSTITUTE		3,899	506	11%	4,405
MEMORIAL HOSPITAL WEST LABORATORY SERVICES	13	3,949	441	10%	4,403
ACCESS MEDICAL LABORATORIES		2,826	1,542	35%	4,368
LAKE CITY MEDICAL CENTER		3,386	965	22%	4,351
BAYFRONT MEDICAL CENTER	13	3,304	998	23%	4,315
ALL CHILDREN'S HOSPITAL LAB		4,015	216	5%	4,231
NIGHT LITE PEDIATRICS	4	3,138	1,034	25%	4,176
MOFFITT CANCER CENTER	6	4,095	74	2%	4,175
DR. P. PHILLIPS HOSPITAL		3,960	166	4%	4,126
FULGENT DIAGNOSTICS	91	3,729	244	6%	4,064
OCALA REGIONAL MEDICAL CENTER		3,560	498	12%	4,058
BAPTIST MEDICAL CENTER - BEACHES		3,802	252	6%	4,054
CLEVELAND CLINIC TRADITION HOSPITAL		3,705	284	7%	3,989
NIGHT LITE PEDIATRICS URGENT CARE	1	3,540	405	10%	3,946
CENTRAL FLORIDA REGIONAL HOSPITAL		3,481	454	12%	3,935
CARDIOTROPIC LABS	83	3,092	724	19%	3,899
HEALTHQUEST ESOTERICS		2,737	1,041	28%	3,778
LEON MEDICAL CENTERS LLC		3,098	660	18%	3,758
VISTA CLINICAL	2	1,789	1,951	52%	3,742
MORTON PLANT-MEASE	1	3,470	269	7%	3,740
GULF COAST MEDICAL CENTER LAB		2,959	754	20%	3,713
ST JOSEPHS NORTH HOSPITAL LAB		3,252	381	10%	3,633

Data through Oct 6, 2020 verified as of Oct 7, 2020 at 09:25 AM

Data in this report are provisional and subject to change.

Reporting lab	Inconclusive	Negative	Positive	Percent positive	Total
HOLY CROSS HOSPITAL CLINICAL LAB	1	3,494	96	3%	3,591
NONA SCIENTIFIC	3	3,016	561	16%	3,580
LAKEWOOD RANCH MEDICAL CENTER		3,277	278	8%	3,555
SOUTH LAKE HOSPITAL		3,347	170	5%	3,517
NEW YORK STATE ELR - SUNRISE MEDICAL LABORATORIES		3,364	79	2%	3,443
ST LUCIE MEDICAL CENTER		2,746	637	19%	3,383
POINCIANA MEDICAL CENTER		2,528	819	24%	3,347
WEST MARION COMMUINITY HOSPTIAL LAB		2,919	419	13%	3,338
SOUTH FLORIDA BAPTIST HOSPITAL MICRO	1	2,866	454	14%	3,321
FLORIDA HOSPITAL FISH MEMORIAL	18	2,888	403	12%	3,309
UNITED CLINICAL LABORATORY LLC	2	2,526	777	24%	3,305
BAPTIST MEDICAL CENTER - NASSAU		3,089	150	5%	3,239
ANNE BATES LEACH EYE HOSPITAL/ ABLEH MICROBIOLOGY LABORATORY		3,120	61	2%	3,181
SOUTH SEMINOLE HOSPITAL LABORATORY		3,032	112	4%	3,144
WEST PALM HOSPITAL LAB		2,652	366	12%	3,018
PHYSICIANS REGIONAL MEDICAL CENTER - PINE RIDGE RD		2,449	522	18%	2,971
FLORIDA HOSPITAL NORTH PINELLAS	11	2,725	196	7%	2,932
AVERO DIAGNOSTICS - IRVING		2,729	168	6%	2,897
WALGREENS OAKLAND PARK	5	2,618	269	9%	2,892
UNIVERSITY HOSPITAL AND MEDICAL CENTER		2,169	665	23%	2,834
WESTCHESTER HOSPITAL	23	2,353	455	16%	2,831
HIALEAH HOSPITAL	4	2,225	550	20%	2,779
QUEST DIAGNOSTICS - ATLANTA	4	2,454	319	11%	2,777
GENE BY GENE, GENOMICS RESEARCH CENTER LAB	34	2,646	73	3%	2,753
MEMORIAL HOSPITAL MICRO		2,402	239	9%	2,641
CLEVELAND CLINIC MARTIN NORTH HOSPITAL		2,359	276	10%	2,635
MEDCOMP SCIENCES LLC	29	1,298	1,236	48%	2,563
HOLIDAY CVS LLC		2,446	79	3%	2,525
ST PETERSBURG GENERAL HOSPITAL		1,963	513	21%	2,476
FORT WALTON BEACH MEDICAL CENTER		2,104	351	14%	2,455
ADVENTHEALTH OCALA LABORATORY		2,047	379	16%	2,426
BAPTIST NORTH EMERGENCY CENTER		1,869	545	23%	2,414
WALGREEN CO	2	2,114	280	12%	2,396
LABSTAT LLC	1	2,352	27	1%	2,380
STS LAB 2 LLC	1	2,353	6	0%	2,360
MEMORIAL HOSPITAL- MIRAMAR	11	2,153	180	8%	2,344
MEASE DUNEDIN HOSPITAL	4	2,104	206	9%	2,314
RAULERSON HOSPITAL		1,885	371	16%	2,256
QUEST DIAGNOSTICS LENEXA	19	2,027	206	9%	2,252
OVIEDO MEDICAL CENTER		1,896	318	14%	2,214
DOCTORS HOSPITAL OF SARASOTA CLINICAL LABORATORY		1,941	212	10%	2,153
CITRUS MEMORIAL HOSPITAL LABORATORY		1,957	190	9%	2,147
PUTNAM COMMUNITY MEDICAL CENTER		1,720	257	13%	1,977
UNKNOWN	2	1,546	423	21%	1,971
PALMS OF PASADENA HOSPITAL		1,716	246	13%	1,962
ARCPOINT LABS - FORT MYERS	2	1,727	185	10%	1,914
MEMORIAL HOSPITAL PEMBROKE	3	1,692	218	11%	1,913

Data through Oct 6, 2020 verified as of Oct 7, 2020 at 09:25 AM

Data in this report are provisional and subject to change.

Reporting lab	Inconclusive	Negative	Positive	Percent positive	Total
LEE HEALTH COCONUT POINT CLINICAL LAB	2	1,543	363	19%	1,908
BETHESDA HOSPITAL WEST		1,727	166	9%	1,893
P4 CLINICAL, LLC	28	1,631	198	11%	1,857
SOUTH BAY HOSPITAL MICRO		1,576	280	15%	1,856
TWIN CITIES HOSPITAL	1	1,640	165	9%	1,806
GENOVA DIAGNOSTICS LABORATORY	5	1,691	87	5%	1,783
WATSON CLINIC LLP MAIN		1,281	457	26%	1,738
LOWER KEYS MEDICAL CENTER		1,572	156	9%	1,728
BARTOW REGIONAL MEDICAL CENTER	1	1,471	230	14%	1,702
FLORIDA LABORATORY ANALYSIS		1,429	272	16%	1,701
DOC SMILEY'S URGENT CARE		1,504	132	8%	1,636
SYNERGY LABORATORIES	7	1,469	157	10%	1,633
PHYSICIANS REGIONAL MEDICAL CENTER - COLLIER BLVD	1	1,268	358	22%	1,627
CLARITY LAB SOLUTIONS		1,454	158	10%	1,612
LAKESIDE MEDICAL CENTER		1,211	396	25%	1,607
OPTEO LABORATORY		1,506	31	2%	1,537
BMCT Molecular Diagnostics Subsection		1,268	255	17%	1,523
UNIVERSITY OF MIAMI HOSPITAL & CLINICS	2	1,444	71	5%	1,517
SACRED HEART-EMERALD COAST		1,252	208	14%	1,460
QUEST DIAGNOSTICS WOOD DALE	3	1,353	100	7%	1,456
QUEST DIAGNOSTICS - MIRAMAR	6	373	1,036	73%	1,415
HIGHLANDS REGIONAL MEDICAL CENTER		1,160	235	17%	1,395
AVENTUS BIOLABS	1	843	546	39%	1,390
WALGREENS ORLANDO		1,201	147	11%	1,348
GULF BREEZE HOSPITAL LAB	2	1,187	158	12%	1,347
AMELIA URGENT CARE		943	402	30%	1,345
PATIENTS CHOICE LABORATORIES		803	537	40%	1,340
ST VINCENT'S MEDICAL CENTER - SOUTHSIDE		1,308	27	2%	1,335
VIKOR SCIENTIFIC	2	816	483	37%	1,301
MIDWAY SPECIALTY CARE CENTER DIAGNOSTICS	20	1,180	83	6%	1,283
UHEALTH DEERFIELD BEACH/UMSYLVESTER DEERFIELD BEACH LABORATORY	3	1,212	45	4%	1,260
MARINERS HOSPITAL		1,139	108	9%	1,247
MINUTECLINIC LLC #3703		1,117	126	10%	1,243
ACUTIS DIAGNOSTICS	13	1,069	137	11%	1,219
CLINICORE		1,124	91	7%	1,215
LABCORP	1	753	449	37%	1,203
BAPTIST EMERGENCY CENTER OAKLEAF		984	194	16%	1,178
SELECT LABORATORIES MARION COUNTY, LLC.	2	1,023	100	9%	1,125
LABCORP RTP	3	358	741	67%	1,102
ENGLEWOOD COMMUNITY HOSPITAL		1,011	84	8%	1,095
BAPTIST HEALTH EMERGENCY CENTER COUNTRY WALK	1	919	174	16%	1,094
BAPTIST EMERGENCY CENTER CLAY		964	128	12%	1,092
FLOWERS HOSPITAL		983	105	10%	1,088
ATLANTIS URGENT CARE	1	661	412	38%	1,074
ORLANDO VA MEDICAL CENTER	_	859	213	20%	1,072
CENTRA CARE – WATERFORD LAKES		821	231	22%	1,052
DESOTO MEMORIAL HOSPITAL CLINICAL LABORATORY	3	886	157	15%	1,046
2 20 . 3 MEMORIA E 11001 III/LE CENTIONE EN IDONNITION	5		101	10/0	1,070

Data through Oct 6, 2020 verified as of Oct 7, 2020 at 09:25 AM

Data in this report are provisional and subject to change.

Reporting lab	Inconclusive	Negative	Positive	Percent positive	Total
AVECINA MEDICAL		738	261	26%	999
LMHS		902	83	8%	985
TALLAHASSEE PRIMARY CARE ASSOCIATES		875	76	8%	951
INDIAN RIVER PATHOLOGY LLC		850	69	8%	919
PATHNOSTICS		84	820	91%	904
PHYSICIANS STAT LAB		188	715	79%	903
ASSURANCE SCIENTIFIC LABORATORIES	1	714	173	19%	888
ADVANCE MEDICAL OF NAPLES		148	739	83%	887
TAMPA COMMUNITY HOSPITAL		694	192	22%	886
JACKSON HOSPITAL CLINICAL LABORATORY		759	113	13%	872
MEDICAL DNA LABS LLC	2	821	38	4%	861
NEW YORK STATE ELR - NORTH SHORE LONG ISLAND JEWISH HEALTH		813	34	4%	847
URGENT CARE CURE	1	753	85	10%	839
EGLIN AIRFORCE BASE LAB		510	320	39%	830
ASSOCIATED PATHOLOGISTS, LLC	3	678	139	17%	820
FLORIDA HOSPITAL ORLANDO		742	74	9%	816
SANTA ROSA MEDICAL CENTER		566	243	30%	809
CAPSTONE HEALTHCARE		535	271	34%	806
ST VINCENTS CLAY COUNTY		775	26	3%	801
LAB24 INC	3	170	626	78%	799
MINUTECLINIC		717	80	10%	797
NXGEN MDX LLC	3	710	69	9%	782
BARDMOOR LABORATORY	1	673	94	12%	768
BAYFRONT HEALTH SEVEN RIVERS		724	10	1%	734
NEW YORK STATE ELR - NYU HOSPITALS CENTER CLINICAL LABORATORIES		716	16	2%	732
DYNIX DIAGNOSTICS	2	504	202	29%	708
MARTIN MEMORIAL LABORATORY AT ST LUCIE WEST		627	64	9%	691
VAMC ORLANDO		304	384	56%	688
NCH NORTHEAST	5	460	207	31%	672
QUEST	5	174	480	73%	659
THE CENTER FOR URGENT CARE		481	174	27%	655
NONE		283	368	57%	651
TOM LEE COMMUNITY HEALTH CENTER		384	266	41%	650
NORTH FLORIDA PEDIATRICS-TALLAHASSEE		586	46	7%	632
STEWARD REFERENCE LABORATORY		402	230	36%	632
HISTOPATHOLOGY SERVICES, LLC		555	77	12%	632
LEE MEMORIAL HOSPITAL LAB			615	100%	615
CENTRA CARE SAINT CLOUD		551	61	10%	612
SCIONLAB SERVICES LLC	1	580	19	3%	600
PHAROS HEALTH		457	142	24%	599
PATIENTS FIRST - MAHAN DRIVE		164	433	73%	597
CENTRA CARE		370	212	36%	582
MINUTECLINIC LLC		515	63	11%	578
NCH HEALTHCARE SYSTEM MICROBIOLOGY LAB		1	576	100%	577
ARCPOINT LABS OF TAMPA		463	113	20%	576
SUNRISE MEDICAL LABORATORIES	1	400	172	30%	573
MEMORIAL HOSPITAL WEST	1	541	27	5%	569

Data through Oct 6, 2020 verified as of Oct 7, 2020 at 09:25 AM

Data in this report are provisional and subject to change.

Reporting lab	Inconclusive	Negative	Positive	Percent positive	Total
HOLIDAY CVS LLC DBA CVSPHARMACY #5155		538	15	3%	553
MAVERICK LABS		394	154	28%	548
ADVENT HEALTH CENTRA CARE: WATERFORD LAKES		464	83	15%	547
NEW YORK STATE ELR - LENCO MEDICAL LABORATORY		531	16	3%	547
QUEST DIAGNOSTICS - IRVING	10	353	178	33%	541
HOLY CROSS HOSPITAL LABORATORY			522	100%	522
EMERGENCY PHYSICIANS MEDICAL CENTER		2	513	100%	515
UAB HIGHLANDS LABORATORY		506	4	1%	510
EXPRESS GENE MOLECULAR DIAGNOSTIC LABORATORY		2	504	100%	506
CLINICAL REFERENCE LABORATORY		490	16	3%	506
LAB CORP	1	233	267	53%	501
MEDARBOR DIAGNOSTICS	1	2	497	99%	500
SOUTHEAST ALABAMA MEDICAL CENT		451	44	9%	495
CARDIOPATH	1	439	48	10%	488
PREMIER MEDICAL LABORATORY SERVICES		280	198	41%	478
NEW YORK STATE ELR - DEPARTMENT OF CLINICAL LABS		473	5	1%	478
AMELIA EXPRESS CARE		308	151	33%	459
BAPTIST MEDICAL PLAZA AT WEST KENDALL		379	74	16%	453
ECCOLAB GROUP	1	108	341	76%	450
PANCARE OF FLORIDA, INC			445	100%	445
ADVENT HEALTH CENTRA CARE		187	253	58%	440
NCF DIAGNOSTICS & DNA TECHNOLOGIES	11	143	281	65%	435
LABTECH DIAGNOSTIC		241	191	44%	432
EPN URGENT CARE NAPLES		393	31	7%	424
POINT OF CARE TESTING SITE		407	14	3%	421
KD MEDICAL CHOICE LLC		419	1	0%	420
ORLANDO VETERANS AFFAIRS MEDICAL CENTER		112	305	73%	417
COASTAL MED URGENT CARE		102	313	75%	415
JAY HOSPITAL CLINICAL LABORATORY		311	98	24%	409
NITE LITE PEDIATRICS		187	213	53%	400
CLARITY LABS		335	62	16%	397
QUEST DIAGNOSTICS NICHOLS INSTITUTE	5	374	17	4%	396
TEMPUS CLINICAL LABORATORY	1	368	27	7%	396
MICROGEN DX		130	257	66%	387
BAPTIST MEDICAL PLAZA AT COUNTRY WALK		313	70	18%	383
GESSLER CLINIC		99	283	74%	382
MEMORIAL PEMBROKE 24/7 CARE CENTER		285	94	25%	379
BAPTIST MD ANDERSON CANCER CENTER		371	3	1%	374
COASTAL LABORATORIES		302	70	19%	372
DAVITA LABS		338	34	9%	372
NEW YORK STATE ELR - MOUNT SINAI LABORATORY		339	14	4%	353
INFORM DIAGNOSTICS		349	4	1%	353
TENNESSEE DOH - NASHVILLE	2	312	37	11%	351
LABCORP TAMPA	1	53	297	85%	351
FLORIDA MEDICAL CLINIC		242	102	30%	344
BAYA URGENT CARE		3	340	99%	343

Data through Oct 6, 2020 verified as of Oct 7, 2020 at 09:25 AM

Data in this report are provisional and subject to change.

Reporting lab	Inconclusive	Negative	Positive	Percent positive	Total
FLAGLER HOSPITAL	6	20	313	92%	339
GULF COAST MOLECULAR LABORATORIES	10	265	62	18%	337
HENDRY REGIONAL MEDICAL CENTER		102	232	69%	334
ANGEL KIDS PEDIATRICS		296	31	9%	327
VETERANS AFFAIRS MEDICAL CENTER LAB		13	310	96%	323
MOLECULAR INFECTIOUS DISEASES		315	6	2%	321
MINI ER ADULT AND PEDIATRIC URGENT CARE		263	57	18%	320
SELECT REFERENCE LABORATORIES, LLC	1	306	11	3%	318
ACCESS MEDICAL LABS		165	152	48%	317
PENSACOLA PEDIATRICS		263	51	16%	314
HEALTHLINK DIAGNOSTIC LABORATORIES		189	123	39%	312
VENICE REGIONAL MEDICAL CENTER		266	44	14%	310
THERADOC		152	158	51%	310
HOLMES REGIONAL MEDICAL CENTER		4	299	99%	303
BAPTIST MEDICAL PLAZA AT WESTCHESTER		242	58	19%	300
NEW YORK STATE ELR - NEW YORK HOSPITAL LABORATORIES	1	289	9	3%	299
CORE DIAGNOSTIC LABORATORIES LLC		220	75	25%	295
SANTA ROSA MEDICAL CENTER CLINICAL LAB		257	34	12%	291
NEW PLANT CITY FAMILY CARE	1	144	142	49%	287
SMA SPECIALITY MEDICAL LAB		67	219	77%	286
NEW YORK STATE ELR - NEW YORK PRESBYTERIAN HOSPITAL CUMC CLINICAL		269	13	5%	282
NEW YORK STATE ELR - ENZO CLINICAL LABS INC	1	278	3	1%	282
SANFORD REFERENCE LAB		265	11	4%	276
GENUS3		262	12	4%	274
EUROFINS NTD, LLC		241	30	11%	271
ADVENT HEALTH -TAMPA		100	169	63%	269
ST CLOUD REGIONAL MEDICAL CENTER		160	108	40%	268
AUBURN UNIVERSITY MEDICAL CLINIC		207	60	22%	267
FLO-MEDILAB SERVICES		81	184	69%	265
MY CLINICAL LAB		190	72	27%	262
VERITOR		235	27	10%	262
FLORIDA WOMAN CARE LABORATORY LLC		232	26	10%	258
AMERICAN FAMILY CARE PACE		174	81	32%	255
MINUTECLINIC, LLC DBA MINUTECLINIC #4717		250	4	2%	254
GENESIS MEDICAL LABORATORY MIAMI FL.		79	172	69%	251
SEBASTIAN RIVER MEDICAL CENTER		186	62	25%	248
ARCPOINT LABS OF WEST PALM BEACH		2	243	99%	245
HOLIDAY CVS LLC DBA CVS PHARMACY #5154		239	5	2%	244
BAPTIST MEDICAL PLAZA AT MIAMI LAKES		190	52	21%	242
ADVENTHEALTH LAB		2	238	99%	240
VENICE REGIONAL MEDICAL LAB SERVICES		182	57	24%	239
BAPTIST MEDICAL PLAZA AT DORAL URGENT CARE CENTER		180	59	25%	239
PLANTATION BAY REHABILITATION CENTER		233	5	2%	238
JAMES A. HALEY VETERANS MICRO LAB		233	236	100%	236
		4.4.4			
MIDWAY SPECIALTY CARE CENTER	1	17171	Qi i	₹ ₩	/ = -
MIDWAY SPECIALTY CARE CENTER ISPM LABS, LLC DBA CAPSTONE DIAGNOSTICS, LLC	1	144 232	90	38%	235 232

Data through Oct 6, 2020 verified as of Oct 7, 2020 at 09:25 AM

Data in this report are provisional and subject to change.

Reporting lab	Inconclusive	Negative	Positive	Percent positive	Total
ASCEND CLINICAL		227	4	2%	231
SACRED HEART HOSPITAL ON THE GULF		162	65	29%	227
MACDILL AFB 6TH MEDICAL GROUP		219	7	3%	226
BIOCERNA LLC	8	162	55	24%	225
QUALITOX LABORATORIES		96	128	57%	224
MEDSCAN LABORATORY INC		135	87	39%	222
INTERLACHEN PEDIATRICS		216	5	2%	221
UAB UNIVERSITY OF ALABAMA HOSPITAL LAB		212	8	4%	220
BAY PINES VAMC CLINICAL LABORATORY		6	214	97%	220
BAYFRONT HEALTH PORT CHARLOTTE CLINICAL LAB		198	20	9%	218
US BIOTEK LABORATORIES	1	118	98	45%	217
UR MEDICINE LABS- CENTRAL LABORATORY		211	5	2%	216
FLORIDA HOSPITAL WAUCHULA		130	84	39%	214
PRUITT HEALTH-SANTA ROSA		213	1	0%	214
LEHIGH VALLEY GENOMICS			212	100%	212
BOCA BIOLISTICS REFERENCE LABORATORY	2	145	64	30%	211
GOOD SAMARITAN		210			210
BALDWIN PEDIATRICS	1	198	11	5%	210
NCH HEALTHCARE BONITA		146	64	30%	210
MARTIN MEMORIAL MEDICAL CENTER LAB		101	108	52%	209
BIOCEPT		198	11	5%	209
C.W. BILL YOUNG VA MEDICAL CENTER		5	201	98%	206
MID-FLORIDA PATHOLOGY		157	47	23%	204
NORTH OKALOOSA MEDICAL CENTER		129	74	36%	203
SPECIALTY HEALTH AND REHABILITATION CENTER		179	23	11%	202
AMERICA FAMILY CARE		176	25	12%	201
VAMC WEST PALM LAB		5	196	98%	201
BAYFRONT HEALTH BROOKSVILLE		55	141	72%	196
AURORA DIAGNOSTICS BERNHARDT LABORATORIES PATHOLOGY SERVICE		165	28	15%	193
PATHGROUP LABS LLC		89	101	53%	190
LIFE CARE CENTER OF PENSACOLA		188	2	1%	190
DOCTOR'S MEMORIAL HOSPITAL		107	83	44%	190
VAMC GAINESVILLE		2	187	99%	189
FLORIDA HOSPITAL HEARTLAND MED CTR LAKE PLACID		139	49	26%	188
SOLARIS HEALTHCARE PARKWAY	1	184	1	1%	186
LABSTAT		23	163	88%	186
NAVAL HOSPITAL - JACKSONVILLE		33	152	82%	185
RUSKIN HEALTH CENTER		107	77	42%	184
ST JUDE CHILDREN'S RESEARCH HOSPITAL		171	11	6%	182
FAST TRACK URGENT CARE CENTER - CARROLLWOOD			182	100%	182
UNIVERSITY OF ALABAMA		178	4	2%	182
FAST TRACK URGENT CARE CENTER		1	179	99%	180
GARCIA CLINICAL LABORATORY		1	177	99%	178
BAYCARE HEALTH SYSTEM		2	176	99%	178
BAPTIST MEDICAL PLAZA AT TAMIAMI TRAIL		124	53	30%	177
DYNIX DIAGNOSTIX		164	10	6%	174
SPARROW HEALTHCARE	2	29	143	82%	174

Data through Oct 6, 2020 verified as of Oct 7, 2020 at 09:25 AM

Data in this report are provisional and subject to change.

Reporting lab	Inconclusive	Negative	Positive	Percent positive	Total
ASAP LAB LLC		95	78	45%	173
ADVENT HEALTH CARE CENTER CELEBRATION		164	7	4%	171
COMMUNITY HEALTH NORTHWEST FLORIDA	3	139	28	16%	170
MACDILL AFB HOSPITAL		151	19	11%	170
BUREAU OF CLINICAL LABORATORIES		138	31	18%	169
SANTA ROSA CENTER FOR REHABILITATION AND HEALING		166	2	1%	168
NEO GENOMICS - FORT MYERS	1	162	4	2%	167
AVELLINO LAB USA, INC	1	158	4	2%	163
LIFEBRITE	1	53	109	67%	163
BAYSHORE DIAGNOSTICS		140	19	12%	159
WUESTHOFF REF LABORATORY			158	100%	158
GENESIS LABORATORY MANAGEMENT	1	100	52	34%	153
Community_Health		139	13	9%	152
LEHIGH REGIONAL MEDICAL CENTER LAB		130	20	13%	150
FISHERMENS HOSPITAL CLINICAL LAB		143	5	3%	148
HEALTH FIRST-HOLMES REGIONAL		1	147	99%	148
BAPTIST HEALTH URGENT CARE AT PINECREST		125	22	15%	147
BAPTIST HEALTH SOUTH FLORIDA		4	143	97%	147
BAPTIST HEALTH URGENT CARE AT UNIVERSITY CENTRE		128	16	11%	144
BAYFRONT HEALTH PUNTA GORDA CLINICAL LABORATORY		137	6	4%	143
ADVENT HEALTH CENTRA CARE PALM COAST		3	140	98%	143
FLORIDA CLINICAL LABORATORY-BIOREFERENCE LABORATORIES		50	92	65%	142
FULGENT GENETICS	2	109	31	22%	142
ADVENTHEALTH CENTRA CARE WESLEY CHAPEL			139	100%	139
WILLISTON CARE CENTER		138			138
ENGLEWOOD HEALTHCARE AND REHABILITATION CENTER		135			135
NORTHWEST FLORIDA COMMUNITY HOSPITAL	1	6	128	95%	135
IRL MARKET LAB ALACHUA		104	31	23%	135
PORT ST LUCIE REHABILITATION AND HEALTHCARE		98	35	26%	133
BAY MEDICAL CENTER SACRED HEART HEALTH SYSTEM		68	65	49%	133
SOLARIS DIAGNOSTICS		13	120	90%	133
AMERICAN PATHOLOGY PARTNERS		132	1	1%	133
USAFSAM/PHE		49	83	63%	132
INTEGRATED REGIONAL LABORATORIES		119	12	9%	131
VAMC BAY PINES		1	129	99%	130
MEMPHIS PATHOLOGY LABORATORY	1	124	5	4%	130
BAPTIST MEDICAL PLAZA AT CORAL GABLES URGENT CARE	_	111	19	15%	130
ADVENTHEALTH CENTRA CARE OVIEDO		62	67	52%	129
BMHSI-AEL MICROBIOLOGY LABORATORY	2	102	25	19%	129
ROSEN MEDICAL CENTER	-	116	13	10%	129
KEYSTONE REHAB		129	10	2070	129
NEW YORK STATE ELR - EMPIRECITY LABORATORIES		115	13	10%	128
ADVENTHEALTH CENTRA CARE ALTAMONTE SPRINGS		77	51	40%	128
STAGEZERO LIFE SCIENCES INC		117	11	9%	128
MANOR AT BLUEWATER BAY		126	11	3/0	126
181/ 1185/15 / N. EJENJE 88/ N.E.N. 127/ 1		120			TZ0
ELLENTON URGENT CARE			126	100%	126

Data through Oct 6, 2020 verified as of Oct 7, 2020 at 09:25 AM

Data in this report are provisional and subject to change.

Reporting lab	Inconclusive	Negative	Positive	Percent positive	Total
PROTEUS MOLECULAR AND CLINICAL LAB	1	104	20	16%	125
BAPTIST MEDICAL PLAZA AT PALMETTO BAY		101	23	19%	124
BLOCK, NATION, CHASE, AND SMOLEN FAMILY MEDICINE		98	25	20%	123
EMERALD SHORES HEALTH & REHABILITATION		87	36	29%	123
LIFE CARE CENTER OF ALTAMONTE SPRINGS		102	20	16%	122
Quest Diag Unspecifd		82	40	33%	122
PALM BEACH COUNTY HEALTH DEPT LAB	1	119	2	2%	122
BAPTIST MEDICAL PLAZA AT DAVIE URGENT CARE CENTER		95	27	22%	122
BAPTIST MEDICAL PLAZA AT BRICKELL		103	19	16%	122
TIDE LABORATORIES		106	15	12%	121
CONSULATE HEALTHCARE OF KISSIMMEE		120	1	1%	121
VAMC LAKE CITY		52	68	57%	120
PARKVIEW HEALTH		120			120
POINT OF CARE		57	63	53%	120
BAPTIST MEDICAL PLAZA AT PEMBROKE PINES		101	18	15%	119
USA HEALTH UNIVERSITY HOSPITAL CLINICAL LABORATORY		117	2	2%	119
BAYFRONT		75	43	36%	118
DEPARTMENT OF VETERANS AFFAIRS JAMES A. HALEY VETERANS HOSPITAL			117	100%	117
REFUAH HEALTH CENTER LABORATORY		114	3	3%	117
EMERALD COAST URGENT CARE, LLC		67	49	42%	116
THE MANOR AT CARPENTERS		110	5	4%	115
FAWCETT MEMORIAL HOSPITAL-LAB		39	74	65%	113
ALLIED HEALTH FORT PIERCE		112			112
MILLENNIUM LAB SERVICES			112	100%	112
MEDICAL DIAGNOSTICS LABORATORIES,INC		18	93	84%	111
LEON MEDICAL CENTER		7	104	94%	111
CENTRACARE		7	103	94%	110
QDX PATHOLOGY SERVICES		52	58	53%	110
ADVENTHEALTH CENTRA CARE LAKE MARY		50	60	55%	110
HOSPITAL FOR SPECIAL SURGERY		108	1	1%	109
CVS PHARMACY NO 7881		106	1	1%	107
MINI ER AND URGENT CARE		62	45	42%	107
BAPTIST HEALTH URGENT CARE AT KENDALL LAKES		85	21	20%	106
LABORATORY SPECIALISTS OF MICHIGAN		19	87	82%	106
NIGHT LITE PEDIATRICS WINTER GARDEN		88	18	17%	106
MACDILL AIR FORCE BASE		91	14	13%	105
NAPLES URGENT CARE		86	19	18%	105
GENETWORKX		15	90	86%	105
UNKNOWN - BAD FACILITY CODE		32	71	69%	103
ACCU REFERENCE MEDICAL LAB			103	100%	103
ADVENTHEALTH CENTRA CARE		6	97	94%	103
ST. JAMES BAY HEALTH AND REHABILITATION CENTER		101			101
GENE BY GENE		37	62	63%	99
EMERALD COAST URGENT CARE		68	31	31%	99
MIAMI VA HEALTHCARE SYSTEM			98	100%	98
HEALTH CENTERS AT BRENTWOOD		96	1	1%	97

Data through Oct 6, 2020 verified as of Oct 7, 2020 at 09:25 AM

Data in this report are provisional and subject to change.

Reporting lab	Inconclusive	Negative	Positive	Percent positive	Total
FHMG-FLORIDA HOSPITAL MEDICAL GROUP		83	14	14%	97
ROSEWOOD HEALTHCARE & REHABILITATION CENTER		96	1	1%	97
CAYUGA MEDICAL CENTER AT ITHACA		93	3	3%	96
ADVENT HEALTH CENTRA CARE LONGWOOD		15	81	84%	96
UNIVERSITY MEDICAL CENTER SUITES		84	11	12%	95
FLORIDA COMMUNITY HEALTH CENTERS INC			94	100%	94
DIAGNOSTIC SOLUTIONS		3	91	97%	94
MALABAR/ADVENT CENTRA CARE			92	100%	92
ORLANDO HEALTH EMERGENCY DEPARTMENT		86	6	7%	92
SYNERGY DIAGNOSTIC LABORATORY		83	7	8%	90
LONGWOOD HEALTH AND REHABILITATION CENTER		87	3	3%	90
BAY VIEW HEALTHCARE		71	19	21%	90
AMERICAN FAMILY CARE		14	76	84%	90
BIOREFERENCE LABORATORIES	1	40	49	54%	90
SIPARADIGM, DIAGNOSTIC INFORMATICS		88	2	2%	90
PPC-LAB EDI ORCHARD BI		84	5	6%	89
PARAMOUNT URGENT CARE - ORLANDO		67	22	25%	89
BAY BREEZE SENIOR LIVING AND REHABILITATION CENTER		87			87
ALLSOUTH URGENT CARE			87	100%	87
AVERO DIAGNOSTICS		63	24	28%	87
PACIFIC ANALYTICS			86	100%	86
AMERICAN RESEARCH LABS		4	82	95%	86
ADVENTHEALTH CENTRA CARE CARROLLWOOD		1	84	99%	85
ST ANDREWS SKILLED NURSING & REHAB		85			85
HEART OF FLORIDA REGIONAL MED CTR		29	55	65%	84
MEDFAST URGENT CARE			84	100%	84
BOND CLINIC		32	52	62%	84
CENTRAL FLORIDA HEALTH CARE		46	38	45%	84
TREE HOUSE PEDIATRICS		66	18	21%	84
GATEWAY/ADVENT CENTRA CARE		1	82	99%	83
MORTON PLANT HOSPITAL			81	100%	81
NORTH FLORIDA PEDIATRICS-LAKE CITY		6	74	93%	80
PARAMOUNT URGENT CARE - OVIEDO		51	28	35%	79
BAYFRONT HEALTH PORT CHARLOTTE		22	57	72%	79
CENTRA CARE - SOUTH ORANGE		30	49	62%	79
ELLENTON PEDIATRICS		75	4	5%	79
PALM BAY HOSPITAL		2	77	97%	79
VAMC			78	100%	78
BAYFRONT HEALTH ER PINELLAS PARK		45	33	42%	78
TITUSVILLE/ADVENT CENTRA CARE			77	100%	77
HEALTHLINK DIAGNOSTIC LABORATORIES INC		52	25	32%	77
FAST TRACK URGENT CARE CENTER - RIVERVIEW			77	100%	77
REHABILITATION CENTER AT PARK PLACE		76			76
UNITED CLINICAL LABORATORIES		75	1	1%	76
DYNAMIC MEDICAL USA			76	100%	76
TRADITION MEDICAL CENTER LABORATORY		47	29	38%	76
ADVENTHEALTH CENTRA CARE SANFORD		26	50	66%	76

Data through Oct 6, 2020 verified as of Oct 7, 2020 at 09:25 AM

Data in this report are provisional and subject to change.

Reporting lab	Inconclusive	Negative	Positive	Percent positive	Total
BAPTIST HEALTH URGENT CARE AT WESTON		68	8	11%	76
LABORATORY CORP OF AMERICA	2	29	44	59%	75
DEVANSH LAB WERKS INC		64	11	15%	75
NITE LITE PEDIATRICS – JACKSONVILLE		75			75
PROVIDENCE HOSPITAL LABORATORY		71	4	5%	75
NAVY HOSPITAL			75	100%	75
WALGREENS COVID-19 TESTING		70	4	5%	74
NOAH CLINICAL LABORATORY		63	11	15%	74
DAVITA LABORATORY SERVICES		59	14	19%	73
CONSULATE HEALTH CARE – LAKE MARY		72	1	1%	73
FAST TRACK URGENT CARE CENTER - WESTCHASE			73	100%	73
MAYO CLINIC LABS - ROCHESTER MAIN CAMPUS		71	2	3%	73
HOLY CROSS HOSPITAL		1	72	99%	73
NORTH FLORIDA/SOUTH GEORGA VETERANS HEALTH SYSTEM			73	100%	73
SUNCOAST PATHOLOGY ASSOCIATES		66	6	8%	72
LABCORP OF AMERICA	2	32	37	52%	71
AMMON LABS		61	10	14%	71
Highlands Regional Hospital		63	7	10%	70
QPS, LLC		69	1	1%	70
NEW YORK STATE ELR - KALEIDA HEALTH CENTER FOR LABORATORY		66	4	6%	70
MINUTECLINIC DIAGNOSTIC OF RHODE ISLAND, LLC #729		68	2	3%	70
OAKS OF KISSIMMEE HEALTH AND REHABILITATION CENTER		70			70
GRAVITY DIAGNOSTICS		25	45	64%	70
325TH MEDICAL GROUP		19	51	73%	70
ADVENTHEALTH CENTRA CARE BRANDON		16	54	77%	70
COMMUNITY HEALTH CENTERS OF PINELLAS, INC.		2	67	97%	69
FLORIDA GULF COAST UNIVERSITY			69	100%	69
SMA SPECIALTY MEDICAL LAB		2	67	97%	69
INTEGRITY LABORATORIES, LLC		5	64	93%	69
VAVA PARTNERS LLC		8	61	88%	69
CAPE CANAVERAL HOSPITAL			68	100%	68
FINLAY CLINICAL LABORATORY		24	44	65%	68
CENTRA CARE HUNTER'S CREEK		30	38	56%	68
QUEST INFECTIOUS DISEASE	1	63	4	6%	68
AEL- MEMPHIS		17	50	75%	67
NEW YORK STATE ELR - MONTEFIORE MEDICAL CENTER LABORATORIES - MOSES		60	7	10%	67
MEADOWCREST FAMILY PHYSICIANS		63	4	6%	67
CAREFAST MURABELLA		65	2	3%	67
MOBILE INFIRMARY MED CENTER PATH LAB		59	8	12%	67
PINES OF SARASOTA GARDEN		66			66
TGH		1	65	98%	66
UNIVERSITY OF WEST FLORIDA STUDENT HEALTH SERVICES		34	32	48%	66
BAPTIST HEALTH URGENT CARE MIAMI BEACH		55	11	17%	66
PERSONALIZED GENETIC TESTING			65	100%	65
PHYSICIANS REGIONAL WALK-IN		53	11	17%	64
QUEST DIAGNOSTIC CLINICAL LABORATORIES		58	6	9%	64
QUEST DIAGNOSTIC CEINICAE EABORATORIES			•	• , ,	0 .

Data through Oct 6, 2020 verified as of Oct 7, 2020 at 09:25 AM

Data in this report are provisional and subject to change.

Reporting lab	Inconclusive	Negative	Positive	Percent positive	Total
MED FAST URGENT CARE CENTER			64	100%	64
SARAPATH DIAGNOSTICS			64	100%	64
HURLBURT FIELD CLINIC		25	38	60%	63
ADVANCED LAB		59	4	6%	63
JW PLASTIC SURGERY		53	10	16%	63
VALENCIA HILLS HEALTH AND REHABILITATION CENTER		60	2	3%	62
EXPRESS GENE MOLECULAR DIAGNOSTICS LABORATORY		1	61	98%	62
SUNCOAST COMMUNITY HEALTH CENTERS PEDIATRICS		17	44	72%	61
SANTA ROSA MEDICAL GROUP - DR MICHAEL BARBER		44	17	28%	61
MORTON PLANT HOSPITAL/LAB		1	60	98%	61
FLORIDA HOSPITAL MEDICAL GROUP		51	10	16%	61
CAREMOUNT MEDICAL - PATHOLOGY		60			60
EXACT SCIENCES LABORATORIES, LLC		15	45	75%	60
MINUTECLINIC DIAGNOSTIC OF MICHIGAN, PC #8029		59	1	2%	60
NEW YORK STATE ELR - WADSWORTH HEALTH CENTER		56	3	5%	59
CBS LABORATORY		1	58	98%	59
BAPTIST HEALTH MEDICAL PLAZA AT CORAL SPRINGS		51	8	14%	59
ARTHREX MEDICAL CENTER		34	25	42%	59
BAYCARE LAB		1	57	98%	58
NEW YORK STATE ELR - WHITE PLAINS HOSPTIAL CENTER LAB		58			58
BROWARD HEALTH MEDICAL CENTER		3	54	95%	57
NEIGHBORHOOD MEDICAL CENTER		54	3	5%	57
SOUTH BALDWIN REGIONAL MEDICAL CENTER		54	3	5%	57
HEALTH FIRST-PALM BAY		1	56	98%	57
LABCORP BIRMINGHAM	1	6	50	88%	57
RCA LABORATORY SERVICES NEW YORK ELR		25	31	55%	56
WIMAUMA COMMUNITY HEALTH CENTER		41	15	27%	56
BAPTIST PRIMARY CARE MANDARIN PEDIATRICS	1	55			56
INTERNAL LAB		50	6	11%	56
GRAVITY DIAGNOSTICS, LLC		14	42	75%	56
SEASIDE HEALTH AND REHABILITATION CENTER		1	54	98%	55
MILLENIUM PHYSICIANS GROUP		1	54	98%	55
VA MEDICAL CENTER		7	48	87%	55
ADVENTHEALTH CENTRA CARE WINTER PARK		10	45	82%	55
JEFFERY WEINZWEIG		2	53	96%	55
VISTA		6	49	89%	55
UNIVERSITY HEALTH SYSTEM INC		50	5	9%	55
ADVENTHEALTH CENTRA CARE DAYTONA BEACH		33	21	39%	54
TYNDALL AFB		36	17	32%	53
PPD	2	46	5	9%	53
LONGWOOD FAMILY PRACTICE	_	50	3	6%	53
BAPTIST HEALTH URGENT CARE AT SAWGRASS		46	7	13%	53
NCF DIAGNOSTICS & DNA TECHNOLOGIES LAB		26	27	51%	53
BENTON PEDIATRICS INC		39	14	26%	53
FAST TRACK URGENT CARE CENTER - SOUTH TAMPA		- 30	52	100%	52
BAYFRONT HEALTH ER CITRUS HILLS		49	3	6%	52
CLINICAL PATHOLOGY LABS		1	50	98%	51

Data through Oct 6, 2020 verified as of Oct 7, 2020 at 09:25 AM

Data in this report are provisional and subject to change.

Reporting lab	Inconclusive	Negative	Positive	Percent positive	Total
SARASOTA CO. HEALTH DEPT # 58		40	11	22%	51
CENTRAL BALDWIN IMMEDIATE CARE & FAMILY PRACTICE		38	13	25%	51
SANFORD LABORATORIES		44	7	14%	51
OPTUM LABS LLC		5	46	90%	51
NEW YORK STATE ELR - STONY BROOK UNIVERSITY MEDICAL CENTER		47	4	8%	51
LAB CORP TAMPA		2	48	96%	50
FAST TRACK URGENT CARE CENTER - BRANDON			50	100%	50
CITRUS HEALTH AND REHAB		32	18	36%	50
QUEST TAMPA (NEW YORK ELR)		38	12	24%	50
GENESIS DIAGNOSTICS			50	100%	50
CITRUS MEMORIAL HEALTH SYSTEM LAB		2	48	96%	50
BRIDGEWATER PARK HEALTH AND REHAB		50			50
SIGNATURE HEALTHCARE OF NORTH FLORIDA		49	1	2%	50
NEW YORK STATE ELR - UNIVERSITY HOSPITAL, STONY BROOK SOUTHAMPTON		48	1	2%	49
NXGEN MDX		19	30	61%	49
MILLER BIOCONNECT		43	6	12%	49
P4 DIAGNOSTIX LABORATORY NETWORK		1	48	98%	49
BAY CENTER HURRICANE SHELTER		48			48
HUNTSVILLE HOSPITAL LABORATORY		38	10	21%	48
SOUTH GEORGIA MEDICAL CENTER		41	7	15%	48
WOMEN'S CARE FLORIDA LABORATORY		46	2	4%	48
DOCTOR'S IN HOUSE LABORATORY		10	38	79%	48
PARAMOUNT URGENT CARE - WINDERMERE		36	12	25%	48
ADVENTHEALTH CENTRA CARE DELAND		2	46	96%	48
VHA PUBLIC HEALTH REFERENCE LABORATORY- PALO ALTO		27	20	43%	47
NADAL PEDIATRICS - VICTORIA STREET (3385)		31	16	34%	47
CAREFAST+		41	6	13%	47
VIERA HOSPITAL			47	100%	47
UNIVERSITY OF MIAMI		1	46	98%	47
BAYA PHARMACY			46	100%	46
NEW YORK STATE ELR - WESTCHESTER MEDICAL CENTER		45	1	2%	46
H LEE MOFFITT CANCER CENTER MICRO		46			46
SUNCOAST OPTIMAL WELLNESS		3	43	93%	46
EAST MANATEE FAMILY	1	1	44	96%	46
ARCPOINT LABS OF ORANGE PARK		44	2	4%	46
SOUTH BALDWIN MEDICAL CENTER GULF SHORES		37	9	20%	46
ST. CLOUD MEDICAL GROUP		46			46
INTERLAB		1	44	98%	45
CLIFFORD CHESTER SIMS VA NURSING HOME		44	1	2%	45
Point of Care Testing		24	21	47%	45
SOUTHPORT SQUARE HARBOUR HEALTH		45			45
LIFE CARE CENTER OF OCALA		45			45
ST VINCENT'S BIRMINGHAM LABORATORY		44	1	2%	45
SPECTOR SCIENTIFIC LAB		2	43	96%	45
NORTH PORT REHAB, LLC		45			45
EGLIN REGIONAL MEDICAL CENTER		6	39	87%	45
QUICK CARE MED PL CR		44			44

Data through Oct 6, 2020 verified as of Oct 7, 2020 at 09:25 AM

Data in this report are provisional and subject to change.

Reporting lab	Inconclusive	Negative	Positive	Percent positive	Total
ALLIANCE OF PHYSICIANS AGAINST COVID-19			44	100%	44
LABFIRST - DEPARTMENT OF PATHOLOGY		43	1	2%	44
LAB CORP RTP	1	3	40	91%	44
SUNPATH-MDL	2	18	24	55%	44
VILLAGE DOCTORS		35	9	20%	44
SEMINOLE COUNTY HEALTH DEPARTMENT		42	1	2%	43
QUEST DIAGNOSTICS-N ST PETERSBURG-5TH			43	100%	43
LAB PLUS, LLC AT SAINT THOMAS WEST HOSPITAL		33	10	23%	43
BRANCH MEDICAL CLINIC			43	100%	43
SANDY RIDGE CENTER FOR REHABILITATION AND HEALING		42	1	2%	43
APP-UNIPATH, LLC		42	1	2%	43
CHILDREN'S HOSPITAL OF ALABAMA		42			42
FAST TRACK URGENT CARE CENTER - WESLEY CHAPEL			42	100%	42
HIGHLANDS MEDICAL CENTER		41	1	2%	42
BAYFRONT HEALTH SPRING HILL		9	33	79%	42
BREVARD HEALTH ALLIANCE			42	100%	42
ALLIANCE PEDIATRICS		24	18	43%	42
CENTRA CRARE POINCIANA		19	22	54%	41
FLORIDA HOSPITAL NEW SMYRNA		4	37	90%	41
GOLDEN GATE FAMILY CLINIC		1	40	98%	41
NEW YORK STATE ELR - QUEST DIAGNOSTICS NICHOLS		39	2	5%	41
LUTHERAN HAVEN		41	_	3,0	41
GENPATH		, _	40	100%	40
ADVENT HEALTH CENTRA CARE- KID'S CARE		36	4	10%	40
NEW YORK STATE ELR - CATHOLIC HEALTH SYSTEM DEPT LABORATORY		39	1	3%	40
PRIDE DIAGNOSTICS		24	16	40%	40
DIAGNOSTIC LABORATORY OF OKLAHOMA		34	5	13%	39
QUOTIENT SCIENCES		0 -1	39	100%	39
CLINICAL RESEARCH SEQUENCING PLATFORM		8	31	79%	39
MEDICAL DIAGNOSTIC LAB		2	36	95%	38
ANGEL KIDS PEDIATRICS-BEACH BLVD		33	5	13%	38
CONSULATE HEALTH CARE OF WINTER HAVEN		38	<u> </u>	13/0	38
PRIMARY CARE OF THE TREASURE COAST		27	11	29%	38
NEW YORK STATE ELR - NEW YORK CITY DEPARTMENT OF HEALTH & MENTAL		35	2	5%	37
ANGEL KIDS PEDIATRICS-BARTRAM PARK		36	1	3%	37
					37
CAPITAL REGIONAL MEDICAL CENTER		2	35	95% 3%	37
NEW YORK STATE ELR - WILSON MEMORIAL REGIONAL MEDICAL CENTER CENTRA CARE – AZALEA PARK		36	1		
		26	37	100%	37
ASSOCIATED CLINICAL LABORATORIES		36	1	3%	37
HEALTH FIRST CAPE CANAVERAL HOSPITAL		00	37	100%	37
FINLAY CLINICAL LABORATORY INC		26	11	30%	37
ADVENTHEALTH CENTRA CARE LEE ROAD		20	17	46%	37
PCB CLINIC		22	14	39%	36
MIAMI BEACH COMMUNITY HEALTH CENTER			36	100%	36
ARCADIA HEALTH AND REHABILITATION CENTER		36		•	36
ADVENTHEALTH MEDICAL GROUP		34	2	6%	36
OUT OF STATE		18	18	50%	36

Data through Oct 6, 2020 verified as of Oct 7, 2020 at 09:25 AM

Data in this report are provisional and subject to change.

Reporting lab	Inconclusive	Negative	Positive	Percent positive	Total
NORTH FLORIDA PEDIATRICS		3	33	92%	36
BAPTIST PRIMARY CARE		21	15	42%	36
IRL		4	31	89%	35
COCOA BEACH/ADVENT CENTRA		5	30	86%	35
ADVENTHEALTH PALM COAST			35	100%	35
ARCPOINT LABS - BIRMINGHAM		29	6	17%	35
QUEST DIAGNOSTICS NICHOLS INSTITUTE- LPP		3	31	91%	34
AMELIA MEDICAL CARE			34	100%	34
SCOTT LAKE HEALTH AND REHABILITATION CENTER		34			34
EXPERTUS LABORATORIES INC		13	21	62%	34
QUEST DIAGNOSTICS INC.		3	31	91%	34
LAB			34	100%	34
LIFE CARE CENTER OF HILLIARD		30	4	12%	34
BAYSIDE HEALTH AND REHABILITATION CENTER		34			34
SOLARIS NORTH NAPLES		34			34
NEW YORK STATE ELR - NEWYORK-PRESBYTERIAN/QUEENS DIAGNOSTIC		32	1	3%	33
DESOTO MEMORIAL HOSPITAL LAB			33	100%	33
UNITED LABORATORY SERVICE		17	16	48%	33
SMA LAB		4	29	88%	33
KENDALL REGIONAL MEDICAL CENTER LAB	3		30	91%	33
CENTRA CARE KIDS WINTER PARK			32	100%	32
ADVENT HEALTH CENTRA CARE- AZALEA PARK		31	1	3%	32
ORLANDO HEALTH AND REHAB CENTER			32	100%	32
ROLLINS COLLEGE WELLNESS CENTER		5	27	84%	32
RASHDA ALBIBI M.D. P.A.		30	2	6%	32
SOFT CELL LABORATORIES		30	2	6%	32
JAMES A. HALEY VETERANS' HOSPITAL			32	100%	32
ST FRANCIS HOSPITAL		26	6	19%	32
POINT WASHINGTON MEDICAL CLINIC			31	100%	31
MEDIPATH			31	100%	31
QUEST DIAGNOSTIC INC	1	4	26	84%	31
QUEST DIAGNOSTICS-VERO BEACH-37TH ST		31			31
NITE LITE PEDIATRICS - PORT ST. LUCIE		25	6	19%	31
NEXT MOLECULAR ANALYTICS		1	30	97%	31
EMERALD COAST HOSPICE		31			31
ADVENT HEALTH CENTRA CARE - EAST ORLANDO		10	21	68%	31
VA		15	16	52%	31
MEDONE URGENT CARE CENTER		2	29	94%	31
ST. MARYS MEDICAL CENTER		1	30	97%	31
FHMG LAKE MARY PEDS		29	1	3%	30
LABCORP - MIAMI		4	26	87%	30
PRMG - EAST NAPLES		23	7	23%	30
ADVENT HEALTH FISH MEMORIAL		2	28	93%	30
MANOR AT CARPENTERS		28	2	7%	30
NEW YORK STATE ELR - ERIE COUNTY MEDICAL CTR CLINICAL LABS		30			30
NORTH SHORE UNIVERSITY HOSPITAL LABORATORY		28	2	7%	30
			30	100%	30

Data through Oct 6, 2020 verified as of Oct 7, 2020 at 09:25 AM

Data in this report are provisional and subject to change.

Reporting lab	Inconclusive	Negative	Positive	Percent positive	Total
AHSE ROP		29	1	3%	30
PRIMECARE OF DOTHAN		21	9	30%	30
ST VINCENTS MEDICAL CENTER RIVERSIDE NURSING		4	25	86%	29
LECONTE MEDICAL CENTER LAB		23	6	21%	29
SPECIALITY LABORATORIES,INC		26	3	10%	29
WESTMINSTER ST AUGUSTINE		29			29
PALM GARDEN OF WINTER HAVEN		16	13	45%	29
P4CLINICAL P4CLINICAL	3	2	24	83%	29
WUESTHOFF MEMORIAL HOSPITAL			29	100%	29
DOH-WEST PALM BEACH BRANCH LABORATORY			28	100%	28
MOLECULAR TESTING LABS			28	100%	28
BAPTIST HEALTH EXPRESS CARE AT COUNTRY WALK		21	7	25%	28
MD LABS		11	17	61%	28
GENEDX		22	6	21%	28
ADVENTHEALTH CENTRA CARE CITRUS PARK			28	100%	28
ALTAMONTE PEDIATRIC ASSOCIATES		28			28
PARRISH MEDICAL CENTER		1	27	96%	28
ACCURATE DIAGNOSTIC LAB		27	1	4%	28
UNIVERSITY OF MIAMI HEPATOLOGY DIAGNOSTIC LABORATORY			28	100%	28
CENTRA CARE CONWAY			27	100%	27
FHMG_CTR FOR SENIOR HEALTH		22	5	19%	27
MINUTECLINIC DIAGNOSTIC OF SOUTH CAROLINA, LLC		26	1	4%	27
CENTRA CARE- WINTER GARDEN		3	24	89%	27
Diatherix Laboratories, LLC		14	13	48%	27
BROWARD HEALTH CORAL SPRINGS EPIDEMIOLOGY DEPT			27	100%	27
JAMES A HALEY VETERAN'S HOSPITAL			27	100%	27
NEW YORK STATE ELR - ROCHESTER GENERAL HOSPITAL LABORATORY		26	1	4%	27
SOLARIS HEALTHCARE IMPERIAL		27			27
SUNCOAST LABS			27	100%	27
AMEERAH LABS			26	100%	26
ST. ANTHONY'S HOSPITAL			26	100%	26
MONCRIEF ARMY HEALTH CLINIC			26	100%	26
OAKTREE HEALTHCARE			26	100%	26
CDC		17	9	35%	26
DOCTORS MEMORIAL FAMILY MEDICINE			26	100%	26
NEW YORK STATE ELR - LENOX HILL HOSPITAL		23	3	12%	26
POPLAR HEALTHCARE PLLC	1	10	15	58%	26
PRECISION HEALTH SOLUTIONS LAB		2	23	92%	25
BIOREFERENCE LABORATORIES, INC.		12	13	52%	25
VISITING PHYSICIANS ASSOCIATION LABORATORY		23	2	8%	25
MEDICAL VB		25			25
MOLECULAR DIAGNOSTICS		1	24	96%	25
NEW YORK STATE ELR - QUEST DIAGNOSTICS INCORPORATED		22	3	12%	25
IPSUM DIAGNOSTICS			25	100%	25
FLORIDA DEPARTMENT OF HEALTH IN POLK COUNTY		25			25
DOH		13	12	48%	25
LABORATORY DYNAMICS		20	4	17%	24

Data through Oct 6, 2020 verified as of Oct 7, 2020 at 09:25 AM

Data in this report are provisional and subject to change.

Reporting lab	Inconclusive	Negative	Positive	Percent positive	Total
TRUGENX		1	23	96%	24
DIAMOND RIDGE		24			24
MEDONE URGENT CARE AT ST. AUGUSTINE		1	23	96%	24
CONNECTICUT DEPARTMENT OF HEALTH		22	2	8%	24
PATRICK AIR FORCE BASE		1	23	96%	24
NEW YORK STATE ELR - SARATOGA HOSPITAL LABORATORY		23	1	4%	24
WELLNOW URGENT CARE PC		24			24
WELLNOW URGENT CARE		23	1	4%	24
UNIVERSITY ALABAMA		23			23
THE TERRACE OF JACKSONVILLE		3	20	87%	23
BIODESIX, INC.		19	4	17%	23
EAST ALABAMA MEDICAL CENTER LABORATORY		17	6	26%	23
MAGNOLIA DIAGNOSTIC		1	22	96%	23
BIOFIRE		7	16	70%	23
LAKELAND REGIONAL HEALTH LAKE MIRIAM		5	18	78%	23
AVENTIS BIO-SERVICES CTL		23			23
HEALTH FIRST-VIERA HOSPITAL		1	22	96%	23
ADVENT HEALTH NEW SMYRNA BEACH			23	100%	23
ADVENTHEALTH CENTRA CARE UNIVERSITY		2	21	91%	23
MD 365 MEDICAL CARE PLLC		23			23
FIRST CHOICE URGENT CARE			23	100%	23
BAYFRONT MEDICAL		18	5	22%	23
JACKSON HEALTH SYSTEM		1	21	95%	22
PLANTATION BAY REHAB FACILITY		21	1	5%	22
EGL GENETIC DIAGNOSTICS		1	21	95%	22
ST. JOSEPH'S HOSPITAL NORTH			22	100%	22
MOBILE DIVISION LABORATORY		7	15	68%	22
MINUTECLINIC DIAGNOSTIC OF RHODE ISLAND, LLC #1544		21	1	5%	22
PENNSYLVANIA DEPT OF HEALTH		19	3	14%	22
LEE MEMORIAL HEALTH PARK LAB			22	100%	22
LABORATORY OF FLORIDA			22	100%	22
SIGNATURE HEALTHCARE AT THE COURTYARD		20	2	9%	22
COASTAL URGENT CARE		11	11	50%	22
BROAD INSTITUTE CLINICAL SEQUENCING RESEARCH PLATFORM	1	19	2	9%	22
EMPIRE CITY LABORATORIES INC		2	19	90%	21
SUNQUEST		3	18	86%	21
SENIOR HEALTH OF WINTER PARK DUNDEE		21			21
STARKE FAMILY MEDICAL CENTER		19	2	10%	21
TROY REGIONAL MEDICAL CENTER		13	8	38%	21
WUESTHOFF MEDICAL CENTER-MELBOURNE			21	100%	21
CLEVELAND CLINIC FOUNDATION		11	10	48%	21
ST. CLOUD HOSPITAL		20	1	5%	21
NEW YORK STATE ELR - BRONX LEBANON HOSPITAL-MEDICAL CENTER		20	1	5%	21
SUNTREE INTERNAL MEDICINE		20			20
PECONIC BAY MEDICAL CENTER LABORATORY		16	4	20%	20
2					
MAYO CLINIC LABS - ROCHESTER SUPERIOR DRIVE		2	18	90%	20

Data through Oct 6, 2020 verified as of Oct 7, 2020 at 09:25 AM

Data in this report are provisional and subject to change.

Reporting lab	Inconclusive	Negative	Positive	Percent positive	Total
DOCTORS MEMORIAL HOSPITAL		9	11	55%	20
MINUTECLINIC #4760		20			20
ASSOCIATED PATHOLOGISTS		16	4	20%	20
THE CHAPPEL GROUP RESEARCH		20			20
ADVENTIST HEALTH SYSTEM FLORIDA		20			20
QUEST DIAGNOSTICS NICHOLS INSTITUTE - SJC (LPP)		15	5	25%	20
HUNT CLUB PEDIATRIC ASSOCIATES, P.A.		13	7	35%	20
MAKO MEDICAL LABORATORIES		3	17	85%	20
ISLAND COAST PEDIATRICS PA		19	1	5%	20
MED HEALTH SERVICES		18	1	5%	19
LAB INTERMARKET FACILITY LAB		1	18	95%	19
PHYSICIANS PRIMARY CARE		19			19
INTEGRATED REGIONAL LABORATORIES - LARGO			19	100%	19
BAPTIST HEALTH EXPRESS CARE AT KEY BISCAYNE		15	4	21%	19
PALO ALTO VA MEDICAL CENTER		1	18	95%	19
ORLANDO HEALTH EMERGENCY DEPARTMENT AND MEDICAL		19			19
HEALTHY MINORS, LLC.		19			19
FAST TRACK URGENT CARE CENTER - SEMINOLE			19	100%	19
NEW YORK STATE ELR - LOURDES HOSPITAL INC		18	1	5%	19
UNITED LABS		19			19
INTERCOASTAL MEDICAL GROUP			18	100%	18
SOUTHEAST ALABAMA MEDICAL CENTER			18	100%	18
MADISON CORE LABORATORIES		17	1	6%	18
TPCA CLINICAL LABORATORIES		15	3	17%	18
NEW YORK STATE ELR - BROOKDALE UNIVERSITY HOSPITAL		17	1	6%	18
LABCORP - CLEARWATER		3	15	83%	18
STONE WASH CLINICAL LABORATORIES		2	16	89%	18
HUNTINGTON HOSPITAL LABORATORY		17	1	6%	18
XPRESS WELLNESS URGENT CARE			18	100%	18
LABCORP INC		5	13	72%	18
USF		1	17	94%	18
PATHGROUP			18	100%	18
CVS PHARMACY			18	100%	18
REDITUS LABORATORIES			17	100%	17
WATSON CLINIC LLP SOUTH			17	100%	17
NEW YORK STATE ELR - VASSAR BROTHERS MEDICAL CENTER LABORATORY		17			17
SEVEN RIVERS REGIONAL MEDICAL CENTER		4	13	76%	17
MANDARIN PEDIATRICS		15	2	12%	17
MEDCOMP SCIENCES			17	100%	17
LAKE CITY VETERANS HOSPITAL			17	100%	17
UNIPATH		10	7	41%	17
JACKSON NORTH MEDICAL CENTER		2	15	88%	17
AMERICAN HEALTH ASSOCIATES OF TAMPA		2	15	88%	17
BAYCARE OUTREACH LABORATORY SERVICES		3	13	81%	16
FHMG-FLORIDA HOSPITAL MEDICAL GROUP		13	3	19%	16
DEPARTMENT OF VETERANS AFFAIRS MEDICAL CENTER			16	100%	16
STATEN ISLAND UNIVERSITY HOSPITAL-POUCH		16			16

Data through Oct 6, 2020 verified as of Oct 7, 2020 at 09:25 AM

Data in this report are provisional and subject to change.

Reporting lab	Inconclusive	Negative	Positive	Percent positive	Total
NORTHWELL HEALTH PLAINVIEW HOSPITAL LABORATORY		14	2	13%	16
AFC URGENT CARE		2	14	88%	16
UPMC CHAUTAUQUA AT WCA LABORATORY		16			16
DIACARTA INC.		16			16
ADVENTHEALTH CENTRA CARE TEMPLE TERRACE			16	100%	16
QUESTDIAGNOSTICS INCORPORATED		2	14	88%	16
MONTEFIORE NEW ROCHELLE HOSPITAL		15	1	6%	16
CENTRA CARE – APOPKA			16	100%	16
ASCENSION ST. VINCENT'S PRIMARY CARE			16	100%	16
PREMIER URGENT CARE OF BREVARD			16	100%	16
CONSOLIDATED LAB SERVICES		8	8	50%	16
COLOR GENOMICS, INC.		15	1	6%	16
NEW YORK STATE ELR - ST PETER'S BENDER LABORATORY		16			16
MINUTECLINIC DIAGNOSTIC OF RHODE ISLAND, LLC #212		16			16
MINUTE CLINIC LLC #2216		15	1	6%	16
PARK WEST MEDICAL CENTER		15	1	6%	16
ORLANDO HEALTH		2	13	87%	15
PHYSICIANS STAT			15	100%	15
EXOSOME DIAGNOSTICS		15			15
ADVENTHEALTH CENTRA CARE WINTER GARDEN		1	14	93%	15
QUEST DIAGNOSTICS INCORPORATED			15	100%	15
UVMMC MICROBIOLOGY		14	1	7%	15
DIATHERIX		13	2	13%	15
WASHINGTON REHABILITATION AND NURSING CENTER		15			15
NEW YORK STATE ELR - LONG ISLAND JEWISH MED CTR		15			15
URGENT CARE CLINIC OF LINCOLN		14	1	7%	15
BOZEMAN HEALTH DEACONESS HOSPITAL		12	3	20%	15
DELRAY MEDICAL CENTER LAB		1	14	93%	15
CENTRA CARE WINTER PARK		8	7	47%	15
ADVENTHEALTH ZEPHYRHILLS			15	100%	15
EVERLYWELL		9	6	40%	15
SOUTHERN LABORATORY			15	100%	15
Q ANSWER LAB		2	13	87%	15
MILLENNIUM PHYSICIAN GROUP LCC			15	100%	15
MILTON 4707		15			15
LINCOLN DIAGNOSTIC LAB		14			14
NEW YORK STATE ELR - GOOD SAMARITAN HOSPITAL LABORATORY		13	1	7%	14
OKEECHOBEE HEALTHCARE FACILITY			14	100%	14
NATIONS BEST FAMILY HEALTH CARE			14	100%	14
ADVENTHEALTH CENTRA CARE - KIDS LAKE MARY		14			14
ADVENTHEALTH CENTRE CARE - KISSIMMEE			14	100%	14
WHITE WILSON MEDICAL CENTER CLINIC			14	100%	14
UF HEALTH NORTH JACKSONVILLE			14	100%	14
NEW YORK STATE ELR - LABORATORY ALLIANCE OF CENTRAL NEW		14			14
HEALTH CENTRAL HOSPITAL		. .	14	100%	14
				_50,0	
WESTPAC LABS		1	13	93%	14

Data through Oct 6, 2020 verified as of Oct 7, 2020 at 09:25 AM

Data in this report are provisional and subject to change.

Reporting lab	Inconclusive	Negative	Positive	Percent positive	Total
CENTRA CARE – SAND LAKE			14	100%	14
XERA MED RESEARCH			14	100%	14
PHOSPHORUS DIAGNOSTICS		12	2	14%	14
BAPTIST SOUTH MEDICAL CENTER		2	12	86%	14
POARCH BANC CREEK INDIANS TRIBAL HEALTH DEPARTMENT			14	100%	14
CENTRA CARE-LBV			14	100%	14
FAST TRACK URGENT CARE CENTER - TYRONE			14	100%	14
SOUTHEAST FAMILY HEALTHCARE CENTER			13	100%	13
TAYLORVILLE FAMILY MEDICINE		9	4	31%	13
HEALTHQUEST LABORATORIES		4	9	69%	13
CLINICAL LABORATORY SERVICES			13	100%	13
TALLAHASSEE PRIMARY CARE ASSOC, PA		12	1	8%	13
ESCAMBIA COMMUNITY CLINIC		2	11	85%	13
ADVENTHEALTH CENTRA CARE ORANGE CITY		1	12	92%	13
ADVANCED URGENT CARE		11	2	15%	13
ADVENT HEALTH SEBRING			13	100%	13
ADVENT HEALTH LAKE WALES MEDICAL GROUP		9	4	31%	13
EXPRESS CARE OF BELLEVIEW		13			13
AFC URGENT CARE ST. PETERSBURG			13	100%	13
TEN HEALTHCARE		2	11	85%	13
CVS PHARMACY # 10423		12	1	8%	13
FLORIDA STATE HOSPITAL			13	100%	13
WEDGEWOOD HEALTHCARE CENTER		10	3	23%	13
ARCPOINT LABS OF SARASOTA		1	12	92%	13
NEW YORK STATE ELR - ELMHURST HOSPITAL CENTER		12	1	8%	13
NEW YORK PRESBYTERIAN - ALLEN HOSPITAL		13			13
MINUTE CLINIC INCORPORATE		12	1	8%	13
CANTON-POTSDAM HOSPITAL LABORATORY		12			12
LAB CORP OF AMERICA		4	8	67%	12
UNIVERSITY HILLS HEALTH AND REHABILITATION CENTER		10	2	17%	12
URGENT CARE TCMA			12	100%	12
PROMEDICA LABORATORIES		11	1	8%	12
LIFE CARE CENTER OF WINTER HAVEN			12	100%	12
CVS PHARMACY, INC DBA CVS/PHARMACY #5685		12	_ 		12
CVS MINUTE CLINIC			12	100%	12
LEON CHD		12			12
SOLARIS HEALTHCARE OSCEOLA		11	1	8%	12
IREPERTOIRE_MOL_LAB		12		3 70	12
AYERS NURSING AND REHABILITATION CENTER		12			12
TOTAL RENAL LABORATORIES INC		7	5	42%	12
BROWARD DIALYSIS		,	12	100%	12
FLORIDA DEPT OF HEALTH		4	8	67%	12
ED FRASER MEMORIAL HOSPITAL		7	12	100%	12
FLORIDA COMMUNITY HEALTH CENTER OF ST. LUCIE		1	11	92%	12
SHELBY COUNTY HEALTH CARE CORPORATION		9	3	25%	12
		9	12	100%	12
BIO-REFERENCE LABORATORIES			11.7	111110/2	

Data through Oct 6, 2020 verified as of Oct 7, 2020 at 09:25 AM

Data in this report are provisional and subject to change.

Reporting lab	Inconclusive	Negative	Positive	Percent positive	Total
NEW YORK STATE ELR - JAMAICA HOSPITAL MEDICAL CENTER		12			12
GLEN OAKS HEALTH AND REHABILITATION CENTER			12	100%	12
DYNAMIC DNA LAB		1	11	92%	12
COASTAL HEALTH AND REHAB		12			12
LABCORP BURLINGTON CYTO		9	3	25%	12
SANTA ROSA HMA PHYS MGMT		11	1	8%	12
CARESPOT OF NOCATEE			12	100%	12
ADVENTHEALTH CENTRA CARE ORMOND BEACH			12	100%	12
AMERICAN ESOTERIC LABORATORIES			12	100%	12
EDEN SPRINGS NURSING AND REHAB CENTER		7	4	36%	11
NORTH FLORIDA PEDIATRICS-MARIANNA		1	10	91%	11
EAST LAKE PEDIATRICS			11	100%	11
PALM BEACH PATHOLOGY		9	2	18%	11
COLLIER HMA PHYSICIAN MANAGEMENT LLC		11			11
DAVID LAWRENCE CENTER		9	2	18%	11
SANFORD MOBILE LAB		9	2	18%	11
ADVENTHEALTH PEDIATRICS/LAKE MARY PEDS		10	1	9%	11
ACHS		2	9	82%	11
VPA PC LAB		11			11
UNIV OF MIAMI			11	100%	11
FUNGAL REFERENCE LABORATORY		11			11
CURATIVE TEXAS		8	3	27%	11
PROMEDICA LABORITORIES		10	1	9%	11
TREASURE COAST URGENT CARE			11	100%	11
NEW YORK STATE ELR - JACOBI MEDICAL CENTER		11			11
ESCAMBIA COUNTY JAIL		9	2	18%	11
POCONO MEDICAL CENTER		11			11
NEW YORK STATE ELR - SOUTHSIDE HOSPITAL NORTHWELL HEALTH LABORATORY		10	1	9%	11
INDIAN RIVER MEDICAL CENTER		11			11
UNIVERSITY OF TAMPA STUDENT HEALTH AND SHC CLINICAL LABORATORY		6	5	45%	11
FLORIDA PEDIATRICS			11	100%	11
GRAND ST PAUL CVS		11			11
DEPARTMENT OF VETERANS AFFAIRS ORLANDO MEDICAL CENTER			10	100%	10
PINELLAS COUNTY HEALTH DEPARTMENT		2	8	80%	10
FHMG FLORIDA HOSPITAL MEDICAL GROUP		8	2	20%	10
KEYS MEDICAL GROUP			10	100%	10
ST VINCENT'S EAST LABORATORY		9	1	10%	10
UMHC/SYLVESTER AT KENDALL		1	9	90%	10
ST ELIZABETH MEDICAL CENTER LABORATORY		9	1	10%	10
BAY PINES VA		1	9	90%	10
MAINSTREET FAMILY CARE		1	9	90%	10
PARKWEST MEDICAL CENTER		9	1	10%	10
KEY PRIMARY CASE			10	100%	10
NEW YORK STATE ELR - HUDSON VALLEY HOSPITAL CENTER LABORATORY		9	1	10%	10
INTERNATIONAL MEDICAL LABORATORY		10			10
BOCA BIOLISTIC REFERENCE LAB			10	100%	10
NORTH OKALOOSA PHYSICIAN GROUP		10			10

Data through Oct 6, 2020 verified as of Oct 7, 2020 at 09:25 AM

Data in this report are provisional and subject to change.

Reporting lab	Inconclusive	Negative	Positive	Percent positive	Total
ACADIAN DIAGNOSTIC LABORATORIES		8	2	20%	10
NEW JERSEY DEPARTMENT OF HEALTH COMMUNICABLE DISEASE SERVICE		3	7	70%	10
SARNO EXTENDED HOURS			10	100%	10
CORE LABORATORY		1	9	90%	10
NEW YORK STATE ELR - CATHOLIC HEALTH SERVICES REGIONAL LABORATORY		8	2	20%	10
CLEVELAND CLINIC			10	100%	10
NORTH CAROLINA DEPARTMENT OF HEALTH & HUMAN SERVICES			10	100%	10
LAKE BALDWIN CBOC		9	1	10%	10
MEDICAL LABORATORY DIAGNOSTICS			10	100%	10
BROWARD HEALTH CARE			10	100%	10
DELAWARE CVS PHARMACY, LLC		10			10
ST CATHERINE OF SIENA HOSPITAL		10			10
ONE MILO		10			10
BAYCARE LABORATORIES		1	9	90%	10
ACCESS 365 URGENT CARE		9	1	10%	10
LAKE MARY KIDS CENTRA CARE			10	100%	10
PRECISION GENETICS			9	100%	9
PRATTVILLE BAPTIST HOSPITAL		8	1	11%	9
PROHEALTH			9	100%	9
MEDEMERGE		8	1	11%	9
MICHIGAN DEPARTMENT OF HEALTH AND HUMAN SERVICES			9	100%	9
WOLFSON (USE BAPTIST)			9	100%	9
MOUNT DORA PEDIATRICS		8	1	11%	9
MHHS All Lab Subsection		9			9
BAY CARE OCCUPATIONAL CLINIC			9	100%	9
NEW YORK STATE ELR - BROOKLYN HOSPITAL CENTER DOWNTOWN CAMPUS		9			9
NEWYORK-PRESBYTERIAN/ LAWRENCE HOSPITAL LABORATORY		9			9
ROCKLEDGE		1	8	89%	9
ADVENTHEALTH CENTRA CARE - HUNTERS CREEK			9	100%	9
PATHOGENIUS LABORATORIES		2	7	78%	9
MAINSTREET FAMILY URGENT CARE			9	100%	9
AURORA DIAGNOSTICS		1	8	89%	9
APPLE DIAGNOSTICS LAB		3	6	67%	9
PALM BAY URGENT CARE			9	100%	9
MASSACHUSETTS GENERAL HOSPITAL		1	8	89%	9
STATE LAB		1	8	89%	9
UNAVAILABLE/UNKNOWN/NO INFORMATION FOUND			9	100%	9
ST JOSEPH HOSPITAL		8	1	11%	9
CLERMONT HEALTH AND REHAB			9	100%	9
CENTURY HEALTH AND REHABILITATION CENTER			9	100%	9
UNK		7	2	22%	9
FLORIDA HOSPITAL LABS			9	100%	9
CENTRA CARE – LAKE NONA		1	8	89%	9
GCPM MANUAL MICROBIOLOGY		1	8	89%	9
FLORIDA DEPARTMENT OF HEALTH IN HILLSBOROUGH COUNTY		_	9	100%	9
FLORIDA DEPARTMENT OF HEALTH IN LAKE COUNTY		3	6	67%	9
		3	9	100%	9

Data through Oct 6, 2020 verified as of Oct 7, 2020 at 09:25 AM

Data in this report are provisional and subject to change.

のMAINTY HEATH CENTER 9、19 1 7 78% (00M/MINTY HEATH CENTER 9 2 7 78% (1980 (00M/MINTY HEATH CENTER 9 2 7 78% (1980 (00M/MINTY HEATH CENTER 9 2 8 100% (1980 (19	Reporting lab	Inconclusive	Negative	Positive	Percent positive	Tota
BROOKWOOD BAPTIST MEDICAL CENTER LAKELAND REGIONAL RESIRATORY CARE CENTER BAYLEW MEDICAL RAND TO GODE MEDICAL CENTER LABORATORY ARNOT OGDEN MEDICAL CENTER LABORATORY AND	CREATIVE TESTING SOLUTIONS		3	6	67%	9
LAKELAND REGIONAL RESPIRATORY CARE CENTER UNIVERSITY HOSPITAL - STORY BROOK EASTERN 8 SAFROTT GOBEN MEDICAL CENTER LABORATORY ADVANCED MEDICAL CENTER LABORATORY ADVANCED MEDICAL CENTER CABORATORY ADVANCED MEDICAL CENTER CABORATORY 8 100% MICHIGARD DEPARTMENT OF COMMUNITY HEALTH 1 7 88% 100% MICHIGARD DEPARTMENT OF COMMUNITY HEALTH 1 1 7 88% 1 10% MICHIGARD DEPARTMENT OF COMMUNITY HEALTH 1 1 37 88% 1 10% MICHIGARD DEPARTMENT OF COMMUNITY HEALTH 1 1 37 88% 1 10% MICHIGARD DEPARTMENT OF COMMUNITY HEALTH 1 1 37 88% 1 10% MICHIGARD DEPARTMENT OF COMMUNITY HEALTH 1 1 37 88% 1 100% MICHIGARD DEPARTMENT OF COMMUNITY HEALTH 1 1 37 88% 1 100% MICHIGARD DEPARTMENT OF ABMER 5 3 3 38% 5 100% FONCE THERAPY CARE CENTER 5 3 3 38% 5 100% ASSEMBLY ACRES MELLORAL SERVICES 8 100% MICHIGARD SERVICES 8 100% MICHIGARD SERVICES 8 100% MICHIGARD SERVICES 8 100% ABBORTH 1 1 37 88% 1 10% ABBORTH 1 1 1 37 88% 1 100% ABBORTH 1 1 1 37 88% 1 1 1 1 37 88% 1 1 1 1 37 88% 1 1 1 1 37 88% 1 1 1 1 37 88% 1 1 1 1 37 88% 1 1 1 1 37 88% 1 1 1 1 37 88% 1 1 1 1 3 8 100% 1 1	COMMUNITY HEALTH CENTER		2	7	78%	9
UNIVERSITY HOSPITAL STONY BROOK FASTERN	BROOKWOOD BAPTIST MEDICAL CENTER		9			9
BAYNIEW MEDICAL CENTER LABORATORY 8 ARNOT OBDEN MEDICAL CENTER LABORATORY 8 ANDAYNCEÓ MEDICAL CENTER LABORATORY 6 1 2 25% NORTH BAY HOSPITAL 6 1 7 88% ORTH BAY HOSPITAL 7 1 1 3% MICHIGAN DEPARTMENT OF COMMUNITY HEALTH 1 7 1 88% ORTH BAY HOSPITAL 7 1 1 1 3% LABORATORY CORPORATION OF AMER 5 1 3 38% PONCET THERAPY CARRE CENTER 5 3 38% EARONET PONCET THERAPY CARRE CENTER 5 3 38% EARONET PONT MEDICAL CENTER 5 1 3 88% BAYONET PONT MEDICAL CENTER 5 3 38% EXCEPTION BULLER LABS 1 1 7 88% BAYONET PONT MEDICAL CENTER 8 100% EXECUTIVE MEDICAL SERVICES 8 100% EXECUTIVE MEDICAL SERVICES 8 100% EARONET PONT MEDICAL CENTER 100. AND LABORATORY CORP ORDER 100% EARONET PONT MEDICAL CENTER 100. AND LABORATORY SERVICES 8 100% EARONET PONT MEDICAL SERVICES 8 100% EARONET PONT MEDICAL SERVICES 8 100% EARONET S	LAKELAND REGIONAL RESPIRATORY CARE CENTER			8	100%	8
ADVANCED MEDICAL CENTER ADVANCED MEDICAL CENTER 6 2 25% ADVANCED MEDICAL CENTER 6 100% BEDICAL CENTER 6 100% MICHIGAN DEPARTMENT OF COMMUNITY HEALTH 1 7 88% CHEMISYS LABORATORIES 8 100% MICHIGAN DEPARTMENT OF COMMUNITY HEALTH 1 1 37 88% CHEMISYS LABORATORIES 7 1 13% LABORATORY CORPORATION OF AMER 5 3 3 86% ADVANCED LILLION OF MAKER 5 3 3 86% ADVANCED LILLION OF AMER 5 3 100% ADVANCED LILLION OF	UNIVERSITY HOSPITAL - STONY BROOK EASTERN		8			8
ADVANCED MEDICAL CENTER ADVANCED MEDICAL CENTER MEDICAL CENTER ADVANCED MEDICAL CENTER NO ADVANCED MEDICAL CENTE	BAYVIEW MEDICAL		8			8
NORTH BAY HOSPITAL MICHIGAND DEPARTMENT OF COMMUNITY HEALTH CHEMISYS LABORATORIES MINUTECLINIC DIAGNOSTIC OF ILLINOIS MINUTECLINIC DIAGNOSTIC OF MERE BAYONET POINT MEDICAL CENTER BAYONET POINT MEDICAL SERVICES BAYONET POINT MEDICAL CENTER BAYONET POINT MEDICAL CEN	ARNOT OGDEN MEDICAL CENTER LABORATORY		8			8
MICHIGIAN DEPARTMENT OF COMMUNITY HEALTH CHEMISSY LABORATIORIES 8 100% 1 13% 1 10% 1 13% 1 10% 1 13% 1 10% 1 13% 1 10% 1 13% 1 10%	ADVANCED MEDICAL CENTER		6	2	25%	8
CHEMISYS LABORATORIES 8 100% MINUTECLINIC DIAGNOSTIC OF ILLINOIS 7 1 13% LABORATORY CORPORATION OF AMER 5 3 38% PONCE THERAPY CARE CENTER 5 3 38% ACENEM MOLECULAR LABS 1 7 88% BAYONET POINT MEDICAL CENTER 8 100% EVECUTIVE MEDICAL SERVICES 8 100% MEUN REGIONAL HOSPITAL 5 3 38% ST., JOSEPH HOSPITAL AND HEALTH CARE INC. 8 100% AML ABORATORIES 8 100% ALME WALES MEDICAL CENTER INC 8 100% LAKE WALES MEDICAL CENTER INC 8 100% LABORTO SANDAN 7 1 13% LAB CORPORATION OF AMERICA 7 1 13% LEB CORPORATION OF AMERICA 7 1 13% LEB CORPORATION OF AMERICA 7 1 13% LEB CALL LEB GUER CORP 4 50% 100% LEB CORPORATION OF AMERICA 7 1	NORTH BAY HOSPITAL			8	100%	8
MINUTECLINIC DIAGNOSTIC OF ILLINOIS LABORATORY CORPORATION OF AMER 5 3 3 88% PONCE THERAPY CARE CENTER 5 0 3 88% ACENE MOLECULIAR LABS BAYONET POINT MEDICAL CENTER 8 100% EXECUTIVE MEDICAL SERVICES 8 100% EXECUTIVE MEDICAL SERVICES 8 100% ST. JOSEPH HOSPITAL AND HEALTH CARE INC. 18 100%	MICHIGAN DEPARTMENT OF COMMUNITY HEALTH		1	7	88%	8
LABORATORY CORPORATION OF AMER 5 3 38% PONCE THERAPY CARE CENTER 5 3 38% X GENE MOLECULAR LABS 1 8 100% EXECUTIVE MEDICAL CENTER 8 100% EXECUTIVE MEDICAL SERVICES 8 100% MAUR REGIONAL HOSPITAL AND HEALTH CARE INC. 8 100% AIM LABORATORIES 8 100% AIM LABORATORIES 8 100% LAKE WALES MEDICAL CENTER INC 8 100% LAKE WALES MEDICAL CENTER INC 8 100% LABOOT 4 4 50% LABO CORPORATION OF AMERICA 7 1 13% LAB CORPORATION OF AMERICA 7 1 13%	CHEMISYS LABORATORIES			8	100%	8
PONCE THERAPY CARE CENTER 5 3 38% X-GENE MOLECULAR LABS 1 7 88% BAYONET POINT MEDICAL CENTER 8 10% EXECUTIVE MEDICAL SERVICES 8 10% Maury Regional Hospital 5 3 38% ST. JOSEPH HOSPITAL AND HEALTH CARE INC. 8 100% ABBOIT 8 100% LAKE WALES MEDICAL CENTER INC 8 100% LAKE WALES MEDICAL CENTER INC 8 100% LABE CORP JERANDON 4 4 50% LABE CORP JERANDON 4 4 50% METRO KNOXVILLE HMA 7 1 13% LABE CORP JERANDON 4 4 50% MELEN LHAMARK REGIONAL HOSPITAL LAB 4 4 50% LEE MEMORIAL LAB GUILE COAST 2 6 75% PALL MI RIVER COMMUNITY HEALTH CENTER 7 1 13% LEE MENORIAL LAB GUILE COAST 7 1 13% PALL MI RIVER COMMUNITY HEALTH CENTER 7 <td< td=""><td>MINUTECLINIC DIAGNOSTIC OF ILLINOIS</td><td></td><td>7</td><td>1</td><td>13%</td><td>8</td></td<>	MINUTECLINIC DIAGNOSTIC OF ILLINOIS		7	1	13%	8
EVENEMO LECULAR LABS 1 7 88% BAYONET POINT MEDICAL CENTER 8 100% EXECUTIVE MEDICAL SERVICES 8 100% Manuar Regional Hospital 5 3 38% ST. JOSEPH HOSPITAL AND HEALTH CARE INC. 8 100% AIM LABORATORIES 8 100% AIM CABORATORIES 8 100% LAKE WALES MEDICAL CENTER INC 8 100% LAKE WALES MEDICAL CENTER INC 4 4 50% LAB CORPORATION OF AMERICA 4 4 50% LAB CORPORATION OF AMERICA 7 1 13% LAB CORPORATION OF AMERICA 7	LABORATORY CORPORATION OF AMER		5	3	38%	8
BROWNET POINT MEDICAL SERVICES 8 Maury Regional Hospital 5 3 38* ST. JOSEPH HOSPITAL AND HEALTH CARE INC. 8 100% AIM LABORATORIES 8 100% ABBOTT 8 100% LAKE WALES MEDICAL CENTER INC 8 100% LOREVALES MEDICAL CENTER INC 8 100% LAB CORPORATION OF AMERICA 7 1 30% LAB CORPORATION OF AMERICA 8 100% LEM MENORIAL LAB GOLL CENTER	PONCE THERAPY CARE CENTER		5	3	38%	8
EXECUTIVE MEDICAL SERVICES 8 Mauny Regional Hospital 5 3 3.8% ST. JOSEPH HOSPITAL AND HEALTH CARE INC. 8 100% ARM LABORATORIES 8 100% ABBOTT 8 100% LAKE WALES MEDICAL CENTER INC 9 100% Cleveland Clinic Laboratories 4 4 50% LAB CORPORATION OF AMERICA 7 1 13% LABD CORPORATION OF AMERICA 7 1 13% LABD CORPORATION OF AMERICA 8 100% METRO KNOXVILLE HMA 7 1 13% LABDORDY- SRANDON 9 4 50% SUBLANCE SCIENTIFIC LABORATORIES 8 4 50% LEEL MEMORIAL LAB GULF COAST 2 6 75% PALM RIVER COMMUNITY HEALTH CENTER 7 1 13% LEHIGH VALLEY HOSPITAL 3 5 63% DOCTOR'S IN HOUSE LAB 7 1 13% SYLVESTER AT PLANTATION LABORATORY 2 6 75%	X-GENE MOLECULAR LABS		1	7	88%	8
Many Regional Hospital 5 3 38% ST. JOSEPH HOSPITAL AND HEALTH CARE INC. 8 100% AIM LABORATORIES 8 100% AIBORT 8 100% LAKE WALES MEDICAL CENTER INC 8 100% Cleveland Clinic Laboratories 4 4 50% LAB CORPORATION OF AMERICA 7 1 30% LAB CORPORATION OF AMERICA 2 7 30% LAB CORPORATION CARRON 7 1 30% LEMENDRAL LAB GULF CAST 2 6 75% LEMENDRAL LAB GULF CAST 7 1 13 10% LEMENDRAL LAB GULF CAST 2 6 75% 10% LEMEIGH	BAYONET POINT MEDICAL CENTER			8	100%	8
ST. JOSEPH HOSPITÄLAND HEALTH CARE INC. AIM LABORATORIES ABBOTT LAKE WALES MEDICAL CENTER INC Cleveland Clinic Laboratories 4	EXECUTIVE MEDICAL SERVICES		8			8
AIM LABORATORIES ABBOTT LAKE WALES MEDICAL CENTER INC Cleveland Clinic Laboratories AB 100% AB	Maury Regional Hospital		5	3	38%	8
ABBOTT LAKE WALES MEDICAL CENTER INC Cleveland Clinic Laboratories LAB CORPORATION OF AMERICA LAB CORPORATION	ST. JOSEPH HOSPITAL AND HEALTH CARE INC.			8	100%	8
LAKE WALES MEDICAL CENTER INC 8 100% Cleveland Clinic Laboratories 4 4 50% LAB CORPORATION OF AMERICA 7 1 10% METRO KNOXVILLE HAMA 7 1 10% ABBOORY - BRANDON 8 7 1 10% ASURANCE SCIENTIFIC LABORATORIES 8 1 10% BELE MEMORIAL LAS QUILF COAST 2 6 75% PALM RIVER COMMUNITY HEALTH CENTER 7 1 10% PALM RIVER COMMUNITY HEALTH CENTER 3 5 60% VALIGHERIS #05398 7 1 10% DOCTOR'S IN HOUSE LAB 7 1 10% SYLVESTER AT PLANTATION LABORATORY 7 1 10% SYLVESTER AT PLANTATION LABORATORY 7 1 10% DALE MEDICAL CENTER 4 50% 1 EMERALD COAST PEDIATRICS 2 6 7 ENEW YORK STATE ELR - JAMES J PETERS VA MEDICAL CENTER 1 7 8 TEWY ORK STATE ELR - JAMES J PETERS V	AIM LABORATORIES			8	100%	8
Cleveland Clinic Laboratories 4 4 50% LAB CORPORATION OF AMERICA 8 100% METRO KNOXVILLE HMA 7 1 133 LABCORP - BRANDON 4 4 50% ASURANCE SCIENTIFIC LABORATORIES 8	ABBOTT			8	100%	8
LAB CORPORATION OF AMERICA METRO KNOXVILLE HMA 7 1 13% LABCORP - BRANDON ASURANCE SCIENTIFIC LABORATORIES 8 HEALTHMARK REGIONAL HOSPITAL LAB LEE MEMORIAL LAB GULF COAST PALM RIVER COMMUNITY HEALTH CENTER 7 1 13% LEHIGH VALLEY HOSPITAL BY 1 13% BY 1 13% LEHIGH VALLEY HOSPITAL BY 1 13% BY 1 13% BY	LAKE WALES MEDICAL CENTER INC			8	100%	8
METRO KNOXVILLE HMA 7 1 13% LABCORP - BRANDON 4 4 50% ASURANCE SCIENTIFIC LABORATORIES 8	Cleveland Clinic Laboratories		4	4	50%	8
LABEORP - BRANDON 4 4 50% ASURANCE SCIENTIFIC LABORATORIES 8	LAB CORPORATION OF AMERICA			8	100%	8
ASURANCE SCIENTIFIC LABORATORIES HEALTHMARK REGIONAL HOSPITAL LAB LEE MEMORIAL LAB GULF COAST PALM RIVER COMMUNITY HEALTH CENTER 7 1 13% LEHIGH VALLEY HOSPITAL 3 5 63% WALGREENS #05398 WALGREENS #05398 DOCTOR'S IN HOUSE LAB SYLVESTER AT PLANTATION LABORATORY T 1 13% EMERALD COAST PEDIATRICS DALE MEDICAL CENTER 4 4 50% LONGLEAF DIAGNOSTIC LABORATORIES NEW YORK STATE ELE - JAMES J PETERS VA MEDICAL CENTER LABCORP - NAPLES BAYCARE MEDICAL GROUP INC GENEUS DIAGNOSTICS FLORIDA HOSPITAL LIFE CARE CITRUS COUNTY SUNCOAST URGENT CARE CAPE REGIONAL MEDICAL CENTER 7 100% LABE CORD - COUNTY SUNCOAST URGENT CARE 7 100% LABE CORD - COUNTY T 100% LABE CORD - COUNTY T 100% LABE CREGIONAL MEDICAL CENTER 7 100% LABE CREGIONAL MEDICAL CENTER 7 100%	METRO KNOXVILLE HMA		7	1	13%	8
HEALTHMARK REGIONAL HOSPITAL LAB LEE MEMORIAL LAB GULF COAST PALM RIVER COMMUNITY HEALTH CENTER 7 1 13% LEHIGH VALLEY HOSPITAL 3 5 63% WALGREENS #05398 7 1 13% DOCTOR'S IN HOUSE LAB SYLVESTER AT PLANTATION LABORATORY 7 1 13% EMERALD COAST PEDIATRICS DALE MEDICAL CENTER 4 4 50% LONGLEAF DIAGNOSTIC LABORATORIES NEW YORK STATE ELR - JAMES J PETERS VA MEDICAL CENTER HE COMMONWEALTH OF MASSACHUSETTS LABCORP - NAPLES BAYCARE MEDICAL GROUP INC GENEUS DIAGNOSTICS FLORIDA HOSPITAL LORGLEAF CITRUS COUNTY SUNCOAST URGENT CARE CAPE REGIONAL MEDICAL CENTER 7 100% LONGLEAF DIAGNOSTICS LIFE CARE CITRUS COUNTY SUNCOAST URGENT CARE 7 100%	LABCORP - BRANDON		4	4	50%	8
LEE MEMORIAL LAB GULF COAST 2 6 75% PALM RIVER COMMUNITY HEALTH CENTER 7 1 13% LEHIGH VALLEY HOSPITAL 3 5 63% WALGREENS #05398 7 1 13% DOCTOR'S IN HOUSE LAB 7 1 13% SYLVESTER AT PLANTATION LABORATORY 7 1 13% EMERALD COAST PEDIATRICS 7 1 13% DALE MEDICAL CENTER 4 4 50% LONGLEAF DIAGNOSTIC LABORATORIES 2 6 75% NEW YORK STATE ELR - JAMES J PETERS VA MEDICAL CENTER 6 2 25% THE COMMONWEALTH OF MASSACHUSETTS 8 100% LABCORP - NAPLES 1 7 88% BAYCARE MEDICAL GROUP INC 8 100% GENEUS DIAGNOSTICS 8 100% FLORIDA HOSPITAL 2 6 75% LIFE CARE CITRUS COUNTY 8 100% SUNCOAST URGENT CARE 7 100% CAPE REGIONAL MEDICAL CENTER 7<	ASURANCE SCIENTIFIC LABORATORIES		8			8
PALM RIVER COMMUNITY HEALTH CENTER 7 1 13% LEHIGH VALLEY HOSPITAL 3 5 63% WALGREENS #05398 7 1 13% DOCTOR'S IN HOUSE LAB 8 100% SYLVESTER AT PLANTATION LABORATORY 7 1 13% EMERALD COAST PEDIATRICS 8 100% DALE MEDICAL CENTER 4 4 50% LONGLEAF DIAGNOSTIC LABORATORIES 2 6 75% NEW YORK STATE ELR - JAMES J PETERS VA MEDICAL CENTER 6 2 25% THE COMMONWEALTH OF MASSACHUSETTS 8 100% LABCORP - NAPLES 1 7 88% BAYCARE MEDICAL GROUP INC 8 100% GENEUS DIAGNOSTICS 8 100% FLORIDA HOSPITAL 2 6 75% LIFE CARE CITRUS COUNTY 8 100% SUNCOAST URGENT CARE 7 100% CAPE REGIONAL MEDICAL CENTER 7 100%	HEALTHMARK REGIONAL HOSPITAL LAB		4	4	50%	8
LEHIGH VALLEY HOSPITAL 3 5 63% WALGREENS #05398 7 1 13% DOCTOR'S IN HOUSE LAB 8 100% SYLVESTER AT PLANTATION LABORATORY 7 1 13% EMERALD COAST PEDIATRICS 8 100% DALE MEDICAL CENTER 4 4 50% LONGLEAF DIAGNOSTIC LABORATORIES 2 6 75% NEW YORK STATE ELR - JAMES J PETERS VA MEDICAL CENTER 6 2 25% THE COMMONWEALTH OF MASSACHUSETTS 8 100% LABCORP - NAPLES 1 7 88% BAYCARE MEDICAL GROUP INC 8 100% GENEUS DIAGNOSTICS 8 100% FLORIDA HOSPITAL 2 6 75% LIFE CARE CITRUS COUNTY 8 100% SUNCOAST URGENT CARE 7 100% CAPE REGIONAL MEDICAL CENTER 7 100%	LEE MEMORIAL LAB GULF COAST	2		6	75%	8
WALGREENS #05398 7 1 13% DOCTOR'S IN HOUSE LAB 8 100% SYLVESTER AT PLANTATION LABORATORY 7 1 13% EMERALD COAST PEDIATRICS 8 100% DALE MEDICAL CENTER 4 4 50% LONGLEAF DIAGNOSTIC LABORATORIES 2 6 75% NEW YORK STATE ELR - JAMES J PETERS VA MEDICAL CENTER 6 2 25% THE COMMONWEALTH OF MASSACHUSETTS 8 100% LABCORP - NAPLES 1 7 88% BAYCARE MEDICAL GROUP INC 8 100% GENEUS DIAGNOSTICS 8 100% FLORIDA HOSPITAL 2 6 75% LIFE CARE CITRUS COUNTY 8 100% SUNCOAST URGENT CARE 7 100% CAPE REGIONAL MEDICAL CENTER 7 100%	PALM RIVER COMMUNITY HEALTH CENTER		7	1	13%	8
DOCTOR'S IN HOUSE LAB 8 100% SYLVESTER AT PLANTATION LABORATORY 7 1 13% EMERALD COAST PEDIATRICS 8 100% DALE MEDICAL CENTER 4 4 50% LONGLEAF DIAGNOSTIC LABORATORIES 2 6 75% NEW YORK STATE ELR - JAMES J PETERS VA MEDICAL CENTER 6 2 25% THE COMMONWEALTH OF MASSACHUSETTS 8 100% LABCORP - NAPLES 1 7 88% BAYCARE MEDICAL GROUP INC 8 100% GENEUS DIAGNOSTICS 8 100% FLORIDA HOSPITAL 2 6 75% LIFE CARE CITRUS COUNTY 8 100% SUNCOAST URGENT CARE 7 100% CAPE REGIONAL MEDICAL CENTER 7 100%	LEHIGH VALLEY HOSPITAL		3	5	63%	8
SYLVESTER AT PLANTATION LABORATORY 7 1 13% EMERALD COAST PEDIATRICS 8 100% DALE MEDICAL CENTER 4 4 50% LONGLEAF DIAGNOSTIC LABORATORIES 2 6 75% NEW YORK STATE ELR - JAMES J PETERS VA MEDICAL CENTER 6 2 25% THE COMMONWEALTH OF MASSACHUSETTS 8 100% LABCORP - NAPLES 1 7 88% BAYCARE MEDICAL GROUP INC 8 100% GENEUS DIAGNOSTICS 8 100% FLORIDA HOSPITAL 2 6 75% LIFE CARE CITRUS COUNTY 8 100% SUNCOAST URGENT CARE 7 100% CAPE REGIONAL MEDICAL CENTER 7	WALGREENS #05398		7	1	13%	8
EMERALD COAST PEDIATRICS 8 100% DALE MEDICAL CENTER 4 4 50% LONGLEAF DIAGNOSTIC LABORATORIES 2 6 75% NEW YORK STATE ELR - JAMES J PETERS VA MEDICAL CENTER 6 2 25% THE COMMONWEALTH OF MASSACHUSETTS 8 100% LABCORP - NAPLES 1 7 88% BAYCARE MEDICAL GROUP INC 8 100% GENEUS DIAGNOSTICS 8 100% FLORIDA HOSPITAL 2 6 75% LIFE CARE CITRUS COUNTY 8 100% SUNCOAST URGENT CARE 7 100% CAPE REGIONAL MEDICAL CENTER 7 100%	DOCTOR'S IN HOUSE LAB			8	100%	8
DALE MEDICAL CENTER 4 4 50% LONGLEAF DIAGNOSTIC LABORATORIES 2 6 75% NEW YORK STATE ELR - JAMES J PETERS VA MEDICAL CENTER 6 2 25% THE COMMONWEALTH OF MASSACHUSETTS 8 100% LABCORP - NAPLES 1 7 88% BAYCARE MEDICAL GROUP INC 8 100% GENEUS DIAGNOSTICS 8 100% FLORIDA HOSPITAL 2 6 75% LIFE CARE CITRUS COUNTY 8 100% SUNCOAST URGENT CARE 7 100% CAPE REGIONAL MEDICAL CENTER 7 100%	SYLVESTER AT PLANTATION LABORATORY		7	1	13%	8
LONGLEAF DIAGNOSTIC LABORATORIES 2 6 75% NEW YORK STATE ELR - JAMES J PETERS VA MEDICAL CENTER 6 2 25% THE COMMONWEALTH OF MASSACHUSETTS 8 100% LABCORP - NAPLES 1 7 88% BAYCARE MEDICAL GROUP INC 8 100% GENEUS DIAGNOSTICS 8 100% FLORIDA HOSPITAL 2 6 75% LIFE CARE CITRUS COUNTY 8 100% SUNCOAST URGENT CARE 7 100% CAPE REGIONAL MEDICAL CENTER 7 100%	EMERALD COAST PEDIATRICS			8	100%	8
NEW YORK STATE ELR - JAMES J PETERS VA MEDICAL CENTER THE COMMONWEALTH OF MASSACHUSETTS LABCORP - NAPLES BAYCARE MEDICAL GROUP INC GENEUS DIAGNOSTICS FLORIDA HOSPITAL LIFE CARE CITRUS COUNTY SUNCOAST URGENT CARE CAPE REGIONAL MEDICAL CENTER 6 2 25% 100% 8 100% 1 7 5% 1 100% 1 1 7 88% 1 100% 1 1 7 88% 1 100% 1 1 7 88% 1 100% 1 1 7 88% 1 100% 1 1 7 88% 1 100% 1 1 1 7 88% 1 100% 1 1 1 7 88% 1 100% 1 1 1 7 88% 1 100% 1 1 1 7 88% 1 100% 1 1 1 7 88% 1 100% 1 1 1 7 88% 1 100% 1 1 1 7 88% 1 100% 1 1 1 7 88% 1 100% 1 1 1 7 88% 1 100% 1 1 1 7 88% 1 1 1 1 7 8 8 8 100% 1 1 1 1 7 8 8 8 100% 1 1 1 1 7 8 8 8 100% 1 1 1 1 7 8 8 8 100% 1 1 1 7 8 8 8 100% 1 1 1 7 8 8 8 100% 1 1 1 7 8 8 8 100% 1 1 1 1 1 7 8 8 8 100% 1 1 1 1 7 8 8 8 100% 1 1 1 1 7 8 8 8 100% 1 1 1 1 7 8 8 8 100% 1 1 1 1 7 8 8 8 100% 1 1 1 1 7 8 8 8 100% 1 1 1 1 7 8 8 8 100% 1 1 1 1 7 8 8 8 100% 1 1 1 1 7 8 8 8 100% 1 1 1 1 7 8 8 8 100% 1 1 1 1 7 8 8 8 100% 1 1 1 1 7 8 8 8 100% 1 1 1 1 7 8 8 8 100% 1 1 1 1 7 8 8 8 100% 1 1 1 1 1 1 1 1 1 1 1 1 1 1 1 1 1 1 1	DALE MEDICAL CENTER		4	4	50%	8
THE COMMONWEALTH OF MASSACHUSETTS 8 100% LABCORP - NAPLES 1 7 88% BAYCARE MEDICAL GROUP INC 8 100% GENEUS DIAGNOSTICS 8 100% FLORIDA HOSPITAL 2 6 75% LIFE CARE CITRUS COUNTY 8 100% SUNCOAST URGENT CARE 7 100% CAPE REGIONAL MEDICAL CENTER 7	LONGLEAF DIAGNOSTIC LABORATORIES		2	6	75%	8
LABCORP - NAPLES 1 7 88% BAYCARE MEDICAL GROUP INC 8 100% GENEUS DIAGNOSTICS 8 100% FLORIDA HOSPITAL 2 6 75% LIFE CARE CITRUS COUNTY 8 100% SUNCOAST URGENT CARE 7 100% CAPE REGIONAL MEDICAL CENTER 7	NEW YORK STATE ELR - JAMES J PETERS VA MEDICAL CENTER		6	2	25%	8
BAYCARE MEDICAL GROUP INC GENEUS DIAGNOSTICS FLORIDA HOSPITAL LIFE CARE CITRUS COUNTY SUNCOAST URGENT CARE CAPE REGIONAL MEDICAL CENTER 8 100% 8 100% 8 100% 7 100% 8 100% 7 100%	THE COMMONWEALTH OF MASSACHUSETTS			8	100%	8
GENEUS DIAGNOSTICS 8 100% FLORIDA HOSPITAL 2 6 75% LIFE CARE CITRUS COUNTY 8 100% SUNCOAST URGENT CARE 7 100% CAPE REGIONAL MEDICAL CENTER 7	LABCORP - NAPLES		1	7	88%	8
FLORIDA HOSPITAL 2 6 75% LIFE CARE CITRUS COUNTY 8 100% SUNCOAST URGENT CARE 7 100% CAPE REGIONAL MEDICAL CENTER 7	BAYCARE MEDICAL GROUP INC			8	100%	8
LIFE CARE CITRUS COUNTY SUNCOAST URGENT CARE 7 100% CAPE REGIONAL MEDICAL CENTER 7	GENEUS DIAGNOSTICS			8	100%	8
SUNCOAST URGENT CARE 7 100% CAPE REGIONAL MEDICAL CENTER 7	FLORIDA HOSPITAL		2	6	75%	8
CAPE REGIONAL MEDICAL CENTER 7	LIFE CARE CITRUS COUNTY			8	100%	8
	SUNCOAST URGENT CARE			7	100%	7
PINELLAS COUNTY JAIL 7 100%	CAPE REGIONAL MEDICAL CENTER		7			7
1 20070	PINELLAS COUNTY JAIL			7	100%	7

Data through Oct 6, 2020 verified as of Oct 7, 2020 at 09:25 AM

Data in this report are provisional and subject to change.

Reporting lab	Inconclusive	Negative	Positive	Percent positive	Total
GULF COAST MEDICAL GROUP		2	5	71%	7
NEW YORK STATE ELR - SUNY UPSTATE MEDICAL UNIVERSITY		7			7
APPALACHIAN REGIONAL HEALTHCARE SYSTEM		7			7
WESTMINSTER WOODS ON JULINGTON CREEK		7			7
NO NAME		5	2	29%	7
LABCORP-PORT ST.LUCIE		6	1	14%	7
CORE BIO LABS		5	2	29%	7
BARRY UNIVERSITY STUDENT HEALTH SERVICES		6	1	14%	7
WALGREENS #03413		5	2	29%	7
ALACHUA			7	100%	7
HEALTH CARE LABORATORY SERVICES		1	6	86%	7
LABCORP RARITAN		7			7
NEW YORK STATE ELR - LONG ISLAND JEWISH VALLEY STREAM		7			7
SAMARITAN MEDICAL CENTER		7			7
FLORIDA HOSPITAL KISSIMMEE		4	3	43%	7
QUEST DIAGNOSTIC		3	4	57%	7
ASCENSION ST. VINCENT'S SOUTHSIDE			7	100%	7
FINLAY C. LABORATORY		3	4	57%	7
INTERMOUNTAIN CENTRAL LAB		1	6	86%	7
CVS/PHARMACY #10373		7			7
BOCA RATON REGIONAL HOSPITAL LAB			7	100%	7
FLORIDA CLINICAL LAB			7	100%	7
DCH REGIONAL MEDICAL CENTER LABORATORY		7			7
QUE		4	3	43%	7
RIVERSIDE MEDICAL GROUP		6	1	14%	7
FLORIDA HEALTH CARE PLANS		_	7	100%	7
RICHMOND UNIVERSITY MEDICAL CENTER		6	1	14%	7
ORMOND BEACH CENTRA CARE			7	100%	7
FLORIDA HOSPITAL WINTER GARDEN		6	1	14%	7
TOTAL ACCESS URGENT CARE		, and the second	7	100%	7
LEE COUNTY HEALTH DEPARTMENT		4	3	43%	7
KORGENE LAB		1	6	86%	7
ARCHBOLD MEMORIAL HOSPITAL/LAB		3	4	57%	7
CARITHERS PEDIATRIC GROUP		5	2	29%	7
NORTHSHORE UNIVERSITY HEALTHSYSTEM EVANSTON HOSPITAL LAB		5	7	100%	7
TRUE HEALTH DIAGNOSTICS		1	6	86%	7
AVANTE ST CLOUD		4	3	43%	7
ADVENT HEALTH CENTRE CARE		4	3	43%	7
HOLY NAME MEDICAL CENTER		6	1		7
LAKELAND REGIONAL HEALTH		0		14%	7
			7	100%	
BEAUMONT LABORATORY WATAUGA MEDICAL CENTER		1	7	100%	7
		4	2	33%	6
VA COMMUNITY CLINIC			6	100%	6
BAY CARE			6	100%	6
COLORADO DEPARTMENT OF PUBLIC HEALTH AND ENVIRONMENT			6	100%	6
ACH			6	100%	6
WALGREENS #6637		6			6

Data through Oct 6, 2020 verified as of Oct 7, 2020 at 09:25 AM

Data in this report are provisional and subject to change.

Reporting lab	Inconclusive	Negative	Positive	Percent positive	Tota
ECOLAB GROUP		2	4	67%	6
COLORADO DEPARTMENT OF HEALTH LABORATORY SERVICES DIVISION			6	100%	6
HUNT CLUB MEDICAL		5	1	17%	6
ASCENSION ST VINCENT'S SOUTHSIDE		1	5	83%	6
UM MILLER SCHOOL OF MEDICINE			6	100%	6
ENIGMA DIAGNOSTIC, INC.			6	100%	6
CAREWELL 301 - WARWICK			6	100%	6
SAINT PETER'S UNIVERSITY HOSPITAL		6			6
BAPTIST MEDICAL CENTER EAST		4	2	33%	6
HELIX DIAGNOSTICS			6	100%	6
MI2297090CV HOLLAND-23D2189684		6			6
LAB UNKNOW		6			6
MINUTECLINIC DIAGNOSTIC OF TEXAS, LLC #2580		6			6
PHELPS HOSPITAL LABORATORY		6			6
DOCTORS CLINICAL LABORATORY, INC		5	1	17%	6
MINUTECLINIC DIAGNOSTIC OF RHODE ISLAND, LLC #590		6			6
MIDMICHIGAN MEDICAL CENTER			6	100%	6
DOH-TAMPA BRANCH LABORATORY (MLK BLVD)		3	3	50%	6
PALMETTO HEALTH ALLIANCE		3	3	50%	6
WALGREENS #007354		5	1	17%	6
DORAL URGENT CARE			6	100%	6
GADSDEN REGIONAL MEDICAL CENTER		6			6
CAPITAL HEALTH PLAN LABORATORIES			6	100%	6
COVANCE CENTRAL LABORATORY			6	100%	6
GENE STREET LABORATORIES, LLC		6			6
ALACHUA COUNTY HEALTH DEPARTMENT			6	100%	6
BIOTECH CLINICAL LABORATORIES, INC.			6	100%	6
DOH JACKSONVILLE CENTRAL LABORATORY		3	3	50%	6
BETH ISRAEL DEACONESS MEDICAL CENTER			6	100%	6
LAWTON CHILES HEALTH CENTER		1	5	83%	6
ONEIDA HEALTHCARE CENTER		6			6
UNIVERSITY HOSPITAL		4	2	33%	6
SHELBY BAPTIST MEDICAL CENTER		2	4	67%	6
FLORIDA WOMAN CARE LABORATORY			6	100%	6
TMH PHYSICIAN PARTNERS - MONTICELLO		6			6
ADVENTHEALTH CENTRA CARE - SAND LAKE			6	100%	6
MAUREEN OROURKE-FUTEY			6	100%	6
MAINSTREET FAMILY SELECT		1	5	83%	6
cvs			6	100%	6
DOH – INDIAN RIVER		5	1	17%	6
LABCORP DIAGNOSTICS-MIAMI		2	4	67%	6
CONEY ISLAND HOSPITAL		6			6
LABCORP NEW PORT RICHEY			6	100%	6
CONNECTDX		2	4	67%	6
BAYCARE ALLIANT HOSPITAL			6	100%	6
NOVANT HEALTH GOHEALTH URGENT CARE-HARRISBURG		1	5	83%	6
BLOUNT MEMORIAL HOSPITAL		6			6

Data through Oct 6, 2020 verified as of Oct 7, 2020 at 09:25 AM

Data in this report are provisional and subject to change.

Reporting lab	Inconclusive	Negative	Positive	Percent positive	Total
PUBLIC HEALTH LAB		6			6
TAMIAMI LAB MILLENIUM			6	100%	6
NICHOLS INSTITUTE QUEST DIAGNOSTICS	1	2	3	50%	6
ROCKLEDGE FAMILY HEALTH			6	100%	6
BAYFRONT HEALTH PUNTA GORDA			6	100%	6
DOCTORS URGENT CARE			6	100%	6
VIRTUA VOORHEES HOSPITAL		4	2	33%	6
PATHGROUP LABS, LLC		4	1	20%	5
MONTEFIORE ST LUKE'S CORNWALL HOSPITAL		4	1	20%	5
WOODLANDS MEDICAL SPECIALISTS		3	2	40%	5
ADVENTHEALTH CARROLLWOOD			5	100%	5
WEST PACIFIC MEDICAL LABORATORY			5	100%	5
THOMAS JEFFERSON UNIVERSITY HOSPITAL		4	1	20%	5
CVS/PHARMACY #17637		5			5
DMH STEINHATCHEE FAMILY MEDICINE		3	2	40%	5
THE VILLAGES CLINICAL LAB		4	1	20%	5
WOODHULL MEDICAL AND MENTAL HEALTH CTR		5			5
FELICIDAD MEDICAL CENTER			5	100%	5
ROBERT WOOD JOHNSON HOSPITAL		4	1	20%	5
DARDEN WELLNESS CENTER		5			5
PARAMOUNT URGENT CARE			5	100%	5
EMERGENCY MEDICAL CENTER			5	100%	5
WALGREENS NO 09204		5			5
OMNICARE PHARMACY OFTEXAS 1, LP DBA OMNICARE		5			5
GLEN COVE HOSPITAL		5			5
PEDIATRIC CARE CENTER- JACKSONVILLE BEACH		1	4	80%	5
ETHOS LABORATORIES		5			5
UNKNOWN LAB			5	100%	5
NORTH FLORIDA PEDIATRICS JASPER			5	100%	5
PEDIATRIC HEALTH CARE ALLIANCE			5	100%	5
ERIC C MARSHAL MD, PC DBA MINUTECLINIC		5			5
NEW YORK STATE ELR - VA NEW YORK HARBOR HEALTHCARE SYSTEM		5			5
COMMUNITY HEALTH OF SOUTH FLORIDA			5	100%	5
HARMONY CLINIC		1	4	80%	5
GRACE PEDIATRICS			5	100%	5
GRACE REHABILITATION CENTER OF VERO BEACH		4	1	20%	5
UPMC HEALTH SYSTEM		4	1	20%	5
AEL KNOXVILLE			5	100%	5
CVS LA2297224CV NEW ORLEANS		5			5
STATEN ISLAND UNIVERSITY HOSPITAL		5			5
CVS SC2297110CV CHARLSTON		5			5
CHILDREN'S HOSPITAL OF PHILADELPHIA		5			5
CVS PHARMACY INC DBA CVS PHARMACY #10227		5			5
FRANCES WARDE MEDICAL LABORATORY		2	3	60%	5
NORTHWESTERN MEMORIAL HOSPITAL			5	100%	5
NEW YORK STATE ELR - ELLIS HOSPITAL LABORATORY		5			5
NEW YORK STATE ELR - BELLEVUE HOSPITAL CENTER DEPARTMENT		5			5

Data through Oct 6, 2020 verified as of Oct 7, 2020 at 09:25 AM

Data in this report are provisional and subject to change.

Reporting lab	Inconclusive	Negative	Positive	Percent positive	Total
NEW YORK STATE ELR - SAMARITAN HOSPITAL LABORATORY		5			5
STATEN ISLAND UNIVERSITY HOSPITAL SEGUINE AVE		5			5
ST VINCENT'S CHILTON		4	1	20%	5
DOCTOR'S IN-HOUSE LAB/COMMUNITY HEALTH CENTERS OF PINELLAS - PINELLAS P			5	100%	5
JFK MEDICAL CENTER NORTH LAB			5	100%	5
XRL SXF REF LAB		5			5
LAKE NONA MEDICAL SERVICES		3	2	40%	5
BROWARD COUNTY HEALTH DEPT.			5	100%	5
WADSWORTH CENTER - DAVID AXELROD INSTITUTE		5			5
MINUTECLINIC DIAGNOSTIC OF TEXAS, LLC		5			5
MANATEE PEDIATRICS			5	100%	5
WALGREENS #04834		5			5
MIAMI BEACH HEALTH CENTER			5	100%	5
LABCORP - ORLANDO		1	4	80%	5
MEYER PEDIATRICS		3	2	40%	5
ST ANTHONY NORTH			5	100%	5
ST CHARLES HOSPITAL LABORATORY		5			5
UAB DIV OF INFECTIOUS DISEASES LAB		5			5
MEDRITE		1	4	80%	5
PRECISION LABS LLC		2	3	60%	5
BioReference Laboratories, Inc			5	100%	5
LUXOR SCIENTIFIC LLC			5	100%	5
BIOTECH			5	100%	5
LINCOLN MEDICAL AND MENTAL HEALTH CENTER		5			5
VRL EUROFINS		3	2	40%	5
SOUTHWESTERN REGIONAL MEDICAL CENTER - TULSA		4			4
LIFE CARE OF PORT SAINT LUCIE		1	3	75%	4
MEDLOGIC, LLC		1	3	75%	4
GEORGE SAFRAN MD PC		4			4
LABCORP PHOENIX		2	2	50%	4
GENUS DIAGNOSTICS			4	100%	4
COUNTY OF LOS ANGELES			4	100%	4
TANNER MEDICAL CENTER EAST AL		4			4
ADVANCED DIAGNOSTIC LABORATORY			4	100%	4
FINLAY		1	3	75%	4
LIFE CARE CENTER OF JACKSONVILLE			4	100%	4
CARE FAST MURABELLA		2	2	50%	4
COOPER HOSPITAL/UNIVERSITY MEDICAL		4			4
LABCORP-CRYSTAL RIVER		1	3	75%	4
GENETIC TECHNOLOGICAL INNOVATIONS			4	100%	4
DELTONA HEALTH CARE			4	100%	4
FAMILY HEALTH CENTERS OF SWF LABS		1	3	75%	4
PARROTT MEDICAL CLINIC			4	100%	4
AMMON ANALYTICAL LABORATORIES		4			4
NEW YORK STATE ELR - NEW YORK METHODIST HOSPITAL		4			4
NEW YORK STATE ELR - MONTEFIORE MEDICAL CENTER LABORATORIES NORTH		4			4
EISENHOWER ARMY MEDICAL CENTER			4	100%	4
,					

Data through Oct 6, 2020 verified as of Oct 7, 2020 at 09:25 AM

Data in this report are provisional and subject to change.

Reporting lab	Inconclusive	Negative	Positive	Percent positive	Total
EGL GENETICS DIAGNOSTICS			4	100%	4
WALGREENS #06861		4			4
NEW YORK STATE ELR - NEW YORK PRESBYTERIAN-LOWER MANHATTAN		4			4
PARAMOUNT WALK-IN CLINIC		1	3	75%	4
BAYCARE OUTREACH LABORATORY HOSPITAL			4	100%	4
UAB		3	1	25%	4
TA LABCORP TAMPA			4	100%	4
NEW YORK STATE ELR - ORANGE REGIONAL MEDICAL CENTER LABORATORY		4			4
SANFORD SOUTH UNIVERSITY		4			4
CARENOW URGENT CARE - LAKE MARY			4	100%	4
GUTHRIE MEDICAL GROUP LABORATORIES		4			4
ADVENTHEALTH MEDICAL GROUP INTERNAL MEDICINE AT WINTER HAVEN		1	3	75%	4
SONIC REFERENCE LABORATORY			4	100%	4
PRECISION DIAGNOSTICS INC - NJ		4			4
OKLAHOMA STATE UNIVERSITY DIAGNOSTIC LAB			4	100%	4
UCLA HEALTHCARE CLINICAL LABS			4	100%	4
WINTER PARK CARE AND REHABILITATION			4	100%	4
WALGREEN		2	2	50%	4
CVS PHARMACY, INC DBA CVS/PHARMACY #10581		4			4
BIO-TECH CLINICAL LABORATORIES			4	100%	4
QUEST DIAGNOSITCS INCORPORATED		1	3	75%	4
DAVITA LABORATORY		4			4
DTR LABS		3	1	25%	4
FLORIDA HOSPITAL ALTAMONTE		2	2	50%	4
AARK LABORATORY		4			4
QUEST DIAGNOSTIC INC TECHINICAL			4	100%	4
SONORA QUEST LABORATORIES			4	100%	4
THE CLINIC PREMISE HEALTH			4	100%	4
FORT SANDERS REGIONAL LABORATORY		4			4
CAPE COD HOSPITAL			4	100%	4
ABBOTT NORTHWESTERN HOSPITAL LAB		1	3	75%	4
NORTHERN DUTCHESS HOSPITAL LABORATORY		4			4
MD ANDERSON			4	100%	4
MEDICAL CENTER AT OCEAN REEF		1	3	75%	4
COVENIENT CARE MEDICAL CLINIC			4	100%	4
TELEVISIT MALABAR PEDIATRICS			4	100%	4
SOUTHEASTERN REGIONAL MEDICAL CENTER			4	100%	4
NORTHERN WESTCHESTER HOSPITAL LABORATORY		3	1	25%	4
EXPRESS TESTING-ONE			4	100%	4
AFTER HOURS PEDIATRICS			4	100%	4
NOVANT HEALTH INPATIENT CARE			4	100%	4
FISHERMEN'S HOSPITAL			4	100%	4
QUEST DIAGNOSTICS- MELBOURNE			4	100%	4
NORTHPORT MEDICAL CENTER LAB		4			4
Northwell Lab			4	100%	4
UNIVERSITY OF CHICAGO MEDICAL CENTER LAB			4	100%	4
COLLIER COUNTY HEALTH DEPT.		2	2	50%	4

Data through Oct 6, 2020 verified as of Oct 7, 2020 at 09:25 AM

Data in this report are provisional and subject to change.

Reporting lab	Inconclusive	Negative	Positive	Percent positive	Total
NEW YORK STATE ELR - COLUMBIA MEMORIAL HOSPITAL LABORATORY		4			4
WALGREENS #09353		4			4
ILLINOIS DEPT OF PUBLIC HEALTH LAB - SPRINGFIELD			4	100%	4
CENTRAL FLORIDA HEALTH CARE INC			4	100%	4
WALGREENS #11293		4			4
RIVERVIEW REGIONAL MEDICAL CENTER		4			4
NAPHCARE, INC.			4	100%	4
INTERNAL MEDICINE SPECIALISTS			4	100%	4
PEDIATRICS OF ALTAMONTE		4			4
BAPTIST HEALTH			4	100%	4
CHILDREN'S MEDICAL CENTER			4	100%	4
MINUTECLINIC #4029		4			4
PENNSYLVANIA DEPARTMENT OF HEALTH BUREAU OF LABORATORIES			4	100%	4
INTERMARKET FACILITY			4	100%	4
NEW HAMPSHIRE DEPARTMENT OF HEALTH AND HUMAN SERVICES		3	1	25%	4
ST JOSEPH WOMENS HOSPITAL			4	100%	4
CELAL GUROL ERBAY, MD			4	100%	4
MISSOURI DEPARTMENT OF HEALTH AND SENIOR SERVICES			4	100%	4
PENN MEDICINE PRINCETON MEDICAL CENTER		4			4
PRIMECARE OF DOTHAN-DALEVILLE CLINIC		4			4
WALGREENS #17132		4			4
RDV SPORTSPLEX PEDIATRICS		2	2	50%	4
MINUTECLINIC, LLC #08366		3	1	25%	4
VA GULF COAST VETERANS HEALTH CARE SYSTEM			4	100%	4
STUART REHABILITATION AND HEALTHCARE			4	100%	4
NEW YORK STATE ELR - GLENS FALLS HOSPITAL DEPARTMENT OF PATHOLOGY		4			4
MIAMI CANCER INSTITUTE			4	100%	4
INFECTION CONTROL/ EMPHEALTH		3	1	25%	4
DOCTOR'S IN-HOUSE LAB/COMMUNITY HEALTH CENTERS OF PINELLAS - CLEARWATE			4	100%	4
IRL MARKET LAB			4	100%	4
IU HEALTH PATHOLOGY			4	100%	4
NEW YORK STATE ELR - INSTITUTE OF PATHOLOGY KINGS COUNTY		4			4
CAREWELL 202			4	100%	4
METHODIST MEDICAL CENTER		3	1	25%	4
MOLECULAR PATHOLOGY LABORATORY			4	100%	4
ISLAND COAST PEDIATRICS		4			4
METROPOLITAN HOSPITAL CENTER		4			4
BEEBE MEDICAL CENTER LABORATORY		3			3
CALHOUN LIBERTY HOSPITAL			3	100%	3
DACH MAIN LAB			3	100%	3
MARY IMOGENE BASSETT HOSPITAL COOPERSTOWN		3	<u> </u>	_5575	3
SIGNATURE CARE PFLUGERVILLE			3	100%	3
WALGREENS #5317		3	<u> </u>		3
MAGNOLIA PEDIATRICS			3	100%	3
FLORIDA HEALTH CARE			3	100%	3
WAKEMED		1	2	67%	3
OMNICARE PHARMACY OF TEXAS 1		3	_	J 170	3
Control and I in a state of the		3			3

Data through Oct 6, 2020 verified as of Oct 7, 2020 at 09:25 AM

Data in this report are provisional and subject to change.

Reporting lab	Inconclusive	Negative	Positive	Percent positive	Total
WIREGRASS CLINIC LLC		2	1	33%	3
QUEST DIAGNOSTICS INC		3			3
MARSHALL MEDICAL CENTER SOUTH LAB		2	1	33%	3
THE CLINIC OF PEDIATRICS & GI MEDICINE, INC			3	100%	3
SHARP MEMORIAL HOSPITAL MICROBIOLOGY DEPT			3	100%	3
MINUTECLINIC DIAGNOSTIC OF VIRGINIA, LLC #10454		3			3
OHIO STATE UNIVERSITY MEDICAL CENTER			3	100%	3
SHORE ACRES CARE CENTER			3	100%	3
JACKSONVILLE KIDS PEDIATRICS, PLLC		3			3
FLORIDA HOSPITAL LAKE MARY		3			3
TEXAS DEPARTMENT OF STATE HEALTH SERVICES		1	2	67%	3
MPG JACKSONVILLE ATLANTIC BLVD		1	2	67%	3
ST LUKES HOSPITAL LABORATORY		2	1	33%	3
MINUTECLINIC DIAGNOSTIC OF TEXAS		3			3
VIDANT MEDICAL CENTER			3	100%	3
BAPTIST ER TOWN CTR			3	100%	3
MONTANA DEPARTMENT OF PUBLIC HEALTH & HUMAN SERVICES			3	100%	3
THOMAS LANGLEY			3	100%	3
SOFTLAB			3	100%	3
TIMBER RIDGE LABORATORY			3	100%	3
MONTANA PUBLIC HEALTH LAB			3	100%	3
PRACTICE MANAGEMENT OF AMERICA, INC.			3	100%	3
VIRGINIA DIVISION OF CONSOLIDATED LABORATORIES			3	100%	3
PALMS WEST HOSPITAL			3	100%	3
PALMS OF SEBRING			3	100%	3
UNC HOSPITAL/MCLENDON CLINICAL LABORATORIES			3	100%	3
FAMILY MEDICINE AT WATERMAN		3			3
PATHLINE			3	100%	3
FAMILY AND INTERNAL MEDICINE AT AVALON PARK		3			3
TITUSVILLE FAMILY PRACTICE			3	100%	3
DELTON HEALTH CARE			3	100%	3
MONROE COUNTY HOSPITAL		2	1	33%	3
DEPARTMENT OF PATHOLOGY ROME MEMORIAL		3	_	3370	3
IOWA DEPARTMENT OF PUBLIC HEALTH		<u> </u>	3	100%	3
MONTEFIORE NYACK HOSPITAL AFFILIATED LABORATORY		3	J	20070	3
THE TERRACE OF KISSIMMEE			3	100%	3
JACKSON SOUTH COMMUNITY HOSPITAL LAB			3	100%	3
THE UNIVERSITY OF VERMONT MEDICAL CENTER		3	3	100%	3
FLORIDA CLINICAL LABORATORY - BIOREFERENCE LABORATORIES		2	1	33%	3
MADISON COUNTY MEMORIAL HOSP		2	1	33%	3
MADWAR		2	1	33%	3
VILLAGES REGIONAL HOSPITAL FREESTANDING		2	3	100%	3
MADISON HEALTH AND REHAB			3	100%	3
		2			
FLORIDA DEPARTMENT OF HEALTH IN MIAMI DADE COUNTY		2	1	33%	3
VIRACOR		2	1	33%	3
DEACONESS HOSPITAL			3	100%	3

Data through Oct 6, 2020 verified as of Oct 7, 2020 at 09:25 AM

Data in this report are provisional and subject to change.

Reporting lab	Inconclusive	Negative	Positive	Percent positive	Tota
QUATRACOR PLLC		3			3
QUEENS HOSPITAL CENTER		3			3
PALM BEACH COUNTY HEALTH DEPARTMENT LABORATORY			3	100%	3
W. FRANK WELLS NURSING HOME			3	100%	3
ADVENTHEALTH CENTRA CARE - KID'S CARE			3	100%	3
PRISMA HEALTH MIDLANDS			3	100%	3
KEY WEST URGENT CARE, INC		3			3
GENEVA GENERAL HOSPITAL LABORATORY		3			3
KETTERING HEALTH			3	100%	3
KEY WEST HEALTH AND REHAB			3	100%	3
AMERICAN FAMILY CARE- ORANGE BEACH			3	100%	3
MERCY HEALTH—MUSKEGON		3			3
NEW YORK STATE ELR - CHAMPLAIN VALLEY PHYSICIANS HOSPITAL		3			3
CONSULATE HEATH CARE AT WEST ALTAMONTE			3	100%	3
ARCPOINT LABS		3			3
EAST BANK HOSPITAL - UNIVERSITY OF MINNESOTA MEDICAL CENTER			3	100%	3
SCIENTIFIC LABORATORY DIVISION			3	100%	3
CAPTAIN JAMES A. LOVELL FEDERAL HEALTHCARE CENTER			3	100%	3
MEDICAL CENTER ENTERPRISE			3	100%	3
HARBOUR ISLAND PEDIATRICS			3	100%	3
NORTH BROWARD HOSPITAL DISTRICT HEALTHCARE FOR THE HOMELESS			3	100%	3
QUEST ELR		2	1	33%	3
GENE TOX WORLDWIDE		3			3
AMERICAN FAMILY MEDICAL		3			3
UNIVERSITY OF WASHINGTON MEDICAL CENTER			3	100%	3
LABCORP - PALM BEACH GARDENS			3	100%	3
SSM HEALTH ST LOUIS MICROBIOLOGY LABORATORY		1	2	67%	3
LABCORP - LEESBURG			3	100%	3
BAYCARE MEDICAL GROUP			3	100%	3
HENNEPIN COUNTY MEDICAL CENTER (HCMC)			3	100%	3
WALGREENS #06428		3			3
BARONESS ERLANGER HOSPITAL		3			3
BAY CARE LAB SERVICES/ST. ANTHONY'S HOSPITAL			3	100%	3
UNKNOWN - MI		2	1	33%	3
WALGREENS #10775		3			3
CONSOLIDATED LABORATORY SERVICES			3	100%	3
ACCESS HEALTH CARE		2	1	33%	3
MEMORIAL HEALTH CARE SYSTEMS			3	100%	3
NEW YORK STATE ELR - FLUSHING HOSPITAL MEDICAL CENTER		2	1	33%	3
WEST			3	100%	3
NORTH NAPLES HOSPITAL RESPIRATORY THERAPY DEPARTMENT			3	100%	3
CSL PLASMA			3	100%	3
PATIENT FIRST - ALLENTOWN			3	100%	3
MINUTECLINIC DIAGNOSTIC OF KANSAS, PA #8543		3			3
WILLIAM A HINTON STATE LABORATORY INSTITUTE		1	2	67%	3
VA OUTPATIENT			3	100%	3

Data through Oct 6, 2020 verified as of Oct 7, 2020 at 09:25 AM

Data in this report are provisional and subject to change.

Reporting lab	Inconclusive	Negative	Positive	Percent positive	Total
JOHNS HOPKINS MEDICAL LABORATORIES		1	2	67%	3
ASCENSION SACRED HEART BAY LABORATORY			3	100%	3
LAKE PORT SQUARE			3	100%	3
INDIGO MANOR NURSING AND REHABILITATION CENTER			3	100%	3
MAYO		1	2	67%	3
MARYLAND STATE DEPT OF HEALTH	2		1	33%	3
JOE DIMAGGIO CHILDREN'S HOSPITAL		1	2	67%	3
DYNACARE LABORATORIES			3	100%	3
SENTARA NORFOLK GENERAL HOSPITAL CENTRAL LAB			3	100%	3
INDIANA STATE DEPARTMENT OF HEALTH		1	2	67%	3
NOT INDICATED		1	2	67%	3
NORTH SHORE HOSP. INFECTION CONTROL			3	100%	3
SOUTHEASTERN LABORATORY			3	100%	3
PATIENTS FIRST LAKE ELLA MEDICAL CENTER		3			3
ALABAMA DEPARTMENT OF PUBLIC HEALTH		1	2	67%	3
YOUR FAMILY WALK-IN CLINIC			3	100%	3
CPL LABS			3	100%	3
MIAMI BEACH COMM HLT CTR - NORTH			3	100%	3
NORTH PINELLAS CHILDRENS MEDICAL CENTER			3	100%	3
WALGREENS #19348		3			3
LAHEY CLINIC MEDICAL CENTER			3	100%	3
ENGLEWOOD HOSPITAL AND MEDICAL CENTER			3	100%	3
NORTHERN LIGHT LABORATORY		1	2	67%	3
ILLINOIS DEPARTMENT OF PUBLIC HEALTH			3	100%	3
HEALTH FIRST IBM-UX			3	100%	3
WESLEY CHAPEL INTERNAL MEDICINE AND PEDIATRICS			3	100%	3
SJH			2	100%	2
PRORENATA LABS			2	100%	2
TRICORE REFERENCE LABORATORY		1	1	50%	2
TREASURE COAST COMMUNITY HEALTH			2	100%	2
TUSKAWILLA NURSING AND REHAB CENTER		1	1	50%	2
UC CORAL GABLES			2	100%	2
TRINITAS REGIONAL MEDICAL CENTER		1	1	50%	2
WYOMING COUNTY COMMUNITY HOSPITAL LABORATORY		2			2
UK HEALTHCARE			2	100%	2
PRECISION DIAGNOSTIC INC		2			2
TUFTS MEDICAL CENTER			2	100%	2
YORK HOSPITAL - LABORATORY			2	100%	2
PUBLIC HEALTH LABORATORY	1		1	50%	2
PTC LABORATORIES			2	100%	2
PREMIER LABORATORY SERVICES, LLC			2	100%	2
UF HEALTH FAMILY MEDICINE-KERNAN SQUARE			2	100%	2
PREMIER MEDICAL LABORATORY			2	100%	2
SPECIALTY LABORATORIES			2	100%	2
VETERANS OUTPATIENT CLINIC			2	100%	2
SPRINGS MEDICAL LAB		1	1	50%	2
SPRING HILL REGIONAL HOSPITAL			2	100%	2

Data through Oct 6, 2020 verified as of Oct 7, 2020 at 09:25 AM

Data in this report are provisional and subject to change.

Reporting lab	Inconclusive	Negative	Positive	Percent positive	Tota
SPARROW CENTRAL LAB			2	100%	2
SOUTHERN OCEAN MEDICAL CENTER		2			2
SCHOOL OF PHARMACY AND PHARMACEUTICAL		2			2
SARASOTA MEMORIAL MEDICAL URGENT CARE CENTER			2	100%	2
SCDHEC BUREAU OF LABORATORIES			2	100%	2
SANFORD REGIONAL HOSPITAL WORTHINGTON		2			2
ST LUKES HOSPITAL			2	100%	2
RUSH UNIVERSITY MEDICAL CENTER LABORATORY			2	100%	2
VA HOSPITAL			2	100%	2
ROHR HOME		2			2
WALGREENS #4705		2			2
VERMONT DEPARTMENT OF HEALTH LABORATORY		1	1	50%	2
SANFORD MOBILE LAB PGA TOUR		2			2
ST JOSEPHS CHILDRENS HOSPITAL OUTREACH			2	100%	2
WALGREENS #07388		2			2
VIGILINT HEALTHCARE		1	1	50%	2
SOUTH DAKOTA DEPARTMENT OF HEALTH		2			2
SHANDS AT LAKE SHORE LAB			2	100%	2
WALGREEN EASTERN CO, INC		2			2
VILLA HEALTH & REHAB			2	100%	2
VIRTUA MEMORIAL HOSPITAL BURLINGTON COUNTY			2	100%	2
VISITING PHYSICIANS ASSOCIATIONS		2			2
SIGNATURE CARE MONTROSE		1	1	50%	2
SIMED LABORATORY		1	1	50%	2
VICAR'S LANDING NURSING HOME		2			2
SOUTHEASTERN PEDIATRIC ASSOCIATES			2	100%	2
WALGREENS #03136		2			2
SCIENTIA DIAGNOSTICS			2	100%	2
WALGREENS #04417		2			2
WALGREENS #02862		2			2
WALGREENS # 05818		2			2
WALGREENS # 03852		2			2
SOUTHEAST GEORGIA HEALTH SYSTEM			2	100%	2
WALGREENS #02798		2			2
UNIVERSITY OF MICHIGAN		2			2
RAINBOW PEDIATRIC CENTER			2	100%	2
UNIVERSITY OF MARYLAND MEDICAL CENTER			2	100%	2
TALLAHASSEE MEMORIAL HEALTHCARE FAMILY MED RESIDENCY			2	100%	2
SYLVAN NURSING			2	100%	2
RAINBOW PEDIATRICS			2	100%	2
RAINY LAKE MEDICAL CENTER			2	100%	2
WEST KENDALL HOSPITAL			2	100%	2
SUNRISE DIAGNOSTIC LABORATORY			2	100%	2
QUEST DIAGNOSTICS-OCALA-SW HIGHWAY 200		2			2
TEXAS MEDCLINIC			2	100%	2
UNIVERSITY HOSPITAL OF BROOKLYN		2			2

Data through Oct 6, 2020 verified as of Oct 7, 2020 at 09:25 AM

Data in this report are provisional and subject to change.

Reporting lab	Inconclusive	Negative	Positive	Percent positive	Total
THE MINIER URGENT CARE		1	1	50%	2
UNIVERSITY LAB			2	100%	2
UNIVERSITY OF KANSAS MEDICAL CENTER			2	100%	2
QUEST DIAGNOSTICS-OCALA-SE 3RD		2			2
UNIVERSITY OF AL STUDENT HEALTH CENTER			2	100%	2
WHOLE CHILD PEDIATRICS			2	100%	2
UT SOUTHWESTERN MEDICAL CENTER			2	100%	2
RIVER GARDEN HEBREW HOME FOR THE AGED		1	1	50%	2
UT PATH			2	100%	2
RHEA MEDICAL CENTER		2			2
RIVERVIEW MEDICAL CLINIC		2			2
ROCKEFELLER UNIVERSITY CLINICAL GENOMICS LABORATOR		2			2
ST PETERSBURG PEDIATRICS-EAST BAY			2	100%	2
RJ LEE GROUP		2			2
ROANE MEDICAL CENTER		1	1	50%	2
UT MEMPHIS UNIVERSITY HEALTH SERVICES			2	100%	2
SUMNER REGIONAL MEDICAL CENTER		2			2
STEWARD ST ELIZABETH MEDICAL CENTER			2	100%	2
SUNCOAST BLOOD BANK			2	100%	2
RAPID CITY RUGENT CARE			2	100%	2
URGENT CARE NEW SMYRNA BEACH			2	100%	2
US SPECIALTY LABS			2	100%	2
ST. JOSEPH REGIONAL MEDICAL CENTER			2	100%	2
URGENT CARE WEST CLINIC			2	100%	2
State Lab Unspecifd			2	100%	2
COASTAL MEDICAL LAB			2	100%	2
CENTRA CARE DR. PHILLIPS			2	100%	2
NATURE COAST REGIONAL MEDICAL CENTER			2	100%	2
LOWELL GENERAL HOSPITAL			2	100%	2
BAPTIST HEALTH MEDICAL CENTER			2	100%	2
AZALEA HEALTH		1	1	50%	2
NEBRASKA MEDICAL CENTER			2	100%	2
ECLRS		1	1	50%	2
LAB CORP PHOENIX			2	100%	2
CELERION			2	100%	2
MOUNT SINAI HOSPITAL LABORATORY		1	1	50%	2
MUNSON MEDICAL CENTER			2	100%	2
CONEMAUGH MEMORIAL MEDICAL CENTER		2			2
HEALTH NETWORK LABORATORIES		1	1	50%	2
COMPUNET CLINICAL LAB			2	100%	2
COMMONWEALTH OF MASSACHUSETTS			2	100%	2
NATIONWIDE LABORATORY SERVICES		1	1	50%	2
HARTFORD HOSPITAL ANCILLARY LAB		1	1	50%	2
NATIONAL JEWISH HEALTH		_	2	100%	2
LEGACY LABORATORY SERVICES			2	100%	2
EMORY UNIVERSITY HOSPITAL			2	100%	2
NEW YORK STATE ELR - MONTEFIORE MEDICAL CENTER LABORATORIES - WEILER		1	1	50%	2

Data through Oct 6, 2020 verified as of Oct 7, 2020 at 09:25 AM

Data in this report are provisional and subject to change.

Reporting lab	Inconclusive	Negative	Positive	Percent positive	Total
GREENVILLE MEMORIAL HOSPITAL LAB			2	100%	2
NLC LABS			2	100%	2
EPIPHANY HEALTH			2	100%	2
NORTH DAKOTA DEPT OF HEALTH MICROBIOLOGY			2	100%	2
LABCORP - JACKSONVILLE			2	100%	2
ATLANTIC CONSOLIDATED LABORATORY		2			2
NEW YORK STATE ELR - MERCY MEDICAL CENTER		2			2
LABCORP - DAYTONA BEACH			2	100%	2
GROVES CENTER			2	100%	2
LONG ISLAND JEWISH FOREST HILLS HOSPITAL		2			2
CENTRA CARE WINTER HAVEN		1	1	50%	2
NEW YORK STATE DEPARTMENT OF HEALTH		1	1	50%	2
NEW YORK STATE ELR - ERIE COUNTY PUBLIC HEALTH CLINICAL		2			2
LEXINGTON MEDICAL CENTER			2	100%	2
NEW YORK STATE ELR - AUBURN COMMUNITY HOSPITAL		2			2
NEW YORK STATE ELR - CENTREX CLINICAL LABS INC		2			2
MADISON COUNTY HEALTH DEPARTMENT		2			2
MEMORIAL SLOAN KETTERING CANCER CENTER		1	1	50%	2
CARE 365			2	100%	2
DAIRY ROAD URGENT CARE			2	100%	2
MEMORIAL HERMANN CONSOLIDATED LABORATORY SERVICES			2	100%	2
CARENOW URGENT CARE			2	100%	2
BIRMINGHAM VAMC		1	1	50%	2
BIOHEALTH MEDICAL LAB INC			2	100%	2
JACKSON LABORATORY OF GENOMIC MEDICINE		2			2
BLISS HEALTHCARE SERVICES			2	100%	2
MEDSTAR HARBOR HOSPITAL			2	100%	2
MEDICAL CENTER LABORATORY			2	100%	2
INTERNAL MEDICINE ASSOCIATES-DUNELLON			2	100%	2
BRITO MEDICAL CENTER			2	100%	2
CROSSROADS			2	100%	2
CUMBERLAND MEDICAL CENTER INC		2			2
ISLAND COAST PEDIATRICS IN-HOUSE LAB		2			2
MEDRITE URGENT CARE			2	100%	2
IN & OUT URGENT CARE METAIRIE			2	100%	2
MEDLABS DIAGNOSTICS		2			2
MINUTECLINIC DIAGNOSTIC		1	1	50%	2
MINUTECLINIC DIAGNOSTIC OF PENNSYLVANIA, LLD #1545		2			2
JOHN D. ARCHBOLD MEM. HOSPITAL			2	100%	2
MINUTE CLINIC, LLC DBA MINUTECLINIC #4505		2			2
JOHNNIE RUTH CLARKE LAB			2	100%	2
BAYLOR ESOTERIC AND MOLECULAR LAB			2	100%	2
MAILBOX DIAGNOSTICS		1	1	50%	2
JOHNSON CITY MEDICAL CENTER		1	1	50%	2
JRS LABORATORY			2	100%	2
JERSEY SHORE MEDICAL CENTER		2			2
			2		

Data through Oct 6, 2020 verified as of Oct 7, 2020 at 09:25 AM

Data in this report are provisional and subject to change.

Reporting lab	Inconclusive	Negative	Positive	Percent positive	Tota
MID FLORIDA CLINICAL LABORATORY		1	1	50%	2
CAREWELL URGENT CARE			2	100%	2
BFT LAB			2	100%	2
MARSHFIELD LABORATORIES			2	100%	2
MID-HUDSON VALLEY DIVISION OF WESTCHESTER MEDICAL		2			2
CARL R DARNALL ARMY MEDICAL CENTER			2	100%	2
HOME ACCESS HEALTH			2	100%	2
CORTLAND REGIONAL MEDICAL CENTER		2			2
PEACEHEALTH LABORATORIES		1	1	50%	2
FEDERAL CORRECTIONAL INSTITUTION MARIANNA			2	100%	2
FLORIDA MEDICAL CLINIC PA		2			2
FCHC (OB)-DARWIN SQUARE CTR.			2	100%	2
FLORIDA KEYS PED & ADOLES CTR			2	100%	2
ADVENTHEALTH FAMILY MEDICINE AT TUSKAWILLA		2			2
ADVENTHEALTH CENTRA CARE- SANDLAKE		2			2
CLERMONT ADVENTHEALTH CENTRA CARE			2	100%	2
LABORATORY CORPORTATION OF AMERICA		1	1	50%	2
LAKEVIEW CENTER, INC.		2			2
LAKESIDE OAKS			2	100%	2
LAKEVIEW HEALTH SYSTEMS			2	100%	2
GALEN BAYLOR EXTENSION		2			2
PALOS COMMUNITY HOSPTAL LABORATORY			2	100%	2
FAST TRACK URGENT CARE CENTER - DOWNTOWN			2	100%	2
FLORIDA MEDICAL SPECIALISTS		2			2
ALLIANCE FOR MULTISPECIALTY RESEARCH		2			2
MAKO MEDICAL			2	100%	2
PINELLAS PARK HEALTH CENTER - PINELLAS CHD			2	100%	2
PINELLAS POINT NURSING AND REHAB			2	100%	2
PIEDMONT HOSPITAL LAB			2	100%	2
LABCORP SOUTH CHARLESTON			2	100%	2
ADVANCED MEDICAL CARE			2	100%	2
FLORIDA CLINICAL LABORATORY INC			2	100%	2
ABSOLUTE HEALTH INTERNAL MED & PEDIATRICS		2			2
PIONEER CLINICAL LAB, LLC		2			2
ACL LABORATORIES INDUSTRIAL TOXICOLOGY			2	100%	2
FIRST CARE - MIDDLESBORO			2	100%	2
PHYSICIANS LABORATORY SERVICES			2	100%	2
PHYSICIANS IMMEDIATE CARE AURORA			2	100%	2
ADVENTHEALTH CENTRA CARE - SOUTH ORANGE		1	1	50%	2
ADVANCED URGENT CARE LLC			2	100%	2
PHYSICIANS REGIONAL CLINIC		2			2
CITRUS PARK			2	100%	2
ADVANCED URGENT CARE CENTER OF THE UPPER KEYS			2	100%	2
PHYSICIANS PRIMARY CARE OF SOUTHWEST FLORIDA		2			2
PALM CITY NURSING AND REHAB CENTER			2	100%	2
AMERICAN MEDICAL LABORATORIES			2	100%	2
OHIO DEPARTMENT OF HEALTH LABORATORY		2			2

Data through Oct 6, 2020 verified as of Oct 7, 2020 at 09:25 AM

Data in this report are provisional and subject to change.

Reporting lab	Inconclusive	Negative	Positive	Percent positive	Tota
Cleveland Clinic Weston			2	100%	2
LAKEWOOD RANCH ER 24/7			2	100%	2
NOVADX		2			2
GEISINGER MEDICAL CENTER		2			2
ERIE COUNTY MEDICAL CTR CLINICAL LABS		2			2
OKLAHOMA STATE DEPARTMENT OF HEALTH-PUBLIC HEALTH LABORATORY			2	100%	2
NORTHEAST ALABAMA REGIONAL MEDICAL CENTER		1	1	50%	2
LABCORP - OHIO			2	100%	2
GENETIC ASSAYS INC			2	100%	2
NOVANT HEALTH PRESBYTERIAN		1	1	50%	2
NOT GIVEN		1	1	50%	2
NORTHWELL HEALTH			2	100%	2
ARNOLD PALMER HOSPITAL LABORATORY			2	100%	2
LEEESBURG REGIONAL MEDICAL CENTER		1	1	50%	2
APOLLO SURGERY CENTER			2	100%	2
GANDY CROSSING CARE CENTER			2	100%	2
ORCHID COVE			2	100%	2
LABCORP - STUART		1	1	50%	2
GEORGIA DEPARTMENT OF PUBLIC HEALTH			2	100%	2
CGH MEDICAL CENTER			2	100%	2
OSWEGO HOSPITAL LABORATORY		2			2
ALTRU DIAGNOSTICS INC			2	100%	2
OMNI			2	100%	2
ONSLOW MEMORIAL HOSPITAL LABORATORY		2			2
ALVERNO CLINICAL LABORATORIES			2	100%	2
NORTH SHORE HEMATOLOGY-ONCOLOGY ASSOCIATES, PC		2			2
ORANGE COUNTY HEALTH DEPARTMENT		1	1	50%	2
ORANGE COUNTY HEALTH DEPT			2	100%	2
CHRISTIANA HOSPITAL		1			1
UNIVERSITY OF BALTIMORE WASHINGTON MEDICAL CENTER			1	100%	1
CLINICAL LABORATORY DEPARTMENT			1	100%	1
UNIVERSITY OF FLORIDA			1	100%	1
CHRISTUS SPOHN HOSPITAL			1	100%	1
CRESTWOOD MEDICAL CENTER		1			1
UNIVERSITY OF IOWA HOSPITALS & CLINICS			1	100%	1
UNIVERSITY OF FLORIDA LAB-OUTPATIENT			1	100%	1
UPMC NORTHWEST HOSPITAL			1	100%	1
CONWAY MEDICAL CENTER			1	100%	1
UPSON REGIONAL MEDICAL CENTER			1	100%	1
COOPER CLINIC			1	100%	1
CONSULATE HEALTH CARE SAFETY HARBOR			1	100%	1
UNIVERSITY OF MISSOURI HEALTHCARE			1	100%	1
COMPREHENSIVE CHILDCARE			1	100%	1
CLEVELAND CLINIC OHIO LABORATORIES			1	100%	1
UNIVERSITY OF MISSOURI HEALTH CARE			1	100%	1
CLIFTON-FINE HOSPITAL LABORATORY		1			1

Data through Oct 6, 2020 verified as of Oct 7, 2020 at 09:25 AM

Data in this report are provisional and subject to change.

Reporting lab	Inconclusive	Negative	Positive	Percent positive	Total
CITYMD		1			1
CRESTVIEW REHABILITATION CENTER			1	100%	1
COASTAL INTERNAL MEDICINE		1			1
CLEVELAND TENNESSEE HOSPITAL COMPANY		1			1
UNKN			1	100%	1
CLAYMED OF NORTH FLORIDA			1	100%	1
UNIVERSITY OF MARYLAND PATHOLOGY ASSOCIATES			1	100%	1
ENZO LABS INC			1	100%	1
ERDOX		1			1
TRUMAN MEDICAL CENTER - HOSPITAL HILL			1	100%	1
EMERALD COAST HOSPICE - CRESTVIEW		1			1
ESOTERIX GENETIC LABORATORIES		1			1
ESTATES MEDICAL CENTER		1			1
ESOTERIC LAB			1	100%	1
TREASURE COAST MEDICAL ASSOCIATES			1	100%	1
ELMHURST MEMORIAL HOSPITAL			1	100%	1
EAST TENNESSEE STATE UNIVERSITY		1			1
EDGAR PRICE FAMILY & CHILDREN HEALTHCARE CENTER			1	100%	1
EAR NOSE AND THROAT ASSOCIATES OF MANATEE, P.A.		1			1
EAST FL CORE LAB			1	100%	1
ELITE CARE			1	100%	1
TUKA PEDIATRICS			1	100%	1
EH FARGO HOSPITAL LABORATORY			1	100%	1
TWIN			1	100%	1
EXCEL URGENT CARE OF NJ			1	100%	1
FHMG- FLORIDA HOSPITAL MEDICAL GROUP		1			1
THOMAS HOSPITAL			1	100%	1
FHCP-ORANGE CITY			1	100%	1
THYROID SPECIALTY LABORATORY			1	100%	1
FIRST QUALITY LABORATORY			1	100%	1
FIT4LIFE MEDICAL CENTER			1	100%	1
FIRST CHOICE MEDICAL PC			1	100%	1
THE WOLFF CENTER FOR CHILD & ADOLESCENT HEALTH			1	100%	1
TIEHH BIOTERRORISM RESPONSE LAB			1	100%	1
EXPRESSCARE URGENT CARE CENTER			1	100%	1
FAIRVIEW SOUTHDALE			1	100%	1
EXCEPTIONAL EMERGENCY CENTER			1	100%	1
EXPRESS LAB LIVINGSTON			1	100%	1
FAMILY CARE PARTNERS			1	100%	1
TIMPANOGOS REGIONAL HOSPITAL			1	100%	1
FALMOUTH BY THE SEA			1	100%	1
TMH CANCER CENTER LABORATORY			1	100%	1
UNITED LABORATORY SERVICES CORP			1	100%	1
DE TAR HOSPITAL			1	100%	1
DAYSPRING SENIOR LIVING		1			1
UNITED MEMORIAL MEDICAL CENTER			1	100%	1
DELAWARE DIAGNOSTICS LABS			1	100%	1

Data through Oct 6, 2020 verified as of Oct 7, 2020 at 09:25 AM

Data in this report are provisional and subject to change.

Reporting lab	Inconclusive	Negative	Positive	Percent positive	Tota
DEPARTMENT OF HEALTH AND HUMAN SERVICES DIVISION OF BEHAVIORAL HEALTH		1			1
UNITED HEALTHCARE			1	100%	1
DEACONESS URGENT CARE CENTER			1	100%	1
DALLAS MEDICAL CENTER			1	100%	1
CULVER CITY URGENT CARE			1	100%	1
UNIVERSITY HOSPITALS OF CLEVELAND			1	100%	1
CROSSVILLE MEDICAL GROUP		1			1
CRUC CMCH-COVID-19		1			1
CVS/PHARMACY # 07762		1			1
CVS/PHARMACY #12000		1			1
CVS PHARMACY, INC DBA CVS/PHARMACY #00988		1			1
CVS UT2297068CV SALT LAKE CITY		1			1
DERMDX, DIV OF AURORA DIAGNOSTICS/BERNHARDT LAB		1			1
DOTHAN PEDIATRIC CLINIC			1	100%	1
DSI LABORATORIES-NAPLES-7TH			1	100%	1
DOCTORS HOSPITAL OF LAREDO			1	100%	1
UF KANAPAHA LAB BEAKER		1			1
UCC - WELLINGTON			1	100%	1
DUKE UNIVERSITY POINT OF CARE TESTING PROGRAM			1	100%	1
DUKE HEALTH REGIONAL HOSPITAL			1	100%	1
UCH LAB			1	100%	1
UF STUDENT HEALTH CARED CENTER			1	100%	1
UMASS MEMORIAL/MARLBORO HOSPITAL			1	100%	1
UMASS MEMORIAL MEDICAL CENTER, INC		1			1
DESERT HOSPITAL/CPHU CLINICAL LABORATORY			1	100%	1
DHEC - S.C PUBLIC HEALTH LAB			1	100%	1
DOCTOR'S WALK-IN CLINIC / QUEST DIAGNOSTICS			1	100%	1
DOCTOR'S IN-HOUSE LAB/COMMUNITY HEALTH CENTERS OF PINELLAS - JOHNNIE R			1	100%	1
DMC UNIVERSITY LABORATORIES		1			1
DOCS URGENT CARE			1	100%	1
AVANTE INVERNESS			1	100%	1
AVERA ST. MARY'S HOSPITAL			1	100%	1
AUSTIN PUBLIC HEALTH			1	100%	1
AUSTIN REGIONAL CLINIC MICROBIOLOGY LAB			1	100%	1
BABTIST HOSPITAL			1	100%	1
BAPTIST OUTPATIENT			1	100%	1
BAPTIST OUTPATIENT SERVICES			1	100%	1
BAPTIST HEALTH LEXINGTON			1	100%	1
BAPTIST MEMORIAL HEALTH CARE		1			1
Auburn Community Hospital Laboratory			1	100%	1
WASHINGTON STATE DEPARTMENT OF HEALTH PUBLIC HEALTH LABORATORIES			1	100%	1
ASPEN VALLEY HOSPITAL			1	100%	1
ATHENS LIMESTONE HOSPITAL		1			1
AUGUSTA HEALTH CLINICAL LABORATORY			1	100%	1
Walker BaptistMedCtr			1	100%	1
WALK IN URGENT CARE			1	100%	1

Data through Oct 6, 2020 verified as of Oct 7, 2020 at 09:25 AM

Data in this report are provisional and subject to change.

Reporting lab	Inconclusive	Negative	Positive	Percent positive	Total
WALKIN MEDICAL URGENT CARE,NEW CITY			1	100%	1
BAYLOR COLLEGE OF MEDICINE			1	100%	1
BAYMEADOWS PRIMARY CARE		1			1
BAYFRONT HEALTH DADE CITY			1	100%	1
WALGREENS #05362		1			1
WALGREENS #03234		1			1
BAYSTATE MEDICAL CENTER			1	100%	1
BEAUFORT MEMORIAL			1	100%	1
BAYONET POINT HOSPITAL LAB			1	100%	1
BAYSHORE LABORATORY			1	100%	1
BARBARA O'REILLY MD PA		1			1
WALGREENS #07636		1			1
WALGREENS #10275		1			1
WALGREENS #10125		1			1
BARDMOOR LABORATORY			1	100%	1
BAYCARE OUTREACH LAB			1	100%	1
WALGREENS #05711		1			1
WALGREENS #06961		1			1
BASCOM PALMER-MICRO LAB			1	100%	1
AFFILIATED LABORATORIES INC			1	100%	1
WILMINGTON VA MEDICAL CENTER			1	100%	1
AFC PATRIOT URGENT CARE			1	100%	1
WINDERMERE MEDICAL CENTER			1	100%	1
AFFINITY URGENT CARE			1	100%	1
ALABAMA CLINICS			1	100%	1
ALABAMA REFERENCE LAB			1	100%	1
AHEC CLINIC		1			1
WILDLIGHT LAB			1	100%	1
ADVANCED LABORATORY SERVICES			1	100%	1
WYOMING PUBLIC HEALTH LAB			1	100%	1
ACCESS HEALTH CARE PHYSICIANS			1	100%	1
ACCESSLAB		1			1
ADVANCED MEDICAL GROUP			1	100%	1
ADVENT HEALTH PRIMARY CARE AT OWASA			1	100%	1
ADVENTIST HINSDALE HOSPITAL LABORATORY			1	100%	1
ADVANCED MEDICAL LABORATORIES (AML)			1	100%	1
ADVANCED URGENT CARE OF MARATHON			1	100%	1
WEST COAST CLINICAL LABS INC			1	100%	1
APS-SUMMIT CARE PHARMACY, LLC DBA OMNICARE		1			1
ANGEL KIDS PEDIATRICS- NORMANDY LOCATION		1			1
APOLLO HEALTH & REHABILITATION			1	100%	1
ARIZONA STATE LABORATORY			1	100%	1
WELLINGTON WEST 100176			1	100%	1
ASCENSION ST. MICHAEL'S HOSPITAL LAB			1	100%	1
WELLNOW URGENT CARE-OSWEGO			1	100%	1
ARKANSAS DEPARTMENT OF HEALTH			1	100%	1
WESTON COUNTY HEALTH SERVICES			1	100%	1

Data through Oct 6, 2020 verified as of Oct 7, 2020 at 09:25 AM

Data in this report are provisional and subject to change.

Reporting lab	Inconclusive	Negative	Positive	Percent positive	Total
ALLIANCE LABORATORY SERVICES			1	100%	1
ALBIBI			1	100%	1
WESTOX LABS		1			1
ALPHA CLINICAL LABORATORY CORP.			1	100%	1
WEST PALM BEACH VAMC			1	100%	1
AMD			1	100%	1
ALTAMONTE PEDIATRIC ASSOC			1	100%	1
WEST VIRGINIA UNIVERSITY HOSPITALS			1	100%	1
VALLEY HOSPITAL MEDICAL CENTER		1			1
CELEBRATION HOSPITAL			1	100%	1
CEDARS-SINAI MEDICAL CENTER			1	100%	1
VALLEY MEDICAL LABORATORY			1	100%	1
VAIL VALLEY MEDICAL CENTER			1	100%	1
VA LONG BEACH HEALTHCARE			1	100%	1
VA HOSPITAL PATH & LAB			1	100%	1
VA OUTPATIENT CLINIC			1	100%	1
VA OUT PATIENT CENTER			1	100%	1
VAULT HEALTH			1	100%	1
CAROLINAS HEALTHCARE SYSTEM LAB			1	100%	1
VELOCITY CARE			1	100%	1
VAULT MEDICAL SERVICES			1	100%	1
YUMA REGIONAL MEDICAL CENTER			1	100%	1
CATHOLIC HEALTH SYSTEM DEPT LABORATORY		1			1
CBC LAB			1	100%	1
CAROMONT HEALTH			1	100%	1
CATHEDRAL GERONTOLOGY CENTER DBA CATHEDRAL CARES			1	100%	1
USF PHYSICIANS GROUP			1	100%	1
CHESAPEAKE REGIONAL MEDICAL CENTER			1	100%	1
CHATSWORTH ASSISTED LIVING COMMUNITY AT PGA NATIONAL			1	100%	1
UT AUSTIN UNIVERSITY HEALTH SERVICES			1	100%	1
CHIEFLAND MEDICAL CENTER			1	100%	1
US LABORATORIES			1	100%	1
CHP COVID-19 (TX)			1	100%	1
CHILDREN'S HEALTHCARE OF ATLANTA/EGLESTON		1			1
CHILDRENS MEDICAL CENTER			1	100%	1
CENTRAL FLORIDA PEDIATRICS			1	100%	1
CERTIVIA LABORATORIES			1	100%	1
CENTRAL DUPAGE HOSPITAL			1	100%	1
VA GREATER LOS ANGELES HEALTH CARE SYSTEM			1	100%	1
UW MEDICINE VIROLOGY LAB			1	100%	1
UTMB PATHOLOGY CLINICAL SERVICES LABORATORY			1	100%	1
CHARLOTTE CHD PORT CHARLOTTE		1			1
UW HOSPITAL AND CLINICS			1	100%	1
CFCH - FROSTPROOF			1	100%	1
VISTA DEL SOL MED ASSOC		1			1
			1	100%	
BLOOD SYSTEMS LABORATORIES			1	100%	1

Data through Oct 6, 2020 verified as of Oct 7, 2020 at 09:25 AM

Data in this report are provisional and subject to change.

Reporting lab	Inconclusive	Negative	Positive	Percent positive	Total
VITAE DIAGNOSTICS			1	100%	1
BLUEWATER TOXICOLOGY			1	100%	1
BORINQUEN HEALTH CENTER			1	100%	1
BOSTON MEDICAL CENTER			1	100%	1
BLUFFTON HEALTH CENTER			1	100%	1
BMC/JACSONVILLE		1			1
BEAUMONT HOSPITAL			1	100%	1
BEAUMONT HOSPITAL, GROSSE POINTE			1	100%	1
WALGREENS # 7308		1			1
WALGREENS # 19866		1			1
BEAUMONT REFERENCE LABORATORY			1	100%	1
BIODORON LABORATORIES			1	100%	1
BIOMERIEUX			1	100%	1
BELLIN HEALTH LAB			1	100%	1
BERKSHIRE MEDICAL CENTER			1	100%	1
CALIFORNIA PUBLIC HEALTH LABORATORY			1	100%	1
CANDLER HOSPITAL			1	100%	1
BUFFALO VAMC			1	100%	1
CAH ACQUISITION COMPANY 11 LLC			1	100%	1
VIBRANT AMERICA		1			1
CAREWELL JW - WORCESTER LNC			1	100%	1
CAREWELL URGENT CARE FITCHBURG			1	100%	1
CARESPOT		1			1
CAREWELL 203			1	100%	1
BRANDON OUTREACH CLINIC			1	100%	1
Viracor Eurofins			1	100%	1
BOULDER COMMUNITY HOSPITAL			1	100%	1
VIRGINIA DEPT OF HEALTH OFFICE OF EPIDEMIOLOGY			1	100%	1
BRANDON REGIONAL EMERGENCY CTR			1	100%	1
VILKOR SCIENTIFIC			1	100%	1
BUENA VIDA ESTATES			1	100%	1
BRISTOL REGINAL MEDICAL CENTER			1	100%	1
BROOKSVILLE REGIONAL HOSPITAL			1	100%	1
MIAMI BEACH URGENT CARE			1	100%	1
MICHIGAN HEALTH CLINIC LABORATORIES		1			1
METRO HEALTH HOSPITAL LABORATORY		1			1
MHS LAB		1			1
MID FLORIDA COMMUNITY SERVICES			1	100%	1
SACRED HEART MEDICAL GROUP			1	100%	1
MILFORD REGIONAL HOSPITAL			1	100%	1
SAINT JOSEPHS HOSPITAL OF ATLANTA			1	100%	1
SAINT BARNABAS MEDICAL CENTER		1			1
MERCY HEALTH LAB		_	1	100%	1
SANTA MONICA CA-UCLA MC			1	100%	1
MEMORIAL HEALTH UNIVERSITY MEDICAL CENTER			1	100%	1
MERCY - NORTH IOWA			1	100%	1
MERCY MEDICAL CENTER			1	100%	1

Data through Oct 6, 2020 verified as of Oct 7, 2020 at 09:25 AM

Data in this report are provisional and subject to change.

Reporting lab	Inconclusive	Negative	Positive	Percent positive	Tota
SANFORD PGA CH BUFFALO RIDGE SPRINGS		1			1
MERITUS MEDICAL CENTER			1	100%	1
MERCYONE DES MOINES MEDICAL CENTER			1	100%	1
MERITER LABORATORIES			1	100%	1
MOUNT SINAI HOSPITAL			1	100%	1
RIVIERA BEACH HEALTH CENTER LAB			1	100%	1
MOSAIC MEDICAL CENTER MARYVILLE			1	100%	1
Robert Cranfield			1	100%	1
Mt Sinai Aventura			1	100%	1
RIVERSIDE COUNTY PUBLIC HEALTH LABORATORY			1	100%	1
RIDGEWOOD DIAGNOSTIC LABORATORY			1	100%	1
RIVERSIDE METHODIST HOSPITAL LAB			1	100%	1
MV MEDICAL PRACTICE DBA PRIMARY URGENT CARE		1			1
MISSION HOSPITAL			1	100%	1
MISSOURI DEPARTMENT OF HEALTH AND SENIOR SERVICES - STATE PH LAB		1			1
MINUTE CLINIC DIAGNOSTIC OF VIRGINIA		1			1
MINUTECLINIC DIAGNOSTICS MEDICAL GROUP		1			1
MIZELL MEMORIAL HOSPITAL			1	100%	1
MONROE COUNTY HEALTH DEPARTMENT			1	100%	1
MORTON PLANT			1	100%	1
ROCKLEDGE HEALTH & REHABILITATION CENTER			1	100%	1
MONMOUTH MEDICALC ENTER		1			1
MARYLAND DEPARTMENT OF HEALTH AND MENTAL HYGIENE-LABORATORIES			1	100%	1
SHAMRA MEDICAL LABORATORY			1	100%	1
SHARON REGIONAL MEDICAL CENTER			1	100%	1
MARYLAND DEPARTMENT OF HEALTH AND MENTAL HYGIENE			1	100%	1
SHAH			1	100%	1
MC DIAGNOSTIC OF CONNECTICUT PC #459		1			1
SEMINOLE PAVILION HEALTH CENTER			1	100%	1
Masonic Medical Research Institute			1	100%	1
MAYO CLINIC LABS			1	100%	1
MAIMONIDES MEDICAL CENTER		1			1
SIGNATURE CARE MIDLAND			1	100%	1
SILVERMAN			1	100%	1
MAGNOLIA ADULT, LLC			1	100%	1
SIGNATURE CARE EMERGENCY CENTER			1	100%	1
MARINA DEL REY HOSPITAL LAB			1	100%	1
MARION COUNTY HEALTH DEPARTMENT			1	100%	1
MARCO ISLAND HOSPITAL INC D/B/A			1	100%	1
MARIANNA HEALTH AND REHAB		1			1
MEDICAL CITY DALLAS HOSPITAL			1	100%	1
SCIENCE CARE			1	100%	1
MEDICAL CENTER OF CENTRAL GEORGIA			1	100%	1
SCIENTIFIC LABORATORY COMPANY		1			1
MEDICAL CLINIC OF HOUSTON			1	100%	1
MEDONE URGENT CARE			1	100%	1
MEDSTAR HEALTH URGENT CARE			1	100%	1

Data through Oct 6, 2020 verified as of Oct 7, 2020 at 09:25 AM

Data in this report are provisional and subject to change.

Reporting lab	Inconclusive	Negative	Positive	Percent positive	Total
MEDICAL UNIVERSITY SC HOSPITAL			1	100%	1
SARKIS CLINICAL TRIALS			1	100%	1
MD NOW URGENT CARE CENTER INC.			1	100%	1
MDS PHARMA SERVICES		1			1
MCH PHYSICIANS GROUP			1	100%	1
SELF REGIONAL HEALTHCARE			1	100%	1
MEDCOMP SCIENCES, LLC			1	100%	1
SCRIPPS CLINIC MEDICAL			1	100%	1
MEDICAL ASSOCIATES OF CARTER		1			1
MEDICAL ARTS LABORATORY			1	100%	1
SEA LEVEL LABS			1	100%	1
RHODE ISLAND DEPARTMENT OF HEALTH			1	100%	1
PATHOLOGYT & LAB MEDICINE SERVICES			1	100%	1
PCR DIAGNOSTICS			1	100%	1
PATHOLOGY REFERENCE LAB LLC			1	100%	1
PUTNAM HOSPITAL CENTER LABORATORY		1			1
PEACE RIVER MEDICAL CENTER		1			1
PEDIATRIC ASSOCIATES - MIAMI LAKES		1			1
PEDIATRIC HEALTHCARE ALLIANCE			1	100%	1
PEACHEALTH LABORATORIES		1			1
PEDIATRIC ASSOCIATES - JACKSONVILLE			1	100%	1
OXY-GENLAB			1	100%	1
PALM SPRINGS GENERAL HOSPITAL			1	100%	1
QUEST DIAGNOSITCS		1			1
QUEST - HOUSTON LAB			1	100%	1
PALMA CEIA MED GROUP-SWANN		1			1
PARADIGM LABORATORIES			1	100%	1
PARKWAY REGIONAL MEDICAL CENTER LAB			1	100%	1
QUALITY LAB			1	100%	1
PALMETTO PRIMARY CARE PHYSICIANS			1	100%	1
PINNACLE DIALYSIS		1			1
PLANT CITY PEDIATRICS		1			1
PRIME CARE FAMILY MEDICINE			1	100%	1
PINELLAS CHD - CLEARWATER			1	100%	1
POMONA VALLEY COMMUNITY HOSPITAL			1	100%	1
POUDRE VALLEY HOSPITAL			1	100%	1
PRACTITIONERS IN MOTION			1	100%	1
PORT ORANGE NURSING & REHAB			1	100%	1
PORT SAINT JOHN FAMILY PRACTICE			1	100%	1
PERDIDO URGENT CARE			1	100%	1
PROGENESIS INC			1	100%	1
PROPATH			1	100%	1
PENINSULA REGIONAL MED CTR LAB			1	100%	1
PROFESSIONAL HEALTH EXAMINERS			1	100%	1
PHYSICIANS PRIMARY CARE LEHIGH PEDS			1	100%	1
PRIMEX CLINICAL LABORATORIES INC			1	100%	1
PHYSICIANS IMMEDIATE CARE ELGIN			1	100%	1

Data through Oct 6, 2020 verified as of Oct 7, 2020 at 09:25 AM

Data in this report are provisional and subject to change.

Reporting lab	Inconclusive	Negative	Positive	Percent positive	Total
PRISMA HEALTH TUOMEY LABORATORY			1	100%	1
NEW YORK PRESBYTERIAN HOSPITAL			1	100%	1
RCP OF MEMORIAL WEST			1	100%	1
NEW GEN LABS			1	100%	1
NEW YORK CITY DEPARTMENT OF HEALTH			1	100%	1
NEW YORK STATE ELR - LABORATORY CORPORATION OF AMERICA			1	100%	1
NFRC CLINICAL LAB			1	100%	1
NORDX			1	100%	1
NEW YORK STATE ELR - ST BARNABAS HOSPITAL		1			1
NEW YORK UNIVERSITY MEDICAL CENTER			1	100%	1
NAVAL BRANCH MEDICAL CLINIC			1	100%	1
REGIONAL MEDICAL LABORATORY			1	100%	1
RENOWN REGIONAL MEDICAL CENTER			1	100%	1
REMISE OCCUPATIONAL HEALTH SOLUTIONS INC			1	100%	1
REGIONAL MEDICAL CENTER BAYONET POINT			1	100%	1
REFERENCE LABORATORY			1	100%	1
NEIGHBORCARE PHARMACY SERVICES		1			1
NAVAL MEDICAL CENTER			1	100%	1
NDX-CORE LAB			1	100%	1
OCALA REGIONAL DIALYSIS- NORTH			1	100%	1
OCEAN MEDICAL CENTER		1			1
OAKWOOD HOSPITAL - SOUTHSHORE			1	100%	1
OCALA FAMILY MEDICAL CENTER		1			1
OHIO CVS STORES, LLC DBA		1			1
ONPOINT URGENT CARE			1	100%	1
ORMC-ARDEN/EOI			1	100%	1
OHIO DEPARTMENT OF HEALTH			1	100%	1
OMNICARE PHARMACY OF TEXAS 1, LP		1			1
QUEST DIAGNOSTICS-WEST HILLS		1			1
NORTH RIVER FAMILY HEALTH CENTER			1	100%	1
NORTH BROWARD MEDICAL CENTER			1	100%	1
NORTH CAROLINA STATE LABORATORY OF PUBLIC HEALTH, SPECTRUM LAB NETWORK			1	100%	1
NORTH SHORE MEDICAL CENTER - SALEM HOSPITAL			1	100%	1
NORTON HEALTHCARE			1	100%	1
QUEST DIAGNOSTICS MASSACHUSETTS LLC		1			1
NORTHSIDE HOSPITAL DULUTH			1	100%	1
NORTHWEST FLORIDA CLINICAL LAB			1	100%	1
MACCLENNY NURSING AND REHAB			1	100%	1
HEALGEN SCIENTIFIC			1	100%	1
HEALTH ALLIANCE			1	100%	1
HAVASU REGIONAL MEDICAL CENTER			1	100%	1
HAWAII DEPARTMENT OF HEALTH LAB			1	100%	1
SUN CLINICAL LABORATORIES			1	100%	1
HEARTLAND REGIONAL MEDICAL CENTER		1			1
HENRICO DOCTOR'S LABORATORY			1	100%	1
HEALTHY STEPS PEDIATRICS			1	100%	1
SUMMIT LABORATORY			1	100%	1

Data through Oct 6, 2020 verified as of Oct 7, 2020 at 09:25 AM

Data in this report are provisional and subject to change.

Reporting lab	Inconclusive	Negative	Positive	Percent positive	Total
SUNY AT STONY BROOK			1	100%	1
GULFVIEW MEDICAL INSTITUTE		1			1
SURETOX LABORATORY LLC			1	100%	1
SUNY UPSTATE MEDICAL UNIVERSITY			1	100%	1
GWINNETT MEDICAL CENTER			1	100%	1
HARDIN MEMORIAL HOSPITAL - HEARTLAND PATHOLOGY CONSULTANTS			1	100%	1
HARLEM HOSPITAL CENTER		1			1
HACKENSACK UNIVERSITY MEDICAL CENTER		1			1
HANCOCK REGIONAL HOSPITAL		1			1
STANLY REGIONAL MEDICAL CENTER			1	100%	1
STANFORD HEALTH CARE ANATOMIC PATHOLOGY & CLINICAL LAB			1	100%	1
STARR COUNTY MEMORIAL HOSPITAL			1	100%	1
HOUSTON HEALTH DEPARTMENT - BUREAU OF LABORATORY SERVICES			1	100%	1
HYDE PARK MEDICAL CENTER		1			1
IGENEX INC		1			1
ST. MARY MEDICAL CENTER		1			1
ST.ELIZABETH HEALTH CENTER	1				1
ST. VINCENT HOSPITAL			1	100%	1
HIGHLAND PARK LAKEWOOD PRESTON HOLLOW			1	100%	1
STEPHENS COUNTY HOSPITAL			1	100%	1
HENRY FORD WEST BLOOMFIELD HOSPITAL			1	100%	1
HERNANDO COUNTY HEALTH DEPT			1	100%	1
HIGHLANDS CLINICAL LABORATORY			1	100%	1
HOLYOKE MEDICAL CENTER			1	100%	1
HORIZON MEDICAL CENTER			1	100%	1
HILLVIEW LABORATORY			1	100%	1
HILTON HEAD HOSPITAL/INPATIENT			1	100%	1
FLORIDA MEDICAL CLINIC - MULTI SPECIALTY CAMPUS			1	100%	1
FREEPORT ER DOX URGENT CARE		1			1
FLORIDA KEYS PED AND ADOLES CTR			1	100%	1
TGH Brandon Healthplex Laboratory			1	100%	1
TERRELL URGENT CARE			1	100%	1
TENNESSEE VALLEY HCS			1	100%	1
TENNESSEE DOH - KNOXVILLE			1	100%	1
TENNOVA HEALTHCARE - CLEVELAND			1	100%	1
TENNOVA ER - SANGO			1	100%	1
FLORIDA DEPARTMENT OF HEALTH PALM BEACH COUNTY			1	100%	1
FLORIDA EPIDEMIOLOGY PROGRAM			1	100%	1
FLORIDA CANCER SPECIALISTS AND RESEARCH			1	100%	1
FLORIDA COMMUNITY HEALTH CENTERS, INC.			1	100%	1
THE HEART HOSPITAL BAYLOR PLANO			1	100%	1
FLORIDA HOSPITAL TRANSPLANT CENTER		1			1
THE CHILDREN'S HOSPITAL OF PHILADELPHIA		1			1
FLORIDA HOSPITAL APOPKA			1	100%	1
FLORIDA HOSPITAL LAB			1	100%	1
GOLDING-GRANADO MEDICAL ASSOCIATES		1			1
GRAND VIEW HOSPITAL			1	100%	1

Data through Oct 6, 2020 verified as of Oct 7, 2020 at 09:25 AM

Data in this report are provisional and subject to change.

Reporting lab	Inconclusive	Negative	Positive	Percent positive	Total
GIFFORD MEMORIAL HOSPITAL		1			1
GLOBAL CENTRAL LABS AT PPD		1			1
GREENTREE MEDICAL CENTER			1	100%	1
GSM OCED Subsection			1	100%	1
SV MOBILE HEALTH			1	100%	1
SYNERGENE LABORATORY			1	100%	1
SYNAPSE ANALYTICAL LABS		1			1
TAYLOR CARE CENTER			1	100%	1
TARRANT COUNTY PUBLIC HEALTH		1			1
GALVESTON COUNTY HEALTH DISTRICT			1	100%	1
GAMMA HEALTHCARE, INC		1			1
GENESIS MICROBIOLOGY LAB		1			1
TAMPA		1			1
GEORGETOWN URGENT CARE			1	100%	1
TAMPA GENERAL MEDICAL GROUP LABORATORY HEALTHPARK			1	100%	1
GEORGE WASHINGTON UNIVERSITY HOSPITAL			1	100%	1
ST. LUKE'S HOSPITAL - BETHLEHEM CAMPUS		1			1
LABORATORIO MEDICO CENTRAL CONDOMINO MD			1	100%	1
LABORTORY COPRORATION OF AMERICA			1	100%	1
LABCORP-MIAMI BRANCH			1	100%	1
LABONE		1			1
LAFAYETTE NURSING AND REHAB			1	100%	1
SOUTH LAKE FAMILY HEALTH CENTER			1	100%	1
LAKEVIEW REGIONAL HOSPITAL			1	100%	1
LAKE LURE HEALTH CENTER			1	100%	1
LAKELAND MEDICAL CENTER			1	100%	1
SPARTANBURG REGIONAL MEDICAL CENTER			1	100%	1
LabCorp L#09258090 M#09258105			1	100%	1
SPECIALTY DRUG TESTING			1	100%	1
LABCORP KANSAS CITY			1	100%	1
LABCORP LAFAYETTE		1			1
SOUTHWEST FLORIDA DIVISION LAB			1	100%	1
LABCORP SEATTLE			1	100%	1
LABCORP RICHMOND			1	100%	1
SOUTHWEST REGIONAL PCR LABORATORY			1	100%	1
SMITH KLINE			1	100%	1
Lourdes Hospital			1	100%	1
LOUNDY		1			1
SMITH NORTHVIEW HOSPITAL LAB			1	100%	1
LOYOLA UNIVERSITY MEDICAL CENTER LABORATORY			1	100%	1
LUCID DIAGNOSTICS LABS			1	100%	1
LUMICO LIFE INSURANCE COMPANY		1			1
SKY RIDGE MEDICAL CENTER - MICRO			1	100%	1
SKIPPACK MEDICAL LAB			1	100%	1
LAWNWOOD REGIONAL MED CENTER		1			1
LAWRENCE GENERAL HOSPITAL			1	100%	1

Data through Oct 6, 2020 verified as of Oct 7, 2020 at 09:25 AM

Data in this report are provisional and subject to change.

Reporting lab	Inconclusive	Negative	Positive	Percent positive	Total
LATE HOURS URGENT CARE			1	100%	1
LEESBURG FAMILY MEDICINE		1			1
SOLARIS HEALTHCARE			1	100%	1
LIFELINK TRANSPLANT INSTITUTE LAB			1	100%	1
LEGACY ER & URGENT CARE - FRISCO WEST			1	100%	1
LIBERTY HEALTH CENTER			1	100%	1
ST VINCENT'S MEDICAL CENTER			1	100%	1
ISLAND DOCTORS DAYTONA			1	100%	1
ST VINCENT'S ST CLAIR HOSPITAL LABORATORY		1			1
INTERSCIENCE DIAGNOSTIC LABORATORY		1			1
IVAN, MAYA			1	100%	1
JEFFERSON COUNTY HEALTH DEPARTMENT-MONTICELLO		1			1
JEFFERSON WASHINGTON TOWNSHIP HOSPITAL		1			1
JACKSON MADISON CO. GEN. HOSPITAL			1	100%	1
ST MARY'S OF SAGINAW		1			1
INDIAN RIVER CLINICAL LABORATORY, INC.		1			1
INFECTION CONTROL DEPT			1	100%	1
ST. LUCIE COUNTY HEALTH DEPARTMENT		1			1
ILLINOIS DEPT OF PUBLIC HEALTH LABS			1	100%	1
INNOVATIVE COVID-DIVERSEY			1	100%	1
INSPIRIT SENIOR LIVING			1	100%	1
INTERMOUNTAIN MEDICAL CENTER			1	100%	1
INNOVATIVE HEALTH DIAGNOSTIC OF CALIFORNIA			1	100%	1
INNOVATIVE RESEARCH OF WEST FLORIDA			1	100%	1
LABCORP - HOLLYWOOD			1	100%	1
LABCORP - LADY LAKE			1	100%	1
ST CATHERINE HOSPITAL LABORATORY			1	100%	1
Lab MSMC Hialeah			1	100%	1
SPINE & PAIN CONSULTANT PLLC		1			1
LABCORP - SARASOTA		1			1
LABCORP HOUSTON			1	100%	1
SPECTRUM LABORATORY			1	100%	1
SPECTRUM ADVANCED TECHNOLOGY LABORATORY			1	100%	1
KANA MEDICAL			1	100%	1
ST JOHNS EPISCOPAL HOSPITAL SOUTH SHORE		1			1
JOHN D. ARCHBOLD MEMORIAL HOSPITAL			1	100%	1
JS HEALTHCARE			1	100%	1
KANSAS DEPARTMENT OF HEALTH			1	100%	1
KEY WEST BRANCH MEDICAL CLINIC			1	100%	1
KINGS BAY PEDIATRICS LLC			1	100%	1
KENTUCKY CABINET FOR HEALTH AND FAMILY SERVICES			1	100%	1
KETTERING MEDICAL CENTER			1	100%	1
Total	43,064	6,804,700	930,493	12%	7,778,257