COVID-19: summary of persons monitored, persons tested, and cases

Data through Sep 23, 2020 verified as of Sep 24, 2020 at 09:25 AM

Data in this report are provisional and subject to change.

Monitored persons: people the Florida Department of Health was notified of for possible monitoring because they are a contact of a case, traveled from China, or were identified by the Centers for Disease Control and Prevention (CDC) as a part of a airline/ship contact investigation

Total reports	255,885
Total persons of high, medium, or unknown risk	252,232
High/medium/unknown risk still being monitored	20,384

Persons tested: Includes PCR and antigen test results received by the Department of Health from the state public health laboratory (BPHL), as well as commercial and hospital laboratories

	Florida residents	Non-Florida residents
Total tested	5,165,815	20,831
Positive	684,847	8,193
Negative	4,473,862	12,597
Inconclusive	7,106	41

Cases: people with positive PCR or antigen test res	ult
Total cases	693,040
Florida residents	684,847
Non-Florida residents	8,193
Type of testing	
Florida residents	684,847
Positive by BPHL/CDC	24,486
Positive by commercial/hospital lab	660,361
PCR positive	669,456
Antigen positive	15,391
Non-Florida residents	8,193
Positive by BPHL/CDC	250
Positive by commercial/hospital lab	7,943
PCR positive	7,779
Antigen positive	414
Characteristics	
Florida residents hospitalized	43,128
Florida resident deaths	13,795
Non-Florida resident deaths	166
Hospitalized counts include anyone who was hospitalized a during their illness. It does not reflect the number of people hospitalized.	
More information on deaths identified through death certifi available on the National Center for Health Statistics websi www.cdc.gov/nchs/nvss/vsrr/COVID19/index.htm.	
Risk factors for Florida residents	
Traveled	5,583
Contact with a known case	246,694
Traveled and contact with a known case	5,849
Neither	426,721
No travel and no contact	85,572
Travel is unknown	244,586
Contact is unknown	174,554
Contact is pending	148,350

Travel can be unknown and contact can be unknown or pending for the same case, these numbers will sum to more than the "neither" total.

COVID-19: cases and laboratory testing over time

Data through Sep 23, 2020 verified as of Sep 24, 2020 at 09:25 AM

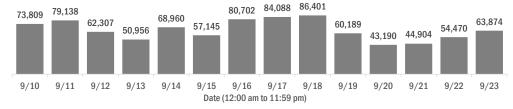
Data in this report are provisional and subject to change.



Laboratory testing for Florida residents over the past 2 weeks

Number of Florida residents tested per day

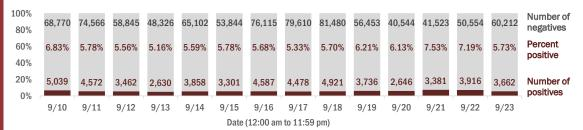
These counts include the number of people for whom the Department received PCR or antigen laboratory results by day. People tested on multiple days will be included for each day a new result was received. A person is only counted once for each day they are tested, regardless of whether multiple specimens are tested or multiple results are received.



Number and percent of Florida residents with positive test results

The percent of positive results ranged from 5.16% to 7.53% over the past 2 weeks and was 5.73% yesterday.

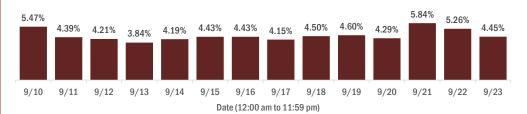
These counts include the number of people for whom the Department received PCR or antigen laboratory results by day. People tested on multiple days will be included for each day a new result was received. A person is only counted once for each day they are tested, regardless of whether multiple specimens are tested or multiple results are received. If a person has a positive specimen and a negative specimen in the same day, only the positive result is counted.



Percent positivity for new cases in Florida residents

The percent of positive results ranged from 3.84% to 5.84% over the past 2 weeks and was 4.45% yesterday.

This percent is the number of people who test PCR- or antigen-positive for the first time divided by all the people tested that day, excluding people who have previously tested positive.



Data through Sep 23, 2020 verified as of Sep 24, 2020 at 09:25 AM

Data in this report are provisional and subject to change.

Age group	Cases		Hospitaliza	tions	Deatl	ns
0-4 years	11,707	2%	276	1%	0	0%
5-14 years	28,890	4%	249	1%	4	0%
15-24 years	108,245	16%	1,109	3%	31	0%
25-34 years	126,032	18%	2,416	6%	91	1%
35-44 years	110,129	16%	3,656	8%	248	2%
45-54 years	108,171	16%	5,447	13%	563	4%
55-64 years	89,086	13%	7,582	18%	1,507	11%
65-74 years	52,456	8%	8,509	20%	2,913	21%
75-84 years	30,470	4%	8,007	19%	4,000	29%
85+ years	17,837	3%	5,866	14%	4,438	32%
Unknown	1,824	0%	11	0%	0	0%
Total	684,847		43,128		13,795	

Gender	Cases	
Female	352,151	51%
Male	328,692	48%
Unknown	4,004	1%
Total	684,847	

Ethnicity	Cases		Hospitaliza	tions	Deaths	
Hispanic	198,834	29%	12,627	29%	3,499	25%
Non-Hispanic	279,780	41%	27,859	65%	8,977	65%
Unknown	206,233	30%	2,642	6%	1,319	10%
Total	684,847		43,128		13,795	

Race and ethnicity	Cases		Hospitaliza	ntions	Death	5
White	306,306	45%	25,942	60%	9,300	67%
Hispanic	130,530	19%	8,847	21%	2,710	20%
Non-Hispanic	153,145	22%	16,153	37%	6,062	44%
Unknown	22,631	3%	942	2%	528	4%
Black	106,698	16%	10,264	24%	2,628	19%
Hispanic	4,952	1%	441	1%	99	1%
Non-Hispanic	92,178	13%	9,513	22%	2,413	17%
Unknown	9,568	1%	310	1%	116	1%
Other race	92,013	13%	5,320	12%	1,130	8%
Hispanic	46,770	7%	2,984	7%	553	4%
Non-Hispanic	29,400	4%	2,053	5%	452	3%
Unknown	15,843	2%	283	1%	125	1%
Unknown race	179,830	26%	1,602	4%	737	5%
Hispanic	16,582	2%	355	1%	137	1%
Non-Hispanic	5,057	1%	140	0%	50	0%
Unknown	158,191	23%	1,107	3%	550	4%
Total	684,847		43,128		13,795	

Hospitalization counts include anyone who was hospitalized at some point during their illness. It does not reflect the number of people currently hospitalized. Other race includes any person with a race of American Indian/Alaskan native, Asian, native Hawaiian/Pacific Islander, or other.

COVID-19: deaths in Florida residents and staff of long-term care facilities

Data through Sep 23, 2020 verified as of Sep 24, 2020 at 09:25 AM

Data in this report are provisional and subject to change.

For current cases in residents or staff of long-term care facilities, please visit: https://floridahealthcovid19.gov/

County	Deaths		County	Deaths	
Dade	787	14%	Jackson	60	1
Palm Beach	582	10%	Indian River	59	1
Pinellas	515	9%	Hernando	56	1
Broward	392	7%	Okaloosa	54	1
Hillsborough	294	5%	Clay	53	1
Polk	279	5%	Suwannee	48	1
Lee	249	4%	Osceola	46	1
Brevard	176	3%	Citrus	36	1
Duval	160	3%	St. Johns	32	1
Sarasota	146	3%	Highlands	29	1
St. Lucie	140	2%	Bay	26	0
Seminole	134	2%	Leon	25	0
Manatee	129	2%	Sumter	22	0
Marion	123	2%	Nassau	20	0
Volusia	122	2%	Alachua	19	0
Orange	118	2%	Hendry	19	0
Escambia	107	2%	Columbia	18	0
Pasco	98	2%	Santa Rosa	17	0
Collier	96	2%	Walton	13	0
Lake	89	2%	Putnam	12	0
Martin	85	2%	Washington	12	O
Charlotte	62	1%	Okeechobee	11	0

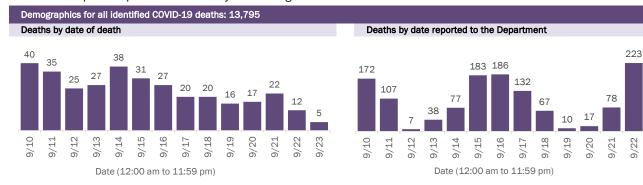
gov/		
County	Deaths	
Madison	10	0%
Gadsden	8	0%
Gilchrist	8	0%
Lafayette	7	0%
Calhoun	6	0%
Jefferson	5	0%
Baker	3	0%
Flagler	3	0%
Taylor	3	0%
Bradford	2	0%
Hardee	2	0%
Holmes	2	0%
Levy	2	0%
Monroe	2	0%
Desoto	1	0%
Dixie	1	0%
Gulf	1	0%
Total	5,636	

Note: cases are summarized by the county of usual residence. Residents and staff may be cases associated with facilities that are n ot in their county of usual residence, resulting in cases being included below for counties that do not have facilities with known cases.

COVID-19: cases in Florida residents who have died

Data through Sep 23, 2020 verified as of Sep 24, 2020 at 09:25 AM

Data in this report are provisional and subject to change.



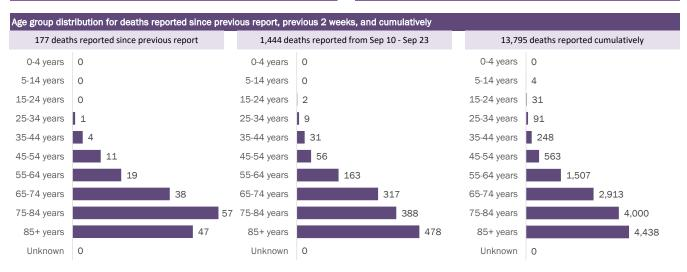
Median age: 7	9 years			
Age group	Deaths	Cases	Case fatality rate	Mortality rate per 100,000 population
0-4 years	0	11,707	0.0%	0.0
5-14 years	4	28,890	0.0%	0.2
15-24 years	31	108,245	0.0%	1.2
25-34 years	91	126,032	0.1%	3.2
35-44 years	248	110,129	0.2%	9.5
45-54 years	563	108,171	0.5%	20.2
55-64 years	1,507	89,086	1.7%	52.1
65-74 years	2,913	52,456	5.6%	120.0
75-84 years	4,000	30,470	13.1%	284.9
85+ years	4,438	17,837	24.9%	768.4
Unknown	0	1,824	0.0%	
Total	13,795	684,847	2.0%	63.9

				Mortality rate per
			Case fatality	100,000
Race	Deaths	Cases	rate	population
White	9,300	306,306	3.0%	55.7
Black	2,628	106,698	2.5%	71.9
Other	1,130	92,013	1.2%	90.8
Unknown	737	179,830	0.4%	
Total	13,795	684,847	2.0%	63.9

147

Gender	Deaths	Cases	Case fatality rate	Mortality rate per 100,000 population
Female	6,141	352,151	1.7%	55.6
Male	7,654	328,692	2.3%	72.5
Unknown	0	4,004	0.0%	
Total	13,795	684,847	2.0%	63.9

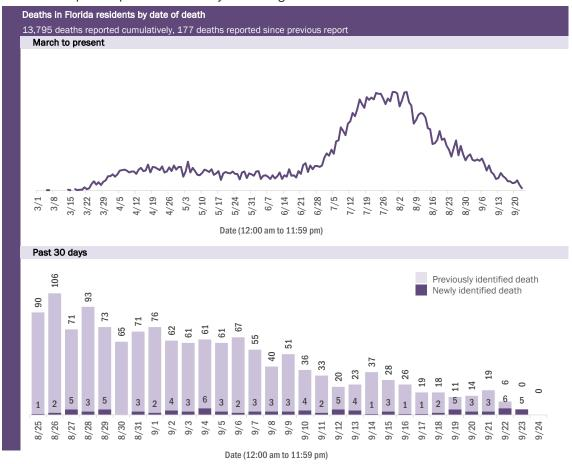
Ethnicity	Deaths	Cases	Case fatality rate	Mortality rate per 100,000 population
Hispanic	3,499	198,834	1.8%	61.6
Non-Hispanic	8,977	279,780	3.2%	56.4
Unknown	1,319	206,233	0.6%	
Total	13,795	684,847	2.0%	63.9



COVID-19: cases in Florida residents who have died

Data through Sep 23, 2020 verified as of Sep 24, 2020 at 09:25 AM

Data in this report are provisional and subject to change.



COVID-19: characteristics of 693,040 cases

Data through Sep 23, 2020 verified as of Sep 24, 2020 at 09:25 AM

Data in this report are provisional and subject to change.

Tables below include cases in Florida residents and non-Florida residents.

All 67 Florida counties have cases:

	FL resident cases		Non-FL	Total	FL	FL
County			resident	cases	resident	death
				Lases	deaths	rate
Dade	167,173	24%	1,099	168,272	3,163	1.9%
Broward	75,681	11%	648	76,329	1,358	1.8%
Palm Beach	45,464	7%	402	45,866	1,330	2.9%
Hillsborough	41,146	6%	205	41,351	620	1.5%
Orange	39,116	6%	444	39,560	440	1.1%
Duval	29,515	4%	330	29,845	367	1.2%
Pinellas	21,616	3%	149	21,765	739	3.4%
Lee	19,880	3%	311	20,191	466	2.3%
Polk	19,479	3%	72	19,551	520	2.7%
Collier	12,472	2%	116	12,588	211	1.7%
Osceola	12,206 l	2%	82	12,288	144	1.2%
Escambia	11,049	2%	1,093	12,142	228	2.1%
Manatee	11,234	2%	118	11,352	286	2.5%
Volusia	10,619	2%	70	10,689	238	2.2%
Leon	9,972 	1%	306	10,278	65	0.7%
Marion	9,573	1%	17	9,590	266	2.8%
Pasco	8,978	1%	62	9,040	206	2.3%
Seminole	8,876	1%	33	8,909	207	2.3%
Brevard	8,609 l	1%	27	8,636	290	3.4%
Sarasota	7,944	1%	65	8,009	253	3.2%
St. Lucie	7,882	1%	28	7,910	273	3.5%
Alachua	7,789 l	1%	73	7,862	51	0.7%
Lake	7,342	1%	52	7,394	184	2.5%
Bay	5,870 l	1%	98	5,968	102	1.7%
Santa Rosa	5,210	1%	49	5,259	75	1.4%
St. Johns	5,094	1%	102	5,196	69	1.4%
Clay	4,905	1%	15	4,920	96	2.0%
Okaloosa	4,797	1%	39	4,836	109	2.3%
Martin	4,800	1%	32	4,832	139	2.9%
Columbia	3,720	1%	13	3,733	54	1.5%
Indian River	3,122	0%	23	3,145	115	3.7%
Hernando	3,067	0%	17	3,084	117	3.8%
Charlotte	2,993	0%	8	3,001	134	4.5%
Jackson	2,745	0%	28	2,773	77	2.8%
Gadsden	2,742	0%	8	2,750	46	1.7%

			Non-FL	Total	FL	FL
County	FL resident cases		resident	cases	resident	death
			cases	vases	deaths	rate
Citrus	2,694	0%	8	2,702	97	3.6%
Suwannee	2,645	0%	17	2,662	69	2.6%
Sumter	2,196	0%	9	2,205	65	3.0%
Highlands	2,110	0%	11	2,121	82	3.9%
Putnam	2,100	0%	2	2,102	38	1.8%
Nassau	1,921	0%	141	2,062	42	2.2%
Hendry	2,054	0%	2	2,056	42	2.0%
Walton	1,766	0%	155	1,921	25	1.4%
Monroe	1,787	0%	30	1,817	22	1.2%
Flagler	1,690	0%	14	1,704	23	1.4%
Unknown	177	0%	1,468	1,645	0	0.0%
Desoto	1,552	0%	3	1,555	25	1.6%
Okeechobee	1,501	0%	3	1,504	24	1.6%
Baker	1,434	0%	1	1,435	11	0.8%
Hardee	1,315	0%	7	1,322	11	0.8%
Taylor	1,307	0%	3	1,310	12	0.9%
Lafayette	1,234	0%	0	1,234	12	1.0%
Wakulla	1,100	0%	6	1,106	9	0.8%
Washington	1,057	0%	11	1,068	19	1.8%
Bradford	1,066	0%	1	1,067	8	0.8%
Levy	1,012	0%	5	1,017	9	0.9%
Madison	994	0%	16	1,010	18	1.8%
Union	914	0%	0	914	12	1.3%
Gulf	863	0%	10	873	14	1.6%
Hamilton	835	0%	6	841	8	1.0%
Dixie	830	0%	1	831	7	0.8%
Holmes	728	0%	13	741	7	1.0%
Franklin	607	0%	4	611	3	0.5%
Calhoun	609	0%	1	610	11	1.8%
Jefferson	541	0%	11	552	8	1.5%
Glades	517	0%	0	517	4	0.8%
Gilchrist	506	0%	0	506	12	2.4%
Liberty	505	0%	0	505	8	1.6%
Total	684,847		8,193	693,040	13,795	2.0%

Data through Sep 23, 2020 verified as of Sep 24, 2020 at 09:25 AM

Data in this report are provisional and subject to change.

City and county	Cases
Miami, Dade	95,650
Orlando, Orange	29,087
Jacksonville, Duval	27,401
Tampa, Hillsborough	24,320
Hialeah, Dade	23,376
Fort Lauderdale, Broward	16,475
Hollywood, Broward	14,254
West Palm Beach, Palm Beach	11,272
Homestead, Dade	10,946
Kissimmee, Osceola	9,736
Naples, Collier	9,273
Tallahassee, Leon	9,211
Pensacola, Escambia	8,888
Saint Petersburg, Pinellas	8,817
Pompano Beach, Broward	8,687
Fort Myers, Lee	8,195
Bradenton, Manatee	7,646
Ocala, Marion	7,458
Boca Raton, Palm Beach	6,627
Gainesville, Alachua	6,475
Lakeland, Polk	6,350
Lake Worth, Palm Beach	6,200
Sarasota, Sarasota	5,661
Miramar, Broward	4,888
Port Saint Lucie, St. Lucie	4,670
Cape Coral, Lee	4,650
Miami Gardens, Dade	4,630
Clearwater, Pinellas	4,292
Boynton Beach, Palm Beach Lehigh Acres, Lee	4,051 3,864
Panama City, Bay	3,772
Winter Haven, Polk	3,732
Lake City, Columbia	3,492
Miami Beach, Dade	3,377
Coral Springs, Broward	3,363
Delray Beach, Palm Beach	3,108
Missing, Broward	2,881
Sunrise, Broward	2,821
Davie, Broward	2,798
Milton, Santa Rosa	2,769
Fort Pierce, St. Lucie	2,767
Miami Lakes, Dade	2,745
Saint Augustine, St. Johns	2,706
Coral Gables, Dade	2,643
Plant City, Hillsborough	2,616
Brandon, Hillsborough	2,615
Riverview, Hillsborough	2,604
Melbourne, Brevard	2,506
Daytona Beach, Volusia	2,492
Apopka, Orange	2,470
Cutler Ridge, Dade	2,384
Immokalee, Collier	2,323
Largo, Pinellas	2,260
Stuart, Martin	2,256
Live Oak, Suwannee	2,196
Vero Beach, Indian River	2,189
Sanford, Seminole	2,183
Plantation, Broward	2,173

Data through Sep 23, 2020 verified as of Sep 24, 2020 at 09:25 AM

Data in this report are provisional and subject to change.

City and county	Cases
Missing, Dade	2,171
North Miami Beach, Dade	2,128
Opa Locka, Dade	2,127
Deerfield Beach, Broward	2,121
Tamarac, Broward	2,083
Orange Park, Clay	2,053
Saint Cloud, Osceola	2,027
Jupiter, Palm Beach	2,015
New Port Richey, Pasco	1,959
Doral, Dade	1,924
Clermont, Lake	1,849
Palm Bay, Brevard	1,842
Deltona, Volusia	1,838
Weston, Broward	1,804
Margate, Broward	1,689
Palmetto, Manatee	1,665
Lake Worth Beach, Palm Beach	1,629
Spring Hill, Hernando	1,614
Deland, Volusia	1,605
Fort Walton Beach, Okaloosa	1,590
Port Charlotte, Charlotte	1,550
Davenport, Polk	1,515
Coconut Creek, Broward	1,500
Haines City, Polk	1,490
Palm Beach Gardens, Palm Beach	1,478
	1,473
Winter Park, Orange	1,465
North Lauderdale, Broward Winter Garden, Orange	1,414
Altamonte Springs, Seminole	1,412
Oviedo, Seminole	1,412
Hallandale, Broward	1,411
Okeechobee, Okeechobee	1,411
Ocoee, Orange	1,389
Arcadia, Desoto	1,376
North Miami, Dade	1,339
Quincy, Gadsden	1,288
Palm Coast, Flagler	1,284
Wellington, Palm Beach	1,277
Land O Lakes, Pasco	1,277
Bonita Springs, Lee	1,272
Palm Harbor, Pinellas	1,241
Leesburg, Lake	1,241
Wesley Chapel, Pasco	1,218
Ruskin, Hillsborough	1,215
	1,199
Mayo, Lafayette Perry, Taylor	1,178
Royal Palm Beach, Palm Beach	1,165
Valrico, Hillsborough	1,150
Oakland Park, Broward	1,140
Lutz, Hillsborough	1,132
Punta Gorda, Charlotte	1,118
Carol City, Dade	1,112
Pinellas Park, Pinellas	1,091
Middleburg, Clay	1,089
Brooksville, Hernando	1,077
Missing, Palm Beach	1,073
Clewiston, Hendry	1,071
Crossings, Dade	1,066
Seminole, Pinellas	1,053

Data through Sep 23, 2020 verified as of Sep 24, 2020 at 09:25 AM

Data in this report are provisional and subject to change.

City and county	Cases
Pembroke Pines, Broward	1,038
Longwood, Seminole	1,021
Palatka, Putnam	994
Casselberry, Seminole	994
Coconut Grove, Dade	992
Crestview, Okaloosa	983
Wimauma, Hillsborough	973
North Port, Sarasota	971
Belle Glade, Palm Beach	960
Indiantown, Martin	959
Ormond Beach, Volusia	956
Bartow, Polk	939
Century, Escambia	931
Windermere, Orange	918
Cantonment, Escambia	900
Lynn Haven, Bay	898
Crawfordville, Wakulla	895
Sebring, Highlands	890
Biscayne Park, Dade	884
Cocoa, Brevard	882
Jacksonville Beach, Duval	868
Auburndale, Polk	857
Kissimmee, Polk	848
Graceville, Jackson	841
Port Orange, Volusia	824
Florida City, Dade	824
Key West, Monroe	823
Green Cove Springs, Clay	823
Lake Mary, Seminole	820
Chipley, Washington	816
Everglades National Park, Dade	806
Lake Wales, Polk	796
Dade City, Pasco	777
Starke, Bradford	763
Marianna, Jackson	762
Gulf Breeze, Santa Rosa	761
Hudson, Pasco	761
Zephyrhills, Pasco	745
Port Richey, Pasco	744
North Fort Myers, Lee	743
Panama City Beach, Bay	739
Tavares, Lake	737
Venice, Sarasota	712
·	
El Portal, Dade	702
Inverness, Citrus	689
Labelle, Hendry	681
Fernandina Beach, Nassau	677
Sanderson, Baker	675
Saint Johns, St. Johns	669
Tarpon Springs, Pinellas	668
Loxahatchee, Palm Beach	662
Merritt Island, Brevard	660
	654
Navarre, Santa Rosa	
Navarre, Santa Rosa Mulberry, Polk	650
	650 647
Mulberry, Polk	
Mulberry, Polk Aventura, Dade	647
Mulberry, Polk Aventura, Dade Riviera Beach, Palm Beach	647 646

Data through Sep 23, 2020 verified as of Sep 24, 2020 at 09:25 AM

Data in this report are provisional and subject to change.

City and county	Cases
Avon Park, Highlands	617
Cooper City, Broward	615
Sarasota, Manatee	613
Niceville, Okaloosa	606
Lake Butler, Union	602
Ponte Vedra Beach, St. Johns	602
Fleming Island, Clay	599
Wauchula, Hardee	598
Defuniak Springs, Walton	592
Santa Rosa Beach, Walton	591
Maitland, Orange	590
Jasper, Hamilton	589
Eustis, Lake	584
Orange City, Volusia	583
Missing, Duval	582
Holiday, Pasco	580
The Villages, Sumter	580
Mount Dora, Lake	580
Palm City, Martin	578
Madison, Madison	574
Coral, Dade	569
Olympia Heights, Dade	566
Uleta, Dade	562
Winter Springs, Seminole	558
Missing, Collier	556
Dover, Hillsborough	555
Titusville, Brevard	551
New Smyrna Beach, Volusia	546
Dunedin, Pinellas	541
Bonifay, Holmes	534
Key Biscayne, Dade	530
Rockledge, Brevard	528
Havana, Gadsden	525
Parrish, Manatee	522
Dania, Broward	518
Parkland, Broward	512
South Bay, Palm Beach	510
Missing, Orange	507
Groveland, Lake	506
Gibsonton, Hillsborough	504
Wewahitchka, Gulf	487
Hobe Sound, Martin	487
Chattahoochee, Gadsden	486
Cross City, Dixie	479
Odessa, Hillsborough	477
Lantana, Palm Beach	476
Estero, Lee	476
Monticello, Jefferson	474
Moore Haven, Glades	473
Pahokee, Palm Beach	465
Missing, Polk	459
Macclenny, Baker	459
Missing, Pasco	435
Lithia, Hillsborough	433
Pace, Santa Rosa	430
Missing, St. Lucie	425
Missing, St. Johns	424
Palm Springs, Palm Beach	422
Missing, Santa Rosa	420
-	

Data through Sep 23, 2020 verified as of Sep 24, 2020 at 09:25 AM

Data in this report are provisional and subject to change.

City and county	Cases
Lauderdale Lakes, Broward	411
Fellsmere, Indian River	408
Wildwood, Sumter	405
Sun City Center, Hillsborough	399
South Miami, Dade	399
Crescent City, Putnam	399
Debary, Volusia	398
Alachua, Alachua	398
Bristol, Liberty	397
Oldsmar, Pinellas	396
Atlantic Beach, Duval	395
Coleman, Sumter	392
Carrabelle. Franklin	381
Polk City, Polk	378
Blountstown, Calhoun	377
Pinecrest, Dade	376
Yulee, Nassau	373
Summerfield, Marion	372
Lauderhill, Broward	365
Lake Placid, Highlands	365
North Palm Beach, Palm Beach	359
Frostproof, Polk	359
Crystal River, Citrus	355
Belleview, Marion	354
Callahan, Nassau	335
Missing, Volusia	334
Sweetwater, Dade	334
Sebastian, Indian River	334
Apollo Beach, Hillsborough	331
Florida State University, Leon	328
Bowling Green, Hardee	321
Dunnellon, Marion	319
Williston, Levy	319
Ponte Vedra, St. Johns	313
Fort Meade, Polk	313
Missing, Citrus	310
Ellenton, Manatee	309
Homosassa, Citrus	309
Hilliard, Nassau	303
Newberry, Alachua	301
Missing, Marion	297
Bushnell, Sumter	295
Wilton Manors. Broward	293
Jensen Beach, Martin	292
Safety Harbor, Pinellas	292
Fisher Island, Dade	292
Lady Lake, Lake	290
Trenton, Gilchrist	288
Missing, Brevard	288
_	282
Old Town, Dixie Missing, Osceola	282
Centerville, Leon	273
Chiefland, Levy	273
Port Saint Joe, Gulf	263
Sneads, Jackson	263
,	
Lecanto, Citrus	261
Key Largo, Monroe	257 256
Missing, Hendry	
Malone, Jackson	249

Data through Sep 23, 2020 verified as of Sep 24, 2020 at 09:25 AM

Data in this report are provisional and subject to change.

and only to not always received as part of the	, madi modinodi
City and county	Cases
Missing, Hernando	248
Beverly Hills, Citrus	246
Raiford, Union	246
Mary Esther, Okaloosa	243
Edgewater, Volusia	241
Lake Alfred, Polk	239
Freeport, Walton	237
Shalimar, Okaloosa	233
Missing, Hardee	232
Mascotte, Lake	230
Missing, Seminole	223
Missing, Madison	216
Missing, Highlands	216
Southwest Ranches, Broward	215
Thonotosassa, Hillsborough	214
Keystone Heights, Clay	212
Bronson, Levy	210
Palmetto Bay, Dade Minneola, Lake	209
,	206 203
Satellite Beach, Brevard Jacksonville, St. Johns	203
Glen Saint Mary, Baker	199
Dunnellon, Citrus	199
Marco Island, Collier	199
Spring Hill, Pasco	195
Marathon, Monroe	193
Belle Isle, Orange	191
Missing, Lake	189
Cocoa Beach, Brevard	189
Oakland, Orange	188
Citra, Marion	183
Missing, Sarasota	182
West Melbourne, Brevard	182
Fort White, Columbia	181
Midway, Gadsden	180
Nokomis, Sarasota	179
Cottondale, Jackson	178
Neptune Beach, Duval	177
Missing, Indian River	177
Missing, Nassau	176
Missing, Okaloosa	173
Myakka City, Manatee	167
High Springs, Alachua	167
Sorrento, Lake	166
Pierson, Volusia	165
Missing, Martin	163
Hernando, Citrus	162
Missing, Monroe	158
Missing, Pinellas	155
Englewood, Charlotte	154
Lake Park, Palm Beach	154
Bell, Gilchrist	154
Umatilla, Lake	153
Indialantic, Brevard	152
Missing, Lee	151
Miramar Beach, Walton	150 150
Haverhill, Palm Beach Missing, Desoto	150 150
Clearwater Beach, Pinellas	149
Oleanwater Death, Fillellas	149

Data through Sep 23, 2020 verified as of Sep 24, 2020 at 09:25 AM

Data in this report are provisional and subject to change.

City and county	Cases
	148
De Leon Springs, Volusia Zolfo Springs, Hardee	148
Jay, Santa Rosa	147
Jennings, Hamilton	146
Fruitland Park, Lake	146
Molino, Escambia	145
Missing, Flagler	144
South Daytona, Volusia	140
Gulfport, Pinellas	139
Tavernier, Monroe	139
Edgewood, Orange	138
Silver Springs, Marion	137
Holly Hill, Volusia	136
Lawtey, Bradford	135
Missing, Wakulla	135
Palm Beach, Palm Beach	132
Oxford, Sumter	130
Youngstown, Bay	130
Bunnell, Flagler	130
Englewood, Sarasota	129
Missing, Jackson	129
Flagler Beach, Flagler	129
Kenneth City, Pinellas	128
Bay Harbor Islands, Dade	128
Medley, Dade	126
Branford, Suwannee	124
Gretna, Gadsden	124
Tequesta, Palm Beach	123
Trinity, Pasco	121
East Palatka, Putnam	121
Alva, Lee	118
Greenville, Madison	118
Greenwood, Jackson	114
Interlachen, Putnam	114
Missing, Clay	114
Montverde, Lake	114
Missing, Leon	111
Ocklawaha, Marion	111
Eagle Lake, Polk	111
Archer, Alachua	110
Missing, Gulf	110
Weeki Wachee, Hernando	110
Altha, Calhoun	108
Missing, Gadsden	106
Clair-Mel City, Hillsborough	104
South Pasadena, Pinellas	103
Dundee, Polk	103
Missing, Levy Hawthorne, Alachua	102 101
Floral City, Citrus	101
Missing, Bradford	100
Missing, Baker	100
Apalachicola, Franklin	99
O Brien, Suwannee	98
Satsuma, Putnam	97
Mims, Brevard	97
White Springs, Hamilton	95
Cape Canaveral, Brevard	95
Rotunda West, Charlotte	94

Data through Sep 23, 2020 verified as of Sep 24, 2020 at 09:25 AM

Data in this report are provisional and subject to change.

City and county	Cases
Gotha, Orange	94
Missing, Sumter	93
Hiawassee, Orange	93
Missing, Washington	93
Baker, Okaloosa	93
Missing, Manatee	92
Melrose, Putnam	91
Azalea Park, Orange	91
Missing, Bay	90
Melbourne Beach, Brevard	90
Southport, Bay	89
Webster, Sumter	88
Osprey, Sarasota	88
Fort Myers Beach, Lee	86
Missing, Okeechobee	86
Zellwood, Orange	85
Geneva, Seminole	84
Hastings, St. Johns	83
Lake Panasoffkee, Sumter	82
Missing, Walton	82
Chuluota, Seminole	81
Grand Ridge, Jackson	80 79
Missing, Calhoun	78
Ave Maria, Collier	
Vernon, Washington	78
Reddick, Marion	78
Missing, Taylor	77
Indian Harbour Beach, Brevard	77
Missing, Suwannee	77
Grand Island, Lake	77
Pomona Park, Putnam	76
Alford, Jackson	75
Eastpoint, Franklin	74
Mcdavid, Escambia	70
San Antonio, Pasco	69
Wellborn, Suwannee	68
Indian Rocks Beach, Pinellas	68
Lockhart, Orange	67
Avon Park, Polk	66
Fountain, Bay	66
Lee, Madison	66
Eglin Air Force Base, Okaloosa	66
Westville, Holmes	66
Mcalpin, Suwannee	65
Elkton, St. Johns	65
Missing, Holmes	64
Lehigh, Lee	62
Anthony, Marion	62
Lakewood Ranch, Manatee	62
Astatula, Lake	61
West Miami, Dade	60
Morriston, Levy	60
Temple Terrace, Hillsborough	60
Ponce De Leon, Holmes	59
Surfside, Dade	58
Juno Beach, Palm Beach	58
Missing, Gilchrist	57
Missing, Escambia	57
Celebration, Osceola	57

Data through Sep 23, 2020 verified as of Sep 24, 2020 at 09:25 AM

Data in this report are provisional and subject to change.

City and county	Cases
Greenacres, Palm Beach	56
Weirsdale, Marion	55
Mangonia Park, Palm Beach	55
Valparaiso, Okaloosa	55
Bay Lake, Orange	55
Missing, Liberty	55
Poinciana, Polk	55
Cloud Lake, Palm Beach	55
Air Mail Facility, Dade	54
Eatonville, Orange	54
Bryceville, Nassau	54
Missing, Alachua	53
Missing, Dixie	53
Stock Island, Monroe	53
Inlet Beach, Walton	53
Viera, Brevard	52
Islamorada, Monroe	52
	50
Seville, Volusia Fort Mccoy, Marion	50
	50
Center Hill, Sumter	49
Bokeelia, Lee	49
Hosford, Liberty	49
Sanibel, Lee	49
Caryville, Washington	
Howey-In-The-Hills, Lake	49 49
Citrus Springs, Citrus	49
Bal Harbour, Dade	47
Carrollwood, Hillsborough	47
Malabar, Brevard	47
Laurel Hill, Okaloosa	
Micanopy, Alachua	47 46
Lake Hamilton, Polk	
Missing, Jefferson	46 46
Lake Helen, Volusia	45
Missing, Franklin	45
Fern Park, Seminole	44
Babson Park, Polk	43
Missing, Union	43
Sumterville, Sumter	43
Missing, Putnam	
Atlantis, Palm Beach	42
Sebastian, Brevard	42
Hallandale Beach, Broward	41
Steinhatchee, Taylor	41
Christmas, Orange	41
Cutler Bay, Dade	40
Belleair, Pinellas	39
Lauderdale By The Sea, Broward	39
University Of FI, Alachua	39
San Mateo, Putnam	39
Lady Lake, Sumter	38
Summerland Key, Monroe	38
Big Pine Key, Monroe	36
Osteen, Volusia	36
Welaka, Putnam	36
Brooker, Bradford	35
Dinsmore, Duval	35
Madeira Beach, Pinellas	34
Princeton, Dade	34

Data through Sep 23, 2020 verified as of Sep 24, 2020 at 09:25 AM

Data in this report are provisional and subject to change.

City and county	Cases
Cinco Bayou, Okaloosa	34
Holt, Okaloosa	34
Hypoluxo, Palm Beach	34
Waldo, Alachua	34
Odessa, Pasco	33
Missing, Unknown	33
Canal Point, Palm Beach	33
Flemington, Marion	33
Sewalls Point, Martin	33
Sopchoppy, Wakulla	32
Greensboro, Gadsden	32
The Villages, Lake	32
Altoona, Lake	32
Yalaha, Lake	32
Saint James City, Lee	31
Astor, Lake	31
University Of Central Florida, Orange	31
Missing, Columbia	31
Missing, Charlotte	31
Manalapan, Palm Beach	31
Barefoot Bay, Brevard	29
	29
Felda, Hendry	
Matlacha, Lee	29
Grant-Valkaria, Brevard	29
Destin, Walton	29
Bradenton Beach, Manatee	28
Placida, Charlotte	28
Campbellton, Jackson	28
Kendall, Dade	28
Oak Hill, Volusia	28
Palm Beach Shores, Palm Beach	28
Clarksville, Calhoun	28
Golden Beach, Dade	27
Panacea, Wakulla	27
Patrick Air Force Base, Brevard	26
Hampton, Bradford	26
Ochopee, Collier	26
Missing, Lafayette	26
Paisley, Lake	26
Callaway, Bay	26
Holmes Beach, Manatee	26
Kindred, Osceola	26
Longboat Key, Manatee	25
Naranja, Dade	25
Bascom, Jackson	25
Belleair Beach, Pinellas	25
South Miami Heights, Dade	25
Fruit Cove, St. Johns	24
Florahome, Putnam	24
Palma Ceia, Hillsborough	24
Sunny Isles Beach, Dade	24
Hollister, Putnam	23
Inglis, Levy	23
Village Of Wellington, Palm Beach	23
South Fort Myers, Lee	23
Jupiter, Martin	23
	23
Ponce Inlet, Volusia Florida Dept Of Corrections, Union	23
Florida State, Leon	22

Data through Sep 23, 2020 verified as of Sep 24, 2020 at 09:25 AM

Data in this report are provisional and subject to change.

City and county	Cases
Crystal Beach, Pinellas	22
Baldwin, Duval	22
University Of South Florida, Hillsborough	21
Singer Island, Palm Beach	21
Lamont, Jefferson	21
Missing, Glades	21
Pinetta, Madison	20
University Of Central FI, Orange	20
Miami Springs, Dade	20
Georgetown, Putnam	19
Harmony, Osceola	18
Waverly, Polk	18
Winter Park, Seminole	18
Alafaya, Orange	18
West Panama City Beach, Bay	18
Highland Beach, Palm Beach	18
Tice, Lee	17
Hialeah Gardens, Dade	17
Walnut Hill, Escambia	17
F M, Lee	17
Fort Denaud, Hendry	17
Ona, Hardee	16
West Park, Broward Terra Ceia. Manatee	16
Bellview, Escambia	16 16
Okahumpka, Lake	16
Miami Shores, Dade	16
Pensacola Beach, Santa Rosa	16
Lighthouse Point, Broward	16
Tierra Verde, Pinellas	16
North Bay Village, Dade	15
Miami, Unknown	15
Palm Shores, Brevard	15
Saint Pete Beach, Pinellas	15
Santa Fe, Alachua	15
Balm, Hillsborough	15
Eaton Park, Polk	15
Dania Beach, Broward	15
Lorida, Highlands	14
Lutz, Pasco	14
Bay Pines, Pinellas	14
Unknown, Orange	14
Kissimmee, Orange	14
North Redington Beach, Pinellas	14
Kinard, Calhoun	14
Intercession City, Osceola	13
Tangerine, Orange	13
Mexico Beach, Bay	13
Sydney, Hillsborough	13
Village Of Palmetto Bay, Dade	13
Sun City, Hillsborough	13
Tioga, Alachua	13
Ocean Ridge, Palm Beach	13
University Of Miami, Dade	13
Nocatee, Desoto Bayonet Point, Pasco	13 12
Buena Ventura Lakes, Osceola	12
Goulds, Dade	12
Kenansville, Osceola	12
Nonandville, Odocola	12

Data through Sep 23, 2020 verified as of Sep 24, 2020 at 09:25 AM

Data in this report are provisional and subject to change.

City and county	Cases
Tyndall Air Force Base, Bay	12
Palmdale, Glades	12
La Crosse, Alachua	12
Florida A And M University, Leon	12
Bagdad, Santa Rosa	12
Florida Gulf Coast Univ, Lee	11
Labelle, Glades	11
Kathleen, Polk	11
South Palm Beach, Palm Beach	11
Homosassa Springs, Citrus	11
Orange Lake, Marion	11
Treasure Island, Pinellas	11
Key Colony Beach, Monroe	11
Enterprise, Volusia	10
Lake Suzy, Desoto	10
Highland City, Polk	10
Cedar Key, Levy	10
Paxton, Walton	10
Unknown, Dade	10
North Venice, Sarasota	10
Bonita Beach, Lee	10
Micco, Brevard	9
Reunion, Osceola	9
Horseshoe Beach, Dixie	9
Hurlburt Field, Okaloosa	9
Dowling Park, Suwannee	9
Lulu, Columbia	9
Wabasso, Indian River	9
Branford, Lafayette	9
Aloma, Orange	8
University Of Tampa, Hillsborough	8
Poinciana, Osceola	8
Lacoochee, Pasco	8
Eloise, Polk	8
Hernando Beach, Hernando	8
Pasadena, Pinellas	8
Perrine, Dade	8
,	8
Mcintosh, Marion	8
Hialeah, Unknown	
Sparr, Marion	8
Penney Farms, Clay	8
Lake City, Suwannee	8
Bostwick, Putnam	8
Bradley, Polk	8
Candler, Marion	7
Jacksonville, Unknown	7
Lake Como, Putnam	7
Loughman, Polk	7
Plymouth, Orange	7
Heathrow, Seminole	7
Goodland, Collier	7
Wahneta, Polk	7
Venus, Highlands	7
West Delray Beach, Palm Beach	7
Perdido Key, Escambia	7
Salt Springs, Marion	7
Gonzalez, Escambia	7
Tallevast, Manatee	7
Saint Marks, Wakulla	7

Data through Sep 23, 2020 verified as of Sep 24, 2020 at 09:25 AM

Data in this report are provisional and subject to change.

City and county	Cases
Steinhatchee, Dixie	6
Psl, Unknown	6
Earleton, Alachua	6
White Springs, Columbia	6
Gulf Breeze, Escambia	6
Indian Lake Estates, Polk	6
Univ Of FI Student Dorms, Alachua	6
New Smyrna, Volusia	6
Nichols, Polk	6
Evinston, Alachua	6
Saint Leo, Pasco	6
Palma Sola, Manatee	6
Saint George Island, Franklin	6
Westlake, Palm Beach	6
Long Boat Key, Manatee	6
Ebro, Washington Trilby, Pasco	6
Siesta Key, Sarasota	6
•	6
Hallandle Beach, Broward Cortez, Manatee	5
Boca Grande, Lee	5
Mango, Hillsborough	5
Parker, Bay	5
Ridge Manor, Pasco	5
Lake Monroe, Seminole	5
Little Torch Key, Monroe	5
Lowell, Marion	5
Hawthorne, Putnam	5
Ferndale, Lake	5
Ponce De Leon, Walton	5
Missing, Hamilton	5
Maitland, Seminole	5
Homeland, Polk	5
Anna Maria, Manatee	5
Bonifay, Washington	5
Woodville, Leon	5
Yankeetown, Levy	5
Wausau, Washington	5
Murdock, Charlotte	5
Port Saint John, Brevard	5
Nobleton, Hernando	5
Northdale, Hillsborough	5
Mayport Naval Station, Duval	5
Miromar Lakes, Lee	5
Maxville, Duval	5
Gulf Hammock, Levy	5
Florida State Univ Admin, Leon	5
Rubonia, Manatee	5
Ft Pierce, St. Lucie	4
Ybor City, Hillsborough	4
Stetson University, Volusia	4
Rosemary Beach, Walton	4
Oneco, Manatee	4
Fanning Springs, Gilchrist	4
City Of Sunrise, Broward	4
Gulf Stream, Palm Beach	4
Graham, Bradford	4
Indian River Shores, Indian River	4
Hollywood, Unknown	4

Data through Sep 23, 2020 verified as of Sep 24, 2020 at 09:25 AM

Data in this report are provisional and subject to change.

City and county	Cases
International Service Center, Dade	4
Westchase, Hillsborough	4
Florida International University, Dade	4
Durant, Hillsborough	4
Altamonte Springs, Orange	4
Alturas, Polk	4
Champions Gate, Polk	4
Chokoloskee, Collier	4
Green Acres, Palm Beach	4
Duette, Manatee	4
Cudjoe Key, Monroe	4
Fort Charlotte, Charlotte	4
Long Key, Monroe	4
Redington Shores, Pinellas	4
Belleair Bluffs, Pinellas	4
Apopka, Seminole	4
Laud-By-The-Sea, Broward	4
Quail Heights, Dade	4
Ponte Vedra, Duval	4
Saint Lucie West, St. Lucie	4
University Park, Manatee	4
The Villages, Marion	4
Valkaria, Brevard	4
Pembroke Park, Broward	4
Mayport, Duval	4
Shady Grove, Taylor	4
Buckingham, Lee	4
Graceville, Holmes	3
Jacksonville, Clay	3
Florence Villa, Polk	3
Pine Hills, Orange	3
Trenton, Levy	3
Putnam Hall, Putnam	3
Orlando, Unknown	3
Indian Shores, Pinellas	3
Lynbrook, Broward	3
Hallandale Beach, Unknown	3
Jensen Beach, St. Lucie	3
Brooksville, Pasco	3
Captiva, Lee	3
Fort Lauderdale, Unknown	3
Port Salerno, Martin	3
Margate, Unknown	3
Lealman, Pinellas	3
Everglades City, Collier	3
Eglin, Okaloosa	3
Grove City, Charlotte	3
East Lake, Marion	3
Crystal Springs, Pasco	3
Daytona Beach Shores, Volusia	3
Deer Island, Lake	3
Cottondale, Washington	3
Bayshore Gardens, Manatee	3
Forest City, Orange	3
Fort Ogden, Desoto	3
Davenport, Osceola	3
Orlando, Brevard	3
Telogia, Liberty	3
Basinger, Okeechobee	3
5. /	

Data through Sep 23, 2020 verified as of Sep 24, 2020 at 09:25 AM

Data in this report are provisional and subject to change.

City and county	Cases
Celebration, Orange	3
Citrus Hills, Citrus	3
Leisure City, Dade	3
Lauderhill, Unknown	3
El Jobean, Charlotte	3
Point Washington, Walton	3
Roseland, Indian River	3
West Palm Beach, Unknown	3
Virginia Gardens, Dade	3
Vernon, Bay	3
Holder, Citrus	3
Braden River, Manatee	3
Babcock Ranch, Lee	3
Fpo, Duval	3
Elfers, Pasco	3
Cypress Gardens, Polk	3
Mayport Naval Housing, Duval	3
Mount Plymouth, Lake	3
Salem, Taylor	3
Pensacola, Unknown	3
Pine Castle, Orange	3
Ozona, Pinellas	3
Sugarloaf, Monroe	3
Cypress, Jackson	3
Clarcona, Orange	3
San Carlos Park, Lee	3
Shady Hills, Pasco	3
Morriston, Marion	3
Lakeshore, Polk	3
Miami Gardens, Unknown	3
Mesa, Unknown	2
Jacksonville Naval Hospital, Duval	2
Longboat Key, Sarasota	2
Ormond Beach, Flagler	2
Sorrento, Orange	2
Pompano Beach, Unknown	2
Bayou George, Bay	2
Clewiston, Palm Beach	2
Champions Gate, Osceola	2
Deerfield Beach, Unknown	2
Lamont, Taylor	2
Miccosukee, Leon	2
Milligan, Okaloosa	2
Glenwood, Volusia	2
High Springs, Gilchrist	2
Unknown, Seminole	2
Nalcrest, Polk	2
Samoset, Manatee	2
Sarasota, Unknown	2
Union Park, Orange	2
St Cloud, Orange	2
Orange Springs, Marion	2
Oakland Park, Unknown	2
Wakulla Springs, Wakulla	2
Sugarloaf Key, Monroe	2
Sand Lake, Orange	2
Mount Dora, Orange	2
Haines City, Orange	2
Lake Butler, Bradford	2
·	-

Data through Sep 23, 2020 verified as of Sep 24, 2020 at 09:25 AM

Data in this report are provisional and subject to change.

and only is not amayo reserved as part of the initial	
City and county	Cases
Jonesville, Alachua	2
Laurel Hill, Walton	2
Miami, Martin	2
Miramar, Unknown	2
Dade City, Hernando	2
Bella Collina, Lake	2
Scottsmoor, Brevard	2
Brewton, Escambia	2
Caryville, Holmes	2
Lake Harbor, Palm Beach	2
Lanark Village, Franklin	2
Alligator Point, Wakulla	2
Bonita Springs, Collier	2
Destin, Unknown	2
Florida Power & Light Co, Dade	2
Gibsonia, Polk	2
Madison, Unknown	2
Redington Beach, Pinellas	2
Town N Country, Hillsborough	
Wewahitchka, Calhoun Fairfield, Marion	2
Archer, Levy	2
Loxahatchee Groves, Palm Beach	2
Palm City, St. Lucie	2
Niceville, Walton	2
None, Dade	2
Port Charlotte, Unknown	2
Ramrod Key, Monroe	2
Seven Springs, Pasco	2
River Ranch, Polk	2
Saint Augusaintine Beach, St. Johns	2
Upper Key Largo, Monroe	2
West Bradenton, Manatee	2
Ludlam, Dade	2
Laurel, Sarasota	2
Oklawaha, Marion	2
Tarpon Springs, Pasco	2
Tampa, Pinellas	2
Watersound, Walton	2
Sunny Hills, Washington	2
Switzerland, St. Johns	2
Clermont, Polk	2
Doctors Inlet, Clay	2
Hollywood, Dade	2
Inlet Beach, Bay	2
Grandin, Putnam	2
White City, Gulf	2
Worthington Springs, Union Weston, Dade	1
Wesley Chapel, Alachua	1
Tewksbury, Orange	1
Hispanic, St. Lucie	1
Fort Pierce, Martin	1
Kissimmee, Brevard	1
Dade City, Hillsborough	1
Dallas, Lee	1
Deland, Lake	1
Estero, Collier	1
Fellsmele, Brevard	1

Data through Sep 23, 2020 verified as of Sep 24, 2020 at 09:25 AM

Data in this report are provisional and subject to change.

City and county	Cases
Boca Raton, Unknown	1
Aollywoss, Dade	1
Beverly Beach, Flagler	1
Clermont, Orange	1
Carol Stream, Orange	1
99, Unknown	1
Tampa Palms, Hillsborough	1
South Daytona Beach, Volusia	1
San Antonio, Unknown	1
Olustee, Baker	1
Opalocka, Dade	1
Okeechobee, St. Lucie	1
Riverview, Unknown	1
Lecanto, Marion	1
Miamf, Dade	1
Pine Ridge, Citrus	1
Pineland, Lee	1
West Villages, Sarasota	1
Washington, Unknown	1
Unkown, Seminole	1
Tallahassee, Unknown	1
South Miami, Unknown	1
Spring Hill , Hernando	1
Saint Augustine Beach, St. Johns	1
Port Scient Lucio Mortin	1
Port Saint Lucie, Martin	1
Newark, Broward Peoria, Unknown	1
Orlando, Lake	1
Middlesburg, Duval	1
Miami, Palm Beach	1
Mount Pleasant, Gadsden	1
Lake Geneva, Clay	1
Immokalee, Lee	1
Homeless, Polk	1
Harrison, Pinellas	1
Hailandale, Unknown	1
Boca Raton, Orange	1
Fort Myers, Unknown	1
Fort Pierce, Unknown	1
Coconut Creek, Unknown	1
Davenport, Orange	1
Wilbur By The Sea, Volusia	1
Winterpark, Unknown	1
Unknown Out Of Area, Duval	1
San Diego, Unknown	1
Pt St Lucie, St. Lucie	1
Staten Island, Palm Beach	1
Tampa, Orange	1
Olrando, Orange	1
Palm City, Unknown	1
Ocala, Unknown	1
Ocean Breeze, Martin	1
N/A, Duval	1
Melrose, Bradford	1
Miamt, Dade	1
Mid Florida, Seminole	1
Live Oak, Columbia	1
Lauderdale Hill, Unknown	1

Data through Sep 23, 2020 verified as of Sep 24, 2020 at 09:25 AM

Data in this report are provisional and subject to change.

City and county	Cases
Jacksonville, Dade	1
Innovation, Pasco	1
Fortlauderdale, Unknown	1
Ft Pierce, Unknown	1
Garland, Orange	1
Eustic, Unknown	1
Everett, Dade	1
FI State Lot, Leon	1
Hallandate Ben, Unknown	1
Greenacres, Unknown	1
Homeless, Dade	1
Hickory, Lee	1
Hialeah, Broward	1
Chattanooga, Dade	1
Bryn Mawr, Palm Beach	1
Alys Beach, Bay	1
Amelia City, Nassau	1
Apopka, Unknown	1
Bellmore, Orange	1
Los Angeles, Polk	1
Miami Granders, Dade	1
Green, Clay	1
Fwb, Unknown	1
Gastonia, Polk	1
Goldenrod, Seminole	1
Grand Island, Unknown	1
Hialean, Unknown	1
Hilliard, Dade	1
Holt, Unknown	1
Cassadaga, Volusia	1
Bartow, Unknown	1
Boca Rotan, Unknown	1
Cosselberry, Orange	1
Crestview, Dade Dania, Unknown	1
Darien, Pasco	1
Deltona , Volusia	1
Duke Field Air Force Station, Okaloosa	1
Dunnellon, Levy	1
Sea Ranch Lakes, Broward	1
Saint Petersburg, Dade	1
San Pedro Sula, Dade	1
Rosemary Beach, Bay	1
Port Charlotte FI, Unknown	1
Seminole, Orange	1
Wayne, Dade	1
Sumatra, Liberty	1
Wimauma, Manatee	1
Palm Coast, Orange	1
Opa Locka, Unknown	1
Orange, Orange	1
Orl, Orange	1
Apo, Collier	1
Arcadia, Unknown	1
Astor, Volusia	1
At Large, Broward	1
Austin, Dade	1
Big Torch Key, Monroe	1
Bonifay, Unknown	1
	_

Data through Sep 23, 2020 verified as of Sep 24, 2020 at 09:25 AM

Data in this report are provisional and subject to change.

City and county	Cases
East Rockland Key, Monroe	1
Fort Lauderdale, Dade	1
Marathon Shores, Monroe	1
Litchfield Park, Unknown	1
Julington Creek, St. Johns	1
Jupiter Island, Martin	1
Lake Worth, Unknown	1
Jena, Taylor	1
Na, Dade	1
Okeechobee, Highlands	1
Orange Park, Duval	1
Orlando, Osceola	1
Palatka, Marion	1
Seacrest, Bay	1
Stiamk, Dade	1
Port St Luice, Unknown	1
Port St. Lucie, St. Lucie	1
Pensacola Naval Hospital, Escambia	1
Tavares, Unknown	1
Temple, Palm Beach	1
Webster, Hernando	1
Unknown, Duval	1
Venice, Dade	1
West Hollywood, Broward	1
Weston, Unknown	1
Winter Springs, Orange	1
Vernon, Walton	1
Unknown, Manatee	1
Windermere, Unknown Xifamk, Dade	1
	1
Okeechobi, Unknown North Lauderdale, Unknown	1
North Porte, Unknown	1
Notrealville, Polk	1
North Port, Manatee	1
Mount, Lake	1
Miami, Broward	1
Miamksaohes, Dade	1
Twentynine Palms, Broward	1
Sunrise, Unknown	1
Suwannee, Dixie	1
Syracuse, Unknown	1
Seguin, Unknown	1
Seacrest, Walton	1
San Fernando, Unknown	1
San Marcos, Unknown	1
Plantation, Leon	1
Pooler, Broward	1
Panomo City, Bay	1
Pensacola, Dade	1
Dade City, Unknown	1
Crestview, Walton	1
Fellsmere, Brevard	1
Fernandina, Nassau	1
Hillsboro Beach, Broward	1
Greenville, Taylor	1
Island Grove, Alachua	1
Jupiter Inlet, Palm Beach	1
Indian Rock Beach, Pinellas	1

Data through Sep 23, 2020 verified as of Sep 24, 2020 at 09:25 AM

Data in this report are provisional and subject to change.

City and county	Cases
Lauderdale Lakes, Unknown	1
Kilgore, Dade	1
Metter, Manatee	1
Mexico Beach, Gulf	1
Miami Dade, Unknown	1
Northport, Sarasota	1
Other, Dade	1
Orchid, Indian River	1
Orl, Osceola	1
Pass-A-Grille Beach, Pinellas	1
Pensacola Beach, Escambia	1
Rocky Point, Hillsborough	1
Saint Johns, Duval	1
Westville, Walton	1
Venetian Islands, Dade	1
Venice, Manatee	1
Tamarac, Dade	1
Unkn, Duval	1
Hoclywsod, Dade	1
Istachatta, Hernando	1
Kenilworth, Leon Lakeland, Unknown	1
Layton, Monroe	1
Los Angeles, Dade	1
Mckinney, Broward	1
Miamc, Dade	1
Coconut Ck, Unknown	1
Carl Fisher, Dade	1
Brooklyn, Lee	1
Apollo Beach, Manatee	1
Alpharetta, Broward	1
Garden City, Alachua	1
Franklin, Unknown	1
Hallandale, Unknown	1
Homeless, Hillsborough	1
Homeless, Pinellas	1
Hutchinson Island, St. Lucie	1
Cincinnati, Dade	1
Cape Haze, Charlotte	1
Branford, Gilchrist	1
Davie, Unknown	1
Alva, Escambia	1
Babcock Ranch, Charlotte	1
Baker, Santa Rosa	1
Duck Key, Monroe	1
Hosford, Calhoun	1
Indian Creek Village, Dade	1
Hialeahgardens, Dade	1
Interlachen, Duval	1
Jacksonville Naval Air Station, Duval	1
Kissimmee, Unknown	1
Perth Amboy, Hillsborough	1
Panama City, Unknown	
Punta Gorda, Unknown	1
Saint Lucie Village, St. Lucie	1
Sharpes, Brevard Sunrtise, Dade	1
Uknown, Unknown	1
Oldsrav, Manatee	1
5.45.47, manatoo	

Data through Sep 23, 2020 verified as of Sep 24, 2020 at 09:25 AM

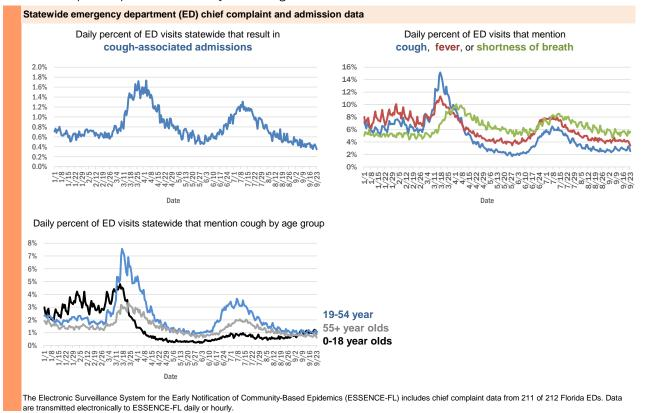
Data in this report are provisional and subject to change.

City and county	Cases
North Fort Myers, Charlotte	1
North Laud, Unknown	1
Monroe, Hillsborough	1
Lucedale, St. Lucie	1
Jacksonville, Nassau	1
Miramar, Dade	1
Unk, Alachua	1
Watersound, Bay	1
Vero Beach, Unknown	1
Wtixrat, Dade	1
Yeehaw, Okeechobee	1
Total	684,847

COVID-19: additional surveillance information

Data through Sep 23, 2020 verified as of Sep 24, 2020 at 09:25 AM

Data in this report are provisional and subject to change.



COVID-19: All Florida residents with test results reported

Data through Sep 23, 2020 verified as of Sep 24, 2020 at 09:25 AM

Data in this report are provisional and subject to change.

The table below includes persons with laboratory results that the Department of Health has received electronically or by mail/fax for Florida residents.

County	Awaiting testing	Inconclusive	Negative	Positive	Percent positive	Total tested
Dade	528	2,013	729,510	167,173	19%	898,696
Broward	105	886	479,701	75,681	14%	556,268
Palm Beach	343	623	313,745	45,464	13%	359,832
Hillsborough	379	532	270,145	41,146	13%	311,823
Orange	434	301	303,265	39,116	11%	342,682
Duval	237	247	238,646	29,515	11%	268,408
Pinellas	7	139	194,534	21,616	10%	216,289
Lee	24	107	121,945	19,880	14%	141,932
Polk	73	107	113,042	19,479	15%	132,628
Collier	50	97	65,136	12,472	16%	77,705
Osceola	219	134	69,988	12,206	15%	82,328
Manatee	21	79	93,595	11,234	11%	104,908
Escambia	4	57	76,427	11,049	13%	87,533
Volusia	91	118	83,239	10,619	11%	93,976
Leon	15	141	76,042	9,972	12%	86,155
Marion	14	112	62,469	9,573	13%	72,154
Pasco	137	56	80,454	8,978	10%	89,488
Seminole	153	69	74,256	8,876	11%	83,201
Brevard	21	59	95,542	8,609	8%	104,210
Sarasota	24	63	84,721	7,944	9%	92,728
St. Lucie	261	50	52,211	7,882	13%	60,143
Alachua	26	28	88,969	7,789	8%	96,786
Lake	183	107	76,659	7,342	9%	84,108
Bay	20	66	28,048	5,870	17%	33,984
Santa Rosa	38	38	30,833	5,210	14%	36,081
St. Johns	22	34	49,790	5,094	9%	54,918
Clay	26	25	42,303	4,905	10%	47,233
Martin	47	47	29,925	4,800	14%	34,772
Okaloosa	43	49	31,738	4,797	13%	36,584
Columbia	4	56	13,440	3,720	22%	17,216
Indian River	54	19	31,905	3,122	9%	35,046
Hernando	4	17	24,268	3,067	11%	27,352
Charlotte	8	38	29,967	2,993	9%	32,998
Jackson	28	12	13,777	2,745	17%	16,534
Gadsden	6	38	13,634	2,742	17%	16,414
Citrus	64	10	22,960	2,694	10%	25,664
Suwannee	5	49	8,345	2,645	24%	11,039
Sumter	27	30	21,466	2,196	9%	23,692
Highlands	11	10	18,633	2,110	10%	20,753
Putnam	16	12	15,023	2,100	12%	17,135
Hendry		19	7,998	2,054	20%	10,071
Nassau	46	18	18,492	1,921	9%	20,431
Monroe	46	12	15,611	1,787	10%	17,410
Walton	1	35	11,050	1,766	14%	12,851
Flagler	10	20	18,230	1,690	8%	19,940
Desoto	6	8	9,435	1,552	14%	10,995
Okeechobee	4	13	9,402	1,501	14%	10,916

COVID-19: All Florida residents with test results reported

Data through Sep 23, 2020 verified as of Sep 24, 2020 at 09:25 AM

Data in this report are provisional and subject to change.

The table below includes persons with laboratory results that the Department of Health has received electronically or by mail/fax for Florida residents.

County	Awaiting testing	Inconclusive	Negative	Positive	Percent positive	Total tested
Baker	35	26	6,306	1,434	18%	7,766
Hardee	3	9	6,488	1,315	17%	7,812
Taylor	7	29	5,163	1,307	20%	6,499
Lafayette	3	13	1,454	1,234	46%	2,701
Wakulla	4	40	8,974	1,100	11%	10,114
Bradford	2	21	5,612	1,066	16%	6,699
Washington	12	20	5,868	1,057	15%	6,945
Levy		8	7,366	1,012	12%	8,386
Madison	1	11	5,027	994	16%	6,032
Union		17	8,671	914	10%	9,602
Gulf	4	6	4,839	863	15%	5,708
Hamilton	1	2	4,633	835	15%	5,470
Dixie		12	4,423	830	16%	5,265
Holmes	2	10	4,534	728	14%	5,272
Calhoun	1	10	4,316	609	12%	4,935
Franklin	4	11	4,299	607	12%	4,917
Jefferson		15	3,213	541	14%	3,769
Glades		1	937	517	36%	1,455
Gilchrist	1	9	4,107	506	11%	4,622
Liberty			2,992	505	14%	3,497
Unknown	1	36	14,126	177	1%	14,339
Total	3,966	7,106	4,473,862	684,847	13%	5,165,815

Data through Sep 23, 2020 verified as of Sep 24, 2020 at 09:25 AM

Data in this report are provisional and subject to change.

Reporting lab	Inconclusive	Negative	Positive	Percent positive	Total
LABORATORY CORPORATION OF AMERICA	1,557	906,730	118,951	12%	1,027,238
QUEST DIAGNOSTICS - TAMPA	7,309	821,514	118,061	12%	946,884
BIO REFERENCE LABORATORIES, INC	7,091	564,648	108,103	16%	679,842
GENETWORX	662	390,609	32,877	8%	424,148
CURATIVE LABS	5,725	356,406	36,738	9%	398,869
REALTOX LABS LLC	3,352	264,824	45,601	15%	313,777
ELABNETWORK	924	117,343	9,763	8%	128,030
NORTHWEST LABORATORY	236	118,110	6,282	5%	124,628
ADVENT HEALTH LAB	112	101,338	14,173	12%	115,623
MAKO GENOMICS	5,258	88,666	15,344	14%	109,268
MEDICAL DIAGNOSTIC LABORATORIES	898	92,204	13,295	12%	106,397
KORVALABS, INC	1,238	88,480	4,483	5%	94,201
MAYO CLINIC LABORATORIES	221	77,586	7,822	9%	85,629
BIOCOLLECTIONS WORLDWIDE, INC	464	68,778	10,245	13%	79,487
MEMORIAL REGIONAL HOSPITAL SOUTH	22	60,924	13,858	19%	74,804
BAYCARE LABORATORIES LLC	377	67,920	6,126	8%	74,423
BPHL-JACKSONVILLE	17	61,964	10,640	15%	72,621
QUEST DIAGNOSTICS NICHOLS INSTITUTE, INC.	329	63,302	8,181	11%	71,812
RCA LABORATORY SERVICES, LLC		67,696	2,951	4%	70,647
SACRED HEART HOSPITAL LABORATORY	2	58,314	7,176	11%	65,492
Florida_Hospital	60	50,981	5,473	10%	56,514
UF PATHLABS	33	49,889	3,394	6%	53,316
DIATHERIX LABORATORIES		46,872	6,432	12%	53,304
TAMPA GENERAL HOSPITAL	4	49,276	3,709	7%	52,989
ORLANDO REG MED CENTER CLINICAL LAB	519	46,351	6,065	11%	52,935
BPHL-MIAMI	221	40,378	8,497	17%	49,096
TESTING MATTERS INC		41,699	5,268	11%	46,967
SUNPATH MEDICAL DIAGNOSTICS LABORATORY	353	38,193	5,919	13%	44,465
ARUP LABORATORIES		41,608	2,641	6%	44,249
IMPACT HEALTH BIOMETRIC TESTING, INC	343	36,535	4,552	11%	41,430
BPHL-TAMPA (SPECTRUM BLVD)	45	35,515	5,838	14%	41,398
VIRACOR-EUROFINS LABORATORIES		30,538	9,044	23%	39,582
JACKSON MEMORIAL HOSPITAL CLINICAL LAB	79	32,022	7,251	18%	39,352
ST VINCENT'S MEDICAL CENTER - RIVERSIDE	1	32,133	3,755	10%	35,889
SHANDS AT THE UNIVERSITY OF FLORIDA	232	33,339	1,941	5%	35,512
HELIX	310	30,893	3,981	11%	35,184
LAKELAND REGIONAL MEDICAL CENTER	87	29,470	3,402	10%	32,959
AIT LABORATORIES		28,833	3,261	10%	32,094
AMERICAN HEALTH ASSOCIATES	8	28,456	2,690	9%	31,154
AKESOGEN		24,644	3,552	13%	28,196
TALLAHASSEE MEMORIAL HOSPITAL	101	21,030	2,634	11%	23,765
CAPE CORAL HOSPITAL CLINICAL LABORATORY	3	19,703	3,287	14%	22,993
WALGREENS	16	19,173	3,276	15%	22,465
BAPTIST MEDICAL CENTER JACKSONVILLE	1	19,116	1,213	6%	20,330
BROWARD GENERAL MEDICAL CENTER-CLINICAL LAB	2	18,090	2,175	11%	20,267
BAPTIST HOSPITAL OF MIAMI CLINICAL LABORATORY	44	17,021	3,176	16%	20,241

Data through Sep 23, 2020 verified as of Sep 24, 2020 at 09:25 AM

Data in this report are provisional and subject to change.

Reporting lab	Inconclusive	Negative	Positive	Percent positive	Total
SHANDS JACKSONVILLE MEDICAL CENTER INC	32	16,964	1,530	8%	18,526
APPLIED INGENUITY DIAGNOSTICS LLC		16,035	926	5%	16,961
NIZNIK LAB CORP	348	11,449	5,057	30%	16,854
UNIVERSITY OF MIAMI HOSPITAL	10	14,864	1,843	11%	16,717
SARASOTA MEMORIAL HOSPITAL MAIN LAB	12	15,517	1,184	7%	16,713
ADVENTHEALTH DAYTONA BEACH	32	15,502	1,136	7%	16,670
ECCO LAB GROUP CO	286	13,071	3,135	19%	16,492
FLORIDA HOSPITAL - TAMPA	37	14,238	1,355	9%	15,630
STATLAB_MOBILE	1	14,039	1,370	9%	15,410
PALMETTO GENERAL HOSPITAL LAB	3	11,108	2,987	21%	14,098
MOUNT SINAI MEDICAL CENTER	7	12,678	1,367	10%	14,052
NICKLAUS CHILDREN'S HOSPITAL	40	11,503	2,432	17%	13,975
ST JOSEPHS HOSPITAL LABORATORY	12	12,097	1,723	12%	13,832
MILLENNIUM PHYSICIAN GROUP		11,636	2,127	15%	13,763
NAPLES COMMUNITY HOSPITAL	48	12,292	1,404	10%	13,744
ACCESS DX LABORATORY	157	12,034	1,460	11%	13,651
NORTH FLORIDA REGIONAL MEDICAL CENTER		11,838	1,362	10%	13,200
CLEVELAND CLINIC HOSPITAL LAB	4	11,132	1,218	10%	12,354
BIOCERNA LABS	411	9,978	1,541	13%	11,930
JFK MEDICAL CENTER LAB	1	10,019	1,681	14%	11,701
BRANDON REGIONAL HOSPITAL		10,012	1,615	14%	11,627
SOUTH MIAMI HOSPITAL LAB	22	10,156	1,355	12%	11,533
ABL MEDICAL CARE LLC	1	10,410	987	9%	11,398
FULGENT DIAGNOSTICS LABORATORY	227	10,090	814	7%	11,131
SAINT MARY'S MEDICAL CENTER	15	9,697	1,387	12%	11,099
JUPITER MEDICAL CENTER LAB	43	9,870	1,117	10%	11,030
LARKIN COMMUNITY HOSPITAL INC DBA CARDIOTROPIC		6,822	3,624	35%	10,446
INTEGRATED REGIONAL LABORATORIES LLP		8,593	1,626	16%	10,219
INDIAN RIVER MEDICAL CENTER LAB		9,544	569	6%	10,113
DRS CLACK SPENCER WHITE & MCCORMACK PA D/B/A		9,009	879	9%	9,888
WELLINGTON REGIONAL MED CTR LAB	4	8,643	1,229	12%	9,876
MORTON PLANT HOSPITAL-ADLER INSTITUTE	8	9,162	677	7%	9,847
	35		1,012	10%	
QUEST NEW ENGLAND		8,778			9,825
FLORIDA HOSPITAL WATERMAN LABORATORY	69	8,893	738	8%	9,700
QUEST DIAGNOSTICS INFECTIOUS DISEASE INC	56	7,487	1,694	18%	9,237
PANCARE OF FLORIDA INC		8,144	706	8%	8,850
LEESBURG REGIONAL MEDICAL CENTER		7,881	876	10%	8,757
LABCORP BURLINGTON (LPP)	4	8,275	438	5%	8,717
MEMORIAL REGIONAL HOSPITAL CLINICAL LABORATORY	9	7,825	577	7%	8,411
HOMESTEAD HOSPITAL CLINICAL LABORATORY	14	6,601	1,724	21%	8,339
ARNOLD PALMER MEDICAL CENTER CLINICAL LAB		7,950	282	3%	8,232
COAST DIAGNOSTICS LLC	20	7,317	551	7%	7,888
LARKIN COMMUNITY HOSPITAL	10	6,638	1,165	15%	7,813
DELRAY MEDICAL CENTER	3	6,948	802	10%	7,753

Data through Sep 23, 2020 verified as of Sep 24, 2020 at 09:25 AM

Data in this report are provisional and subject to change.

Reporting lab	Inconclusive	Negative	Positive	Percent positive	Total
OSCEOLA REGIONAL MEDICAL CENTER	1	6,568	1,126	15%	7,695
BOSTON HEART DIAGNOSTICS CORP		6,597	1,040	14%	7,637
WEST KENDALL BAPTIST HOSPITAL LABORATORY	6	6,092	1,483	20%	7,581
AWNWOOD REGIONAL MEDICAL CENTER	1	6,472	1,033	14%	7,506
MEMORIAL HOSPITAL JACKSONVILLE	8	5,832	1,446	20%	7,286
Lee Memorial Hospital		5,589	1,627	23%	7,216
ST ANTHONY'S HOSPITAL LAB	11	6,363	799	11%	7,173
REAL DIAGNOSTICS	77	6,556	473	7%	7,106
WINTER HAVEN HOSPITAL CLINICAL LABORATORY	1	5,989	1,114	16%	7,104
AEGIS SCIENCES CORPORATION	30	6,381	605	9%	7,016
BAPTIST MEDICAL CENTER SOUTH		6,358	472	7%	6,830
PATIENTS FIRST LAKE ELLA MEDICAL CENTER PA		4,927	1,832	27%	6,759
BAPTIST HOSPITAL OF MIAMI MOLECULAR DIAGNOSTICS	58	5,841	847	13%	6,746
GOOD SAMARITAN MEDICAL CENTER LAB	1	5,635	965	15%	6,601
LUMINUS DIAGNOSTICS		5,974	518	8%	6,492
ST JOSEPHS HOSPITAL	7	5,629	787	12%	6,423
BETHESDA HOSPITAL EAST		5,770	640	10%	6,410
QUEST DIAGNOSTICS - WEST HILLS	21	6,131	232	4%	6,384
DRANGE PARK MEDICAL CENTER	9	5,114	1,247	20%	6,370
MEASE COUNTRYSIDE LAB	1	5,788	571	9%	6,360
GULF COAST MEDICAL CENTER MICROLAB		4,702	1,432	23%	6,134
EXACT SCIENCES LABORATORIES		5,689	414	7%	6,103
FLORIDA HOSPITAL HEARTLAND MED CTR CLINICAL LAB	33	5,180	610	10%	5,823
HALIFAX MEDICAL CENTER LAB	27	4,977	806	14%	5,810
MANATEE MEMORIAL HOSPITAL		5,276	520	9%	5,796
WEST FLORIDA HOSPITAL LAB		4,638	1,145	20%	5,783
BAPTIST HOSPITAL LABORATORY	4	4,842	874	15%	5,720
QUEST DIAGNOSTICS	4	5,198	433	8%	5,635
WEST BOCA MEDICAL CENTER LAB		5,107	517	9%	5,624
THE VILLAGES REGIONAL HOSPITAL		5,161	390	7%	5,551
CORAL GABLES HOSPITAL CLINICAL LABORATORY		4,329	1,127	21%	5,456
ADVENTHEALTH WESLEY CHAPEL	14	4,988	413	8%	5,415
WESTSIDE REGIONAL MED CTR	2	4,431	972	18%	5,405
QUEST DIAGNOSTICS NICHOLS INSTITUTE - SJC (ELR)	31	4,616	741	14%	5,388
LARGO MEDICAL CENTER		4,738	629	12%	5,367
NGENIOUS PERSONALIZED MEDICINE	54	4,053	1,230	23%	5,337
PALM BEACH GARDENS MEDICAL CTR LAB		4,829	470	9%	5,299
HEALTH PARK MEDICAL CENTER CLINICAL LAB		4,370	928	18%	5,298
NORTHWEST MEDICAL CENTER	1	4,229	1,057	20%	5,287
OAK HILL HOSPITAL		4,691	580	11%	5,271
DOCTORS HOSPITAL	3	4,235	940	18%	5,178
AVECINA MEDICAL OAKLEAF	1	4,477	600	12%	5,078
MARTIN HOSPITAL SOUTH LAB NCH NORTH NAPLES HOSPITAL LAB	11	4,763 4,357	279 670	6% 13%	5,042 5,038
NOT NOTTH NAFLES HOSFITAL LAD	11	4,307	670	13%	5,038

Data through Sep 23, 2020 verified as of Sep 24, 2020 at 09:25 AM

Data in this report are provisional and subject to change.

Reporting lab	Inconclusive	Negative	Positive	Percent positive	Total
MERCY HOSPITAL A CAMPUS OF PLANTATION GEN HOSP LAB	1	3,855	1,182	23%	5,038
Capital Regional Medical Ctr		3,977	1,014	20%	4,991
FLORIDA HOSPITAL FLAGLER	29	4,548	322	7%	4,899
AVENTURA HOSPITAL LAB		3,741	1,148	23%	4,889
PALMS WEST HOSPITAL LAB	2	3,783	902	19%	4,687
FLORIDA HOSPITAL ZEPHYRHILLS	10	4,342	329	7%	4,681
RUTGERS CLINICAL GENOMICS LABORATORY	10	4,480	190	4%	4,680
CORAL SPRINGS MED CTR		4,218	460	10%	4,678
FLORIDA MEDICAL CENTER - A CAMPUS OF NORTH SHORE	2	4,009	638	14%	4,649
BLAKE MEDICAL CENTER		3,895	738	16%	4,633
NORTH SHORE MEDICAL CENTER		3,666	948	21%	4,614
BROWARD HEALTH NORTH CLINICAL LABORATORY		3,973	604	13%	4,577
INFORM DIAGNOSTICS, INC		4,321	224	5%	4,545
FLORIDA HOSPITAL DELAND	9	3,792	647	15%	4,448
MEMORIAL HOSPITAL WEST LABORATORY SERVICES	13	3,949	441	10%	4,403
FLORIDA HOSPITAL OF CARROLLWOOD	22	3,821	530	12%	4,373
REGIONAL MEDCIAL CENTER BAYONET POINT	2	4,000	332	8%	4,334
PLANTATION GENERAL HOSPITAL		3,361	909	21%	4,270
MEDICAL CENTER OF TRINITY CLINICAL LABORATORY		3,687	534	13%	4,221
AVECINA MEDICAL - SOUTHSIDE BLVD	14	4,042	145	3%	4,201
NEMOURS CHILDRENS HOSPITAL		4,082	114	3%	4,196
NORTHSIDE HOSPITAL AND HEART INSTITUTE		3,652	493	12%	4,145
CLEVELAND CLINIC MARTIN SOUTH HOSPITAL		3,775	364	9%	4,139
BAYFRONT MEDICAL CENTER	13	3,112	956	23%	4,081
LAKE CITY MEDICAL CENTER		3,097	893	22%	3,990
MOFFITT CANCER CENTER	5	3,825	74	2%	3,904
UHEALTH CORAL GABLES/LENNAR MED CTR		3,686	172	4%	3,858
ACCESS MEDICAL LABORATORIES		2,518	1,337	35%	3,855
ALL CHILDREN'S HOSPITAL LAB		3,635	212	6%	3,847
DR. P. PHILLIPS HOSPITAL		3,671	160	4%	3,831
FULGENT DIAGNOSTICS	89	3,495	236	6%	3,820
OCALA REGIONAL MEDICAL CENTER		3,290	480	13%	3,770
BAPTIST MEDICAL CENTER - BEACHES		3,495	235	6%	3,730
CENTRAL FLORIDA REGIONAL HOSPITAL		3,214	439	12%	3,653
NIGHT LITE PEDIATRICS	1	2,681	956	26%	3,638
CARDIOTROPIC LABS	81	2,813	724	20%	3,618
MORTON PLANT-MEASE	1	3,236	249	7%	3,486
LEON MEDICAL CENTERS LLC		2,824	635	18%	3,459
GULF COAST MEDICAL CENTER LAB		2,736	716	21%	3,452
NEW YORK STATE ELR - SUNRISE MEDICAL LABORATORIES		3,366	79	2%	3,445
LAKEWOOD RANCH MEDICAL CENTER		3,153	274	8%	3,427
ST JOSEPHS NORTH HOSPITAL LAB		3,018	368	11%	3,386
IMPERIAL POINT MEDICAL CENTER		3,062	295	9%	3,357
SOUTH LAKE HOSPITAL		3,086	164	5%	3,250
ST LUCIE MEDICAL CENTER		2,572	609	19%	3,181
HEALTHQUEST ESOTERICS		2,190	990	31%	3,180

Data through Sep 23, 2020 verified as of Sep 24, 2020 at 09:25 AM

Data in this report are provisional and subject to change.

Reporting lab	Inconclusive	Negative	Positive	Percent positive	Total
NONA SCIENTIFIC	3	2,605	494	16%	3,102
POINCIANA MEDICAL CENTER		2,304	776	25%	3,080
SOUTH FLORIDA BAPTIST HOSPITAL MICRO	1	2,632	430	14%	3,063
WEST MARION COMMUINITY HOSPTIAL LAB		2,651	398	13%	3,049
AVECINA MEDICAL JULINGTON	3	2,646	373	12%	3,022
VISTA CLINICAL		1,262	1,752	58%	3,014
BAPTIST MEDICAL CENTER - NASSAU		2,798	142	5%	2,940
FLORIDA HOSPITAL FISH MEMORIAL	18	2,527	384	13%	2,929
PWN HEALTH	10	2,187	719	25%	2,916
SOUTH SEMINOLE HOSPITAL LABORATORY		2,766	110	4%	2,876
PHYSICIANS REGIONAL MEDICAL CENTER - PINE RIDGE RD		2,340	510	18%	2,850
ANNE BATES LEACH EYE HOSPITAL/ ABLEH MICROBIOLOGY LABORATORY		2,752	57	2%	2,809
WEST PALM HOSPITAL LAB		2,400	354	13%	2,754
FLORIDA HOSPITAL NORTH PINELLAS	11	2,529	188	7%	2,728
GENESIS REFERENCE LABORATORIES		2,414	301	11%	2,715
UNIVERSITY HOSPITAL AND MEDICAL CENTER		2,051	643	24%	2,694
WESTCHESTER HOSPITAL	22	2,216	449	17%	2,687
CLEVELAND CLINIC TRADITION HOSPITAL		2,395	240	9%	2,635
WALGREENS OAKLAND PARK	4	2,360	256	10%	2,620
QUEST DIAGNOSTICS - ATLANTA	4	2,292	299	12%	2,595
HIALEAH HOSPITAL	4	1,991	531	21%	2,526
MEMORIAL HOSPITAL MICRO		2,242	232	9%	2,474
GENE BY GENE, GENOMICS RESEARCH CENTER LAB	31	2,359	70	3%	2,460
NIGHT LITE PEDIATRICS URGENT CARE		2,148	308	13%	2,456
MEDCOMP SCIENCES LLC	29	1,296	1,129	46%	2,454
AVERO DIAGNOSTICS - IRVING		2,291	155	6%	2,446
WALGREEN CO	2	2,087	275	12%	2,364
ST PETERSBURG GENERAL HOSPITAL		1,842	506	22%	2,348
FORT WALTON BEACH MEDICAL CENTER		1,950	336	15%	2,286
ADVENTHEALTH OCALA LABORATORY		1,932	353	15%	2,285
CLEVELAND CLINIC MARTIN NORTH HOSPITAL		2,004	243	11%	2,247
BAPTIST NORTH EMERGENCY CENTER		1,714	529	24%	2,243
MEMORIAL HOSPITAL- MIRAMAR	11	2,001	173	8%	2,185
MEASE DUNEDIN HOSPITAL	4	1,982	195	9%	2,181
QUEST DIAGNOSTICS LENEXA	19	1,944	192	9%	2,155
HOLIDAY CVS LLC		2,053	56	3%	2,109
DOCTORS HOSPITAL OF SARASOTA CLINICAL LABORATORY		1,885	204	10%	2,089
RAULERSON HOSPITAL		1,738	351	17%	2,089
HOLY CROSS HOSPITAL CLINICAL LAB	1	2,009	57	3%	2,067
CITRUS MEMORIAL HOSPITAL LABORATORY		1,893	174	8%	2,067
OVIEDO MEDICAL CENTER		1,756	303	15%	2,059
PALMS OF PASADENA HOSPITAL		1,611	242	13%	1,853
LEE HEALTH COCONUT POINT CLINICAL LAB	2	1,483	357	19%	1,842
MEMORIAL HOSPITAL PEMBROKE	3	1,610	216	12%	1,829
PUTNAM COMMUNITY MEDICAL CENTER		1,581	241	13%	1,822
UNITED CLINICAL LABORATORY LLC	2	1,033	730	41%	1,765

Data through Sep 23, 2020 verified as of Sep 24, 2020 at 09:25 AM

Data in this report are provisional and subject to change.

Reporting lab	Inconclusive	Negative	Positive	Percent positive	Total
SOUTH BAY HOSPITAL MICRO		1,474	274	16%	1,748
P4 CLINICAL, LLC	28	1,512	198	11%	1,738
BETHESDA HOSPITAL WEST		1,572	159	9%	1,731
TWIN CITIES HOSPITAL	1	1,540	158	9%	1,699
LOWER KEYS MEDICAL CENTER		1,526	144	9%	1,670
BARTOW REGIONAL MEDICAL CENTER	1	1,374	223	14%	1,598
PHYSICIANS REGIONAL MEDICAL CENTER - COLLIER BLVD	1	1,235	352	22%	1,588
SYNERGY LABORATORIES	7	1,386	149	10%	1,542
OPTEO LABORATORY		1,506	30	2%	1,536
LAKESIDE MEDICAL CENTER		1,082	383	26%	1,465
ARCPOINT LABS - FORT MYERS	2	1,284	155	11%	1,441
BMCT Molecular Diagnostics Subsection		1,170	249	18%	1,419
LABSTAT LLC	1	1,401	11	1%	1,413
GENOVA DIAGNOSTICS LABORATORY	4	1,320	74	5%	1,398
QUEST DIAGNOSTICS - MIRAMAR	6	366	1,022	73%	1,394
UNIVERSITY OF MIAMI HOSPITAL & CLINICS	2	1,312	66	5%	1,380
SACRED HEART-EMERALD COAST		1,174	204	15%	1,378
QUEST DIAGNOSTICS WOOD DALE	3	1,247	94	7%	1,344
AVENTUS BIOLABS	1	794	546	41%	1,341
ST VINCENT'S MEDICAL CENTER - SOUTHSIDE		1,308	27	2%	1,335
HIGHLANDS REGIONAL MEDICAL CENTER		1,080	217	17%	1,297
CLARITY LAB SOLUTIONS		1,138	146	11%	1,284
PATIENTS CHOICE LABORATORIES		744	535	42%	1,279
GULF BREEZE HOSPITAL LAB	1	1,117	155	12%	1,273
UHEALTH DEERFIELD BEACH/UMSYLVESTER DEERFIELD BEACH LABORATORY	3	1,198	45	4%	1,246
CLINICORE		1,118	91	8%	1,209
PRIVA PATH LABS	5	991	183	16%	1,179
FLORIDA LABORATORY ANALYSIS		906	260	22%	1,166
WATSON CLINIC LLP MAIN		844	318	27%	1,162
MARINERS HOSPITAL		1,011	103	9%	1,114
WALGREENS ORLANDO		976	123	11%	1,099
BAPTIST EMERGENCY CENTER OAKLEAF		901	187	17%	1,088
VIKOR SCIENTIFIC	2	617	468	43%	1,087
ENGLEWOOD COMMUNITY HOSPITAL		972	83	8%	1,055
MINUTECLINIC LLC #3703		932	108	10%	1,040
DOC SMILEY'S URGENT CARE		934	104	10%	1,038
ORLANDO VA MEDICAL CENTER		859	172	17%	1,031
AVECINA MEDICAL		740	262	26%	1,002
BAPTIST EMERGENCY CENTER CLAY		878	120	12%	998
FLOWERS HOSPITAL		891	101	10%	992
BAPTIST HEALTH EMERGENCY CENTER COUNTRY WALK	1	825	163	16%	989
LMHS		902	83	8%	985
LABCORP	1	592	386	39%	979
ACUTIS DIAGNOSTICS	12	844	118	12%	974
STS LAB 2 LLC		932	3	0%	935
DESOTO MEMORIAL HOSPITAL CLINICAL LABORATORY	3	772	148	16%	923

Data through Sep 23, 2020 verified as of Sep 24, 2020 at 09:25 AM

Data in this report are provisional and subject to change.

Reporting lab	Inconclusive	Negative	Positive	Percent positive	Total
UNKNOWN	1	539	332	38%	872
PATHNOSTICS		84	779	90%	863
JACKSON HOSPITAL CLINICAL LABORATORY		736	103	12%	839
LABCORP RTP	3	150	681	82%	834
ASSURANCE SCIENTIFIC LABORATORIES		658	168	20%	826
MIDWAY SPECIALTY CARE CENTER DIAGNOSTICS	18	761	45	5%	824
FLORIDA HOSPITAL ORLANDO		745	74	9%	819
AMELIA URGENT CARE		468	341	42%	809
PHYSICIANS STAT LAB		140	667	83%	807
ST VINCENTS CLAY COUNTY		775	26	3%	801
TAMPA COMMUNITY HOSPITAL		613	185	23%	798
SANTA ROSA MEDICAL CENTER		544	237	30%	781
EGLIN AIRFORCE BASE LAB		510	264	34%	774
NEW YORK STATE ELR - NORTH SHORE LONG ISLAND JEWISH HEALTH		740	31	4%	771
CENTRA CARE - WATERFORD LAKES		587	176	23%	763
ATLANTIS URGENT CARE		472	288	38%	760
CAPSTONE HEALTHCARE		491	267	35%	758
BARDMOOR LABORATORY	1	636	91	13%	728
ASSOCIATED PATHOLOGISTS, LLC	3	602	119	16%	724
ADVANCE MEDICAL OF NAPLES			716	100%	716
LAB24 INC	3	92	608	86%	703
DYNIX DIAGNOSTICS	2	499	199	28%	700
NEW YORK STATE ELR - NYU HOSPITALS CENTER CLINICAL LABORATORIES		681	15	2%	696
NXGEN MDX LLC	2	621	64	9%	687
VAMC ORLANDO		304	354	54%	658
NCH NORTHEAST	5	433	204	32%	642
QUEST	4	163	462	73%	629
NONE		281	346	55%	627
HISTOPATHOLOGY SERVICES, LLC		534	77	13%	611
INDIAN RIVER PATHOLOGY LLC		571	40	7%	611
PATIENTS FIRST - MAHAN DRIVE		164	433	73%	597
PHAROS HEALTH		457	140	23%	597
LEE MEMORIAL HOSPITAL LAB			596	100%	596
MARTIN MEMORIAL LABORATORY AT ST LUCIE WEST		531	60	10%	591
NCH HEALTHCARE SYSTEM MICROBIOLOGY LAB		1	574	100%	575
NORTH FLORIDA PEDIATRICS-TALLAHASSEE		521	42	7%	563
QUEST DIAGNOSTICS - IRVING	10	353	178	33%	541
HOLIDAY CVS LLC DBA CVSPHARMACY #5155		520	14	3%	534
ADVENT HEALTH CENTRA CARE: WATERFORD LAKES		448	83	16%	531
MAVERICK LABS		376	151	29%	527
HOLY CROSS HOSPITAL LABORATORY			522	100%	522
MINUTECLINIC		467	51	10%	518
NEW YORK STATE ELR - LENCO MEDICAL LABORATORY		499	15	3%	514
TALLAHASSEE PRIMARY CARE ASSOCIATES		473	34	7%	507
SOUTHEAST ALABAMA MEDICAL CENT		451	44	9%	495
STEWARD REFERENCE LABORATORY		294	199	40%	493

Data through Sep 23, 2020 verified as of Sep 24, 2020 at 09:25 AM

Data in this report are provisional and subject to change.

Reporting lab	Inconclusive	Negative	Positive	Percent positive	Total
SELECT LABORATORIES MARION COUNTY, LLC.	2	387	97	20%	486
MEDICAL DNA LABS LLC		450	22	5%	472
UAB HIGHLANDS LABORATORY		468	4	1%	472
MEDARBOR DIAGNOSTICS		1	458	100%	459
URGENT CARE CURE		377	74	16%	451
LAB CORP	1	198	248	55%	447
NEW YORK STATE ELR - DEPARTMENT OF CLINICAL LABS		439	5	1%	444
PANCARE OF FLORIDA, INC			444	100%	444
SUNRISE MEDICAL LABORATORIES		355	86	20%	441
SCIONLAB SERVICES LLC	1	418	19	4%	438
BAYFRONT HEALTH SEVEN RIVERS		434	1	0%	435
ECCOLAB GROUP	1	96	330	77%	427
KD MEDICAL CHOICE LLC		419	1	0%	420
ORLANDO VETERANS AFFAIRS MEDICAL CENTER		112	302	73%	414
CENTRA CARE		213	200	48%	413
NCF DIAGNOSTICS & DNA TECHNOLOGIES	10	119	274	68%	403
QUEST DIAGNOSTICS NICHOLS INSTITUTE	5	374	17	4%	396
TEMPUS CLINICAL LABORATORY	1	361	26	7%	388
CLARITY LABS		338	49	13%	387
JAY HOSPITAL CLINICAL LABORATORY		287	95	25%	382
EMERGENCY PHYSICIANS MEDICAL CENTER			373	100%	373
MEMORIAL PEMBROKE 24/7 CARE CENTER		278	94	25%	372
MINUTECLINIC LLC		324	48	13%	372
DAVITA LABS		338	31	8%	369
TOM LEE COMMUNITY HEALTH CENTER		125	243	66%	368
EXPRESS GENE MOLECULAR DIAGNOSTIC LABORATORY		2	360	99%	362
INFORM DIAGNOSTICS		349	4	1%	353
NITE LITE PEDIATRICS		183	170	48%	353
BAPTIST MD ANDERSON CANCER CENTER		350	2	1%	352
GESSLER CLINIC		78	271	78%	349
CLINICAL REFERENCE LABORATORY		331	6	2%	337
COASTAL MED URGENT CARE		105	231	69%	336
BAYA URGENT CARE		3	333	99%	336
TENNESSEE DOH - NASHVILLE	2	294	35	11%	331
MICROGEN DX		98	226	70%	324
ARCPOINT LABS OF TAMPA		213	110	34%	323
NEW YORK STATE ELR - MOUNT SINAI LABORATORY		305	13	4%	318
FLAGLER HOSPITAL	6	19	292	92%	317
LABCORP TAMPA	1	44	267	86%	312
AMELIA EXPRESS CARE		185	125	40%	310
VETERANS AFFAIRS MEDICAL CENTER LAB		9	298	97%	307
THERADOC		152	145	49%	297
CORE DIAGNOSTIC LABORATORIES LLC		220	75	25%	295
PREMIER MEDICAL LABORATORY SERVICES		95	197	67%	292
HOLMES REGIONAL MEDICAL CENTER		4	281	99%	285
MEMORIAL HOSPITAL WEST		267	14	5%	281

Data through Sep 23, 2020 verified as of Sep 24, 2020 at 09:25 AM

Data in this report are provisional and subject to change.

Reporting lab	Inconclusive	Negative	Positive	Percent positive	Total
MOLECULAR INFECTIOUS DISEASES		272	6	2%	278
LABTECH DIAGNOSTIC		126	150	54%	276
NEW YORK STATE ELR - ENZO CLINICAL LABS INC	1	271	3	1%	275
THE CENTER FOR URGENT CARE		164	111	40%	275
SANFORD REFERENCE LAB		257	10	4%	267
HENDRY REGIONAL MEDICAL CENTER		38	228	86%	266
FLO-MEDILAB SERVICES		82	184	69%	266
ANGEL KIDS PEDIATRICS		240	26	10%	266
MINI ER ADULT AND PEDIATRIC URGENT CARE		222	41	16%	263
AUBURN UNIVERSITY MEDICAL CLINIC		203	59	23%	262
EUROFINS NTD, LLC		233	29	11%	262
FLORIDA WOMAN CARE LABORATORY LLC		232	26	10%	258
ADVENT HEALTH CENTRA CARE		90	165	65%	255
SMA SPECIALITY MEDICAL LAB		66	189	74%	255
NEW YORK STATE ELR - NEW YORK PRESBYTERIAN HOSPITAL CUMC CLINICAL		241	13	5%	254
ADVENT HEALTH -TAMPA		84	165	66%	249
NEW YORK STATE ELR - NEW YORK HOSPITAL LABORATORIES	1	240	7	3%	248
SEBASTIAN RIVER MEDICAL CENTER		186	52	22%	238
PLANTATION BAY REHABILITATION CENTER		233	5	2%	238
JAMES A. HALEY VETERANS MICRO LAB			233	100%	233
COASTAL LABORATORIES		175	57	25%	232
ST CLOUD REGIONAL MEDICAL CENTER		127	105	45%	232
ADVENTHEALTH LAB		2	229	99%	231
ASCEND CLINICAL		226	4	2%	230
ARCPOINT LABS OF WEST PALM BEACH		1	229	100%	230
MIDWAY SPECIALTY CARE CENTER	1	139	89	39%	229
GULF COAST MOLECULAR LABORATORIES	10	169	49	21%	228
GENESIS MEDICAL LABORATORY MIAMI FL.		79	146	65%	225
MEDSCAN LABORATORY INC		135	86	39%	221
BIOCERNA LLC	8	156	55	25%	219
QUALITOX LABORATORIES		96	123	56%	219
MY CLINICAL LAB		157	60	28%	217
LEHIGH VALLEY GENOMICS			212	100%	212
MARTIN MEMORIAL MEDICAL CENTER LAB		101	106	51%	207
BAY PINES VAMC CLINICAL LABORATORY		4	201	98%	205
CENTRA CARE SAINT CLOUD		187	17	8%	204
NCH HEALTHCARE BONITA		140	64	31%	204
SHORELINE PHYSICIAN GROUP		92	112	55%	204
FLORIDA MEDICAL CLINIC		117	86	42%	203
UAB UNIVERSITY OF ALABAMA HOSPITAL LAB		196	7	3%	203
VAMC WEST PALM LAB		5	196	98%	201
C.W. BILL YOUNG VA MEDICAL CENTER		5	196	98%	201
BOCA BIOLISTICS REFERENCE LABORATORY	2	145	52	26%	199
SPECIALTY HEALTH AND REHABILITATION CENTER		174	23	12%	197
SACRED HEART HOSPITAL ON THE GULF		131	63	32%	194
FLORIDA HOSPITAL WAUCHULA		117	77	40%	194

Data through Sep 23, 2020 verified as of Sep 24, 2020 at 09:25 AM

Data in this report are provisional and subject to change.

Reporting lab	Inconclusive	Negative	Positive	Percent positive	Total
POINT OF CARE TESTING SITE		180	13	7%	193
PATHGROUP LABS LLC		90	100	53%	190
UR MEDICINE LABS- CENTRAL LABORATORY		185	5	3%	190
MINUTECLINIC, LLC DBA MINUTECLINIC #4717		186	3	2%	189
BAPTIST MEDICAL PLAZA AT WEST KENDALL		148	33	18%	181
FAST TRACK URGENT CARE CENTER - CARROLLWOOD			180	100%	180
NAVAL HOSPITAL - JACKSONVILLE		30	150	83%	180
BAYCARE HEALTH SYSTEM		2	174	99%	176
HOLIDAY CVS LLC DBA CVS PHARMACY #5154		171	5	3%	176
BALDWIN PEDIATRICS	1	163	11	6%	175
MID-FLORIDA PATHOLOGY		131	44	25%	175
FAST TRACK URGENT CARE CENTER		1	173	99%	174
FLORIDA HOSPITAL HEARTLAND MED CTR LAKE PLACID		127	47	27%	174
PRUITT HEALTH-SANTA ROSA		173	1	1%	174
NEW PLANT CITY FAMILY CARE	1	49	124	71%	174
SELECT REFERENCE LABORATORIES, LLC	1	160	11	6%	172
ASAP LAB LLC		95	74	44%	169
ST JUDE CHILDREN'S RESEARCH HOSPITAL		158	11	7%	169
AURORA DIAGNOSTICS BERNHARDT LABORATORIES PATHOLOGY SERVICE		148	20	12%	168
MACDILL AFB HOSPITAL		148	19	11%	167
GOOD SAMARITAN		166			166
UNIVERSITY OF ALABAMA		162	4	2%	166
VAMC GAINESVILLE		2	163	99%	165
BUREAU OF CLINICAL LABORATORIES		134	30	18%	164
LABSTAT		2	161	99%	163
GARCIA CLINICAL LABORATORY		1	161	99%	162
SANTA ROSA MEDICAL CENTER CLINICAL LAB		138	24	15%	162
US BIOTEK LABORATORIES	1	69	91	57%	161
NEO GENOMICS - FORT MYERS	1	155	4	3%	160
WUESTHOFF REF LABORATORY			158	100%	158
AVELLINO LAB USA, INC	1	143	4	3%	148
LIFE CARE CENTER OF ORANGE PARK		145			145
PENSACOLA PEDIATRICS		101	38	27%	139
BAYFRONT HEALTH BROOKSVILLE		10	127	93%	137
HEALTH FIRST-HOLMES REGIONAL		1	136	99%	137
IRL MARKET LAB ALACHUA		104	31	23%	135
LEHIGH REGIONAL MEDICAL CENTER LAB		115	20	15%	135
FLORIDA CLINICAL LABORATORY-BIOREFERENCE LABORATORIES		47	88	65%	135
AMERICAN PATHOLOGY PARTNERS		132	1	1%	133
PORT ST LUCIE REHABILITATION AND HEALTHCARE		98	35	26%	133
DYNIX DIAGNOSTIX		125	7	5%	132
INTEGRATED REGIONAL LABORATORIES		119	12	9%	131
MEMPHIS PATHOLOGY LABORATORY	1	124	5	4%	130
SPARROW HEALTHCARE	2	1	127	98%	130
FISHERMENS HOSPITAL CLINICAL LAB		125	5	4%	130
BMHSI-AEL MICROBIOLOGY LABORATORY	2	102	25	19%	129

Data through Sep 23, 2020 verified as of Sep 24, 2020 at 09:25 AM

Data in this report are provisional and subject to change.

Reporting lab	Inconclusive	Negative	Positive	Percent positive	Total
KEYSTONE REHAB		129			129
BAPTIST MEDICAL PLAZA AT COUNTRY WALK		103	25	20%	128
VAMC BAY PINES		1	127	99%	128
ADVENTHEALTH CENTRA CARE OVIEDO		62	65	51%	127
COMMUNITY HEALTH NORTHWEST FLORIDA		104	20	16%	124
FULGENT GENETICS	2	94	27	22%	123
ROSEN MEDICAL CENTER		109	13	11%	122
SOLARIS DIAGNOSTICS		8	114	93%	122
PALM BEACH COUNTY HEALTH DEPT LAB		119	2	2%	121
HEALTHLINK DIAGNOSTIC LABORATORIES		7	114	94%	121
NORTH OKALOOSA MEDICAL CENTER		58	63	52%	121
ADVENTHEALTH CENTRA CARE WESLEY CHAPEL			121	100%	121
CHIPOLA HEALTH AND REHAB		120			120
LIFEBRITE	1	20	99	83%	120
ADVENTHEALTH CENTRA CARE ALTAMONTE SPRINGS		70	49	41%	119
BAPTIST HEALTH SOUTH FLORIDA		4	114	97%	118
PROTEUS MOLECULAR AND CLINICAL LAB	1	98	19	16%	118
AMERICA FAMILY CARE		100	18	15%	118
VAMC LAKE CITY		51	66	56%	117
DEPARTMENT OF VETERANS AFFAIRS JAMES A. HALEY VETERANS HOSPITAL			115	100%	115
ADVENT HEALTH CENTRA CARE PALM COAST		3	110	97%	113
USA HEALTH UNIVERSITY HOSPITAL CLINICAL LABORATORY		110	2	2%	112
SANTA ROSA CENTER FOR REHABILITATION AND HEALING		111	1	1%	112
REFUAH HEALTH CENTER LABORATORY		110	2	2%	112
ALLIED HEALTH FORT PIERCE		112			112
MEDICAL DIAGNOSTICS LABORATORIES,INC		18	93	84%	111
LEON MEDICAL CENTER		7	104	94%	111
MILLENNIUM LAB SERVICES			109	100%	109
SOLARIS HEALTHCARE PARKWAY	1	104	2	2%	107
ADVENT HEALTH CARE CENTER CELEBRATION		101	5	5%	106
USAFSAM/PHE		28	77	73%	105
STAGEZERO LIFE SCIENCES INC		93	11	11%	104
CENTRACARE		7	97	93%	104
FAWCETT MEMORIAL HOSPITAL-LAB		39	65	63%	104
LABORATORY SPECIALISTS OF MICHIGAN		19	85	82%	104
DOCTOR'S MEMORIAL HOSPITAL		30	74	71%	104
GENETWORKX		15	88	85%	103
HOSPITAL FOR SPECIAL SURGERY		102	1	1%	103
ACCU REFERENCE MEDICAL LAB			101	100%	101
BIOCEPT		94	6	6%	100
Quest Diag Unspecifd		61	38	38%	99
BLOCK, NATION, CHASE, AND SMOLEN FAMILY MEDICINE		76	23	23%	99
INTERLACHEN PEDIATRICS		92	5	5%	97
BAYFRONT		57	40	41%	97
NEW YORK STATE ELR - EMPIRECITY LABORATORIES		84	12	13%	96
GENESIS LABORATORY MANAGEMENT		56	38	40%	94

Data through Sep 23, 2020 verified as of Sep 24, 2020 at 09:25 AM

Data in this report are provisional and subject to change.

Reporting lab	Inconclusive	Negative	Positive	Percent positive	Total
FLORIDA COMMUNITY HEALTH CENTERS INC			94	100%	94
DIAGNOSTIC SOLUTIONS		3	91	97%	94
ADVENT HEALTH CENTRA CARE LONGWOOD		15	76	84%	91
NORTHWEST FLORIDA COMMUNITY HOSPITAL		3	87	97%	90
ROSEWOOD HEALTHCARE & REHABILITATION CENTER		89	1	1%	90
AMERICAN FAMILY CARE PACE		29	61	68%	90
BAPTIST MEDICAL PLAZA AT WESTCHESTER		65	24	27%	89
EMERALD SHORES HEALTH & REHABILITATION		59	29	33%	88
ORLANDO HEALTH EMERGENCY DEPARTMENT		81	6	7%	87
ADVENTHEALTH CENTRA CARE			87	100%	87
ST. JAMES BAY HEALTH AND REHABILITATION CENTER		87			87
BAY VIEW HEALTHCARE		68	19	22%	87
AVERO DIAGNOSTICS		63	24	28%	87
PACIFIC ANALYTICS			86	100%	86
CAYUGA MEDICAL CENTER AT ITHACA		83	3	3%	86
RUSKIN HEALTH CENTER		14	71	84%	85
AMERICAN RESEARCH LABS		4	81	95%	85
CVS PHARMACY NO 7881		84	1	1%	85
ADVENTHEALTH CENTRA CARE CARROLLWOOD			84	100%	84
CONSULATE HEALTHCARE OF KISSIMMEE		82	1	1%	83
CENTRAL FLORIDA HEALTH CARE		46	37	45%	83
BAPTIST MEDICAL PLAZA AT MIAMI LAKES		56	25	31%	81
UNKNOWN - BAD FACILITY CODE		21	60	74%	81
FHMG-FLORIDA HOSPITAL MEDICAL GROUP		73	8	10%	81
MIAMI VA HEALTHCARE SYSTEM			80	100%	80
ALLSOUTH URGENT CARE			78	100%	78
BAPTIST MEDICAL PLAZA AT DORAL URGENT CARE CENTER		60	18	23%	78
FAST TRACK URGENT CARE CENTER - RIVERVIEW			77	100%	77
ADVENTHEALTH CENTRA CARE LAKE MARY		48	29	38%	77
ELLENTON URGENT CARE			76	100%	76
BAYFRONT HEALTH ER PINELLAS PARK		45	31	41%	76
NAVY HOSPITAL			75	100%	75
DYNAMIC MEDICAL USA			75	100%	75
BAY MEDICAL CENTER SACRED HEART HEALTH SYSTEM		17	56	77%	73
BOND CLINIC		27	46	63%	73
MORTON PLANT HOSPITAL			73	100%	73
DAVITA LABORATORY SERVICES		59	14	19%	73
FAST TRACK URGENT CARE CENTER - WESTCHASE			72	100%	72
ADVENTHEALTH CENTRA CARE SANFORD		25	47	65%	72
HOLY CROSS HOSPITAL		1	71	99%	72
MAYO CLINIC LABS - ROCHESTER MAIN CAMPUS		71	1	1%	72
BAYSHORE DIAGNOSTICS		71	1	1%	72
AMMON LABS		61	10	14%	71
Highlands Regional Hospital		63	7	10%	70
BAY BREEZE SENIOR LIVING AND REHABILITATION CENTER		70			70
QPS, LLC		69	1	1%	70

Data through Sep 23, 2020 verified as of Sep 24, 2020 at 09:25 AM

Data in this report are provisional and subject to change.

Reporting lab	Inconclusive	Negative	Positive	Percent positive	Total
INTEGRITY LABORATORIES, LLC		5	64	93%	69
LABORATORY CORP OF AMERICA	2	26	41	59%	69
CENTRA CARE HUNTER'S CREEK		30	38	56%	68
PROVIDENCE HOSPITAL LABORATORY		65	3	4%	68
QUEST INFECTIOUS DISEASE	1	63	4	6%	68
NORTH FLORIDA/SOUTH GEORGA VETERANS HEALTH SYSTEM			68	100%	68
NOAH CLINICAL LABORATORY		57	10	15%	67
AEL- MEMPHIS		17	50	75%	67
ADVENTHEALTH CENTRA CARE BRANDON		12	54	82%	66
EMERALD COAST URGENT CARE		46	20	30%	66
REHABILITATION CENTER AT PARK PLACE		65			65
MOBILE INFIRMARY MED CENTER PATH LAB		57	8	12%	65
NEW YORK STATE ELR - KALEIDA HEALTH CENTER FOR LABORATORY		60	4	6%	64
FINLAY CLINICAL LABORATORY		24	40	63%	64
HURLBURT FIELD CLINIC		25	38	60%	63
NEW YORK STATE ELR - MONTEFIORE MEDICAL CENTER LABORATORIES - MOSES		56	7	11%	63
CENTRA CARE - SOUTH ORANGE		30	33	52%	63
NIGHT LITE PEDIATRICS WINTER GARDEN		46	16	26%	62
SARAPATH DIAGNOSTICS			62	100%	62
NORTH FLORIDA PEDIATRICS-LAKE CITY			61	100%	61
GENE BY GENE			61	100%	61
EXACT SCIENCES LABORATORIES, LLC		15	45	75%	60
MORTON PLANT HOSPITAL/LAB		1	59	98%	60
LIFE CARE CENTER OF PENSACOLA		56	2	3%	58
NEW YORK STATE ELR - WADSWORTH HEALTH CENTER		55	3	5%	58
PALM BAY HOSPITAL		1	57	98%	58
MALABAR/ADVENT CENTRA CARE			57	100%	57
BAYFRONT HEALTH PORT CHARLOTTE		14	43	75%	57
CAREMOUNT MEDICAL - PATHOLOGY		56			56
RCA LABORATORY SERVICES NEW YORK ELR		25	31	55%	56
LABCORP BIRMINGHAM	1	5	50	89%	56
ARTHREX MEDICAL CENTER		32	24	43%	56
BAPTIST MEDICAL PLAZA AT TAMIAMI TRAIL		41	14	25%	55
HEART OF FLORIDA REGIONAL MED CTR		2	53	96%	55
CAPE CANAVERAL HOSPITAL			55	100%	55
VA MEDICAL CENTER		7	48	87%	55
JEFFERY WEINZWEIG		2	52	96%	54
BROWARD HEALTH MEDICAL CENTER		1	53	98%	54
SMA SPECIALTY MEDICAL LAB		1	53	98%	54
POINT OF CARE		19	34	64%	53
BIOREFERENCE LABORATORIES	1	28	24	45%	53
VAMC			53	100%	53
BAYCARE LAB		1	52	98%	53
UNIVERSITY HEALTH SYSTEM INC		47	5	10%	52
FAST TRACK URGENT CARE CENTER - SOUTH TAMPA			52	100%	52
HEALTH FIRST-PALM BAY		1	50	98%	51

Data through Sep 23, 2020 verified as of Sep 24, 2020 at 09:25 AM

Data in this report are provisional and subject to change.

Reporting lab	Inconclusive	Negative	Positive	Percent positive	Total
OPTUM LABS LLC		5	46	90%	51
MINUTECLINIC DIAGNOSTIC OF RHODE ISLAND, LLC #729		49	2	4%	51
QDX PATHOLOGY SERVICES		38	13	25%	51
SARASOTA CO. HEALTH DEPT # 58		40	11	22%	51
FAST TRACK URGENT CARE CENTER - BRANDON			50	100%	50
325TH MEDICAL GROUP			50	100%	50
TREE HOUSE PEDIATRICS		40	10	20%	50
MINUTECLINIC DIAGNOSTIC OF MICHIGAN, PC #8029		50			50
INTERNAL LAB		44	6	12%	50
EMERALD COAST URGENT CARE, LLC		32	18	36%	50
BRIDGEWATER PARK HEALTH AND REHAB		50			50
WILLISTON CARE CENTER		49			49
CBS LABORATORY		1	48	98%	49
ADVENTHEALTH CENTRA CARE DAYTONA BEACH		33	16	33%	49
NXGEN MDX		19	30	61%	49
P4 DIAGNOSTIX LABORATORY NETWORK		1	48	98%	49
GATEWAY/ADVENT CENTRA CARE			49	100%	49
SUNCOAST COMMUNITY HEALTH CENTERS PEDIATRICS		7	42	86%	49
MILLENIUM PHYSICIANS GROUP			49	100%	49
QUEST TAMPA (NEW YORK ELR)		37	12	24%	49
CITRUS MEMORIAL HEALTH SYSTEM LAB		2	47	96%	49
TRADITION MEDICAL CENTER LABORATORY		21	27	56%	48
LAB CORP TAMPA			48	100%	48
GENESIS DIAGNOSTICS			48	100%	48
NEW YORK STATE ELR - WHITE PLAINS HOSPTIAL CENTER LAB		48			48
VHA PUBLIC HEALTH REFERENCE LABORATORY- PALO ALTO		27	20	43%	47
VENICE REGIONAL MEDICAL LAB SERVICES			47	100%	47
NEW YORK STATE ELR - STONY BROOK UNIVERSITY MEDICAL CENTER		43	4	9%	47
GRAVITY DIAGNOSTICS, LLC		13	33	72%	46
COMMUNITY HEALTH CENTERS OF PINELLAS, INC.		1	45	98%	46
H LEE MOFFITT CANCER CENTER MICRO		46			46
EAST MANATEE FAMILY	1	1	44	96%	46
SIGNATURE HEALTHCARE OF NORTH FLORIDA		45	1	2%	46
GRAVITY DIAGNOSTICS		17	28	62%	45
SEASIDE HEALTH AND REHABILITATION CENTER		1	44	98%	45
NEW YORK STATE ELR - UNIVERSITY HOSPITAL, STONY BROOK SOUTHAMPTON		44	1	2%	45
BAPTIST HEALTH URGENT CARE AT UNIVERSITY CENTRE		33	11	25%	44
BAPTIST MEDICAL PLAZA AT PALMETTO BAY		31	13	30%	44
ALLIANCE OF PHYSICIANS AGAINST COVID-19			44	100%	44
DEVANSH LAB WERKS INC		34	9	21%	43
EGLIN REGIONAL MEDICAL CENTER		4	39	91%	43
APP-UNIPATH, LLC		42	1	2%	43
VIERA HOSPITAL			43	100%	43
PRANCI MEDICAL CUNIC					
BRANCH MEDICAL CLINIC			43	100%	43
QUEST DIAGNOSTICS-N ST PETERSBURG-5TH			43 43	100% 100%	43

Data through Sep 23, 2020 verified as of Sep 24, 2020 at 09:25 AM

Data in this report are provisional and subject to change.

Reporting lab	Inconclusive	Negative	Positive	Percent positive	Total
HUNTSVILLE HOSPITAL LABORATORY		33	10	23%	43
NEW YORK STATE ELR - WESTCHESTER MEDICAL CENTER		42			42
LABCORP OF AMERICA	2	15	25	60%	42
BENTON PEDIATRICS INC		31	11	26%	42
FAST TRACK URGENT CARE CENTER - WESLEY CHAPEL			42	100%	42
LAB CORP RTP	1	2	39	93%	42
FLORIDA HOSPITAL NEW SMYRNA		4	37	90%	41
NEW YORK STATE ELR - QUEST DIAGNOSTICS NICHOLS		39	2	5%	41
CENTRA CRARE POINCIANA		19	21	53%	40
ST VINCENT'S BIRMINGHAM LABORATORY		39	1	3%	40
ALLIANCE PEDIATRICS		24	16	40%	40
CHILDREN'S HOSPITAL OF ALABAMA		40			40
PRIDE DIAGNOSTICS		24	16	40%	40
QUEST DIAGNOSTIC CLINICAL LABORATORIES		34	5	13%	39
VENICE REGIONAL MEDICAL CENTER			39	100%	39
FLORIDA HOSPITAL MEDICAL GROUP		35	4	10%	39
LAB PLUS, LLC AT SAINT THOMAS WEST HOSPITAL		30	9	23%	39
SANFORD LABORATORIES		32	7	18%	39
DIAGNOSTIC LABORATORY OF OKLAHOMA		33	5	13%	38
LABFIRST - DEPARTMENT OF PATHOLOGY		37	1	3%	38
CLINICAL RESEARCH SEQUENCING PLATFORM		7	31	82%	38
GENPATH			38	100%	38
ADVENT HEALTH CENTRA CARE- KID'S CARE		36	2	5%	38
NEW YORK STATE ELR - CATHOLIC HEALTH SYSTEM DEPT LABORATORY		36	1	3%	37
MEDICAL DIAGNOSTIC LAB		2	35	95%	37
TIDE LABORATORIES		22	14	39%	36
CAPITAL REGIONAL MEDICAL CENTER		2	34	94%	36
CLINICAL PATHOLOGY LABS		1	34	97%	35
ASSOCIATED CLINICAL LABORATORIES		34	1	3%	35
NEIGHBORHOOD MEDICAL CENTER		33	2	6%	35
ST. CLOUD MEDICAL GROUP		35			35
BREVARD HEALTH ALLIANCE			35	100%	35
IRL		4	31	89%	35
ADVENTHEALTH CENTRA CARE WINTER PARK		7	28	80%	35
SANTA ROSA MEDICAL GROUP - DR MICHAEL BARBER		24	11	31%	35
BAPTIST MEDICAL PLAZA AT CORAL GABLES URGENT CARE		25	10	29%	35
FINLAY CLINICAL LABORATORY INC		26	8	24%	34
BAPTIST MEDICAL PLAZA AT BRICKELL		27	7	21%	34
NORTH FLORIDA PEDIATRICS		1	33	97%	34
EXPERTUS LABORATORIES INC		13	21	62%	34
SUNCOAST OPTIMAL WELLNESS			34	100%	34
TITUSVILLE/ADVENT CENTRA CARE			34	100%	34
SOUTH GEORGIA MEDICAL CENTER		28	6	18%	34
ADVENTHEALTH MEDICAL GROUP		32	2	6%	34
BAYFRONT HEALTH SPRING HILL		5	29	85%	34
ELLENTON PEDIATRICS		31	3	9%	34

Data through Sep 23, 2020 verified as of Sep 24, 2020 at 09:25 AM

Data in this report are provisional and subject to change.

Reporting lab	Inconclusive	Negative	Positive	Percent positive	Total
GOLDEN GATE FAMILY CLINIC		1	32	97%	33
PPD	2	26	5	15%	33
QUEST DIAGNOSTICS NICHOLS INSTITUTE- LPP		3	30	91%	33
SANDY RIDGE CENTER FOR REHABILITATION AND HEALING		33			33
DESOTO MEMORIAL HOSPITAL LAB			33	100%	33
SEMINOLE COUNTY HEALTH DEPARTMENT		32	1	3%	33
ADVENTHEALTH CENTRA CARE LEE ROAD		20	13	39%	33
BAPTIST HEALTH URGENT CARE AT KENDALL LAKES		26	6	19%	32
ADVENTHEALTH PALM COAST			32	100%	32
BAPTIST MEDICAL PLAZA AT PEMBROKE PINES		29	3	9%	32
BAPTIST HEALTH URGENT CARE AT PINECREST		27	5	16%	32
QUEST DIAGNOSTICS-VERO BEACH-37TH ST		31			31
JAMES A. HALEY VETERANS' HOSPITAL			31	100%	31
TGH		1	30	97%	31
VA		15	16	52%	31
KENDALL REGIONAL MEDICAL CENTER LAB	3		28	90%	31
NEW YORK STATE ELR - NEWYORK-PRESBYTERIAN/QUEENS DIAGNOSTIC		30	1	3%	31
SMA LAB		4	27	87%	31
ST. MARYS MEDICAL CENTER		1	30	97%	31
HEALTH FIRST CAPE CANAVERAL HOSPITAL			31	100%	31
NEXT MOLECULAR ANALYTICS		1	30	97%	31
PARAMOUNT URGENT CARE - OVIEDO		3	27	90%	30
AMELIA MEDICAL CARE			30	100%	30
RDX BIOSCIENCE,			30	100%	30
DICKERT		26	4	13%	30
VAVA PARTNERS LLC		3	27	90%	30
QUEST DIAGNOSTIC INC	1	3	26	87%	30
LAB			30	100%	30
ST FRANCIS HOSPITAL		24	6	20%	30
SPECTOR SCIENTIFIC LAB			29	100%	29
CENTRA CARE - AZALEA PARK			29	100%	29
MED FAST URGENT CARE CENTER			29	100%	29
QUEST DIAGNOSTICS INC.			29	100%	29
P4CLINICAL	3	2	24	83%	29
MANOR AT CARPENTERS		26	2	7%	28
INTERLAB		1	27	96%	28
DOCTOR'S IN HOUSE LABORATORY			28	100%	28
LECONTE MEDICAL CENTER LAB		22	6	21%	28
NORTH SHORE UNIVERSITY HOSPITAL LABORATORY		26	2	7%	28
WUESTHOFF MEMORIAL HOSPITAL			28	100%	28
ADVENT HEALTH FISH MEMORIAL		2	26	93%	28
DOH-WEST PALM BEACH BRANCH LABORATORY			28	100%	28
ACCURATE DIAGNOSTIC LAB		27	1	4%	28
NEW YORK STATE ELR - ERIE COUNTY MEDICAL CTR CLINICAL LABS		27			27
SOFT CELL LABORATORIES		25	2	7%	27
FHMG_CTR FOR SENIOR HEALTH		22	5	19%	27

Data through Sep 23, 2020 verified as of Sep 24, 2020 at 09:25 AM

Data in this report are provisional and subject to change.

Reporting lab	Inconclusive	Negative	Positive	Percent positive	Total
SUNCOAST LABS			27	100%	27
POINT WASHINGTON MEDICAL CLINIC			27	100%	27
OUT OF STATE		14	12	46%	26
ST. ANTHONY'S HOSPITAL			26	100%	26
POPLAR HEALTHCARE PLLC	1	10	15	58%	26
MONCRIEF ARMY HEALTH CLINIC			26	100%	26
MINUTECLINIC DIAGNOSTIC OF SOUTH CAROLINA, LLC		25	1	4%	26
AHSE ROP		26			26
CDC		17	9	35%	26
NEW YORK STATE ELR - ROCHESTER GENERAL HOSPITAL LABORATORY		25	1	4%	26
GENEDX		20	6	23%	26
BAPTIST MEDICAL PLAZA AT DAVIE URGENT CARE CENTER		15	11	42%	26
FLORIDA DEPARTMENT OF HEALTH IN POLK COUNTY		25			25
CITRUS HEALTH AND REHAB		7	18	72%	25
FHMG LAKE MARY PEDS		24	1	4%	25
CENTRA CARE CONWAY			25	100%	25
OAKTREE HEALTHCARE			25	100%	25
NCF DIAGNOSTICS & DNA TECHNOLOGIES LAB		4	21	84%	25
MOLECULAR TESTING LABS			25	100%	25
CENTRA CARE- WINTER GARDEN		2	23	92%	25
IPSUM DIAGNOSTICS			25	100%	25
JW PLASTIC SURGERY		20	4	17%	24
ST VINCENTS MEDICAL CENTER RIVERSIDE NURSING		4	20	83%	24
CONNECTICUT DEPARTMENT OF HEALTH		22	2	8%	24
ADVENT HEALTH CENTRA CARE - EAST ORLANDO		5	19	79%	24
PATRICK AIR FORCE BASE		1	23	96%	24
MOLECULAR DIAGNOSTICS		1	23	96%	24
LABORATORY DYNAMICS		20	4	17%	24
NEW YORK STATE ELR - LENOX HILL HOSPITAL		22	2	8%	24
UNIVERSITY ALABAMA		23			23
MINI ER AND URGENT CARE		1	22	96%	23
EXPRESS GENE MOLECULAR DIAGNOSTICS LABORATORY		1	22	96%	23
FIRST CHOICE URGENT CARE			23	100%	23
TRUGENX			23	100%	23
SIPARADIGM, DIAGNOSTIC INFORMATICS		21	2	9%	23
AVENTIS BIO-SERVICES CTL		23			23
Diatherix Laboratories, LLC		12	11	48%	23
NEW YORK STATE ELR - WILSON MEMORIAL REGIONAL MEDICAL CENTER		22	1	4%	23
EGL GENETIC DIAGNOSTICS		1	21	95%	22
NEW YORK STATE ELR - QUEST DIAGNOSTICS INCORPORATED		19	3	14%	22
ADVENTHEALTH CENTRA CARE DELAND			22	100%	22
MAGNOLIA DIAGNOSTIC			22	100%	22
ADVENTHEALTH CENTRA CARE CITRUS PARK			22	100%	22
MIAMI BEACH COMMUNITY HEALTH CENTER			22	100%	22
THE TERRACE OF JACKSONVILLE		2	20	91%	22
MOBILE DIVISION LABORATORY		7	15	68%	22

Data through Sep 23, 2020 verified as of Sep 24, 2020 at 09:25 AM

Data in this report are provisional and subject to change.

Reporting lab	Inconclusive	Negative	Positive	Percent positive	Total
ST. JOSEPH'S HOSPITAL NORTH			22	100%	22
BROWARD HEALTH CORAL SPRINGS EPIDEMIOLOGY DEPT			22	100%	22
PRECISION HEALTH SOLUTIONS LAB			22	100%	22
HIGHLANDS MEDICAL CENTER		21	1	5%	22
HEALTH FIRST-VIERA HOSPITAL		1	21	95%	22
PENNSYLVANIA DEPT OF HEALTH		19	3	14%	22
ARCPOINT LABS OF ORANGE PARK		21			21
VILLAGE DOCTORS		16	5	24%	21
LONGWOOD FAMILY PRACTICE		20	1	5%	21
ROLLINS COLLEGE WELLNESS CENTER			21	100%	21
WUESTHOFF MEDICAL CENTER-MELBOURNE			21	100%	21
LABCORP - MIAMI		4	17	81%	21
DOCTORS MEMORIAL FAMILY MEDICINE			21	100%	21
LEE MEMORIAL HEALTH PARK LAB			21	100%	21
JACKSON HEALTH SYSTEM			20	100%	20
VISITING PHYSICIANS ASSOCIATION LABORATORY		18	2	10%	20
SENIOR HEALTH OF WINTER PARK DUNDEE		20			20
ST. CLOUD HOSPITAL		20			20
ASSOCIATED PATHOLOGISTS		16	4	20%	20
PARRISH MEDICAL CENTER		1	19	95%	20
EAST ALABAMA MEDICAL CENTER LABORATORY		14	6	30%	20
EMPIRE CITY LABORATORIES INC		1	19	95%	20
NEW YORK STATE ELR - SARATOGA HOSPITAL LABORATORY		19	1	5%	20
SUNQUEST		2	18	90%	20
INTEGRATED REGIONAL LABORATORIES - LARGO			19	100%	19
MED HEALTH SERVICES		18	1	5%	19
DOCTORS MEMORIAL HOSPITAL		8	11	58%	19
JAMES A HALEY VETERAN'S HOSPITAL			19	100%	19
UNIVERSITY OF MIAMI HEPATOLOGY DIAGNOSTIC LABORATORY			19	100%	19
PALO ALTO VA MEDICAL CENTER		1	18	95%	19
LABORATORY OF FLORIDA			19	100%	19
BAPTIST PRIMARY CARE		10	9	47%	19
AMEERAH LABS			19	100%	19
MAYO CLINIC LABS - ROCHESTER SUPERIOR DRIVE		2	17	89%	19
CAREFAST+		15	4	21%	19
NADAL PEDIATRICS - VICTORIA STREET (3385)		4	14	78%	18
NEW YORK STATE ELR - BROOKDALE UNIVERSITY HOSPITAL		17	1	6%	18
TROY REGIONAL MEDICAL CENTER		10	8	44%	18
LABCORP INC		5	13	72%	18
NEW YORK STATE ELR - BRONX LEBANON HOSPITAL-MEDICAL CENTER		17	1	6%	18
INTERCOASTAL MEDICAL GROUP			18	100%	18
Point of Care Testing			18	100%	18
STONE WASH CLINICAL LABORATORIES		2	16	89%	18
MADISON CORE LABORATORIES		17	1	6%	18
LAB INTERMARKET FACILITY LAB			18	100%	18
XPRESS WELLNESS URGENT CARE			18	100%	18

Data through Sep 23, 2020 verified as of Sep 24, 2020 at 09:25 AM

Data in this report are provisional and subject to change.

Reporting lab	Inconclusive	Negative	Positive	Percent positive	Total
MD LABS		6	12	67%	18
BAPTIST HEALTH URGENT CARE MIAMI BEACH		14	4	22%	18
SUNTREE INTERNAL MEDICINE		18			18
ALTAMONTE PEDIATRIC ASSOCIATES		18			18
MINUTECLINIC DIAGNOSTIC OF RHODE ISLAND, LLC #1544		17	1	6%	18
TPCA CLINICAL LABORATORIES		15	3	17%	18
TIMBERRIDGE NURSING HOME & REHAB			18	100%	18
NEW YORK STATE ELR - NEW YORK CITY DEPARTMENT OF HEALTH & MENTAL		17	1	6%	18
MEDFAST URGENT CARE			17	100%	17
QUEST DIAGNOSTICS NICHOLS INSTITUTE - SJC (LPP)		12	5	29%	17
PRIMECARE OF DOTHAN		13	4	24%	17
TYNDALL AFB			17	100%	17
QUOTIENT SCIENCES			17	100%	17
AMERICAN HEALTH ASSOCIATES OF TAMPA		2	15	88%	17
REDITUS LABORATORIES			17	100%	17
WATSON CLINIC LLP SOUTH			17	100%	17
DOH		5	12	71%	17
PATHGROUP			17	100%	17
NITE LITE PEDIATRICS - PORT ST. LUCIE		11	6	35%	17
CLEVELAND CLINIC FOUNDATION		9	8	47%	17
SIGNATURE HEALTHCARE AT THE COURTYARD		15	2	12%	17
WIMAUMA COMMUNITY HEALTH CENTER		10	7	41%	17
FLORIDA DEPARTMENT OF HEALTH		10	7	41%	17
PECONIC BAY MEDICAL CENTER LABORATORY		13	4	24%	17
ARCPOINT LABS - BIRMINGHAM		11	6	35%	17
SEVEN RIVERS REGIONAL MEDICAL CENTER		4	13	76%	17
HUNTINGTON HOSPITAL LABORATORY		15	1	6%	16
ADVENT HEALTH NEW SMYRNA BEACH			16	100%	16
CONSOLIDATED LAB SERVICES		8	8	50%	16
PARK WEST MEDICAL CENTER		15	1	6%	16
FAST TRACK URGENT CARE CENTER - SEMINOLE			16	100%	16
JACKSON NORTH MEDICAL CENTER		2	14	88%	16
ADVENTHEALTH CENTRA CARE TEMPLE TERRACE			16	100%	16
NEW YORK STATE ELR - VASSAR BROTHERS MEDICAL CENTER LABORATORY		16			16
ISLAND COAST PEDIATRICS PA		15	1	6%	16
MD 365 MEDICAL CARE PLLC		16			16
LIFE CARE CENTER OF ALTAMONTE SPRINGS			16	100%	16
PCB CLINIC		6	10	63%	16
LABCORP - CLEARWATER		3	13	81%	16
COASTAL URGENT CARE		7	9	56%	16
ANGEL KIDS PEDIATRICS-BARTRAM PARK		15	1	6%	16
BAYFRONT MEDICAL		14	2	13%	16
URGENT CARE CLINIC OF LINCOLN		14	1	7%	15
UPMC CHAUTAUQUA AT WCA LABORATORY		15			15
BAPTIST HEALTH URGENT CARE AT WESTON		13	2	13%	15
ADVENTHEALTH CENTRA CARE WINTER GARDEN		1	14	93%	15

Data through Sep 23, 2020 verified as of Sep 24, 2020 at 09:25 AM

Data in this report are provisional and subject to change.

Reporting lab	Inconclusive	Negative	Positive	Percent positive	Total
QUEST DIAGNOSTICS INCORPORATED			15	100%	15
MINUTE CLINIC LLC #2216		14	1	7%	15
ORLANDO HEALTH		2	13	87%	15
NEW YORK STATE ELR - ST PETER'S BENDER LABORATORY		15			15
DIATHERIX		13	2	13%	15
SOUTHERN LABORATORY			15	100%	15
DELRAY MEDICAL CENTER LAB		1	14	93%	15
DEPARTMENT OF VETERANS AFFAIRS MEDICAL CENTER			15	100%	15
UVMMC MICROBIOLOGY		14	1	7%	15
QUESTDIAGNOSTICS INCORPORATED		1	14	93%	15
PERSONALIZED GENETIC TESTING			15	100%	15
STATEN ISLAND UNIVERSITY HOSPITAL-POUCH		15			15
CVS PHARMACY			15	100%	15
PHYSICIANS STAT			15	100%	15
MEDCOMP SCIENCES			15	100%	15
HEALTH CENTRAL HOSPITAL			14	100%	14
LAKE CITY VETERANS HOSPITAL			14	100%	14
LAKELAND REGIONAL HEALTH LAKE MIRIAM			14	100%	14
BAPTIST HEALTH URGENT CARE AT SAWGRASS		14			14
PHOSPHORUS DIAGNOSTICS		12	2	14%	14
WELLNOW URGENT CARE PC		14			14
POARCH BANC CREEK INDIANS TRIBAL HEALTH DEPARTMENT			14	100%	14
WHITE WILSON MEDICAL CENTER CLINIC			14	100%	14
MINUTECLINIC #4760		14			14
ADVENTHEALTH ZEPHYRHILLS			14	100%	14
CENTRA CARE - SAND LAKE			14	100%	14
ASCENSION ST. VINCENT'S PRIMARY CARE			14	100%	14
CENTRA CARE KIDS WINTER PARK			14	100%	14
ADVENT HEALTH CENTRA CARE- AZALEA PARK		13	1	7%	14
MILLENNIUM PHYSICIAN GROUP LCC			14	100%	14
BIODESIX, INC.		10	4	29%	14
FAST TRACK URGENT CARE CENTER - TYRONE			14	100%	14
NEW YORK STATE ELR - GOOD SAMARITAN HOSPITAL LABORATORY		13	1	7%	14
ADVENTHEALTH CENTRE CARE - KISSIMMEE			14	100%	14
NEW YORK STATE ELR - LOURDES HOSPITAL INC		14			14
BIOFIRE		3	11	79%	14
ADVANCED URGENT CARE		11	2	15%	13
FLORIDA STATE HOSPITAL			13	100%	13
BAPTIST SOUTH MEDICAL CENTER		2	11	85%	13
ANGEL KIDS PEDIATRICS-BEACH BLVD		12	1	8%	13
MONTEFIORE NEW ROCHELLE HOSPITAL		13			13
MAKO MEDICAL LABORATORIES		1	12	92%	13
NEW YORK STATE ELR - LABORATORY ALLIANCE OF CENTRAL NEW		13			13
SOUTHEAST FAMILY HEALTHCARE CENTER			13	100%	13
CLINICAL LABORATORY SERVICES			13	100%	13
WESTPAC LABS		1	12	92%	13

Data through Sep 23, 2020 verified as of Sep 24, 2020 at 09:25 AM

Data in this report are provisional and subject to change.

Reporting lab	Inconclusive	Negative	Positive	Percent positive	Total
XERA MED RESEARCH			13	100%	13
TALLAHASSEE PRIMARY CARE ASSOC, PA		12	1	8%	13
UNITED LABORATORY SERVICE			13	100%	13
LINCOLN DIAGNOSTIC LAB		13			13
LEON CHD		12			12
UNIVERSITY HILLS HEALTH AND REHABILITATION CENTER		10	2	17%	12
PRMG - EAST NAPLES		7	5	42%	12
LABCORP BURLINGTON CYTO		9	3	25%	12
UNIVERSITY OF WEST FLORIDA STUDENT HEALTH SERVICES			12	100%	12
BROWARD DIALYSIS			12	100%	12
AMERICAN ESOTERIC LABORATORIES			12	100%	12
SOUTHEAST ALABAMA MEDICAL CENTER			12	100%	12
EVERLYWELL		7	5	42%	12
CANTON-POTSDAM HOSPITAL LABORATORY		12			12
LIFE CARE CENTER OF WINTER HAVEN			12	100%	12
SPECIALITY LABORATORIES,INC		11	1	8%	12
CVS PHARMACY, INC DBA CVS/PHARMACY #5685		12			12
DYNAMIC DNA LAB		1	11	92%	12
TEN HEALTHCARE		2	10	83%	12
VISTA			12	100%	12
SHELBY COUNTY HEALTH CARE CORPORATION		9	3	25%	12
TOTAL RENAL LABORATORIES INC		7	5	42%	12
SOLARIS HEALTHCARE OSCEOLA		11	1	8%	12
AFC URGENT CARE		2	10	83%	12
GLEN OAKS HEALTH AND REHABILITATION CENTER			12	100%	12
FLORIDA DEPT OF HEALTH		4	8	67%	12
CENTRA CARE-LBV			11	100%	11
NEW YORK STATE ELR - SOUTHSIDE HOSPITAL NORTHWELL HEALTH LABORATORY		10	1	9%	11
INDIAN RIVER MEDICAL CENTER		11			11
FLORIDA COMMUNITY HEALTH CENTER OF ST. LUCIE			11	100%	11
NEW YORK STATE ELR - NORTH CENTRAL BRONX HOSP		10	1	9%	11
UNIVERSITY MEDICAL CENTER SUITES		7	4	36%	11
BIO-REFERENCE LABORATORIES			11	100%	11
NEW YORK PRESBYTERIAN - ALLEN HOSPITAL		11			11
PROMEDICA LABORITORIES		10	1	9%	11
NEW YORK STATE ELR - JACOBI MEDICAL CENTER		11			11
SUNPATH-MDL		4	7	64%	11
ADVENTHEALTH PEDIATRICS/LAKE MARY PEDS		10	1	9%	11
FUNGAL REFERENCE LABORATORY		11			11
EXOSOME DIAGNOSTICS		11			11
ADVENT HEALTH SEBRING			11	100%	11
PARAMOUNT URGENT CARE - ORLANDO		1	10	91%	11
BAYCARE OUTREACH LABORATORY SERVICES		1	10	91%	11
MINUTE CLINIC INCORPORATE		10	1	9%	11
ESCAMBIA COMMUNITY CLINIC			11	100%	11
AMERICAN FAMILY CARE			11	100%	11

Data through Sep 23, 2020 verified as of Sep 24, 2020 at 09:25 AM

Data in this report are provisional and subject to change.

Reporting lab	Inconclusive	Negative	Positive	Percent positive	Total
POCONO MEDICAL CENTER		11			11
BROAD INSTITUTE CLINICAL SEQUENCING RESEARCH PLATFORM		9	2	18%	11
PALM BEACH PATHOLOGY		9	2	18%	11
ACHS		2	9	82%	11
NORTHWELL HEALTH PLAINVIEW HOSPITAL LABORATORY		9	2	18%	11
MINUTECLINIC DIAGNOSTIC OF RHODE ISLAND, LLC #212		11			11
ACADIAN DIAGNOSTIC LABORATORIES		8	2	20%	10
HEALTHQUEST LABORATORIES		3	7	70%	10
PINELLAS COUNTY HEALTH DEPARTMENT		2	8	80%	10
BioReference Laboratories, Inc			10	100%	10
LAKE MARY KIDS CENTRA CARE			10	100%	10
MEDICAL LABORATORY DIAGNOSTICS			10	100%	10
MEDONE URGENT CARE AT ST. AUGUSTINE			10	100%	10
BROWARD HEALTH CARE			10	100%	10
NORTH FLORIDA PEDIATRICS-MARIANNA		1	9	90%	10
LAKE BALDWIN CBOC		9	1	10%	10
NEW JERSEY DEPARTMENT OF HEALTH COMMUNICABLE DISEASE SERVICE		3	7	70%	10
CORE LABORATORY		1	9	90%	10
BAYCARE LABORATORIES		1	9	90%	10
NEW YORK STATE ELR - CATHOLIC HEALTH SERVICES REGIONAL LABORATORY		8	2	20%	10
SANFORD MOBILE LAB		8	2	20%	10
MAINSTREET FAMILY CARE		1	9	90%	10
PARKWEST MEDICAL CENTER		9	1	10%	10
ADVENTHEALTH CENTRA CARE ORMOND BEACH			10	100%	10
TAYLORVILLE FAMILY MEDICINE		6	4	40%	10
UNIV OF MIAMI			10	100%	10
KEY PRIMARY CASE			10	100%	10
NEW YORK STATE ELR - JAMAICA HOSPITAL MEDICAL CENTER		10			10
KEYS MEDICAL GROUP			10	100%	10
NEW YORK STATE ELR - LONG ISLAND JEWISH MED CTR		10			10
UMHC/SYLVESTER AT KENDALL		1	9	90%	10
BOZEMAN HEALTH DEACONESS HOSPITAL		7	3	30%	10
NEW YORK STATE ELR - HUDSON VALLEY HOSPITAL CENTER LABORATORY		9	1	10%	10
GCPM MANUAL MICROBIOLOGY		1	8	89%	9
ST ELIZABETH MEDICAL CENTER LABORATORY		8	1	11%	9
NORTH CAROLINA DEPARTMENT OF HEALTH & HUMAN SERVICES			9	100%	9
UNIVERSITY OF MIAMI		1	8	89%	9
NEW YORK STATE ELR - BROOKLYN HOSPITAL CENTER DOWNTOWN CAMPUS		9			9
UNK		7	2	22%	9
PATHOGENIUS LABORATORIES		2	7	78%	9
FLORIDA HOSPITAL LABS			9	100%	9
FLORIDA DEPARTMENT OF HEALTH IN LAKE COUNTY		3	6	67%	9
FLORIDA DEPARTMENT OF HEALTH IN HILLSBOROUGH COUNTY			9	100%	9
ST CATHERINE OF SIENA HOSPITAL		9			9
FLORIDA PEDIATRICS			9	100%	9
PALM BAY URGENT CARE			9	100%	9

Data through Sep 23, 2020 verified as of Sep 24, 2020 at 09:25 AM

Data in this report are provisional and subject to change.

DALE MEDICAL CENTER 4 4 50% 8 DEPARTMENT OF VETERANS AFFAIRS ORLANDO MEDICAL CENTER 8 100% 8 LEE MEMORIAL LAB GULF COAST 2 6 75% 8 MEDEMERGE 7 1 13% 8 GENEUS DIAGNOSTICS 8 100% 8 BIOREFERENCE LABORATORIES, INC. 6 2 25% 8 LAKELAND REGIONAL RESPIRATORY CARE CENTER 8 100% 8 CHEMISYS LABORATORIES 8 100% 8 LEHIGH VALLEY HOSPITAL 3 5 63% 8 LAKE WALES MEDICAL CENTER INC 8 100% 8	Reporting lab	Inconclusive	Negative	Positive	Percent positive	Total
MHIST AN LIAD Subsection MOUNT DONA PERIATRICS 19 100% 9 10	WOLFSON (USE BAPTIST)			9	100%	9
MOUNT DOOR PECNATRICS PRECISION GENETICS NEWYORK-PRESINTERIAW LAWRENCE HOSPITAL LABORATORY GRAND ST PAUL CVS OR SY PHARMACY # 10423 MICHIGAN DEPARTMENT OF HEALTH AND HUMAN SERVICES ST VINCENTS SAST LABORATORY CENTURY HEALTH AND REHABILITATION CENTER BAY CARE OCCUPATIONAL CLINIC CERTIVET SERVIN SOLUTIONS SOLUTIONS SOLUTION SOLUTION SOLUTIONS SOLUTION SOLUT	MASSACHUSETTS GENERAL HOSPITAL		1	8	89%	9
PRECISION GENETICS	MHHS All Lab Subsection		9			9
NEWYORK-PRESENTERIAN/ LAWRENCE HOSPITAL LABORATORY GRAND ST PAUL CVS	MOUNT DORA PEDIATRICS		8	1	11%	9
GRAND ST PAUL CYS CVS PHARMACY # 10423 MICHIGAN DE PRATIENT OF HEALTH AND HUMAN SERVICES ROCKLEDGE 1 8 8 994 99 ROCKLEDGE 1 1 8 8 894 99 ROCKLEDGE 1 1 8 8 894 99 ROCKLEDGE 1 9 1006 99 BAY CARE OCCUPATIONAL CLINIC CREATIVE TESTINS SOLITIONS 3 6 6 676 99 BAY CARE OCCUPATIONAL CLINIC CREATIVE TESTINS SOLITIONS 3 6 6 676 99 BAY PINES VA CENTRA CARE A-POPKA BAY PINES VA COMMUNITY HEALTH CENTER 3 1 1 8 894 99 BAY PINES VA COMMUNITY HEALTH CENTER 3 6 6 676 99 BAY PINES VA COMMUNITY HEALTH CENTER 3 6 6 676 99 BENES VA BAY ENDER DIAGNOSTICS LABBOATORIES 1 8 894 99 GENLASS ANATA ROSA HAMA PHYS MIGHT 3 6 6 676 99 BAY PINES DIAGNOSTICS LAB 6 6 676 99 ENDINGER DIAGNOSTICS LAB 7 1 1 334 88 BAY ONE PINIT MEDICAL CENTER MAUNT REGIONAL CENTER MAUNT REGIONAL CENTER MAUNT REGIONAL CENTER 8 1000 88 BAY HORD FORM STATE ELR - ELUMIUST HOSPITAL CENTER RAND GODEN MEDICAL CENTER LABORATORY 8 8 1000 88 RENTER LELTH MEDICAL PLAZA AT CORAL SPRINGS BAY HORD FORM STATE ELR - ELUMIUST HOSPITAL CENTER RAND GODEN MEDICAL CENTER LABORATORY 8 8 1000 88 RENTER LAB ELLTH HEADICAL PLAZA AT CORAL SPRINGS RAND GODEN MEDICAL CENTER LABORATORY 8 8 1000 88 RENTER LAB ELLTH HEADICAL PLAZA AT CORAL SPRINGS RAND GODEN MEDICAL CENTER LABORATORY 8 1000 88 SECRETIFIED LABORATORY 9 1 1 1 1 1 1 1 1 1 1 1 1 1 1 1 1 1 1	PRECISION GENETICS			9	100%	9
CVS PHARMACY # 10423 8 1 11% 9 MICHIGAN DEPARTMENT OF HEALTH AND HUMAN SERVICES 9 100% 9 ST VINCENT'S EAST LABORATORY 8 1 11% 9 ST VINCENT'S EAST LABORATORY 8 1 11% 9 CENTURY HEALTH AND REHABILITATION CENTER 9 100% 9 ABY CARGE COLUPATIONAL CLINIC 3 6 67% 9 CERTIAC FASTING SOLUTIONS 1 8 89% 9 CENTRA CARE - APOPKA 1 8 89% 9 CENTRA CARE - APOPKA 1 8 89% 9 COMMUNITY HEALTH CENTER 2 7 78% 9 SANTA ROSA HWA PHYS MGMT 9	NEWYORK-PRESBYTERIAN/ LAWRENCE HOSPITAL LABORATORY		9			
MICHIGAN DEPARTMENT OF HEALTH AND HUMAN SERVICES 9 100% 9 10	GRAND ST PAUL CVS		9			9
1	CVS PHARMACY # 10423		8	1	11%	9
ST VINCENT'S EAST LABORATORY CENTURY HEALTH AND REHABILITATION CENTER BY CARED COURDAINONAL CLINIC START HEALTH AND REHABILITATION CENTER CREATIVE TESTING SOLUTIONS	MICHIGAN DEPARTMENT OF HEALTH AND HUMAN SERVICES			9	100%	9
CENTURY HEALTH AND REHABILITATION CENTER 9 100% 9 BAY CARE OCCUPATIONAL CLINIC 9 100% 9 CENTRA CARE - APOPKA 9 100% 9 BAY PIRES VA 1 8 8 89% 9 CENTRA CARE - APOPKA 1 8 8 89% 9 SANTA ROSA HMA PHYS MGMT 9 100% 9 SANTA ROSA HMA PHYS MGMT 9 1 8 8 89% 9 GENUSS 3 6 6 76% 9 GENUSS 3 6 6 76% 9 BAYDING LEAR 3 6 6 76% 9 LONGLEAF DIAGNOSTIC LABORATORIES 3 6 6 76% 9 BAYONET POINT MEDICAL CENTER 2 6 75% 8 BAYONET FOINT MEDICAL CENTER 3 1 13% 8 MARUY PREJORIAL HOSPITAL 5 3 3 83% 8 NEW YORK STATE ELR - ELMHURST HOSPITAL CENTER 7 1 13% 8 BAPTIST HEALTH MEDICAL FLAZA AT CORAL SPRINGS 8 1 1 13% 8 MAIN LABORATORIES 7 1 133% 8 8 ARNOT GOEDN MEDICAL CENTER LABORATORY 8 1 1 13% 8 PRATTILLE BARTIST HOSPITAL 1	ROCKLEDGE		1	8	89%	
BAY CARE OCCUPATIONAL CLINIC 9 100% 9 CREATIVE TESTING SOLUTIONS 3 6 67% 9 CENTRA CARE - APOPKA 1 8 89% 9 BAY PINES VA 1 8 89% 9 COMMUNITY HEALTH CENTER 2 7 78% 9 SANTA ROSA HMA PHYS MGMT 9 1 8 89% 9 SEATE LAB 3 6 67% 9 GENUS3 3 6 67% 9 APPLE DIGNOSTICS LAB 3 6 67% 9 APPLE DIGNOSTIC LABORATORIES 3 10 6 7% 9 APPLE DIGNOSTIC LABORATORIES 3 10 8 8 100% 8 BAYONET FOINT MEDICAL CENTER 7 1 3 10 8 8 10 8 8 BAYEN THEALTH MEDICAL PLAZA AT CORAL SPRINGS 8 10 8 10 8 8 10 8 8	ST VINCENT'S EAST LABORATORY		8	1	11%	9
CREATIVE TESTING SOLUTIONS 3 6 67% 9 CENTRA CARE - APOPKA 9 10% 9 EXPY PINES VA 1 8 89% 9 COMMUNITY HEALTH CENTER 2 7 78% 9 SANTA ROSA HMA PHYS MGMT 9	CENTURY HEALTH AND REHABILITATION CENTER			9	100%	9
CENTRA CARE - APOPKA 9 10% 9 BAY PINES VA 1 8 89% 9 COMMUNITY HEALTH CENTER 2 7 78% 9 SATIA ROSA HMA PIN'S MGMT 9	BAY CARE OCCUPATIONAL CLINIC			9	100%	9
BAY PINES VA 1 8 89% 9 COMMUNITY HEALTH CENTER 2 7 78% 9 SANTA ROSA HMA PHYS MGMT 9 9 9 STATE LAB 1 8 89% 9 GENUS3 3 6 67% 9 APPLE DIAGNOSTICS LAB 3 6 67% 9 LONGLEAP DIAGNOSTIC LABORATORIES 3 6 67% 9 MEYONET POINT MEDICAL CENTER 3 0 6 67% 8 BAYONET POINT MEDICAL CENTER 7 1 13% 8 MEW TORK STATE ELF. ELMHURST HOSPITAL CENTER 7 1 13% 8 MEM LABORATORIES 8 10% 8 ARNOT OGDEN MEDICAL CENTER LABORATORY 8 10% 8 PRATTILLE BAPTIST HOSPITAL 7 1 13% 8 PRATTILLE BAPTIST HOSPITAL 7 8 10% 8 RECUTIVE MEDICAL SERVICES 8 10% 8 SPORTS DRUG ELSTRIA LABORATORY 8 10% 8 SPORTS DRUG ELSTRI	CREATIVE TESTING SOLUTIONS		3	6	67%	9
COMMUNITY HEALTH CENTER 2 7 78% 9 SANTA ROSA HMA PHYS MGMT 9 9 STATE LAB 1 8 89% 9 GENUS3 3 6 67% 9 PPLE DIAGNOSTIC LABORATORIES 3 6 67% 9 LONGLEAF DIAGNOSTIC LABORATORIES 2 6 75% 8 MEYOPILE DIAGNOSTIC LABORATORIES 3 33% 8 MEYORI POINT MEDICAL CENTER 7 1 13% 8 MEYORK STATE ELR - ELMHURST HOSPITAL CENTER 7 1 13% 8 MEM LABORATORIES 8 10% 8 MEM LABORATORIES 8 10% 8 REXECUTIVE MEDICAL CENTER LABORATORY 8 1 1 1 1 3 8 REXECUTIVE MEDICAL SERVICES 1 7 8 10% 8 SPORTS DRUG TESTING LABORATORY 8 10% 8 SPORTS DRUG TESTING LABORATORY 8 10% 8	CENTRA CARE – APOPKA			9	100%	9
SANTA ROSA HMA PHYS MGMT 9 9 STATE LAB 1 8 80% 9 GENUS3 6 67% 9 GENUSA 3 6 67% 9 APPLE DIAGNOSTIC LABORATORIES 2 6 67% 8 BAYONET POINT MEDICAL CENTER 2 6 75 8 MEWY ORK STATE ELR - ELMHURST HOSPITAL CENTER 5 3 38% 8 BAYONET STATE ELR - ELMHURST HOSPITAL CENTER 7 1 13% 8 BAYONET STATE ELR - ELMHURST HOSPITAL CENTER 8 100 8 BAYONET STATE ELR - ELMHURST HOSPITAL CENTER 8 100 8 BAYONET STATE ELR - ELMHURST HOSPITAL CENTER 8 100 8 RANT COGEN MEDICAL CENTER LABORATORY 8 100 8 PRATTYLLE BAYDIST HOSPITAL 1 1 7 8 1 RECUTIVE MEDICAL SERVICES 1 1 7 8 1 8 SEGNE MOLECULAR LABS 1 7 8 100 8 SHOWN THE MEDICAL CENTER CENEK 1 1 <td>BAY PINES VA</td> <td></td> <td>1</td> <td>8</td> <td>89%</td> <td>9</td>	BAY PINES VA		1	8	89%	9
STATE LAB 1 8 89% 9 GENUS3 6 67% 9 APPLE DIAGNOSTICS LAB 3 6 67% 9 LONGLEAF DIAGNOSTIC LABORATORIES 2 6 75% 8 BAYONET POINT MEDICAL CENTER 5 10% 8 Maury Regional Hospital 5 3 38% 8 MEW YORK STATE ELR - ELMHURST HOSPITAL CENTER 7 1 13% 8 BAPTIST HEALTH MEDICAL PLAZA AT CORAL SPRINGS 8	COMMUNITY HEALTH CENTER		2	7	78%	9
GENUS3 6 67% 9 APPLE DIAGNOSTICS LAB 3 6 67% 9 LONGLEAF DIAGNOSTIC LABORATORIES 2 6 75% 8 BAYONET POINT MEDICAL CENTER 2 6 75% 8 Mauny Regional Hospital 5 3 38% 8 MEW YORK STATE ELR - ELMHURST HOSPITAL CENTER 7 1 13% 8 BAPTIST HEALTH MEDICAL PLAZA AT CORAL SPRINGS 8 10% 8 BAIM LABORATORIES 8 10% 8 RIND TO GODEN MEDICAL CENTER LABORATORY 8 1 13 13 8 PRATTHILLE BAPTIST HOSPITAL 7 1 13 8 8 EXECUTIVE MEDICAL SERVICES 8 100% 8 8 X-GENE MULECULAR LABS 1 7 8 100% 8 S-PORTS DRUG TESTING LABORATORY 8 100% 8 S-PORTS DRUG TESTING LABORATORY 8 100% 8 S-PORTS DRUG TESTING LABORATORY 8 100% 8 S-DEATH HOSPITAL AND HEALTH CARE INC. 8	SANTA ROSA HMA PHYS MGMT		9			9
APPLE DIAGNOSTICS LAB LONGLEAF DIAGNOSTIC LABORATORIES BAYONET POINT MEDICAL CENTER Maury Regional Hospital BAYONE STATE ELR - ELMHURST HOSPITAL CENTER BAPTIST HEALTH MEDICAL PLAZA AT CORAL SPRINGS ARMOT OGDEN MEDICAL CENTER BAPTIST HOSPITAL CENTER BAPTIST HEALTH MEDICAL PLAZA AT CORAL SPRINGS ARMOT OGDEN MEDICAL CENTER LABORATORY REXECUTIVE MEDICAL SERVICES ARMOT OGDEN MEDICAL CENTER LABORATORY BAPTIST HOSPITAL BAPTIS HOSPITAL BAPTIST HOSPITAL BAPTIST HOSPITAL BAPTIST HOSPITAL	STATE LAB		1	8	89%	9
LONGLEAF DIAGNOSTIC LABORATORIES 2 6 75% 8 BAYONET POINT MEDICAL CENTER 5 3 38% 8 Mauny Regional Hospital 5 3 38% 8 MEW YORK STATE ELR- ELMHURST HOSPITAL CENTER 7 1 13% 8 BAPTIST HEALTH MEDICAL PLAZA AT CORAL SPRINGS 8 10% 8 AIMI LABORATORIES 8 10% 8 RANOT OGDEN MEDICAL CENTER LABORATORY 8 10% 8 PRATTILLE BAPTIST HOSPITAL 7 1 13% 8 EXECUTIVE MEDICAL SERVICES 1 3 10% 8 EXECUTIVE MEDICAL SERVICES 1 1 3 10% 8 SCHOLEULA LABS 1 7 88 10% 8 ADVENTHEALTH CENTRA CARE - HUNTERS CREEK 1 8 10% 8 SPORTS DRUG TESTING LABORATORY 1 8 10% 8 SLED HOSPITAL AND HEALTH CARE 1 4 10% 8 SLEPATRIMENT O	GENUS3		3	6	67%	9
BAYONET POINT MEDICAL CENTER 8 100% 8 Maury Regional Hospital 5 3 38% 8 NEW YORK STATE ELR - ELMHURST HOSPITAL CENTER 7 1 13% 8 BAPTIST HEALTH MEDICAL PLAZA AT CORAL SPRINGS 8 100% 8 BAIM LABORATORIES 8 100% 8 RINOT OGDEN MEDICAL CENTER LABORATORY 8 100% 8 PRATIFYLILE BAPTIST HOSPITAL 7 1 13% 8 EXECUTIVE MEDICAL SERVICES 8 100% 8 SEQUEN MEDICAL SERVICES 8 100% 8 SEQUENTIFICAL CENTER CARE - HUNTERS CREEK 1 7 88% 8 SPORTS DRUG TESTING LABORATORY 8 100% 8 NATIONS BEST FAMILY HEALTH CARE INC. 8 100% 8 DELE MEDICAL CENTER 4 50% 8 DELE MEDICAL CENTER 4 50% 8 DELE MEMORIAL LAB GULF COAST 2 6 75% 8 MEDEMERGE 7	APPLE DIAGNOSTICS LAB		3	6	67%	9
Maury Regional Hospital 5 3 38% 8 NEW YORK STATE ELR - ELMHURST HOSPITAL CENTER 7 1 13% 8 BAPTIST HEALTH MEDICAL PLAZA AT CORAL SPRINGS 8 100% 8 AIM LABORATORIES 8 100% 8 ARNOT OGDEN MEDICAL CENTER LABORATORY 8 1 13% 8 PRATIVILLE BAPTIST HOSPITAL 7 1 13% 8 EXECUTIVE MEDICAL SERVICES 8 1 7 8% 8 EXECUTIVE MEDICAL SERVICES 1 7 8% 8 SCECUTIVE MEDICAL SERVICES 8 1 7 8% 8 EXECUTIVE MEDICAL SERVICES 1 7 8% 8 ACECUTIVE MEDICAL SERVICES 1 7 8% 8 EXECUTIVE MEDICAL SERVICES 1 7 8% 8 ACECUTIVE MEDICAL SERVICES 1 1 7 8% 8 ACECUTIVE MEDICAL SERVICES 1 1 1 8 100% 8 SPORTS DRUG SERVICE SERVICE 2 1 1 1 </td <td>LONGLEAF DIAGNOSTIC LABORATORIES</td> <td></td> <td>2</td> <td>6</td> <td>75%</td> <td>8</td>	LONGLEAF DIAGNOSTIC LABORATORIES		2	6	75%	8
NEW YORK STATE ELR- ELMHURST HOSPITAL CENTER 7 1 13% 8 BAPTIST HEALTH MEDICAL PLAZA AT CORAL SPRINGS 8 100% 8 AIM LABORATORIES 8 100% 8 ARNOT OGDEN MEDICAL CENTER LABORATORY 8 100% 8 PRATTYLILLE BAPTIST HOSPITAL 7 1 13% 8 EXECUTIVE MEDICAL SERVICES 8 1 7 88% 8 SKEGEN MOLECULAR LABS 1 7 88% 8 ADVENTHEALTH CENTRA CARE - HUNTERS CREEK 1 8 100% 8 SPORTS DRUG TESTING LABORATORY 8 100% 8 NATIONS BEST FAMILY HEALTH CARE 8 100% 8 ST. JOSEPH HOSPITAL AND HEALTH CARE INC. 8 100% 8 DEPARTMENT OF VETERANS AFFAIRS ORLANDO MEDICAL CENTER 2 6 75% 8 LEE MEMORIAL LAB GULF COAST 2 6 75% 8 MEDERATE RENCE LABORATORIES, INC. 6 75% 8 BIORFERENCE LABORATORIES, INC. 6	BAYONET POINT MEDICAL CENTER			8	100%	8
BAPTIST HEALTH MEDICAL PLAZA AT CORAL SPRINGS 8 100% 8 AIM LABORATORIES 8 100% 8 RARNOT OGDEN MEDICAL CENTER LABORATORY 8 8 8 PRATTYLILE BAPTIST HOSPITAL 7 1 13% 8 EXECUTIVE MEDICAL SERVICES 8 - 8 8 X-GENE MOLECULAR LABS 1 7 88% 8 ADVENTHEALTH CENTRA CARE - HUNTERS CREEK 1 7 88 100% 8 SPORTS DRUG TESTING LABORATORY 8 100% 8 NATIONS BEST FAMILY HEALTH CARE 1 4 100% 8 SLIZOSEPH HOSPITAL AND HEALTH CARE INC. 8 100% 8 DEPARTMENT OF VETERANS AFFAIRS ORLANDO MEDICAL CENTER 4 4 50% 8 BEDEMERGE 7 1 13% 8 GENEUS DIAGNOSTICS 6 7 1 13% 8 BIOREFERINCE LABORATORIES, INC. 6 2 25% 8 BLAKELAND REGIONAL RESPIRATORY CARE CENTER 8 100% 8 BLAKELAND REGIONAL RESPIRATORY CARE CE	Maury Regional Hospital		5	3	38%	8
AIM LABORATORIES ARNOT OGDEN MEDICAL CENTER LABORATORY ARNOT OGDEN MEDICAL CENTER LABORATORY B PRATTVILLE BAPTIST HOSPITAL T 1 13% EXECUTIVE MEDICAL SERVICES R XGENE MOLECULAR LABS ADVENTHEALTH CENTRA CARE - HUNTERS CREEK SPORTS DRUG TESTING LABORATORY B 100%	NEW YORK STATE ELR - ELMHURST HOSPITAL CENTER		7	1	13%	8
ARNOT OGDEN MEDICAL CENTER LABORATORY 8 9 8	BAPTIST HEALTH MEDICAL PLAZA AT CORAL SPRINGS		8			8
PRATTVILLE BAPTIST HOSPITAL 7 1 13% 8 EXECUTIVE MEDICAL SERVICES 8	AIM LABORATORIES			8	100%	8
EXECUTIVE MEDICAL SERVICES 8 1 7 88% 8 X-GENE MOLECULAR LABS 1 7 88% 8 ADVENTHEALTH CENTRA CARE - HUNTERS CREEK 8 100% 8 SPORTS DRUG TESTING LABORATORY 8 100% 8 NATIONS BEST FAMILY HEALTH CARE 8 100% 8 ST. JOSEPH HOSPITAL AND HEALTH CARE INC. 8 100% 8 DALE MEDICAL CENTER 4 4 50% 8 DEPARTMENT OF VETERANS AFFAIRS ORLANDO MEDICAL CENTER 8 100% 8 LEE MEMORIAL LAB GULF COAST 2 6 75% 8 MEDEMERGE 7 1 13% 8 GENEUS DIAGNOSTICS 8 100% 8 BIOREFERENCE LABORATORIES, INC. 6 2 25% 8 LAKELAND REGIONAL RESPIRATORY CARE CENTER 8 100% 8 CHEMISYS LABORATORIES 8 100% 8 LAKE WALLES MEDICAL CENTER INC 8 100% 8 LAKE WALLES MEDICAL CENTER INC 8 100% 8	ARNOT OGDEN MEDICAL CENTER LABORATORY		8			8
X-GENE MOLECULAR LABS 1 7 88% 8 ADVENTHEALTH CENTRA CARE - HUNTERS CREEK 8 100% 8 SPORTS DRUG TESTING LABORATORY 8 100% 8 NATIONS BEST FAMILY HEALTH CARE 8 100% 8 ST. JOSEPH HOSPITAL AND HEALTH CARE INC. 8 100% 8 DALE MEDICAL CENTER 4 4 50% 8 DEPARTMENT OF VETERANS AFFAIRS ORLANDO MEDICAL CENTER 8 100% 8 LEE MEMORIAL LAB GULF COAST 2 6 75% 8 MEDEMERGE 7 1 13% 8 GENEUS DIAGNOSTICS 8 100% 8 BIOREFERENCE LABORATORIES, INC. 6 2 25% 8 LAKELAND REGIONAL RESPIRATORY CARE CENTER 8 100% 8 CHEMISYS LABORATORIES 8 100% 8 LEHIGH VALLEY HOSPITAL 3 5 63% 8 LAKE WALES MEDICAL CENTER INC 8 100% 8	PRATTVILLE BAPTIST HOSPITAL		7	1	13%	8
ADVENTHEALTH CENTRA CARE - HUNTERS CREEK SPORTS DRUG TESTING LABORATORY NATIONS BEST FAMILY HEALTH CARE NATIONS BEST FAMILY HEALTH CARE ST. JOSEPH HOSPITAL AND HEALTH CARE INC. BLEE MEDICAL CENTER DEPARTMENT OF VETERANS AFFAIRS ORLANDO MEDICAL CENTER LEE MEMORIAL LAB GULF COAST GENEUS DIAGNOSTICS BIOREFERENCE LABORATORIES, INC. LAKELAND REGIONAL RESPIRATORY CARE CENTER CHEMISYS LABORATORIES LEHIGH VALLEY HOSPITAL S 100% 8 100%	EXECUTIVE MEDICAL SERVICES		8			8
SPORTS DRUG TESTING LABORATORY 8 100% 8 NATIONS BEST FAMILY HEALTH CARE 8 100% 8 ST. JOSEPH HOSPITAL AND HEALTH CARE INC. 8 100% 8 DALE MEDICAL CENTER 4 4 50% 8 DEPARTMENT OF VETERANS AFFAIRS ORLANDO MEDICAL CENTER 8 100% 8 LEE MEMORIAL LAB GULF COAST 2 6 75% 8 MEDEMERGE 7 1 13% 8 GENEUS DIAGNOSTICS 8 100% 8 BIOREFERENCE LABORATORIES, INC. 6 2 25% 8 LAKELAND REGIONAL RESPIRATORY CARE CENTER 8 100% 8 CHEMISYS LABORATORIES 8 100% 8 LEHIGH VALLEY HOSPITAL 3 5 63% 8 LAKE WALES MEDICAL CENTER INC 8 100% 8	X-GENE MOLECULAR LABS		1	7	88%	8
NATIONS BEST FAMILY HEALTH CARE 8 100% 8 ST. JOSEPH HOSPITAL AND HEALTH CARE INC. 8 100% 8 DALE MEDICAL CENTER 4 4 50% 8 DEPARTMENT OF VETERANS AFFAIRS ORLANDO MEDICAL CENTER 8 100% 8 LEE MEMORIAL LAB GULF COAST 2 6 75% 8 MEDEMERGE 7 1 13% 8 GENEUS DIAGNOSTICS 8 100% 8 BIOREFERENCE LABORATORIES, INC. 6 2 25% 8 LAKELAND REGIONAL RESPIRATORY CARE CENTER 8 100% 8 CHEMISYS LABORATORIES 8 100% 8 LEHIGH VALLEY HOSPITAL 3 5 63% 8 LAKE WALES MEDICAL CENTER INC 8 100% 8	ADVENTHEALTH CENTRA CARE - HUNTERS CREEK			8	100%	8
ST. JOSEPH HOSPITAL AND HEALTH CARE INC. 8 100% 8 DALE MEDICAL CENTER 4 4 50% 8 DEPARTMENT OF VETERANS AFFAIRS ORLANDO MEDICAL CENTER 8 100% 8 LEE MEMORIAL LAB GULF COAST 2 6 75% 8 MEDEMERGE 7 1 13% 8 GENEUS DIAGNOSTICS 8 100% 8 BIOREFERENCE LABORATORIES, INC. 6 2 25% 8 LAKELAND REGIONAL RESPIRATORY CARE CENTER 8 100% 8 CHEMISYS LABORATORIES 8 100% 8 LEHIGH VALLEY HOSPITAL 3 5 63% 8 LAKE WALES MEDICAL CENTER INC 8 100% 8	SPORTS DRUG TESTING LABORATORY			8	100%	8
DALE MEDICAL CENTER 4 4 50% 8 DEPARTMENT OF VETERANS AFFAIRS ORLANDO MEDICAL CENTER 8 100% 8 LEE MEMORIAL LAB GULF COAST 2 6 75% 8 MEDEMERGE 7 1 13% 8 GENEUS DIAGNOSTICS 8 100% 8 BIOREFERENCE LABORATORIES, INC. 6 2 25% 8 LAKELAND REGIONAL RESPIRATORY CARE CENTER 8 100% 8 CHEMISYS LABORATORIES 8 100% 8 LEHIGH VALLEY HOSPITAL 3 5 63% 8 LAKE WALES MEDICAL CENTER INC 8 100% 8	NATIONS BEST FAMILY HEALTH CARE			8	100%	8
DEPARTMENT OF VETERANS AFFAIRS ORLANDO MEDICAL CENTER 8 100% 8 LEE MEMORIAL LAB GULF COAST 2 6 75% 8 MEDEMERGE 7 1 13% 8 GENEUS DIAGNOSTICS 8 100% 8 BIOREFERENCE LABORATORIES, INC. 6 2 25% 8 LAKELAND REGIONAL RESPIRATORY CARE CENTER 8 100% 8 CHEMISYS LABORATORIES 8 100% 8 LEHIGH VALLEY HOSPITAL 3 5 63% 8 LAKE WALES MEDICAL CENTER INC 8 100% 8	ST. JOSEPH HOSPITAL AND HEALTH CARE INC.			8	100%	8
LEE MEMORIAL LAB GULF COAST 2 6 75% 8 MEDEMERGE 7 1 13% 8 GENEUS DIAGNOSTICS 8 100% 8 BIOREFERENCE LABORATORIES, INC. 6 2 25% 8 LAKELAND REGIONAL RESPIRATORY CARE CENTER 8 100% 8 CHEMISYS LABORATORIES 8 100% 8 LEHIGH VALLEY HOSPITAL 3 5 63% 8 LAKE WALES MEDICAL CENTER INC 8 100% 8	DALE MEDICAL CENTER		4	4	50%	8
MEDEMERGE 7 1 13% 8 GENEUS DIAGNOSTICS 8 100% 8 BIOREFERENCE LABORATORIES, INC. 6 2 25% 8 LAKELAND REGIONAL RESPIRATORY CARE CENTER 8 100% 8 CHEMISYS LABORATORIES 8 100% 8 LEHIGH VALLEY HOSPITAL 3 5 63% 8 LAKE WALES MEDICAL CENTER INC 8 100% 8	DEPARTMENT OF VETERANS AFFAIRS ORLANDO MEDICAL CENTER			8	100%	8
GENEUS DIAGNOSTICS 8 100% 8 BIOREFERENCE LABORATORIES, INC. 6 2 25% 8 LAKELAND REGIONAL RESPIRATORY CARE CENTER 8 100% 8 CHEMISYS LABORATORIES 8 100% 8 LEHIGH VALLEY HOSPITAL 3 5 63% 8 LAKE WALES MEDICAL CENTER INC 8 100% 8	LEE MEMORIAL LAB GULF COAST	2		6	75%	8
BIOREFERENCE LABORATORIES, INC. 6 2 25% 8 LAKELAND REGIONAL RESPIRATORY CARE CENTER 8 100% 8 CHEMISYS LABORATORIES 8 100% 8 LEHIGH VALLEY HOSPITAL 3 5 63% 8 LAKE WALES MEDICAL CENTER INC 8 100% 8	MEDEMERGE		7	1	13%	8
LAKELAND REGIONAL RESPIRATORY CARE CENTER8100%8CHEMISYS LABORATORIES8100%8LEHIGH VALLEY HOSPITAL3563%8LAKE WALES MEDICAL CENTER INC8100%8	GENEUS DIAGNOSTICS			8	100%	8
CHEMISYS LABORATORIES 8 100% 8 LEHIGH VALLEY HOSPITAL 3 5 63% 8 LAKE WALES MEDICAL CENTER INC 8 100% 8	BIOREFERENCE LABORATORIES, INC.		6	2	25%	8
LEHIGH VALLEY HOSPITAL 3 5 63% 8 LAKE WALES MEDICAL CENTER INC 8 100% 8	LAKELAND REGIONAL RESPIRATORY CARE CENTER			8	100%	8
LAKE WALES MEDICAL CENTER INC 8 100% 8	CHEMISYS LABORATORIES			8	100%	8
	LEHIGH VALLEY HOSPITAL		3	5	63%	8
THE COMMONWEALTH OF MASSACHUSETTS 8 100% 8	LAKE WALES MEDICAL CENTER INC			8	100%	8
	THE COMMONWEALTH OF MASSACHUSETTS			8	100%	8

Data through Sep 23, 2020 verified as of Sep 24, 2020 at 09:25 AM

Data in this report are provisional and subject to change.

Reporting lab	Inconclusive	Negative	Positive	Percent positive	Total
DELAWARE CVS PHARMACY, LLC		8			8
UNIVERSITY HOSPITAL - STONY BROOK EASTERN		8			8
NEW YORK STATE ELR - JAMES J PETERS VA MEDICAL CENTER		6	2	25%	8
DOCTOR'S IN HOUSE LAB			8	100%	8
SYLVESTER AT PLANTATION LABORATORY		7	1	13%	8
ST JOSEPH HOSPITAL		7	1	13%	8
FLORIDA HOSPITAL		2	6	75%	8
ADVENTHEALTH CENTRA CARE ORANGE CITY			7	100%	7
ORLANDO HEALTH EMERGENCY DEPARTMENT AND MEDICAL		7			7
NO NAME		5	2	29%	7
NORTH BAY HOSPITAL			7	100%	7
UF HEALTH NORTH JACKSONVILLE			7	100%	7
TOTAL ACCESS URGENT CARE			7	100%	7
BAYCARE MEDICAL GROUP INC			7	100%	7
ORMOND BEACH CENTRA CARE			7	100%	7
ONE MILO		7			7
UNIPATH			7	100%	7
QUE		4	3	43%	7
TRUE HEALTH DIAGNOSTICS		1	6	86%	7
CLEVELAND CLINIC			7	100%	7
LIFE CARE CITRUS COUNTY			7	100%	7
ASCENSION ST. VINCENT'S SOUTHSIDE			7	100%	7
RICHMOND UNIVERSITY MEDICAL CENTER		6	1	14%	7
CENTRA CARE – LAKE NONA		1	6	86%	7
USF			7	100%	7
LABCORP - NAPLES		1	6	86%	7
GULF COAST MEDICAL GROUP		2	5	71%	7
LEE COUNTY HEALTH DEPARTMENT		4	3	43%	7
LAKELAND REGIONAL HEALTH			7	100%	7
SAMARITAN MEDICAL CENTER		7			7
FLORIDA CLINICAL LAB			7	100%	7
HEALTHMARK REGIONAL HOSPITAL LAB		3	4	57%	7
LAB CORP OF AMERICA		2	5	71%	7
LAB CORPORATION OF AMERICA			7	100%	7
ABBOTT			7	100%	7
WALGREENS #03413		5	2	29%	7
ARCHBOLD MEMORIAL HOSPITAL/LAB		3	4	57%	7
FLORIDA HOSPITAL KISSIMMEE		4	3	43%	7
LABCORP - BRANDON		3	4	57%	7
INTERMOUNTAIN CENTRAL LAB		1	6	86%	7
MACDILL AIR FORCE BASE		5	2	29%	7
UNIVERSITY HOSPITAL		4	2	33%	6
GENE STREET LABORATORIES, LLC		6			6
NORTH OKALOOSA PHYSICIAN GROUP		6			6
BAYFRONT HEALTH PUNTA GORDA			6	100%	6
ACH			6	100%	6

Data through Sep 23, 2020 verified as of Sep 24, 2020 at 09:25 AM

Data in this report are provisional and subject to change.

Reporting lab	Inconclusive	Negative	Positive	Percent positive	Total
LAWTON CHILES HEALTH CENTER		1	5	83%	6
METRO KNOXVILLE HMA		5	1	17%	6
SHELBY BAPTIST MEDICAL CENTER		2	4	67%	6
BOCA RATON REGIONAL HOSPITAL LAB			6	100%	6
HEALTH CARE LABORATORY SERVICES			6	100%	6
MICHIGAN DEPARTMENT OF COMMUNITY HEALTH		1	5	83%	6
LABCORP NEW PORT RICHEY			6	100%	6
DOH JACKSONVILLE CENTRAL LABORATORY		3	3	50%	6
DIACARTA INC.		6			6
NICHOLS INSTITUTE QUEST DIAGNOSTICS	1	2	3	50%	6
LABCORP DIAGNOSTICS-MIAMI		2	4	67%	6
LAB UNKNOW		6			6
ROCKLEDGE FAMILY HEALTH			6	100%	6
FLORIDA WOMAN CARE LABORATORY			6	100%	6
WATAUGA MEDICAL CENTER		4	2	33%	6
COVANCE CENTRAL LABORATORY			6	100%	6
BROOKWOOD BAPTIST MEDICAL CENTER		6			6
ARCPOINT LABS OF SARASOTA			6	100%	6
EXPRESS CARE OF BELLEVIEW		6			6
HOLY NAME MEDICAL CENTER		6			6
TAMIAMI LAB MILLENIUM			6	100%	6
WALGREENS #007354		5	1	17%	6
VIRTUA VOORHEES HOSPITAL		4	2	33%	6
BEAUMONT LABORATORY			6	100%	6
PALMETTO HEALTH ALLIANCE		3	3	50%	6
INDIAN RIVER CHD VERO BEACH		5	1	17%	6
BAYCARE ALLIANT HOSPITAL			6	100%	6
CAPITAL HEALTH PLAN LABORATORIES			6	100%	6
DCH REGIONAL MEDICAL CENTER LABORATORY		6			6
Cleveland Clinic Laboratories		2	4	67%	6
SAINT PETER'S UNIVERSITY HOSPITAL		6			6
NEW YORK STATE ELR - LONG ISLAND JEWISH VALLEY STREAM		6			6
ADVENTHEALTH CENTRA CARE - SAND LAKE			6	100%	6
CAREWELL 301 - WARWICK			6	100%	6
APPALACHIAN REGIONAL HEALTHCARE SYSTEM		5			5
VRL EUROFINS		3	2	40%	5
SUNCOAST URGENT CARE			5	100%	5
DOCTORS CLINICAL LABORATORY, INC		4	1	20%	5
WASHINGTON REHABILITATION AND NURSING CENTER		5			5
MANATEE PEDIATRICS			5	100%	5
DMH STEINHATCHEE FAMILY MEDICINE		3	2	40%	5
DOCTOR'S IN-HOUSE LAB/COMMUNITY HEALTH CENTERS OF PINELLAS - PINELLAS P			5	100%	5
BAY CARE			5	100%	5
CVS			5	100%	5
MONTEFIORE ST LUKE'S CORNWALL HOSPITAL		4	1	20%	5
BROWARD COUNTY HEALTH DEPT.			5	100%	5

Data through Sep 23, 2020 verified as of Sep 24, 2020 at 09:25 AM

Data in this report are provisional and subject to change.

Reporting lab	Inconclusive	Negative	Positive	Percent positive	Total
PRIMARY CARE OF THE TREASURE COAST		1	4	80%	5
JFK MEDICAL CENTER NORTH LAB			5	100%	5
WALGREENS #04834		5			5
MINUTECLINIC DIAGNOSTIC OF TEXAS, LLC		5			5
HEALTHLINK DIAGNOSTIC LABORATORIES INC		1	4	80%	5
MINUTECLINIC DIAGNOSTIC OF TEXAS, LLC #2580		5			5
MINUTECLINIC DIAGNOSTIC OF ILLINOIS		5			5
WADSWORTH CENTER - DAVID AXELROD INSTITUTE		5			5
CVS/PHARMACY #10373		5			5
WALGREENS NO 09204		5			5
ST VINCENT'S CHILTON		4	1	20%	5
TMH PHYSICIAN PARTNERS - MONTICELLO		5			5
NEW YORK STATE ELR - SAMARITAN HOSPITAL LABORATORY		5			5
NEW YORK STATE ELR - BELLEVUE HOSPITAL CENTER DEPARTMENT		5			5
WALGREENS #6637		5			5
BIOTECH			5	100%	5
URGENT CARE TCMA			5	100%	5
VA COMMUNITY CLINIC			5	100%	5
WEST PACIFIC MEDICAL LABORATORY			5	100%	5
LUXOR SCIENTIFIC LLC			5	100%	5
DORAL URGENT CARE			5	100%	5
MEDRITE		1	4	80%	5
UNKNOWN LAB			5	100%	5
NORTHWESTERN MEMORIAL HOSPITAL			5	100%	5
OMNICARE PHARMACY OFTEXAS 1, LP DBA OMNICARE		5			5
AEL KNOXVILLE			5	100%	5
LINCOLN MEDICAL AND MENTAL HEALTH CENTER		5			5
FINLAY C. LABORATORY		3	2	40%	5
COCOA BEACH/ADVENT CENTRA		5			5
ONEIDA HEALTHCARE CENTER		5			5
STATEN ISLAND UNIVERSITY HOSPITAL		5			5
COMMUNITY HEALTH OF SOUTH FLORIDA			5	100%	5
CHILDREN'S HOSPITAL OF PHILADELPHIA		5			5
COLORADO DEPARTMENT OF PUBLIC HEALTH AND ENVIRONMENT			5	100%	5
EMERGENCY MEDICAL CENTER			5	100%	5
BARRY UNIVERSITY STUDENT HEALTH SERVICES		4	1	20%	5
THOMAS JEFFERSON UNIVERSITY HOSPITAL		4	1	20%	5
NORTHSHORE UNIVERSITY HEALTHSYSTEM EVANSTON HOSPITAL LAB			5	100%	5
FRANCES WARDE MEDICAL LABORATORY		2	3	60%	5
MAINSTREET FAMILY SELECT		1	4	80%	5
XRL SXF REF LAB		5			5
ROBERT WOOD JOHNSON HOSPITAL		4	1	20%	5
UPMC HEALTH SYSTEM		4	1	20%	5
GADSDEN REGIONAL MEDICAL CENTER		5			5
THE VILLAGES CLINICAL LAB		4	1	20%	5
BLOUNT MEMORIAL HOSPITAL		5			5

Data through Sep 23, 2020 verified as of Sep 24, 2020 at 09:25 AM

Data in this report are provisional and subject to change.

Reporting lab	Inconclusive	Negative	Positive	Percent positive	Total
ST ANTHONY NORTH			5	100%	5
PHELPS HOSPITAL LABORATORY		5			5
RIVERSIDE MEDICAL GROUP		4	1	20%	5
SONIC REFERENCE LABORATORY			4	100%	4
NAPHCARE, INC.			4	100%	4
CAPE COD HOSPITAL			4	100%	4
CVS PHARMACY, INC DBA CVS/PHARMACY #10581		4			4
WOODHULL MEDICAL AND MENTAL HEALTH CTR		4			4
DAVITA LABORATORY		4			4
NEW YORK STATE ELR - ELLIS HOSPITAL LABORATORY		4			4
NEW YORK STATE ELR - COLUMBIA MEMORIAL HOSPITAL LABORATORY		4			4
INTERMARKET FACILITY			4	100%	4
CAPE REGIONAL MEDICAL CENTER		4			4
PARROTT MEDICAL CLINIC			4	100%	4
NEW HAMPSHIRE DEPARTMENT OF HEALTH AND HUMAN SERVICES		3	1	25%	4
CVS MINUTE CLINIC			4	100%	4
TANNER MEDICAL CENTER EAST AL		4			4
EXPRESS TESTING-ONE			4	100%	4
ILLINOIS DEPT OF PUBLIC HEALTH LAB - SPRINGFIELD			4	100%	4
EISENHOWER ARMY MEDICAL CENTER			4	100%	4
CAREWELL 202			4	100%	4
ST CHARLES HOSPITAL LABORATORY		4			4
AARK LABORATORY		4			4
TREASURE COAST URGENT CARE			4	100%	4
FAMILY HEALTH CENTERS OF SWF LABS		1	3	75%	4
BETH ISRAEL DEACONESS MEDICAL CENTER			4	100%	4
WALGREENS #17132		4			4
NEW YORK STATE ELR - VA NEW YORK HARBOR HEALTHCARE SYSTEM		4			4
Northwell Lab			4	100%	4
DTR LABS		3	1	25%	4
NEW YORK STATE ELR - ORANGE REGIONAL MEDICAL CENTER LABORATORY		4			4
WALGREENS #11293		4			4
NOVANT HEALTH GOHEALTH URGENT CARE-HARRISBURG			4	100%	4
BAYCARE OUTREACH LABORATORY HOSPITAL			4	100%	4
PHYSICIANS REGIONAL WALK-IN		3	1	25%	4
BOCA BIOLISTIC REFERENCE LAB			4	100%	4
SONORA QUEST LABORATORIES			4	100%	4
GENUS DIAGNOSTICS			4	100%	4
NORTHERN DUTCHESS HOSPITAL LABORATORY		4			4
FORT SANDERS REGIONAL LABORATORY		4			4
DOCTORS URGENT CARE			4	100%	4
NOVANT HEALTH INPATIENT CARE			4	100%	4
ABBOTT NORTHWESTERN HOSPITAL LAB		1	3	75%	4
NEW YORK STATE ELR - MONTEFIORE MEDICAL CENTER LABORATORIES NORTH		4			4
WALGREENS #06861		4			4
WALGREENS #05398		3	1	25%	4
					-

Data through Sep 23, 2020 verified as of Sep 24, 2020 at 09:25 AM

Data in this report are provisional and subject to change.

Reporting lab	Inconclusive	Negative	Positive	Percent positive	Total
SOUTHWESTERN REGIONAL MEDICAL CENTER - TULSA		4			4
FISHERMEN'S HOSPITAL			4	100%	4
ED FRASER MEMORIAL HOSPITAL			4	100%	4
NEW YORK STATE ELR - NEW YORK METHODIST HOSPITAL		4			4
WALGREENS #09353		4			4
FLORIDA HOSPITAL ALTAMONTE		2	2	50%	4
PENN MEDICINE PRINCETON MEDICAL CENTER		4			4
PEDIATRIC HEALTH CARE ALLIANCE			4	100%	4
NEW YORK STATE ELR - NEW YORK PRESBYTERIAN-LOWER MANHATTAN		4			4
TA LABCORP TAMPA			4	100%	4
OKLAHOMA STATE UNIVERSITY DIAGNOSTIC LAB			4	100%	4
SARNO EXTENDED HOURS			4	100%	4
UNIVERSITY OF CHICAGO MEDICAL CENTER LAB			4	100%	4
CONEY ISLAND HOSPITAL		4			4
LABCORP RARITAN		4			4
MEDIPATH			4	100%	4
MINUTECLINIC DIAGNOSTIC OF RHODE ISLAND, LLC #590		4			4
LAKE NONA MEDICAL SERVICES		2	2	50%	4
MEDLOGIC, LLC		1	3	75%	4
VA GULF COAST VETERANS HEALTH CARE SYSTEM			4	100%	4
MOLECULAR PATHOLOGY LABORATORY			4	100%	4
COLLIER COUNTY HEALTH DEPT.		2	2	50%	4
ASCENSION ST VINCENT'S SOUTHSIDE			4	100%	4
STATEN ISLAND UNIVERSITY HOSPITAL SEGUINE AVE		4			4
QUEST DIAGNOSTIC			4	100%	4
QUEST DIAGNOSTIC INC TECHINICAL			4	100%	4
MISSOURI DEPARTMENT OF HEALTH AND SENIOR SERVICES			4	100%	4
LABCORP-CRYSTAL RIVER		1	3	75%	4
COOPER HOSPITAL/UNIVERSITY MEDICAL		4			4
LABCORP - ORLANDO		1	3	75%	4
METHODIST MEDICAL CENTER		3	1	25%	4
MI2297090CV HOLLAND-23D2189684		4			4
PROMEDICA LABORATORIES		4			4
METROPOLITAN HOSPITAL CENTER		4			4
RIVERVIEW REGIONAL MEDICAL CENTER		4			4
CONNECTDX			4	100%	4
CELAL GUROL ERBAY, MD			4	100%	4
MEDONE URGENT CARE CENTER		2	2	50%	4
COVENIENT CARE MEDICAL CLINIC			4	100%	4
AURORA DIAGNOSTICS			4	100%	4
STUART REHABILITATION AND HEALTHCARE			4	100%	4
UNAVAILABLE/UNKNOWN/NO INFORMATION FOUND			4	100%	4
LIFE CARE CENTER OF JACKSONVILLE			4	100%	4
LIFE CARE CENTER OF HILLIARD			4	100%	4
UAB		3	1	25%	4
MAINSTREET FAMILY URGENT CARE			4	100%	4

Data through Sep 23, 2020 verified as of Sep 24, 2020 at 09:25 AM

Data in this report are provisional and subject to change.

Reporting lab	Inconclusive	Negative	Positive	Percent positive	Total
IRL MARKET LAB			4	100%	4
QUEST DIAGNOSTICS- MELBOURNE			4	100%	4
UCLA HEALTHCARE CLINICAL LABS			4	100%	4
IU HEALTH PATHOLOGY			4	100%	4
INTERNAL MEDICINE SPECIALISTS			4	100%	4
BAPTIST MEDICAL CENTER EAST		2	2	50%	4
PRECISION LABS LLC		1	3	75%	4
NORTHERN LIGHT LABORATORY		1	2	67%	3
BARONESS ERLANGER HOSPITAL		3			3
CONSOLIDATED LABORATORY SERVICES			3	100%	3
VA OUTPATIENT			3	100%	3
MARSHALL MEDICAL CENTER SOUTH LAB		2	1	33%	3
CENTRAL FLORIDA HEALTH CARE INC			3	100%	3
NORTHERN WESTCHESTER HOSPITAL LABORATORY		3			3
PALMS WEST HOSPITAL			3	100%	3
MARY IMOGENE BASSETT HOSPITAL COOPERSTOWN		3			3
TELEVISIT MALABAR PEDIATRICS			3	100%	3
LAHEY CLINIC MEDICAL CENTER			3	100%	3
DOH-TAMPA BRANCH LABORATORY (MLK BLVD)			3	100%	3
QUEST DIAGNOSITCS INCORPORATED			3	100%	3
QUATRACOR PLLC		3			3
PARAMOUNT URGENT CARE - WINDERMERE			3	100%	3
WEDGEWOOD HEALTHCARE CENTER			3	100%	3
YOUR FAMILY WALK-IN CLINIC			3	100%	3
NORTH BROWARD HOSPITAL DISTRICT HEALTHCARE FOR THE HOMELESS			3	100%	3
CORE BIO LABS		1	2	67%	3
TIMBER RIDGE LABORATORY			3	100%	3
BAY CARE LAB SERVICES/ST. ANTHONY'S HOSPITAL			3	100%	3
CORAL GABLES HOSPITAL			3	100%	3
PUBLIC HEALTH LAB		3			3
NORTH NAPLES HOSPITAL RESPIRATORY THERAPY DEPARTMENT			3	100%	3
ETHOS LABORATORIES		3			3
MADISON HEALTH AND REHAB			3	100%	3
NORTH FLORIDA PEDIATRICS JASPER			3	100%	3
SSM HEALTH ST LOUIS MICROBIOLOGY LABORATORY		1	2	67%	3
GENEVA GENERAL HOSPITAL LABORATORY		3			3
ADVENT HEALTH LAKE WALES MEDICAL GROUP		2	1	33%	3
SOUTHEASTERN REGIONAL MEDICAL CENTER			3	100%	3
PATIENTS FIRST LAKE ELLA MEDICAL CENTER		3			3
CHILDREN'S MEDICAL CENTER			3	100%	3
ALABAMA DEPARTMENT OF PUBLIC HEALTH		1	2	67%	3
SOUTHEASTERN LABORATORY			3	100%	3
MAYO		1	2	67%	3
OHIO STATE UNIVERSITY MEDICAL CENTER			3	100%	3
BIO-TECH CLINICAL LABORATORIES			3	100%	3
ADVENTHEALTH CENTRA CARE - KID'S CARE			3	100%	3

Data through Sep 23, 2020 verified as of Sep 24, 2020 at 09:25 AM

Data in this report are provisional and subject to change.

Reporting lab	Inconclusive	Negative	Positive	Percent positive	Total
FELICIDAD MEDICAL CENTER			3	100%	3
EGL GENETICS DIAGNOSTICS			3	100%	3
FLORIDA CLINICAL LABORATORY - BIOREFERENCE LABORATORIES		2	1	33%	3
TEXAS DEPARTMENT OF STATE HEALTH SERVICES		1	2	67%	3
WILLIAM A HINTON STATE LABORATORY INSTITUTE		1	2	67%	3
PATIENT FIRST - ALLENTOWN			3	100%	3
THE CLINIC OF PEDIATRICS & GI MEDICINE, INC			3	100%	3
BIOTECH CLINICAL LABORATORIES, INC.			3	100%	3
MARYLAND STATE DEPT OF HEALTH	2		1	33%	3
WEST			3	100%	3
FAMILY AND INTERNAL MEDICINE AT AVALON PARK		3			3
THE UNIVERSITY OF VERMONT MEDICAL CENTER		3			3
ADVENT HEALTH CENTRE CARE			3	100%	3
WESLEY CHAPEL INTERNAL MEDICINE AND PEDIATRICS			3	100%	3
ADVENTHEALTH CARROLLWOOD			3	100%	3
EMERALD COAST PEDIATRICS			3	100%	3
PALM BEACH COUNTY HEALTH DEPARTMENT LABORATORY			3	100%	3
PENNSYLVANIA DEPARTMENT OF HEALTH BUREAU OF LABORATORIES			3	100%	3
ALACHUA			3	100%	3
BEEBE MEDICAL CENTER LABORATORY		3			3
QUEST ELR		2	1	33%	3
ACCESS HEALTH CARE		2	1	33%	3
AMERICAN FAMILY CARE- ORANGE BEACH			3	100%	3
MONTEFIORE NYACK HOSPITAL AFFILIATED LABORATORY		3			3
MINUTECLINIC DIAGNOSTIC OF TEXAS		3			3
SHARP MEMORIAL HOSPITAL MICROBIOLOGY DEPT			3	100%	3
WALGREENS #06428		3			3
CALHOUN LIBERTY HOSPITAL			3	100%	3
MONTANA DEPARTMENT OF PUBLIC HEALTH & HUMAN SERVICES			3	100%	3
MONTANA PUBLIC HEALTH LAB			3	100%	3
HELIX DIAGNOSTICS			3	100%	3
HEALTHY MINORS, LLC.		3			3
MINUTECLINIC DIAGNOSTIC OF KANSAS, PA #8543		3			3
HEALTH FIRST IBM-UX			3	100%	3
UNC HOSPITAL/MCLENDON CLINICAL LABORATORIES			3	100%	3
ALACHUA COUNTY HEALTH DEPARTMENT			3	100%	3
KEY WEST HEALTH AND REHAB			3	100%	3
KETTERING HEALTH			3	100%	3
CPL LABS			3	100%	3
KEY WEST URGENT CARE, INC		3			3
JOHNS HOPKINS MEDICAL LABORATORIES		1	2	67%	3
ILLINOIS DEPARTMENT OF PUBLIC HEALTH			3	100%	3
SANFORD SOUTH UNIVERSITY		3			3
SENTARA NORFOLK GENERAL HOSPITAL CENTRAL LAB			3	100%	3
VIRACOR		2	1	33%	3
VILLAGES REGIONAL HOSPITAL FREESTANDING			3	100%	3

Data through Sep 23, 2020 verified as of Sep 24, 2020 at 09:25 AM

Data in this report are provisional and subject to change.

Reporting lab	Inconclusive	Negative	Positive	Percent positive	Total
JACKSON SOUTH COMMUNITY HOSPITAL LAB			3	100%	3
ADVANCED LAB			3	100%	3
DACH MAIN LAB			3	100%	3
WAKEMED		1	2	67%	3
MONROE COUNTY HOSPITAL		2	1	33%	3
PONCE THERAPY CARE CENTER			3	100%	3
MINUTECLINIC, LLC #08366		2	1	33%	3
JOE DIMAGGIO CHILDREN'S HOSPITAL		1	2	67%	3
DEACONESS HOSPITAL			3	100%	3
NEW YORK STATE ELR - GLENS FALLS HOSPITAL DEPARTMENT OF PATHOLOGY		3			3
NEW YORK STATE ELR - INSTITUTE OF PATHOLOGY KINGS COUNTY		3			3
ST LUKES HOSPITAL LABORATORY		2	1	33%	3
IOWA DEPARTMENT OF PUBLIC HEALTH			3	100%	3
CARESPOT OF NOCATEE			3	100%	3
VIRGINIA DIVISION OF CONSOLIDATED LABORATORIES			3	100%	3
ST JOSEPH WOMENS HOSPITAL			3	100%	3
GUTHRIE MEDICAL GROUP LABORATORIES		3			3
LABCORP - LEESBURG			3	100%	3
LABCORP - PALM BEACH GARDENS			3	100%	3
UAB DIV OF INFECTIOUS DISEASES LAB		3			3
LABCORP PHOENIX		1	2	67%	3
MPG JACKSONVILLE ATLANTIC BLVD		1	2	67%	3
PLANTATION BAY REHAB FACILITY		2	1	33%	3
MIAMI CANCER INSTITUTE			3	100%	3
GRACE PEDIATRICS			3	100%	3
GLEN COVE HOSPITAL		3			3
AVANTE ST CLOUD		3			3
CAPTAIN JAMES A. LOVELL FEDERAL HEALTHCARE CENTER			3	100%	3
INDIANA STATE DEPARTMENT OF HEALTH		1	2	67%	3
CURATIVE TEXAS		3			3
SIGNATURE CARE PFLUGERVILLE			3	100%	3
WALGREENS #10775		3			3
SCIENTIFIC LABORATORY DIVISION			3	100%	3
COUNTY OF LOS ANGELES			3	100%	3
WALGREENS #19348		3			3
INFECTION CONTROL/ EMPHEALTH		2	1	33%	3
WALGREENS #5317		3			3
CVS SC2297110CV CHARLSTON		3			3
PRISMA HEALTH MIDLANDS			3	100%	3
RAPID CITY RUGENT CARE			2	100%	2
SCDHEC BUREAU OF LABORATORIES			2	100%	2
PRECISION DIAGNOSTICS INC - NJ		2			2
ST PETERSBURG PEDIATRICS-EAST BAY			2	100%	2
PREMIER LABORATORY SERVICES, LLC			2	100%	2
BAPTIST HEALTH MEDICAL CENTER			2	100%	2
QUEST DIAGNOSTICS-OCALA-SE 3RD		2			2

Data through Sep 23, 2020 verified as of Sep 24, 2020 at 09:25 AM

Data in this report are provisional and subject to change.

Reporting lab	Inconclusive	Negative	Positive	Percent positive	Total
QUEST DIAGNOSTICS-OCALA-SW HIGHWAY 200		2			2
SARASOTA MEMORIAL MEDICAL URGENT CARE CENTER			2	100%	2
ARNOLD PALMER HOSPITAL LABORATORY			2	100%	2
SCHOOL OF PHARMACY AND PHARMACEUTICAL		2			2
PRECISION DIAGNOSTIC INC		2			2
SPARROW CENTRAL LAB			2	100%	2
RAINY LAKE MEDICAL CENTER			2	100%	2
PATHLINE			2	100%	2
PRACTICE MANAGEMENT OF AMERICA, INC.			2	100%	2
ALLIANCE LABS @LRMC			2	100%	2
RASHDA ALBIBI M.D. P.A.			2	100%	2
PUBLIC HEALTH LABORATORY	1		1	50%	2
RIVERVIEW MEDICAL CLINIC		2			2
PTC LABORATORIES			2	100%	2
ROANE MEDICAL CENTER		1	1	50%	2
PHYSICIANS LABORATORY SERVICES			2	100%	2
ST. JOSEPH REGIONAL MEDICAL CENTER			2	100%	2
ATLANTIC CONSOLIDATED LABORATORY		2			2
PHYSICIANS IMMEDIATE CARE AURORA			2	100%	2
ALTRU DIAGNOSTICS INC			2	100%	2
ROCKEFELLER UNIVERSITY CLINICAL GENOMICS LABORATOR		2			2
ALVERNO CLINICAL LABORATORIES			2	100%	2
HLZ			2	100%	2
PRORENATA LABS			2	100%	2
ST JOSEPHS CHILDRENS HOSPITAL OUTREACH			2	100%	2
APOLLO SURGERY CENTER			2	100%	2
SUNCOAST BLOOD BANK			2	100%	2
RUSH UNIVERSITY MEDICAL CENTER LABORATORY			2	100%	2
PIEDMONT HOSPITAL LAB			2	100%	2
SIMED LABORATORY		1	1	50%	2
BAYCARE MEDICAL GROUP			2	100%	2
SANFORD REGIONAL HOSPITAL WORTHINGTON		2			2
SOUTHEASTERN PEDIATRIC ASSOCIATES			2	100%	2
AZALEA HEALTH		1	1	50%	2
BAPTIST HEALTH EXPRESS CARE AT COUNTRY WALK			2	100%	2
PREMIER MEDICAL LABORATORY			2	100%	2
BAYLOR ESOTERIC AND MOLECULAR LAB			2	100%	2
SOUTHERN OCEAN MEDICAL CENTER		2			2
TALLAHASSEE MEMORIAL HEALTHCARE FAMILY MED RESIDENCY			2	100%	2
STARKE FAMILY MEDICAL CENTER		2			2
AMERICAN MEDICAL LABORATORIES			2	100%	2
STEWARD ST ELIZABETH MEDICAL CENTER			2	100%	2
QUEENS HOSPITAL CENTER		2			2
SYLVAN NURSING			2	100%	2
SUNCOAST PATHOLOGY ASSOCIATES			2	100%	2
SHANDS AT LAKE SHORE LAB			2	100%	2

Data through Sep 23, 2020 verified as of Sep 24, 2020 at 09:25 AM

Data in this report are provisional and subject to change.

Reporting lab	Inconclusive	Negative	Positive	Percent positive	Total
PEDIATRIC CARE CENTER- JACKSONVILLE BEACH		1	1	50%	2
ST LUKES HOSPITAL			2	100%	2
SOUTHEAST GEORGIA HEALTH SYSTEM			2	100%	2
ADVANCED URGENT CARE CENTER OF THE UPPER KEYS			2	100%	2
MEDLABS DIAGNOSTICS		2			2
ACL LABORATORIES INDUSTRIAL TOXICOLOGY			2	100%	2
UNIVERSITY OF KANSAS MEDICAL CENTER			2	100%	2
GREENVILLE MEMORIAL HOSPITAL LAB			2	100%	2
MEMORIAL HERMANN CONSOLIDATED LABORATORY SERVICES			2	100%	2
ISLAND COAST PEDIATRICS IN-HOUSE LAB		2			2
UNIVERSITY OF AL STUDENT HEALTH CENTER			2	100%	2
LABCORP - OHIO			2	100%	2
MEDSTAR HARBOR HOSPITAL			2	100%	2
HARMONY CLINIC		1	1	50%	2
WALGREENS #4705		2			2
UNIVERSITY OF WASHINGTON MEDICAL CENTER			2	100%	2
MAUREEN OROURKE-FUTEY			2	100%	2
HARTFORD HOSPITAL ANCILLARY LAB		1	1	50%	2
MEDICAL CENTER ENTERPRISE			2	100%	2
MEDICAL CENTER LABORATORY			2	100%	2
MEDICAL CENTER AT OCEAN REEF		1	1	50%	2
ADVANCED DIAGNOSTIC LABORATORY			2	100%	2
UNIVERSITY OF MARYLAND MEDICAL CENTER			2	100%	2
MID-HUDSON VALLEY DIVISION OF WESTCHESTER MEDICAL		2			2
MIDMICHIGAN MEDICAL CENTER			2	100%	2
GEISINGER MEDICAL CENTER		2			2
MIAMI BEACH HEALTH CENTER			2	100%	2
GENETIC ASSAYS INC			2	100%	2
MINUTECLINIC DIAGNOSTIC		1	1	50%	2
MINUTECLINIC DIAGNOSTIC OF PENNSYLVANIA, LLD #1545		2			2
MINUTE CLINIC, LLC DBA MINUTECLINIC #4505		2			2
SPRINGS MEDICAL LAB		1	1	50%	2
CELERION			2	100%	2
MEMORIAL SLOAN KETTERING CANCER CENTER		1	1	50%	2
MERCY HEALTH—MUSKEGON		2			2
UNIVERSITY HOSPITAL OF BROOKLYN		2			2
CGH MEDICAL CENTER			2	100%	2
LABCORP - DAYTONA BEACH			2	100%	2
GEORGE SAFRAN MD PC		2			2
GENETIC TECHNOLOGICAL INNOVATIONS			2	100%	2
MEYER PEDIATRICS			2	100%	2
CENTRA CARE WINTER HAVEN		1	1	50%	2
GEORGIA DEPARTMENT OF PUBLIC HEALTH			2	100%	2
LABCORP - STUART		1	1	50%	2
COMMONWEALTH OF MASSACHUSETTS			2	100%	2
COLORADO DEPARTMENT OF HEALTH LABORATORY SERVICES DIVISION			2	100%	2

Data through Sep 23, 2020 verified as of Sep 24, 2020 at 09:25 AM

Data in this report are provisional and subject to change.

Reporting lab	Inconclusive	Negative	Positive	Percent positive	Total
DARDEN WELLNESS CENTER		2			2
ADVANCED MEDICAL CARE			2	100%	2
VIRTUA MEMORIAL HOSPITAL BURLINGTON COUNTY			2	100%	2
LEGACY LABORATORY SERVICES			2	100%	2
DEKALB MEDICAL CENTER LABORATORY			2	100%	2
UT SOUTHWESTERN MEDICAL CENTER			2	100%	2
LEEESBURG REGIONAL MEDICAL CENTER		1	1	50%	2
LABORATORY CORPORATION OF AMER			2	100%	2
VA HOSPITAL			2	100%	2
WALGREENS # 03852		2			2
WALGREEN EASTERN CO, INC		2			2
W. FRANK WELLS NURSING HOME			2	100%	2
CONEMAUGH MEMORIAL MEDICAL CENTER		2			2
COMPUNET CLINICAL LAB			2	100%	2
HOME ACCESS HEALTH			2	100%	2
LABORATORY CORPORTATION OF AMERICA		1	1	50%	2
WALGREENS # 05818		2			2
LAKEWOOD RANCH ER 24/7			2	100%	2
WALGREENS #07388		2			2
MAILBOX DIAGNOSTICS		1	1	50%	2
MADISON COUNTY MEMORIAL HOSP		1	1	50%	2
INTERNAL MEDICINE ASSOCIATES-DUNELLON			2	100%	2
MADISON COUNTY HEALTH DEPARTMENT		2			2
MARSHFIELD LABORATORIES			2	100%	2
CLERMONT ADVENTHEALTH CENTRA CARE			2	100%	2
ISLAND COAST PEDIATRICS		2			2
Cleveland Clinic Weston			2	100%	2
MAKO MEDICAL			2	100%	2
WALGREENS #03136		2			2
VALENCIA HILLS HEALTH AND REHABILITATION CENTER			2	100%	2
UT MEMPHIS UNIVERSITY HEALTH SERVICES			2	100%	2
LEXINGTON MEDICAL CENTER			2	100%	2
WALGREENS #02862		2			2
DEPARTMENT OF PATHOLOGY ROME MEMORIAL		2			2
URGENT CARE WEST CLINIC			2	100%	2
LABCORP SOUTH CHARLESTON			2	100%	2
LOWELL GENERAL HOSPITAL			2	100%	2
WALGREENS #04417		2			2
GANDY CROSSING CARE CENTER			2	100%	2
EDEN SPRINGS NURSING AND REHAB CENTER			2	100%	2
OHIO DEPARTMENT OF HEALTH LABORATORY		2			2
THE CLINIC PREMISE HEALTH			2	100%	2
NOT INDICATED			2	100%	2
NOVADX		2			2
FIRST CARE - MIDDLESBORO			2	100%	2
OMNI			2	100%	2

Data through Sep 23, 2020 verified as of Sep 24, 2020 at 09:25 AM

Data in this report are provisional and subject to change.

Reporting lab	Inconclusive	Negative	Positive	Percent positive	Total
OKLAHOMA STATE DEPARTMENT OF HEALTH-PUBLIC HEALTH LABORATORY			2	100%	2
VIGILINT HEALTHCARE		1	1	50%	2
OKEECHOBEE HEALTHCARE FACILITY			2	100%	2
WHOLE CHILD PEDIATRICS			2	100%	2
NORTHEAST ALABAMA REGIONAL MEDICAL CENTER		1	1	50%	2
FLORIDA HEALTH CARE PLANS			2	100%	2
NORTH PINELLAS CHILDRENS MEDICAL CENTER			2	100%	2
NORTH SHORE HEMATOLOGY-ONCOLOGY ASSOCIATES, PC		2			2
THE MANOR AT CARPENTERS			2	100%	2
FLORIDA CLINICAL LABORATORY INC			2	100%	2
BIRMINGHAM VAMC		1	1	50%	2
NORTHPORT MEDICAL CENTER LAB		2			2
NORTHWELL HEALTH			2	100%	2
ENGLEWOOD HOSPITAL AND MEDICAL CENTER			2	100%	2
YORK HOSPITAL - LABORATORY			2	100%	2
JACKSON LABORATORY OF GENOMIC MEDICINE		2			2
BFT LAB			2	100%	2
OSWEGO HOSPITAL LABORATORY		2			2
ERIC C MARSHAL MD, PC DBA MINUTECLINIC		2			2
COASTAL MEDICAL LAB			2	100%	2
BAYVIEW MEDICAL		2			2
ERIE COUNTY MEDICAL CTR CLINICAL LABS		2			2
PALOS COMMUNITY HOSPTAL LABORATORY			2	100%	2
ONSLOW MEMORIAL HOSPITAL LABORATORY		2			2
FAST TRACK URGENT CARE CENTER - DOWNTOWN			2	100%	2
FCHC (OB)-DARWIN SQUARE CTR.			2	100%	2
JERSEY SHORE MEDICAL CENTER		2			2
OMNICARE PHARMACY OF TEXAS 1		2			2
ORLANDO HEALTH AND REHAB CENTER			2	100%	2
EMORY UNIVERSITY HOSPITAL			2	100%	2
CROSSROADS			2	100%	2
BIOHEALTH MEDICAL LAB INC			2	100%	2
FAMILY MEDICINE AT WATERMAN		2			2
JOHN D. ARCHBOLD MEM. HOSPITAL			2	100%	2
VETERANS OUTPATIENT CLINIC			2	100%	2
CARE FAST MURABELLA			2	100%	2
TUFTS MEDICAL CENTER			2	100%	2
VERMONT DEPARTMENT OF HEALTH LABORATORY		1	1	50%	2
NATIONWIDE LABORATORY SERVICES		1	1	50%	2
NEW YORK STATE DEPARTMENT OF HEALTH		1	1	50%	2
NEW YORK STATE ELR - AUBURN COMMUNITY HOSPITAL		2			2
TRICORE REFERENCE LABORATORY		1	1	50%	2
NEBRASKA MEDICAL CENTER			2	100%	2
TRINITAS REGIONAL MEDICAL CENTER		1	1	50%	2
GALEN BAYLOR EXTENSION		2			2
FLORIDA MEDICAL CLINIC PA		2			2

Data through Sep 23, 2020 verified as of Sep 24, 2020 at 09:25 AM

Data in this report are provisional and subject to change.

Reporting lab	Inconclusive	Negative	Positive	Percent positive	Total
UK HEALTHCARE			2	100%	2
LAB CORP PHOENIX			2	100%	2
KORGENE LAB			2	100%	2
CAREWELL URGENT CARE			2	100%	2
MOUNT SINAI HOSPITAL LABORATORY		1	1	50%	2
UC CORAL GABLES			2	100%	2
UF HEALTH FAMILY MEDICINE-KERNAN SQUARE			2	100%	2
CARL R DARNALL ARMY MEDICAL CENTER			2	100%	2
DYNACARE LABORATORIES			2	100%	2
NLC LABS			2	100%	2
ABSOLUTE HEALTH INTERNAL MED & PEDIATRICS		2			2
BRITO MEDICAL CENTER			2	100%	2
JOHNSON CITY MEDICAL CENTER		1	1	50%	2
NORTH DAKOTA DEPT OF HEALTH MICROBIOLOGY			2	100%	2
THOMAS LANGLEY			2	100%	2
JOHNNIE RUTH CLARKE LAB			2	100%	2
EAST LAKE PEDIATRICS			2	100%	2
VIDANT MEDICAL CENTER			2	100%	2
TREASURE COAST COMMUNITY HEALTH			2	100%	2
NEW YORK STATE ELR - ERIE COUNTY PUBLIC HEALTH CLINICAL		2			2
NEW YORK STATE ELR - CHAMPLAIN VALLEY PHYSICIANS HOSPITAL		2			2
JRS LABORATORY			2	100%	2
NEW YORK STATE ELR - CENTREX CLINICAL LABS INC		2			2
TMH EC NORTHEAST LABORATORY			2	100%	2
CUMBERLAND MEDICAL CENTER INC		2			2
ADVENTHEALTH MEDICAL GROUP INTERNAL MEDICINE AT WINTER HAVEN		1	1	50%	2
VISTA DEL SOL MED ASSOC		1			1
ST VINCENT'S MEDICAL CENTER			1	100%	1
Viracor Eurofins			1	100%	1
ST VINCENT'S ST CLAIR HOSPITAL LABORATORY		1			1
ADVANCED MEDICAL GROUP			1	100%	1
ALLIANCE LABORATORY SERVICES			1	100%	1
VIRGINIA DEPT OF HEALTH OFFICE OF EPIDEMIOLOGY			1	100%	1
VITAE DIAGNOSTICS			1	100%	1
WEST COAST CLINICAL LABS INC			1	100%	1
ST JOHNS EPISCOPAL HOSPITAL SOUTH SHORE		1			1
ACCESS HEALTH CARE PHYSICIANS			1	100%	1
ACCESSLAB		1			1
WELLINGTON WEST 100176			1	100%	1
WASHINGTON STATE DEPARTMENT OF HEALTH PUBLIC HEALTH LABORATORIES			1	100%	1
WELLNOW URGENT CARE-OSWEGO			1	100%	1
WELLNOW URGENT CARE		1			1
WEST KENDALL HOSPITAL			1	100%	1
WYOMING PUBLIC HEALTH LAB			1	100%	1
WYOMING COUNTY COMMUNITY HOSPITAL LABORATORY		1			1
YUMA REGIONAL MEDICAL CENTER			1	100%	1

Data through Sep 23, 2020 verified as of Sep 24, 2020 at 09:25 AM

Data in this report are provisional and subject to change.

Reporting lab	Inconclusive	Negative	Positive	Percent positive	Total
ST CATHERINE HOSPITAL LABORATORY			1	100%	1
WESTOX LABS		1			1
WEST VIRGINIA UNIVERSITY HOSPITALS			1	100%	1
WOMEN'S CARE FLORIDA LABORATORY			1	100%	1
WILMINGTON VA MEDICAL CENTER			1	100%	1
WALGREENS #02798		1			1
WALGREENS # 7308		1			1
WALGREENS #05362		1			1
WALGREENS #03234		1			1
ADVANCED LABORATORY SERVICES			1	100%	1
VIVEX/UMTB BIOMEDICAL			1	100%	1
ST MARY'S OF SAGINAW		1			1
WALGREENS # 19866		1			1
WALGREENS #06961		1			1
Walker BaptistMedCtr			1	100%	1
AMD			1	100%	1
WARD MEMORIAL HOSPITAL		1			1
WALKIN MEDICAL URGENT CARE, NEW CITY			1	100%	1
WALGREENS #10125		1			1
WALGREENS #07636		1			1
WALK IN URGENT CARE			1	100%	1
WALGREENS #10275		1			1
UF KANAPAHA LAB BEAKER		1			1
TWIN			1	100%	1
UF STUDENT HEALTH CARED CENTER			1	100%	1
UMASS MEMORIAL MEDICAL CENTER, INC		1			1
UM MILLER SCHOOL OF MEDICINE			1	100%	1
TRUMAN MEDICAL CENTER - HOSPITAL HILL			1	100%	1
TIMPANOGOS REGIONAL HOSPITAL			1	100%	1
SUNY AT STONY BROOK			1	100%	1
TITUSVILLE FAMILY PRACTICE			1	100%	1
TMH CANCER CENTER LABORATORY			1	100%	1
SUNRISE DIAGNOSTIC LABORATORY			1	100%	1
UNIVERSITY HOSPITALS OF CLEVELAND			1	100%	1
SUMMIT LABORATORY			1	100%	1
ALABAMA CLINICS			1	100%	1
UNIVERSITY OF BALTIMORE WASHINGTON MEDICAL CENTER			1	100%	1
UNIVERSITY LAB			1	100%	1
UNITED MEMORIAL MEDICAL CENTER			1	100%	1
UNITED CLINICAL LABORATORIES			1	100%	1
UMASS MEMORIAL/MARLBORO HOSPITAL			1	100%	1
UNITED HEALTHCARE			1	100%	1
UNITED LABORATORY SERVICES CORP			1	100%	1
SUMNER REGIONAL MEDICAL CENTER		1			1
TIEHH BIOTERRORISM RESPONSE LAB			1	100%	1
TENNOVA HEALTHCARE - CLEVELAND			1	100%	1

Data through Sep 23, 2020 verified as of Sep 24, 2020 at 09:25 AM

Data in this report are provisional and subject to change.

Reporting lab	Inconclusive	Negative	Positive	Percent positive	Total
TENNOVA ER - SANGO			1	100%	1
AFTER HOURS PEDIATRICS			1	100%	1
TEXAS MEDCLINIC			1	100%	1
ADVENTIST HINSDALE HOSPITAL LABORATORY			1	100%	1
AFFINITY URGENT CARE			1	100%	1
TAMPA		1			1
TAMPA GENERAL MEDICAL GROUP LABORATORY HEALTHPARK			1	100%	1
AFC PATRIOT URGENT CARE			1	100%	1
TENNESSEE VALLEY HCS			1	100%	1
TENNESSEE DOH - KNOXVILLE			1	100%	1
SV MOBILE HEALTH			1	100%	1
THE WOLFF CENTER FOR CHILD & ADOLESCENT HEALTH			1	100%	1
SURETOX LABORATORY LLC			1	100%	1
SUNY UPSTATE MEDICAL UNIVERSITY			1	100%	1
THOMAS HOSPITAL			1	100%	1
THE HEART HOSPITAL BAYLOR PLANO			1	100%	1
AHEC CLINIC		1			1
TGH Brandon Healthplex Laboratory			1	100%	1
SYNERGENE LABORATORY			1	100%	1
THE CHILDREN'S HOSPITAL OF PHILADELPHIA		1			1
SYNAPSE ANALYTICAL LABS		1			1
UNIVERSITY OF FLORIDA			1	100%	1
VA OUT PATIENT CENTER			1	100%	1
ST. MARY MEDICAL CENTER		1			1
ST. LUKE'S HOSPITAL - BETHLEHEM CAMPUS		1			1
ST. LUCIE COUNTY HEALTH DEPARTMENT		1			1
VA OUTPATIENT CLINIC			1	100%	1
VA HOSPITAL PATH & LAB			1	100%	1
STANLY REGIONAL MEDICAL CENTER			1	100%	1
STARR COUNTY MEMORIAL HOSPITAL			1	100%	1
STANFORD HEALTH CARE ANATOMIC PATHOLOGY & CLINICAL LAB			1	100%	1
ST. VINCENT HOSPITAL			1	100%	1
ST.ELIZABETH HEALTH CENTER	1				1
VIBRANT AMERICA		1			1
VELOCITY CARE			1	100%	1
ADVANCED MEDICAL LABORATORIES (AML)			1	100%	1
VILKOR SCIENTIFIC			1	100%	1
ALLIANCE FOR MULTISPECIALTY RESEARCH		1			1
VAULT MEDICAL SERVICES			1	100%	1
VALLEY HOSPITAL MEDICAL CENTER		1			1
VAIL VALLEY MEDICAL CENTER			1	100%	1
ADVANCED URGENT CARE OF MARATHON			1	100%	1
VAULT HEALTH			1	100%	1
ADVANCED URGENT CARE LLC			1	100%	1
VA GREATER LOS ANGELES HEALTH CARE SYSTEM			1	100%	1
UPMC NORTHWEST HOSPITAL			1	100%	1

Data through Sep 23, 2020 verified as of Sep 24, 2020 at 09:25 AM

Data in this report are provisional and subject to change.

UNIVERSITY OF INDESTRUCTIONS
URGENT CARE NEW SMYRNA BEACH 1 100% 1 ADVENT HALTH PRIMARY CARE AT OWASA 1 100% 1 UNIVERSITY OF IOWA HOSPITALS & CLINICS 1 100% 1 UNIVERSITY OF IOWA HOSPITALS & CLINICS 1 100% 1 UNIVERSITY OF MARP LAND PATHOLOGY ASSOCIATES 1 100% 1 UNIVERSITY OF MISSOURI HEALTH CARE
ADVENT HEALTH PRIMARY CARE AT OWASA IN 100% IN
UNIVER 1 100% 1 UNIVERSITY OF IOWA HOSPITALS & CLINICS 1 100% 1 UNIVERSITY OF FLORIDA LAB OUTPATIENT 1 100% 1 UNIVERSITY OF MARYLAND PATHOLOGY ASSOCIATES 1 100% 1 UNIVERSITY OF MISSOURI HEALTHCARE 1 100% 1 UNIVERSITY OF MISSOURI HEALTH CARE 1 100% </td
UNIVERSITY OF IOWA HOSPITALS & CLINICS UNIVERSITY OF FLORIDA LAB OUTPATIENT UNIVERSITY OF RURIDA LAB OUTPATIENT UNIVERSITY OF MISSOURI HEALTH CARE UNIVERSITY HOSPITAL UNIVERSITY HOSPITAL UNIVERSITY HOSPITAL UNIVERSITY HOSPITAL UNIVERSITY HOSPITAL UNIVERSITY HEALTH SERVICES UNIVERSITY HEALTH SERVICES UNIVERSITY OF MISSOURI HOSPITAL UNIVERSITY HEALTH SERVICES UNIVERSITY HOSPITAL UNIVERSITY HEALTH SERVICES UNIVERSITY HOSPITAL UNIVERSITY HOSP
UNIVERSITY OF FLORIDA LAB OUTPATIENT 1 100% 1 UNIVERSITY OF MARYLAND PATHOLOGY ASSOCIATES 1 100% 1 UNIVERSITY OF MISSOURI HEALTH CARE 1 100% 1 UNIVERSITY OF MISSOURI HEALTH CARE 1 100% 1 UTME PATHOLOGY CLINICAL SERVICES LABORATORY 1 100% 1 AFFILIATED LABORATORIES INC 1 100% 1 UNIVERSITY OF LABORATORIES INC 1 100% 1 UNIVERSITY CARD CLINICS 1 100% 1 State Lab Unspecifd 1 100% 1 UNIVERSITY PROLOGY LAB 1 100% 1 UNIVERSITY PROLOGY LAB 1 100% 1 UNIVERSITY HOSPITAL 1 100% 1 US SABORATORIES 1 100% 1 US LABORATORIES 1 100% 1 US ASSOCIATY 1 100% 1 US ASSOCIATY 1 100% 1 LABORATORIES 1 100%
UNIVERSITY OF MARYLAND PATHOLOGY ASSOCIATES UNIVERSITY OF MISSOURI HEALTHCARE 1 100% 1 UNIVERSITY OF MISSOURI HEALTHCARE 1 100% 1 UNIVERSITY OF MISSOURI HEALTH CARE 1 100% 1 UNIVERSITY OF MISSOURI HEALTH CARE 1 100% 1 AFFILIATED LABORATORIES INC 1 100% 1 UNIVERSITY OF MISSOURI HEALTH CARE 1 100% 1 AFFILIATED LABORATORIES INC 1 100% 1 UNIVERSITY OF MISSOURI HEALTH CARE UNIVERSITY OF MISSOURI HEALTH SERVICES UNIVERSITY
UNIVERSITY OF MISSOURI HEALTH CARE 1 100% 1 UNIVERSITY OF MISSOURI HEALTH CARE 1 100% 1 UNIVERSITY OF MISSOURI HEALTH CARE 1 100% 1 AFFILIATED LABORATORIES INC 1 100% 1 UW HOSPITIAL AND CLINICS 1 100% 1 State Lab Unspecifd 1 100% 1 UV MEDICINE VIRLOGY LAB 1 100% 1 UT PATH 1 1 100% 1 US LABORATORIES 1 1 100% 1 US LABORATORIES 1 1 100% 1 US LABORATORIES 1 1 100% 1 US SEPCIALT LABS 1 1 100% 1 US SPECIALTY LABS 1 1 100% 1 US SPECIALTY LABS 1 1 100% 1 US SPECIALTY LABS 1 1 1 1 1 US SPECIALTY LABS 1 1 1
UNIVERSITY OF MISSOURI HEALTH CARE 1 100% 1 1 UTMB PATHOLOGY CLINICAL SERVICES LABORATORY 1 100% 1 1 UTM HOSPITAL AND CLINICS 1 100% 1 1 UW HOSPITAL AND CLINICS 1 100% 1 1 US SPECIALTY HOSPITAL US LABORATORIES 1 100% 1 1 US LABORATORISTI HEALTH SERVICES 1 100% 1 1 US LABORATORISTI HEALT
UTMB PATHOLOGY CLINICAL SERVICES LABORATORYY 1 100% 1 AFFILLATED LABORATORIES INC 1 100% 1 USW HOSPITAL AND CLINICS 1 100% 1 State Lab Unspecifd 1 100% 1 UW MEDICINE VIROLOGY LAB 1 100% 1 UT PATH 1 1 100% 1 US SEPENHENS COUNTY HOSPITAL 1 1 100% 1 US SEPCIALTY LABS 1 1 100% 1 US SPECIALTY LABS 1 1 100% 1 US ALBORATORIES 1 1 100% 1 US SPECIALTY LABS 1 1 100% 1 US ALBORATORIES 1 1 100% 1 LaBCORP HOUSOSSOIS MINOSESSIOS 1 1 100% 1 LABCORP LAWATET 1 1 100%
AFFILIATED LABORATORIES INC 1 100% 1 1 1 1
UW HOSPITALAND CLINICS 1 10% 1 State Lab Unspecifd 1 10% 1 UW MEDICINE VIROLOGY LAB 1 10% 1 UT PATH 1 10% 1 STEPHENS COUNTY HOSPITAL 1 10% 1 US LABORATORIES 1 10% 1 US SPECIALTY LABS 1 10% 1 US ALBABAMA REFERENCE LAB 1 10% 1 LABCORP KANSAS CITY 1 10% 1 LABCORP HORSTS LUGIE 1 10% 1 LABCORP PIST ST. LUGIE 1 10% 1 LABCORP PICHMOND 1 10% 1 LABCORP PICHMOND 1 10% 1 LABCORP - JACKSONVILLE 1 10% 1 LABCORP - JACKSONVILLE 1 10% 1 LABCORP - JACK JACKSONVILLE 1 10% 1 LABCORP - SARASOTA 1 10% 1 CORTLAND REGIONAL MEDICAL CENTER 1 10% 1 COMPREHENSIVE CHILDCARE 1 10%
State Lab Unspecifd 1 10% 1 UW MEDICINE VIROLOGY LAB 1 10% 1 UT PATH 1 10% 1 STEPHENS COUNTY HOSPITAL 1 10% 1 US ABDRATORIES 1 1 10% 1 US SPECIALTY LABS 1 1 10% 1 UT AUSTIN UNIVERSITY HEALTH SERVICES 1 1 10% 1 ALABAMA REFERENCE LAB 1 1 10% 1 Labcorp Hongo258090 M#09258105 1 1 10% 1 Labcorp LAFAYETTE 1 1 10% 1 LABCORP PICHMOND 1 1 10% 1 LABCORP FICHMOND 1 1 10% 1 LABCORP - JACKSONVILLE 1 1 10% 1 LABCORP - LADY LAKE 1 1 1 1 LABCORP - SARASOTA 1 1 1 1 CONLAY MEDICAL CENTER 1 1 1
UW MEDICINE VIROLOGY LAB 1 10% 1 UT PATH 1 10% 1 STEPHENS COUNTY HOSPITAL 1 10% 1 US LABORATORIES 1 10% 1 US SPECIALTY LABS 1 10% 1 UT AUSTIN UNIVERSITY HEALTH SERVICES 1 10% 1 LABDAMA REFERENCE LAB 1 10% 1 LABCORP JEROSES SOSO M#09258105 1 10% 1 LABCORP NANSAS CITY 1 10% 1 LABCORP LAFAYETTE 1 10% 1 LABCORP PICHMOND 1 10% 1 LABCORP PICHMOND 1 10% 1 LABCORP - JACKSONVILLE 1 10% 1 LABCORP - JACKSONVILLE 1 10% 1 LABCORP - LADY LAKE 1 10% 1 CORTLAND REGIONAL MEDICAL CENTER 1 10% 1 LABCORP - SARASOTA 1 1 1 1 COMPREHENSIVE CHILLOCARE 1 10% 1 COMPREHENSIVE CHILLOCARE
UT PATH 1 10% 1 STEPHENS COUNTY HOSPITAL 1 10% 1 US LABORATORIES 1 10% 1 US SPECIALTY LABS 1 10% 1 UT AUSTIN UNIVERSITY HEALTH SERVICES 1 10% 1 LABAMA REFERENCE LAB 1 10% 1 LABCORP L#09258090 M#09258105 1 10% 1 LABCORP KANSAS CITY 1 10% 1 LABCORP LAFAYETTE 1 10% 1 LABCORP PORT ST.LUCIE 1 1
STEPHENS COUNTY HOSPITAL 1 00% 1 US LABORATORIES 1 100% 1 US SPECIALTY LABS 1 100% 1 UT AUSTIN UNIVERSITY HEALTH SERVICES 1 100% 1 LABAMA REFERENCE LAB 1 100% 1 LABCORP LABOS MM99258105 1 100% 1 LABCORP KANSAS CITY 1 100% 1 LABCORP LAFAYETTE 1 100% 1 LABCORP PORT ST.LUCIE 1 100% 1 LABCORP PICHMOND 1 100% 1 LABCORP - JACKSONVILLE 1 100% 1 LABCORP - JACKSONVILLE 1 100% 1 LABCORP - LADY LAKE 1 100% 1 CORTLAND REGIONAL MEDICAL CENTER 1 100% 1 COMPAY MEDICAL CENTER 1 100% 1 COMMAY MEDICAL CENTER 1 100% 1 COMPAY MEDICAL CENTER 1 100% 1 LARGO MEDICAL CENTER INDIAN ROCKS 1 100% <td< td=""></td<>
US LABORATORIES 1 100% 1 1 1 1
UT AUSTIN UNIVERSITY HEALTH SERVICES 1 100% 1 1 ALABAMA REFERENCE LAB 1 100% 1 1 LABCORP L#09258090 M#09258105 1 1 100% 1 1 LABCORP KANSAS CITY 1 100% 1 1 LABCORP LAGATETTE 1 1 100% 1 1 LABCORP LAGATETTE 1 1 100% 1 1 LABCORP PORT ST.LUCIE 1 1 100% 1 1 LABCORP PORT ST.LUCIE 1 1 100% 1 1 LABCORP HICHMOND 1 1 100% 1 1 LABCORP - JACKSONVILLE 1 1 100% 1 1 LABCORP - JACKSONVILLE 1 1 100% 1 1 LABCORP - LADY LAKE 1 1 100% 1 1 LABCORP - LADY LAKE 1 1 100% 1 1 LABCORP - SARASOTA 1 1 1 100% 1 1 LABCORP - SARASOTA 1 1 1 1 1 1 1 1 1 1 1 1 1 1 1 1 1 1 1
UT AUSTIN UNIVERSITY HEALTH SERVICES 1 100% 1 ALABAMA REFERENCE LAB 1 100% 1 LabCorp L#09258090 M#09258105 1 100% 1 LABCORP KANSAS CITY 1 100% 1 LABCORP LAFAYETTE 1 1 10% 1 LABCORP PORT ST.LUCIE 1 1 10% 1 LABCORP HOUSTON 1 1 10% 1 LABCORP - JACKSONVILLE 1 10% 1 LABCORP - HOLLYWODD 1 10% 1 LABCORP - LADY LAKE 1 10% 1 CORTLAND REGIONAL MEDICAL CENTER 1 10% 1 LABCORP - SARASOTA 1 1 10% 1 COMPREHENSIVE CHILDCARE 1 10% 1 COMPREHENSIVE CHILDCARE 1 10% 1 LARGO MEDICAL CENTER INDIAN ROCKS 1 10% 1 LARGO MEDICAL CENTER INDIAN ROCKS 1 10% 1 LARGO MEDICAL CENTER INDIAN ROCKS 1 10% 1 LARGO MEDICAL CENTER INDIAN ROCKS<
ALABAMA REFERENCE LAB LabCorp L#09258090 M#09258105 LABCORP KANSAS CITY LABCORP KANSAS CITY LABCORP LAFAYETTE LABCORP LAFAYETTE LABCORP PORT ST.LUCIE LABCORP PORT ST.LUCIE LABCORP NORTH CONTROLLUCIE LABCORP HOUSTON LABCORP - JACKSONVILLE LABCORP - JACKSONVILLE LABCORP - JACKSONVILLE LABCORP - JACKSONVILLE LABCORP - LADY LAKE CORTLAND REGIONAL MEDICAL CENTER LABCORP - SARASOTA CONTROLLUCIE CONTROLLUCIE LABCORP - SARASOTA LABCORP - SARASOTA COMPREHENSIVE CHILDCARE LABCORP - SARASOTA LARGO MEDICAL CENTER LARGO MEDICAL CENTER INDIAN ROCKS LARGO MEDICAL CENTER LARGO MEDICAL ROCK MEDICAL ROC
Labcorp L#09258090 M#09258105 1 10% 1 LABCORP KANSAS CITY 1 10% 1 LABCORP LAFAYETTE 1 1 1 LABCORP PORT ST.LUCIE 1 10% 1 LABCORP RICHMOND 1 10% 1 LABCORP HOUSTON 1 10% 1 LABCORP - JACKSONVILLE 1 10% 1 LABCORP - HOLLYWOOD 1 10% 1 LABCORP - LADY LAKE 1 10% 1 CORTLAND REGIONAL MEDICAL CENTER 1 10% 1 LABCORP - SARASOTA 1 10% 1 COMMAY MEDICAL CENTER 1 10% 1 COMPREHENSIVE CHILDCARE 1 10% 1 LAKEVIEW REGIONAL HOSPITAL 1 10% 1 LARGO MEDICAL CENTER INDIAN ROCKS 1 10% 1 LAWINWOOD REGIONAL MED CENTER 1 10% 1 LAKEVIEW REGIONAL MED CENTER 1 10% 1 LAKEVIEW REGIONAL MED CENTER 1 10% 1 LAKEVIEW REGIONAL
LABCORP KANSAS CITY 1 100% 1 LABCORP LAFAYETTE 1 1 1 LABCORP-PORT ST.LUCIE 1 100% 1 LABCORP RICHMOND 1 100% 1 LABCORP HOUSTON 1 100% 1 LABCORP - JACKSONVILLE 1 100% 1 LABCORP - HOLLYWOOD 1 100% 1 LABCORP - LADY LAKE 1 100% 1 CORTLAND REGIONAL MEDICAL CENTER 1 100% 1 LABCORP - SARASOTA 1 100% 1 COMMAY MEDICAL CENTER 1 100% 1 COMPREHENSIVE CHILDCARE 1 100% 1 LAKEVIEW REGIONAL HOSPITAL 1 100% 1 LARGO MEDICAL CENTER INDIAN ROCKS 1 100% 1 LAWINWOOD REGIONAL MED CENTER 1 100% 1 LAWINWOOD REGIONAL MED CENTER 1 100% 1 LAKEVIEW HEALTH SYSTEMS 1 100% 1
LABCORP LAFAYETTE 1 1 1 LABCORP-PORT ST.LUCIE 1 100% 1 LABCORP RICHMOND 1 100% 1 LABCORP - JACKSONVILLE 1 100% 1 LABCORP - HOLLYWOOD 1 100% 1 LABCORP - LADY LAKE 1 100% 1 CORTLAND REGIONAL MEDICAL CENTER 1 100% 1 LABCORP - SARASOTA 1 100% 1 CONWAY MEDICAL CENTER 1 100% 1 COMPREHENSIVE CHILDCARE 1 100% 1 LAKEVIEW REGIONAL HOSPITAL 1 100% 1 LARGO MEDICAL CENTER INDIAN ROCKS 1 100% 1 LAWIWOOD REGIONAL MED CENTER 1 100% 1 LAKEVIEW HEALTH SYSTEMS 1 100% 1 LAKEVIEW HEALTH SYSTEMS 1 100% 1
LABCORP-PORT ST.LUCIE 1 100% 1 LABCORP RICHMOND 1 100% 1 LABCORP HOUSTON 1 100% 1 LABCORP - JACKSONVILLE 1 100% 1 LABCORP - HOLLYWOOD 1 100% 1 LABCORP - LADY LAKE 1 100% 1 CORTLAND REGIONAL MEDICAL CENTER 1 100% 1 CONWAY MEDICAL CENTER 1 100% 1 COMPREHENSIVE CHILDCARE 1 100% 1 LAKEVIEW REGIONAL HOSPITAL 1 100% 1 LARGO MEDICAL CENTER INDIAN ROCKS 1 100% 1 LAWINWOOD REGIONAL MED CENTER 1 100% 1 LAKEVIEW HEALTH SYSTEMS 1 100% 1 LAKEVIEW HEALTH SYSTEMS 1 100% 1
LABCORP RICHMOND 1 100% 1 LABCORP HOUSTON 1 100% 1 LABCORP - JACKSONVILLE 1 100% 1 LABCORP - HOLLYWOOD 1 100% 1 LABCORP - LADY LAKE 1 100% 1 CORTLAND REGIONAL MEDICAL CENTER 1 100% 1 LABCORP - SARASOTA 1 100% 1 COMPREHENSIVE CHILDCARE 1 100% 1 LAKEVIEW REGIONAL HOSPITAL 1 100% 1 LARGO MEDICAL CENTER INDIAN ROCKS 1 100% 1 LAWINWOOD REGIONAL MED CENTER 1 100% 1 LAWINWOOD REGIONAL MED CENTER 1 100% 1 LAKEVIEW HEALTH SYSTEMS 1 100% 1
LABCORP HOUSTON 1 100% 1 LABCORP - JACKSONVILLE 1 100% 1 LABCORP - HOLLYWOOD 1 100% 1 LABCORP - LADY LAKE 1 100% 1 CORTLAND REGIONAL MEDICAL CENTER 1 1 100% 1 LABCORP - SARASOTA 1 1 100% 1 CONWAY MEDICAL CENTER 1 100% 1 COMPREHENSIVE CHILDCARE 1 100% 1 LAKEVIEW REGIONAL HOSPITAL 1 100% 1 LARGO MEDICAL CENTER INDIAN ROCKS 1 100% 1 LAWNWOOD REGIONAL MED CENTER 1 100% 1 LAKEVIEW HEALTH SYSTEMS 1 100% 1
LABCORP - JACKSONVILLE 1 100% 1 LABCORP - HOLLYWOOD 1 100% 1 LABCORP - LADY LAKE 1 100% 1 CORTLAND REGIONAL MEDICAL CENTER 1 100% 1 LABCORP - SARASOTA 1 100% 1 CONWAY MEDICAL CENTER 1 100% 1 COMPREHENSIVE CHILDCARE 1 100% 1 LAKEVIEW REGIONAL HOSPITAL 1 100% 1 LARGO MEDICAL CENTER INDIAN ROCKS 1 100% 1 LAWNWOOD REGIONAL MED CENTER 1 100% 1 LATE HOURS URGENT CARE 1 100% 1 LAKEVIEW HEALTH SYSTEMS 1 100% 1
LABCORP - HOLLYWOOD 1 100% 1 LABCORP - LADY LAKE 1 100% 1 CORTLAND REGIONAL MEDICAL CENTER 1 1 1 LABCORP - SARASOTA 1 1 1 1 CONWAY MEDICAL CENTER 1 100% 1 COMPREHENSIVE CHILDCARE 1 100% 1 LAKEVIEW REGIONAL HOSPITAL 1 100% 1 LARGO MEDICAL CENTER INDIAN ROCKS 1 100% 1 LAWNWOOD REGIONAL MED CENTER 1 100% 1 LATE HOURS URGENT CARE 1 100% 1 LAKEVIEW HEALTH SYSTEMS 1 100% 1
LABCORP - LADY LAKE 1 100% 1 CORTLAND REGIONAL MEDICAL CENTER 1 1 1 LABCORP - SARASOTA 1 100% 1 CONWAY MEDICAL CENTER 1 100% 1 COMPREHENSIVE CHILDCARE 1 100% 1 LAKEVIEW REGIONAL HOSPITAL 1 100% 1 LARGO MEDICAL CENTER INDIAN ROCKS 1 100% 1 LAWNWOOD REGIONAL MED CENTER 1 100% 1 LATE HOURS URGENT CARE 1 100% 1 LAKEVIEW HEALTH SYSTEMS 1 100% 1
CORTLAND REGIONAL MEDICAL CENTER 1 1 LABCORP - SARASOTA 1 100% 1 CONWAY MEDICAL CENTER 1 100% 1 COMPREHENSIVE CHILDCARE 1 100% 1 LAKEVIEW REGIONAL HOSPITAL 1 100% 1 LARGO MEDICAL CENTER INDIAN ROCKS 1 100% 1 LAWNWOOD REGIONAL MED CENTER 1 100% 1 LATE HOURS URGENT CARE 1 100% 1 LAKEVIEW HEALTH SYSTEMS 1 100% 1
LABCORP - SARASOTA 1 1 1 1 1 100% 1 1 100% 1 1 100% 1 1 100% 1 1 100% 1 1 100% 1 1 1 100% 1
CONWAY MEDICAL CENTER 1 100% 1 COMPREHENSIVE CHILDCARE 1 100% 1 LAKEVIEW REGIONAL HOSPITAL 1 100% 1 LARGO MEDICAL CENTER INDIAN ROCKS 1 100% 1 LAWNWOOD REGIONAL MED CENTER 1 100% 1 LATE HOURS URGENT CARE 1 100% 1 LAKEVIEW HEALTH SYSTEMS 1 100% 1
COMPREHENSIVE CHILDCARE 1 100% 1 LAKEVIEW REGIONAL HOSPITAL 1 100% 1 LARGO MEDICAL CENTER INDIAN ROCKS 1 100% 1 LAWNWOOD REGIONAL MED CENTER 1 1 1 LATE HOURS URGENT CARE 1 100% 1 LAKEVIEW HEALTH SYSTEMS 1 100% 1
LAKEVIEW REGIONAL HOSPITAL LARGO MEDICAL CENTER INDIAN ROCKS LAWNWOOD REGIONAL MED CENTER LATE HOURS URGENT CARE LAKEVIEW HEALTH SYSTEMS 1 100%
LARGO MEDICAL CENTER INDIAN ROCKS1100%1LAWNWOOD REGIONAL MED CENTER111LATE HOURS URGENT CARE1100%1LAKEVIEW HEALTH SYSTEMS1100%1
LAWNWOOD REGIONAL MED CENTER11LATE HOURS URGENT CARE1100%1LAKEVIEW HEALTH SYSTEMS1100%1
LATE HOURS URGENT CARE 1 100% 1 LAKEVIEW HEALTH SYSTEMS 1 100% 1
LAKEVIEW HEALTH SYSTEMS 1 100% 1
LABORTORY COPRORATION OF AMERICA 1 100% 1
Elboritori con romanor di Amelinori
CONSULATE HEALTH CARE SAFETY HARBOR 1 100% 1
LAFAYETTE NURSING AND REHAB 1 100% 1
LAKELAND MEDICAL CENTER 1 100% 1
LAKE LURE HEALTH CENTER 1 100% 1
Lab MSMC Hialeah 1 100% 1
JACKSON MADISON CO. GEN. HOSPITAL 1 100% 1

COVID-19: testing by laboratoryData through Sep 23, 2020 verified as of Sep 24, 2020 at 09:25 AM

Data in this report are provisional and subject to change.

Reporting lab	Inconclusive	Negative	Positive	Percent positive	Total
JACKSON CLINIC PA,THE			1	100%	1
CULVER CITY URGENT CARE			1	100%	1
CRUC CMCH-COVID-19		1			1
CSL PLASMA			1	100%	1
IVAN, MAYA			1	100%	1
INSPIRIT SENIOR LIVING			1	100%	1
INNOVATIVE HEALTH DIAGNOSTIC OF CALIFORNIA			1	100%	1
CVS PHARMACY INC DBA CVS PHARMACY #10227		1			1
INTERNATIONAL MEDICAL LABORATORY		1			1
INTERMOUNTAIN MEDICAL CENTER			1	100%	1
JEFFERSON COUNTY HEALTH DEPARTMENT-MONTICELLO		1			1
KENTUCKY CABINET FOR HEALTH AND FAMILY SERVICES			1	100%	1
KANSAS DEPARTMENT OF HEALTH			1	100%	1
KETTERING MEDICAL CENTER			1	100%	1
CQUENTIA NGS, LLC			1	100%	1
KEY WEST BRANCH MEDICAL CLINIC			1	100%	1
KANA MEDICAL			1	100%	1
CRESTWOOD MEDICAL CENTER		1			1
JEFFERSON WASHINGTON TOWNSHIP HOSPITAL		1			1
JOHN D. ARCHBOLD MEMORIAL HOSPITAL			1	100%	1
CRESTVIEW REHABILITATION CENTER			1	100%	1
JS HEALTHCARE			1	100%	1
LAWRENCE GENERAL HOSPITAL			1	100%	1
MD NOW URGENT CARE CENTER INC.			1	100%	1
MD ANDERSON			1	100%	1
MDS PHARMA SERVICES		1			1
CHP COVID-19 (TX)			1	100%	1
CHRISTIANA HOSPITAL		1			1
MCH PHYSICIANS GROUP			1	100%	1
Masonic Medical Research Institute			1	100%	1
MARYLAND DEPARTMENT OF HEALTH AND MENTAL HYGIENE-LABORATORIES			1	100%	1
CITRUS PARK			1	100%	1
MC DIAGNOSTIC OF CONNECTICUT PC #459		1			1
MAYO CLINIC LABS			1	100%	1
MEDCOMP SCIENCES, LLC			1	100%	1
MEDONE URGENT CARE			1	100%	1
MEDICAL UNIVERSITY SC HOSPITAL			1	100%	1
CHATSWORTH ASSISTED LIVING COMMUNITY AT PGA NATIONAL			1	100%	1
MEMORIAL HEALTH UNIVERSITY MEDICAL CENTER			1	100%	1
MEDSTAR HEALTH URGENT CARE			1	100%	1
CHESAPEAKE REGIONAL MEDICAL CENTER			1	100%	1
MEDICAL ASSOCIATES OF CARTER		1			1
MEDICAL ARTS LABORATORY			1	100%	1
MEDICAL CENTER OF CENTRAL GEORGIA			1	100%	1
CHIEFLAND MEDICAL CENTER			1	100%	1
MEDICAL CLINIC OF HOUSTON			1	100%	1

Data through Sep 23, 2020 verified as of Sep 24, 2020 at 09:25 AM

Data in this report are provisional and subject to change.

Reporting lab	Inconclusive	Negative	Positive	Percent positive	Tota
MARYLAND DEPARTMENT OF HEALTH AND MENTAL HYGIENE			1	100%	1
LONGWOOD HEALTH AND REHABILITATION CENTER			1	100%	1
LONG ISLAND JEWISH FOREST HILLS HOSPITAL		1			1
Lourdes Hospital			1	100%	1
LOYOLA UNIVERSITY MEDICAL CENTER LABORATORY			1	100%	1
CLIFTON-FINE HOSPITAL LABORATORY		1			1
CLINICAL LABORATORY DEPARTMENT			1	100%	1
COLOR GENOMICS, INC.			1	100%	1
LEESBURG FAMILY MEDICINE		1			1
LEGACY ER & URGENT CARE - FRISCO WEST			1	100%	1
LIFELINK TRANSPLANT INSTITUTE LAB			1	100%	1
LIBERTY HEALTH CENTER			1	100%	1
LUCID DIAGNOSTICS LABS			1	100%	1
MARCO ISLAND HOSPITAL INC D/B/A			1	100%	1
CLEVELAND CLINIC OHIO LABORATORIES			1	100%	1
MARINA DEL REY HOSPITAL LAB			1	100%	1
CLERMONT HEALTH AND REHAB			1	100%	1
MARION COUNTY HEALTH DEPARTMENT			1	100%	1
MAIMONIDES MEDICAL CENTER		1			1
CLIFFORD CHESTER SIMS VA NURSING HOME			1	100%	1
LUMICO LIFE INSURANCE COMPANY		1			1
CLEVELAND TENNESSEE HOSPITAL COMPANY		1			1
MAGNOLIA PEDIATRICS			1	100%	1
MAGNOLIA ADULT, LLC			1	100%	1
DUKE UNIVERSITY POINT OF CARE TESTING PROGRAM			1	100%	1
EAR NOSE AND THROAT ASSOCIATES OF MANATEE, P.A.		1			1
DUKE HEALTH REGIONAL HOSPITAL			1	100%	1
FLORIDA KEYS PED & ADOLES CTR			1	100%	1
FLORIDA HOSPITAL WINTER GARDEN			1	100%	1
FLORIDA HOSPITAL LAKE MARY		1			1
FLORIDA HOSPITAL APOPKA			1	100%	1
EAST TENNESSEE STATE UNIVERSITY		1			1
EAST FL CORE LAB			1	100%	1
FLORIDA HOSPITAL LAB			1	100%	1
EAST BANK HOSPITAL - UNIVERSITY OF MINNESOTA MEDICAL CENTER			1	100%	1
FLORIDA KEYS PED AND ADOLES CTR			1	100%	1
DOCTOR'S WALK-IN CLINIC / QUEST DIAGNOSTICS			1	100%	1
DOCTOR'S IN-HOUSE LAB/COMMUNITY HEALTH CENTERS OF PINELLAS - CLEARWATE			1	100%	1
DOCS URGENT CARE			1	100%	1
GEORGETOWN URGENT CARE			1	100%	1
GEORGE WASHINGTON UNIVERSITY HOSPITAL			1	100%	1
DOCTOR'S IN-HOUSE LAB/COMMUNITY HEALTH CENTERS OF PINELLAS – JOHNNIE R			1	100%	1
DOTHAN PEDIATRIC CLINIC			1	100%	1
DSI LABORATORIES-NAPLES-7TH			1	100%	1
FLORIDA MEDICAL CLINIC - MULTI SPECIALTY CAMPUS			1	100%	1
GAMMA HEALTHCARE, INC		1			1

Data through Sep 23, 2020 verified as of Sep 24, 2020 at 09:25 AM

Data in this report are provisional and subject to change.

GALVESTON COUNTY HEALTH DISTRICT FLORIDA EPIDEMIOLOGY PROGRAM EXPRESSCARE URGENT CARE CENTER EXPRESS LAB LIVINGSTON FALMOUTH BY THE SEA ELMHURST MEMORIAL HOSPITAL FAMILY CARE PARTNERS EXCEL URGENT CARE OF NJ ERDOX 1 ENZO LABS INC ESCAMBIA COUNTY JAIL ESOTERIX GENETIC LABORATORIES ELITE CARE FLORIDA CANCER SPECIALISTS AND RESEARCH EDGAR PRICE FAMILY & CHILDREN HEALTHCARE CENTER ECLRS FLORIDA DEPARTMENT OF HEALTH IN MIAMI DADE COUNTY FITALIFE MEDICAL CENTER FHCP-ORANGE CITY EH FARGO HOSPITAL LABORATORY FINLAY FINLAY 1 ENTER OF THE CARE FHEROR OF THE COUNTY FITALIFE MEDICAL CENTER FHCP-ORANGE CITY EH FARGO HOSPITAL LABORATORY FINLAY 1	1 100%	
EXPRESS LAB LIVINGSTON FALMOUTH BY THE SEA ELMHURST MEMORIAL HOSPITAL FAMILY CARE PARTNERS EXCEL URGENT CARE OF NJ ERDOX 1 ENZO LABS INC ESCAMBIA COUNTY JAIL 1 ESOTERIX GENETIC LABORATORIES 1 ESOTERIC LAB ELITE CARE FLORIDA CANCER SPECIALISTS AND RESEARCH EDGAR PRICE FAMILY & CHILDREN HEALTHCARE CENTER ECLRS FLORIDA DEPARTMENT OF HEALTH PALM BEACH COUNTY FIVALIFE MEDICAL CENTER FHOP-ORANGE CITY EH FARGO HOSPITAL LABORATORY FINLAY 1 EXPRESS LAB LIVINGSTON A 1 EXPRESS LAB LIVINGSTON A 1 ENDA ENDA A 1 ENDA ENDA	1 10070	1
EXPRESS LAB LIVINGSTON FALMOUTH BY THE SEA ELMHURST MEMORIAL HOSPITAL FAMILY CARE PARTNERS EXCEL URGENT CARE OF NJ ERDOX 1 ENDOX 1 ENDOX 1 ENZO LABS INC ESCAMBIA COUNTY JAIL 1 ESOTERIX GENETIC LABORATORIES 1 ESOTERIX GENETIC LABORATORIES 1 ESOTERIC LAB ELITE CARE FLORIDA CANCER SPECIALISTS AND RESEARCH EDGAR PRICE FAMILY & CHILDREN HEALTHCARE CENTER ECLRS FLORIDA DEPARTMENT OF HEALTH PALM BEACH COUNTY FLORIDA DEPARTMENT OF HEALTH IN MIAMI DADE COUNTY FIT4LIFE MEDICAL CENTER FHCP-ORANGE CITY EH FARGO HOSPITAL LABORATORY FINLAY 1	1 100%	1
FALMOUTH BY THE SEA ELMHURST MEMORIAL HOSPITAL FAMILY CARE PARTNERS EXCEL URGENT CARE OF NJ ERDOX 1 ENDOX 1 ENDOX 1 ENZO LABS INC ESCAMBIA COUNTY JAIL 1 ESOTERIX GENETIC LABORATORIES 1 ESOTERIX GENETIC LABORATORIES 1 ESOTERIC LAB ELITE CARE FLORIDA CANCER SPECIALISTS AND RESEARCH EDGAR PRICE FAMILY & CHILDREN HEALTHCARE CENTER ECLRS FLORIDA DEPARTMENT OF HEALTH PALM BEACH COUNTY FLORIDA DEPARTMENT OF HEALTH IN MIAMI DADE COUNTY FIT4LIFE MEDICAL CENTER FHCP-ORANGE CITY EH FARGO HOSPITAL LABORATORY FINLAY 1 ENDOX 1 FINLAY 1	1 100%	1
ELMHURST MEMORIAL HOSPITAL FAMILY CARE PARTNERS EXCEL URGENT CARE OF NJ ERDOX 1 ENZO LABS INC ESCAMBIA COUNTY JAIL 1 ESOTERIX GENETIC LABORATORIES 1 ESOTERIX GENETIC LABORATORIES 1 ESOTERIC LAB ELITE CARE FLORIDA CANCER SPECIALISTS AND RESEARCH EDGAR PRICE FAMILY & CHILDREN HEALTHCARE CENTER ECLRS FLORIDA DEPARTMENT OF HEALTH PALM BEACH COUNTY FLORIDA DEPARTMENT OF HEALTH IN MIAMI DADE COUNTY FIT4LIFE MEDICAL CENTER FHCP-ORANGE CITY EH FARGO HOSPITAL LABORATORY FINLAY 1 EN MINING MEDICAL CENTER FINLAY 1	1 100%	1
EXCEL URGENT CARE OF NJ ERDOX 1 ENZO LABS INC ESCAMBIA COUNTY JAIL 1 ESOTERIX GENETIC LABORATORIES 1 ESOTERIC LAB ELITE CARE FLORIDA CANCER SPECIALISTS AND RESEARCH EDGAR PRICE FAMILY & CHILDREN HEALTHCARE CENTER ECLRS FLORIDA DEPARTMENT OF HEALTH PALM BEACH COUNTY FLORIDA DEPARTMENT OF HEALTH IN MIAMI DADE COUNTY FIT4LIFE MEDICAL CENTER FHCP-ORANGE CITY EH FARGO HOSPITAL LABORATORY FINLAY 1 ENZON 1 1 1 1 1 1 1 1 1 1 1 1 1	1 100%	1
EXCEL URGENT CARE OF NJ ERDOX 1 ENZO LABS INC ESCAMBIA COUNTY JAIL 1 ESOTERIX GENETIC LABORATORIES 1 ESOTERIC LAB ELITE CARE FLORIDA CANCER SPECIALISTS AND RESEARCH EDGAR PRICE FAMILY & CHILDREN HEALTHCARE CENTER ECLRS FLORIDA DEPARTMENT OF HEALTH PALM BEACH COUNTY FLORIDA DEPARTMENT OF HEALTH IN MIAMI DADE COUNTY FIT4LIFE MEDICAL CENTER FHCP-ORANGE CITY EH FARGO HOSPITAL LABORATORY FINLAY 1 1	1 100%	1
ERDOX ENZO LABS INC ESCAMBIA COUNTY JAIL ESOTERIX GENETIC LABORATORIES 1 ESOTERIC LAB ELITE CARE FLORIDA CANCER SPECIALISTS AND RESEARCH EDGAR PRICE FAMILY & CHILDREN HEALTHCARE CENTER ECLRS FLORIDA DEPARTMENT OF HEALTH PALM BEACH COUNTY FLORIDA DEPARTMENT OF HEALTH IN MIAMI DADE COUNTY FIT4LIFE MEDICAL CENTER FHCP-ORANGE CITY EH FARGO HOSPITAL LABORATORY FINLAY 1	1 100%	1
ENZO LABS INC ESCAMBIA COUNTY JAIL 1 ESOTERIX GENETIC LABORATORIES 1 ESOTERIC LAB ELITE CARE FLORIDA CANCER SPECIALISTS AND RESEARCH EDGAR PRICE FAMILY & CHILDREN HEALTHCARE CENTER ECLRS FLORIDA DEPARTMENT OF HEALTH PALM BEACH COUNTY FLORIDA DEPARTMENT OF HEALTH IN MIAMI DADE COUNTY FIT4LIFE MEDICAL CENTER FHCP-ORANGE CITY EH FARGO HOSPITAL LABORATORY FINLAY 1 EN 20 EN 20 FINLAY 1 EN 20 EN 20	1 100%	1
ESCAMBIA COUNTY JAIL ESOTERIX GENETIC LABORATORIES 1 ESOTERIC LAB ELITE CARE FLORIDA CANCER SPECIALISTS AND RESEARCH EDGAR PRICE FAMILY & CHILDREN HEALTHCARE CENTER ECLRS FLORIDA DEPARTMENT OF HEALTH PALM BEACH COUNTY FLORIDA DEPARTMENT OF HEALTH IN MIAMI DADE COUNTY FIT4LIFE MEDICAL CENTER FHCP-ORANGE CITY EH FARGO HOSPITAL LABORATORY FINLAY 1		1
ESOTERIX GENETIC LABORATORIES 1 ESOTERIC LAB ELITE CARE FLORIDA CANCER SPECIALISTS AND RESEARCH EDGAR PRICE FAMILY & CHILDREN HEALTHCARE CENTER ECLRS FLORIDA DEPARTMENT OF HEALTH PALM BEACH COUNTY FLORIDA DEPARTMENT OF HEALTH IN MIAMI DADE COUNTY FIT4LIFE MEDICAL CENTER FHCP-ORANGE CITY EH FARGO HOSPITAL LABORATORY FINLAY 1	1 100%	1
ESOTERIC LAB ELITE CARE FLORIDA CANCER SPECIALISTS AND RESEARCH EDGAR PRICE FAMILY & CHILDREN HEALTHCARE CENTER ECLRS FLORIDA DEPARTMENT OF HEALTH PALM BEACH COUNTY FLORIDA DEPARTMENT OF HEALTH IN MIAMI DADE COUNTY FIT4LIFE MEDICAL CENTER FHCP-ORANGE CITY EH FARGO HOSPITAL LABORATORY FINLAY 1		1
ELITE CARE FLORIDA CANCER SPECIALISTS AND RESEARCH EDGAR PRICE FAMILY & CHILDREN HEALTHCARE CENTER ECLRS FLORIDA DEPARTMENT OF HEALTH PALM BEACH COUNTY FLORIDA DEPARTMENT OF HEALTH IN MIAMI DADE COUNTY FIT4LIFE MEDICAL CENTER FHCP-ORANGE CITY EH FARGO HOSPITAL LABORATORY FINLAY 1		1
FLORIDA CANCER SPECIALISTS AND RESEARCH EDGAR PRICE FAMILY & CHILDREN HEALTHCARE CENTER ECLRS FLORIDA DEPARTMENT OF HEALTH PALM BEACH COUNTY FLORIDA DEPARTMENT OF HEALTH IN MIAMI DADE COUNTY FIT4LIFE MEDICAL CENTER FHCP-ORANGE CITY EH FARGO HOSPITAL LABORATORY FINLAY 1	1 100%	1
EDGAR PRICE FAMILY & CHILDREN HEALTHCARE CENTER ECLRS FLORIDA DEPARTMENT OF HEALTH PALM BEACH COUNTY FLORIDA DEPARTMENT OF HEALTH IN MIAMI DADE COUNTY FIT4LIFE MEDICAL CENTER FHCP-ORANGE CITY EH FARGO HOSPITAL LABORATORY FINLAY 1	1 100%	1
ECLRS FLORIDA DEPARTMENT OF HEALTH PALM BEACH COUNTY FLORIDA DEPARTMENT OF HEALTH IN MIAMI DADE COUNTY FIT4LIFE MEDICAL CENTER FHCP-ORANGE CITY EH FARGO HOSPITAL LABORATORY FINLAY 1	1 100%	1
FLORIDA DEPARTMENT OF HEALTH PALM BEACH COUNTY FLORIDA DEPARTMENT OF HEALTH IN MIAMI DADE COUNTY FIT4LIFE MEDICAL CENTER FHCP-ORANGE CITY EH FARGO HOSPITAL LABORATORY FINLAY 1	1 100%	1
FLORIDA DEPARTMENT OF HEALTH IN MIAMI DADE COUNTY FIT4LIFE MEDICAL CENTER FHCP-ORANGE CITY EH FARGO HOSPITAL LABORATORY FINLAY 1	1 100%	1
FIT4LIFE MEDICAL CENTER FHCP-ORANGE CITY EH FARGO HOSPITAL LABORATORY FINLAY 1	1 100%	1
FHCP-ORANGE CITY EH FARGO HOSPITAL LABORATORY FINLAY 1	1 100%	1
EH FARGO HOSPITAL LABORATORY FINLAY 1	1 100%	1
FINLAY 1	1 100%	1
	1 100%	1
		1
FIRST QUALITY LABORATORY	1 100%	1
FIRST CHOICE MEDICAL PC	1 100%	1
DMC UNIVERSITY LABORATORIES 1		1
DALLAS MEDICAL CENTER	1 100%	1
DE TAR HOSPITAL	1 100%	1
HOLYOKE MEDICAL CENTER	1 100%	1
CVS/PHARMACY #17637 1		1
HORIZON MEDICAL CENTER	1 100%	1
HILTON HEAD HOSPITAL/INPATIENT	1 100%	1
HENRY FORD WEST BLOOMFIELD HOSPITAL	1 100%	1
HENRICO DOCTOR'S LABORATORY	1 100%	1
HIGHLANDS CLINICAL LABORATORY	1 100%	1
HILLVIEW LABORATORY	1 100%	1
DELAWARE DIAGNOSTICS LABS	1 100%	1
HOUSTON HEALTH DEPARTMENT - BUREAU OF LABORATORY SERVICES	1 100%	1
CVS UT2297068CV SALT LAKE CITY 1		1
INDIAN RIVER CLINICAL LABORATORY, INC. 1		1
INFECTION CONTROL DEPT	1 100%	1
INNOVATIVE COVID-DIVERSEY	1 100%	1
CVS PHARMACY, INC DBA CVS/PHARMACY #00988		1
IN & OUT URGENT CARE METAIRIE	1 100%	1
HYDE PARK MEDICAL CENTER 1		1
CVS/PHARMACY #12000 1		

Data through Sep 23, 2020 verified as of Sep 24, 2020 at 09:25 AM

Data in this report are provisional and subject to change.

Reporting lab	Inconclusive	Negative	Positive	Percent positive	Total
IGENEX INC		1			1
CVS/PHARMACY # 07762		1			1
ILLINOIS DEPT OF PUBLIC HEALTH LABS			1	100%	1
DELTON HEALTH CARE			1	100%	1
DHEC - S.C PUBLIC HEALTH LAB			1	100%	1
GSM OCED Subsection			1	100%	1
GWINNETT MEDICAL CENTER			1	100%	1
HANCOCK REGIONAL HOSPITAL		1			1
HACKENSACK UNIVERSITY MEDICAL CENTER		1			1
GROVES CENTER			1	100%	1
GLOBAL CENTRAL LABS AT PPD		1			1
GIFFORD MEMORIAL HOSPITAL		1			1
GOLDING-GRANADO MEDICAL ASSOCIATES		1			1
GREENTREE MEDICAL CENTER			1	100%	1
GRAND VIEW HOSPITAL			1	100%	1
HARDIN MEMORIAL HOSPITAL - HEARTLAND PATHOLOGY CONSULTANTS			1	100%	1
HEALTH NETWORK LABORATORIES		1			1
DESERT HOSPITAL/CPHU CLINICAL LABORATORY			1	100%	1
DERMDX, DIV OF AURORA DIAGNOSTICS/BERNHARDT LAB		1			1
DEPARTMENT OF HEALTH AND HUMAN SERVICES DIVISION OF BEHAVIORAL HEALTH		1			1
HEARTLAND REGIONAL MEDICAL CENTER		1			1
HEALTH CENTERS AT BRENTWOOD			1	100%	1
HAVASU REGIONAL MEDICAL CENTER			1	100%	1
HARLEM HOSPITAL CENTER		1			1
HAWAII DEPARTMENT OF HEALTH LAB			1	100%	1
HEALTH ALLIANCE			1	100%	1
HEALGEN SCIENTIFIC			1	100%	1
CHARLOTTE CHD PORT CHARLOTTE		1			1
PROPATH			1	100%	1
PROGENESIS INC			1	100%	1
BASCOM PALMER-MICRO LAB			1	100%	1
BARBARA O'REILLY MD PA		1			1
BARDMOOR LABORATORY			1	100%	1
PRISMA HEALTH TUOMEY LABORATORY			1	100%	1
PRACTITIONERS IN MOTION			1	100%	1
POUDRE VALLEY HOSPITAL			1	100%	1
PRIME CARE FAMILY MEDICINE			1	100%	1
PRIMEX CLINICAL LABORATORIES INC			1	100%	1
PRIMECARE OF DOTHAN-DALEVILLE CLINIC		1			1
BAPTIST OUTPATIENT SERVICES			1	100%	1
REFERENCE LABORATORY			1	100%	1
BAPTIST ER TOWN CTR			1	100%	1
BABTIST HOSPITAL			1	100%	1
REGIONAL MEDICAL LABORATORY			1	100%	1
REGIONAL MEDICAL CENTER BAYONET POINT			1	100%	1
BAPTIST HEALTH			1	100%	1

Data through Sep 23, 2020 verified as of Sep 24, 2020 at 09:25 AM

Data in this report are provisional and subject to change.

Reporting lab	Inconclusive	Negative	Positive	Percent positive	Total
QUEST DIAGNOSTICS INC		1			1
QUEST - HOUSTON LAB			1	100%	1
QUEST DIAGNOSTICS-WEST HILLS		1			1
BAPTIST HEALTH EXPRESS CARE AT KEY BISCAYNE			1	100%	1
BAPTIST HEALTH LEXINGTON			1	100%	1
PORT SAINT JOHN FAMILY PRACTICE			1	100%	1
BAYONET POINT HOSPITAL LAB			1	100%	1
PATHOLOGY REFERENCE LAB LLC			1	100%	1
BAYLOR COLLEGE OF MEDICINE			1	100%	1
PEACHEALTH LABORATORIES		1			1
PEACEHEALTH LABORATORIES			1	100%	1
PATHGROUP LABS, LLC			1	100%	1
PARADIGM LABORATORIES			1	100%	1
BAYSTATE MEDICAL CENTER			1	100%	1
PARAMOUNT WALK-IN CLINIC			1	100%	1
BAYSHORE LABORATORY			1	100%	1
PARKWAY REGIONAL MEDICAL CENTER LAB			1	100%	1
PEDIATRIC ASSOCIATES - JACKSONVILLE			1	100%	1
PINNACLE DIALYSIS		1			1
PINELLAS PARK HEALTH CENTER - PINELLAS CHD			1	100%	1
PLANT CITY PEDIATRICS		1			1
POMONA VALLEY COMMUNITY HOSPITAL			1	100%	1
BAYCARE OUTREACH LAB			1	100%	1
PINELLAS CHD - CLEARWATER			1	100%	1
PENINSULA REGIONAL MED CTR LAB			1	100%	1
PEDIATRIC HEALTHCARE ALLIANCE			1	100%	1
PERDIDO URGENT CARE			1	100%	1
BAYFRONT HEALTH DADE CITY			1	100%	1
PHYSICIANS IMMEDIATE CARE ELGIN			1	100%	1
AVERA ST. MARY'S HOSPITAL			1	100%	1
SILVERMAN			1	100%	1
SIGNATURE CARE MIDLAND			1	100%	1
SKIPPACK MEDICAL LAB			1	100%	1
SMITH KLINE			1	100%	1
SKY RIDGE MEDICAL CENTER - MICRO			1	100%	1
APS-SUMMIT CARE PHARMACY, LLC DBA OMNICARE		1			1
ARIZONA STATE LABORATORY			1	100%	1
SEA LEVEL LABS			1	100%	1
SELF REGIONAL HEALTHCARE			1	100%	1
SHARON REGIONAL MEDICAL CENTER			1	100%	1
SHAMRA MEDICAL LABORATORY			1	100%	1
SMITH NORTHVIEW HOSPITAL LAB			1	100%	1
SPECTRUM ADVANCED TECHNOLOGY LABORATORY			1	100%	1
SPECIALTY DRUG TESTING			1	100%	1
SPECTRUM LABORATORY			1	100%	1
SPRING HILL REGIONAL HOSPITAL			1	100%	1

Data through Sep 23, 2020 verified as of Sep 24, 2020 at 09:25 AM

Data in this report are provisional and subject to change.

Reporting lab	Inconclusive	Negative	Positive	Percent positive	Total
SPINE & PAIN CONSULTANT PLLC		1			1
SPARTANBURG REGIONAL MEDICAL CENTER			1	100%	1
SOUTH LAKE FAMILY HEALTH CENTER			1	100%	1
SOFTLAB			1	100%	1
ANGEL KIDS PEDIATRICS- NORMANDY LOCATION		1			1
SOUTHWEST REGIONAL PCR LABORATORY			1	100%	1
SOUTHWEST FLORIDA DIVISION LAB			1	100%	1
SCRIPPS CLINIC MEDICAL			1	100%	1
RIVIERA BEACH HEALTH CENTER LAB			1	100%	1
RIVERSIDE METHODIST HOSPITAL LAB			1	100%	1
AUSTIN REGIONAL CLINIC MICROBIOLOGY LAB			1	100%	1
SACRED HEART MEDICAL GROUP			1	100%	1
AUGUSTA HEALTH CLINICAL LABORATORY			1	100%	1
RIVERSIDE COUNTY PUBLIC HEALTH LABORATORY			1	100%	1
RENOWN REGIONAL MEDICAL CENTER			1	100%	1
REMISE OCCUPATIONAL HEALTH SOLUTIONS INC			1	100%	1
RHEA MEDICAL CENTER		1			1
RIDGEWOOD DIAGNOSTIC LABORATORY			1	100%	1
RHODE ISLAND DEPARTMENT OF HEALTH			1	100%	1
ATHENS LIMESTONE HOSPITAL		1			1
SCIENCE CARE			1	100%	1
SARKIS CLINICAL TRIALS			1	100%	1
SCIENTIA DIAGNOSTICS			1	100%	1
ARKANSAS DEPARTMENT OF HEALTH			1	100%	1
SCIENTIFIC LABORATORY COMPANY		1			1
ASCENSION ST. MICHAEL'S HOSPITAL LAB			1	100%	1
SAINT JOSEPHS HOSPITAL OF ATLANTA			1	100%	1
SAINT BARNABAS MEDICAL CENTER		1			1
SANFORD MOBILE LAB PGA TOUR		1			1
SANTA MONICA CA-UCLA MC			1	100%	1
SANFORD PGA CH BUFFALO RIDGE SPRINGS		1			1
CARITHERS PEDIATRIC GROUP			1	100%	1
MORTON PLANT			1	100%	1
CAREWELL URGENT CARE FITCHBURG			1	100%	1
CAREWELL JW - WORCESTER LNC			1	100%	1
MOSAIC MEDICAL CENTER MARYVILLE			1	100%	1
MONROE COUNTY HEALTH DEPARTMENT			1	100%	1
CATHOLIC HEALTH SYSTEM DEPT LABORATORY		1			1
MIZELL MEMORIAL HOSPITAL			1	100%	1
CAROMONT HEALTH			1	100%	1
MONMOUTH MEDICALC ENTER		1			1
CAROLINAS HEALTHCARE SYSTEM LAB			1	100%	1
Mt Sinai Aventura			1	100%	1
NDX-CORE LAB			1	100%	1
CAREFAST MURABELLA		1			1
NEIGHBORCARE PHARMACY SERVICES		1			1

Data through Sep 23, 2020 verified as of Sep 24, 2020 at 09:25 AM

Data in this report are provisional and subject to change.

Reporting lab	Inconclusive	Negative	Positive	Percent positive	Total
NEW YORK CITY DEPARTMENT OF HEALTH			1	100%	1
NEW GEN LABS			1	100%	1
CARENOW URGENT CARE - LAKE MARY			1	100%	1
CAREWELL 203			1	100%	1
MUNSON MEDICAL CENTER			1	100%	1
NATIONAL JEWISH HEALTH			1	100%	1
NAVAL MEDICAL CENTER			1	100%	1
NAVAL BRANCH MEDICAL CLINIC			1	100%	1
MISSOURI DEPARTMENT OF HEALTH AND SENIOR SERVICES - STATE PH LAB		1			1
MERITER LABORATORIES			1	100%	1
MERCYONE DES MOINES MEDICAL CENTER			1	100%	1
MERITUS MEDICAL CENTER			1	100%	1
MHS LAB		1			1
METRO HEALTH HOSPITAL LABORATORY		1			1
MERCY MEDICAL CENTER			1	100%	1
CENTRAL FLORIDA PEDIATRICS			1	100%	1
CFCH - FROSTPROOF			1	100%	1
CENTRAL DUPAGE HOSPITAL			1	100%	1
MERCY HEALTH LAB			1	100%	1
MERCY - NORTH IOWA			1	100%	1
MIAMI BEACH URGENT CARE			1	100%	1
MINUTECLINIC DIAGNOSTIC OF VIRGINIA, LLC #10454		1			1
CEDARS-SINAI MEDICAL CENTER			1	100%	1
MINUTECLINIC DIAGNOSTICS MEDICAL GROUP		1			1
MISSION HOSPITAL			1	100%	1
CBC LAB			1	100%	1
CELEBRATION HOSPITAL			1	100%	1
MID FLORIDA CLINICAL LABORATORY			1	100%	1
CENTRA CARE DR. PHILLIPS			1	100%	1
MID FLORIDA COMMUNITY SERVICES			1	100%	1
MINUTE CLINIC DIAGNOSTIC OF VIRGINIA		1			1
MILFORD REGIONAL HOSPITAL			1	100%	1
NEW YORK PRESBYTERIAN HOSPITAL			1	100%	1
OHIO DEPARTMENT OF HEALTH			1	100%	1
OCEAN MEDICAL CENTER		1			1
OMNICARE PHARMACY OF TEXAS 1, LP		1			1
BIOMERIEUX			1	100%	1
ONPOINT URGENT CARE			1	100%	1
OCALA FAMILY MEDICAL CENTER		1			1
NORTON HEALTHCARE			1	100%	1
BLOOD SYSTEMS LABORATORIES			1	100%	1
NOT GIVEN			1	100%	1
OAKWOOD HOSPITAL - SOUTHSHORE			1	100%	1
NOVANT HEALTH PRESBYTERIAN			1	100%	1
ORANGE COUNTY HEALTH DEPARTMENT		1			1
PALM SPRINGS GENERAL HOSPITAL			1	100%	1

Data through Sep 23, 2020 verified as of Sep 24, 2020 at 09:25 AM

Data in this report are provisional and subject to change.

Reporting lab	Inconclusive	Negative	Positive	Percent positive	Total
BEAUMONT REFERENCE LABORATORY			1	100%	1
PALMETTO PRIMARY CARE PHYSICIANS			1	100%	1
BEAUFORT MEMORIAL			1	100%	1
BEAUMONT HOSPITAL, GROSSE POINTE			1	100%	1
BELLIN HEALTH LAB			1	100%	1
BIODORON LABORATORIES			1	100%	1
ORANGE COUNTY HEALTH DEPT			1	100%	1
ORMC-ARDEN/EOI			1	100%	1
BERKSHIRE MEDICAL CENTER			1	100%	1
OXY-GENLAB			1	100%	1
NORTHWEST FLORIDA CLINICAL LAB			1	100%	1
BROOKSVILLE REGIONAL HOSPITAL			1	100%	1
NEW YORK STATE ELR - ST BARNABAS HOSPITAL		1			1
NEW YORK UNIVERSITY MEDICAL CENTER			1	100%	1
BRANDON REGIONAL EMERGENCY CTR			1	100%	1
BRISTOL REGINAL MEDICAL CENTER			1	100%	1
NEW YORK STATE ELR - MONTEFIORE MEDICAL CENTER LABORATORIES - WEILER			1	100%	1
NEW YORK STATE ELR - FLUSHING HOSPITAL MEDICAL CENTER		1			1
CANDLER HOSPITAL			1	100%	1
CALIFORNIA PUBLIC HEALTH LABORATORY			1	100%	1
CAH ACQUISITION COMPANY 11 LLC			1	100%	1
NEW YORK STATE ELR - MERCY MEDICAL CENTER		1			1
BRANDON OUTREACH CLINIC			1	100%	1
NORTH RIVER FAMILY HEALTH CENTER			1	100%	1
BLUFFTON HEALTH CENTER			1	100%	1
BLUEWATER TOXICOLOGY			1	100%	1
NORTHSIDE HOSPITAL DULUTH			1	100%	1
NORTH SHORE MEDICAL CENTER - SALEM HOSPITAL			1	100%	1
BMC/JACSONVILLE		1			1
NORDX			1	100%	1
BOULDER COMMUNITY HOSPITAL			1	100%	1
NORTH BROWARD MEDICAL CENTER			1	100%	1
BOSTON MEDICAL CENTER			1	100%	1
NORTH CAROLINA STATE LABORATORY OF PUBLIC HEALTH, SPECTRUM LAB NETWORK			1	100%	1
Total	41,374	6,356,072	892,098	12%	7,289,544