COVID-19: summary of persons monitored, persons tested, and cases

Data through Sep 4, 2020 verified as of Sep 5, 2020 at 09:25 AM

Data in this report are provisional and subject to change.

Monitored persons: people the Florida Department of Health was notified of for possible monitoring because they are a contact of a case, traveled from China, or were identified by the Centers for Disease Control and Prevention (CDC) as a part of a airline/ship contact investigation

Total reports	216,590
Total persons of high, medium, or unknown risk	212,931
High/medium/unknown risk still being monitored	15.231

Persons tested: includes PCR and antigen test results received by the Department of Health from the state public health laboratory (BPHL), as well as commercial and hospital laboratories

·		
	Florida residents	Non-Florida residents
Total tested	4,750,980	19,896
Positive	636,653	7,214
Negative	4,107,282	12,658
Inconclusive	7,045	24
Awaiting testing	3,548	29
Cumulative percent positivity (based on positive and negative results from	13.42%	36.30%
March 1 - present)	13.42%	30.30%

March 1 - present)

_						
	Cases: people with positive PCR or antigen test re	sult				
	Total cases	643,867				
	Florida residents	636,653				
	Non-Florida residents	7,214				
	Type of testing					
	Florida residents	636,653				
	Positive by BPHL/CDC	22,817				
	Positive by commercial/hospital lab	613,836				
	PCR positive	626,376				
	Antigen positive	10,277				
	Non-Florida residents	7,214				
	Positive by BPHL/CDC	245				
	Positive by commercial/hospital lab	6,969				
	PCR positive	6,888				
	Antigen positive	326				
	Characteristics					
	Florida residents hospitalized	39,912				
	Florida resident deaths	11,811				
	Non-Florida resident deaths	152				
	Hospitalized counts include anyone who was hospitalized at some point during their illness. It does not reflect the number of people currently hospitalized.					
	More information on deaths identified through death certificate data is					

available on the National Center for Health Statistics website at www.cdc.gov/nchs/nvss/vsrr/COVID19/index.htm.

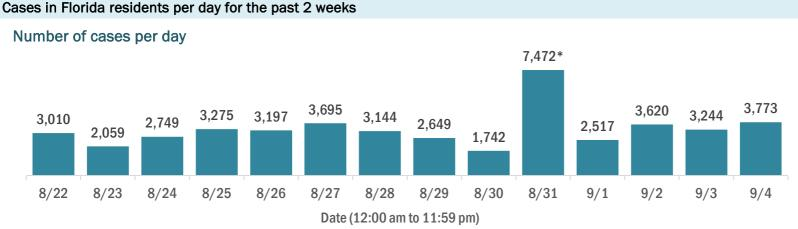
Risk factors for Florida residents	
Traveled	4,932
Contact with a known case	215,089
Traveled and contact with a known case	5,236
Neither	411,396
No travel and no contact	76,756
Travel is unknown	247,790
Contact is unknown	153,127
Contact is pending	164,661

Travel can be unknown and contact can be unknown or pending for the same case, these numbers will sum to more than the "neither" total.

COVID-19: cases and laboratory testing over time

Data through Sep 4, 2020 verified as of Sep 5, 2020 at 09:25 AM

Data in this report are provisional and subject to change.



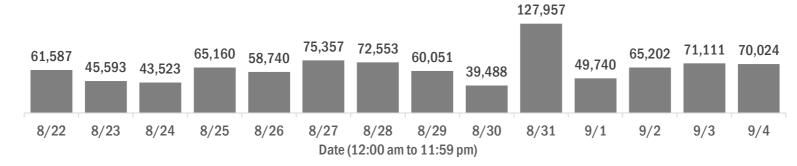
* Includes a one-time historical data submission of 3,808 cases from a large laboratory. The number of new cases on 8/31 excluding the historical data submission was 3,664. See graph on next page for excess cases by specimen collection date.

Median age of cases by day 43 43 41 39 38 38 36 8/29 8/22 8/24 8/26 8/27 8/23 8/25 8/28 8/30 8/31 9/1 9/2 9/3 9/4 Date (12:00 am to 11:59 pm)

Laboratory testing for Florida residents over the past 2 weeks

Number of Florida residents tested per day

These counts include the number of people for whom the Department received PCR or antigen laboratory results by day. People tested on multiple days will be included for each day a new result was received. A person is only counted once for each day they are tested, regardless of whether multiple specimens are tested or multiple results are received.



Number and percent of Florida residents with positive test results

The percent of positive results ranged from 6.95% to 11.35% over the past 2 weeks and was 8.04% yesterday.

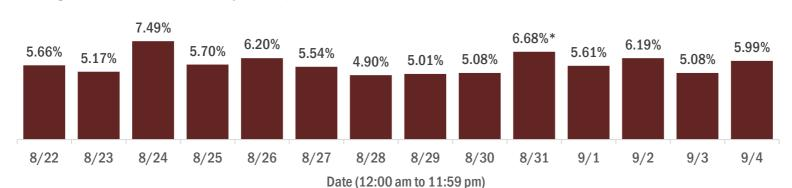
These counts include the number of people for whom the Department received PCR or antigen laboratory results by day. People tested on multiple days will be included for each day a new result was received. A person is only counted once for each day they are tested, regardless of whether multiple specimens are tested or multiple results are received. If a person has a positive specimen and a negative specimen in the same day, only the positive result is counted.



Percent positivity for new cases in Florida residents

The percent of positive results ranged from 4.90% to 7.49% over the past 2 weeks and was 5.99% yesterday.

This percent is the number of people who test PCR- or antigen-positive for the first time divided by all the people tested that day, excluding people who have previously tested positive.

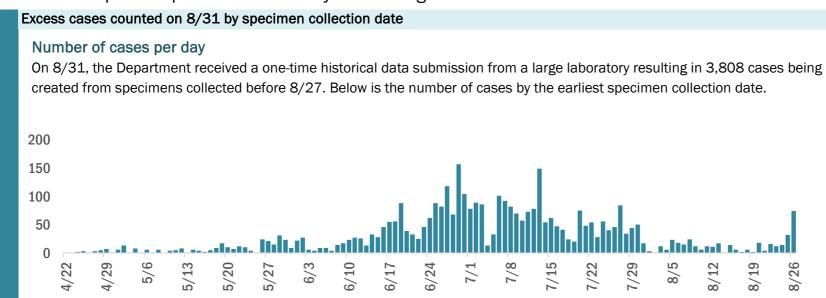


* Includes a one-time historical data submission from a large laboratory. The percent positivity on 8/31 excluding the historical data submission was 5.59%. See graph on next page for excess cases by specimen collection date.

COVID-19: cases and laboratory testing over time

Data through Sep 4, 2020 verified as of Sep 5, 2020 at 09:25 AM

Data in this report are provisional and subject to change.



Date (12:00 am to 11:59 pm)

Data through Sep 4, 2020 verified as of Sep 5, 2020 at 09:25 AM

Data in this report are provisional and subject to change.

Age group	Cases		Hospitaliz	ations	Dea	ths
0-4 years	10,873	2%	249	1%	0	0%
5-14 years	26,509	4%	226	1%	4	0%
15-24 years	96,080	15%	1,008	3%	29	0%
25-34 years	119,094	19%	2,264	6%	81	1%
35-44 years	103,846	16%	3,435	9%	213	2%
45-54 years	101,744	16%	5,084	13%	482	4%
55-64 years	83,251	13%	7,037	18%	1,269	11%
65-74 years	48,592	8%	7,821	20%	2,480	21%
75-84 years	28,068	4%	7,354	18%	3,417	29%
85+ years	16,479	3%	5,428	14%	3,836	32%
Unknown	2,117	0%	6	0%	0	0%
Total	636,653		39,912		11,811	

Gender	Cases	
Female	326,072	51%
Male	306,472	48%
Unknown	4,109	1%
Total	636,653	

Ethnicity	Cases		Hospitaliz	zations	Dea	ths
Hispanic	183,499	29%	11,972	30%	2,951	25%
Non-Hispanic	245,111	38%	25,362	64%	7,684	65%
Unknown	208,043	33%	2,578	6%	1,176	10%
Total	636,653		39,912		11,811	

Race and ethnicity	Cases		Hospitaliz	zations	Dea	ths
White	273,420	43%	23,953	60%	7,929	67%
Hispanic	120,275	19%	8,419	21%	2,279	19%
Non-Hispanic	131,669	21%	14,604	37%	5,177	44%
Unknown	21,476	3%	930	2%	473	4%
Black	99,007	16%	9,590	24%	2,278	19%
Hispanic	4,617	1%	413	1%	80	1%
Non-Hispanic	84,746	13%	8,872	22%	2,093	18%
Unknown	9,644	2%	305	1%	105	1%
Other race	83,659	13%	4,832	12%	982	8%
Hispanic	42,585	7%	2,797	7%	493	4%
Non-Hispanic	25,307	4%	1,763	4%	373	3%
Unknown	15,767	2%	272	1%	116	1%
Unknown race	180,567	28%	1,537	4%	622	5%
Hispanic	16,022	3%	343	1%	99	1%
Non-Hispanic	3,389	1%	123	0%	41	0%
Unknown	161,156	25%	1,071	3%	482	4%
Total	636,653		39,912		11,811	

Hospitalization counts include anyone who was hospitalized at some point during their illness. It does not reflect the number of people currently hospitalized. **Other race** includes any person with a race of American Indian/Alaskan native, Asian, native Hawaiian/Pacific Islander, or other.

COVID-19: deaths in Florida residents and staff of long-term care facilities

Data through Sep 4, 2020 verified as of Sep 5, 2020 at 09:25 AM

Data in this report are provisional and subject to change.

For current cases in residents or staff of long-term care facilities, please visit: https://floridahealthcovid19.gov/

	rooldonto or otali or ioi	ig torin oaro i	domado, pidado vic	. ,,		6,		
County	Deaths		County	Deaths		County	Deaths	
Dade	731	15%	Indian River	54	1%	Nassau	9	0%
Palm Beach	502	10%	Jackson	53	1%	Gadsden	8	0%
Pinellas	469	10%	Clay	46	1%	Calhoun	7	0%
Broward	362	7%	Suwannee	46	1%	Gilchrist	7	0%
Hillsborough	264	5%	Hernando	44	1%	Lafayette	6	0%
Polk	247	5%	Okaloosa	43	1%	Jefferson	4	0%
Lee	237	5%	Osceola	43	1%	Baker	3	0%
Brevard	141	3%	St. Johns	28	1%	Taylor	3	0%
St. Lucie	128	3%	Highlands	23	0%	Bradford	2	0%
Sarasota	126	3%	Bay	19	0%	Hardee	2	0%
Manatee	122	2%	Citrus	19	0%	Holmes	2	0%
Seminole	118	2%	Hendry	19	0%	Desoto	1	0%
Duval	111	2%	Sumter	17	0%	Flagler	1	0%
Volusia	105	2%	Alachua	15	0%	Gulf	1	0%
Marion	100	2%	Leon	15	0%	Levy	1	0%
Escambia	91	2%	Walton	13	0%	Monroe	1	0%
Orange	90	2%	Columbia	12	0%	Total	4,931	
Pasco	87	2%	Putnam	12	0%			
Collier	83	2%	Santa Rosa	12	0%			
Martin	75	2%	Washington	12	0%			
Lake	61	1%	Madison	10	0%			
Charlotte	58	1%	Okeechobee	10	0%			

Note: cases are summarized by the county of usual residence. Residents and staff may be cases associated with facilities that are not in their county of usual residence, resulting in cases being included below for counties that do not have facilities with known cases.

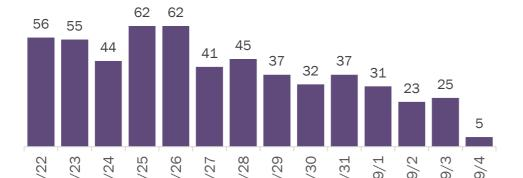
COVID-19: cases in Florida residents who have died

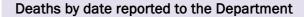
Data through Sep 4, 2020 verified as of Sep 5, 2020 at 09:25 AM

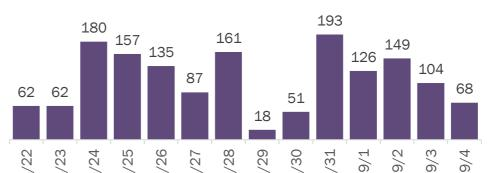
Data in this report are provisional and subject to change.

Demographics for all identified COVID-19 deaths: 11,811

Deaths by date of death





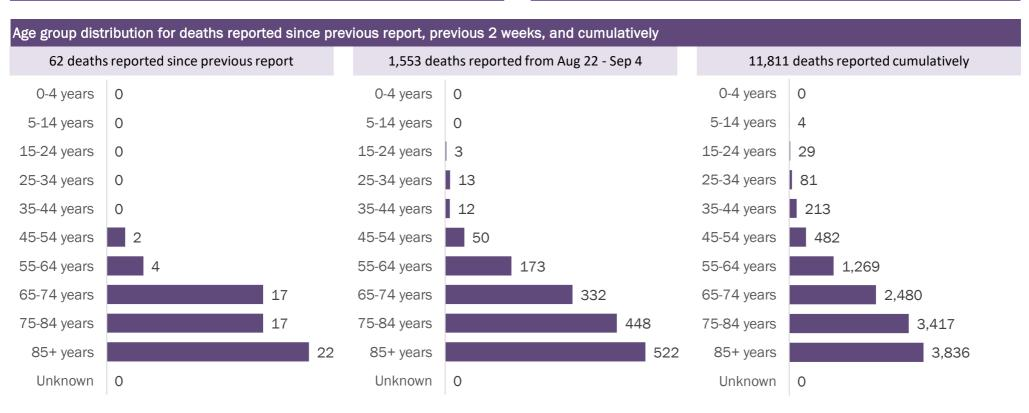


Median age: 79 years						
Age group	Deaths	Cases	Case fatality rate	Mortality rate per 100,000 population		
0-4 years	0	10,873	0.0%	0.0		
5-14 years	4	26,509	0.0%	0.2		
15-24 years	29	96,080	0.0%	1.2		
25-34 years	81	119,094	0.1%	2.9		
35-44 years	213	103,846	0.2%	8.2		
45-54 years	482	101,744	0.5%	17.3		
55-64 years	1,269	83,251	1.5%	43.9		
65-74 years	2,480	48,592	5.1%	102.2		
75-84 years	3,417	28,068	12.2%	243.3		
85+ years	3,836	16,479	23.3%	664.2		
Unknown	0	2,117	0.0%			
Total	11,811	636,653	1.9%	54.7		

				Mortality rate per
			Case fatality	100,000
Race	Deaths	Cases	rate	population
White	7,929	273,420	2.9%	47.5
Black	2,278	99,007	2.3%	62.3
Other	982	83,659	1.2%	78.9
Unknown	622	180,567	0.3%	
Total	11,811	636,653	1.9%	54.7

Gender	Deaths	Cases	Case fatality rate	Mortality rate per 100,000 population
Female	5,249	326,072	1.6%	47.5
Male	6,552	306,472	2.1%	62.1
Unknown	10	4,109	0.2%	
Total	11,811	636,653	1.9%	54.7

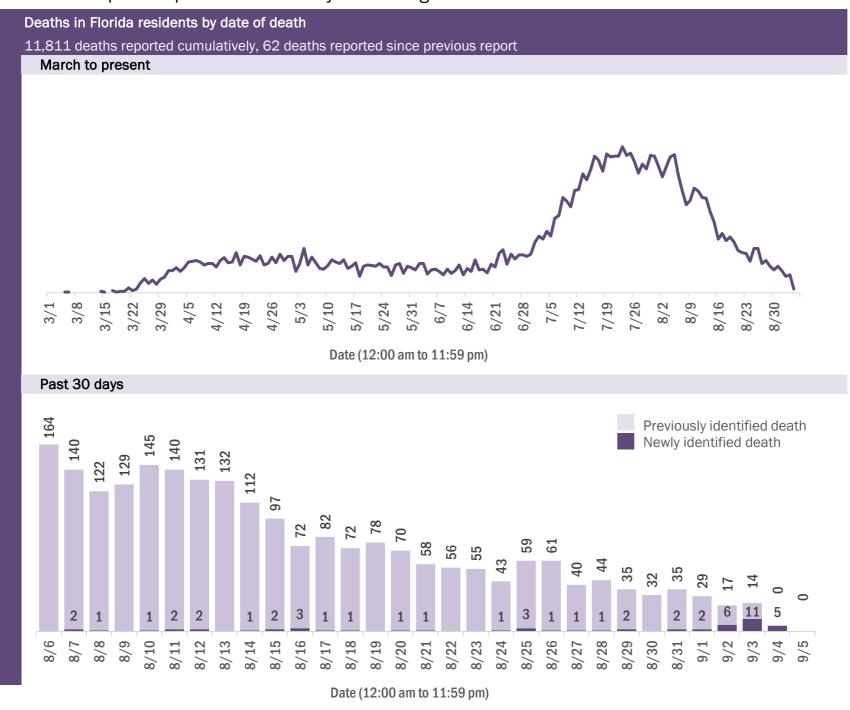
Ethnicity	Deaths	Cases	Case fatality rate	Mortality rate per 100,000 population
Hispanic	2,951	183,499	1.6%	52.0
Non-Hispanic	7,684	245,111	3.1%	48.3
Unknown	1,176	208,043	0.6%	
Total	11,811	636,653	1.9%	54.7



COVID-19: cases in Florida residents who have died

Data through Sep 4, 2020 verified as of Sep 5, 2020 at 09:25 AM

Data in this report are provisional and subject to change.



COVID-19: characteristics of 643,867 cases

Data through Sep 4, 2020 verified as of Sep 5, 2020 at 09:25 AM

Data in this report are provisional and subject to change.

Tables below include cases in Florida residents and non-Florida residents.

All 67 Florida counties have cases:

County FL resident ca	ses	resident			
	FL resident cases		Total cases	resident	death
				deaths	rate
Dade 159,783	25%	1,235	161,018	2,650	1.7%
Broward 72,525	11%	587	73,112	1,215	1.7%
Palm Beach 42,522	7%	383	42,905	1,162	2.7%
Hillsborough 38,081	6%	181	38,262	559	1.5%
Orange 36,547	6%	419	36,966	387	1.1%
Duval 27,243	4%	301	27,544	270	1.0%
Pinellas 20,207	3%	148	20,355	671	3.3%
Lee 18,788	3%	311	19,099	438	2.3%
Polk 17,633	3%	60	17,693	468	2.7%
Collier 11,844	2%	107	11,951	182	1.5%
Escambia 10,461	2%	1,021	11,482	193	1.8%
Osceola 11,383	2%	89	11,472	133	1.2%
Manatee 10,524	2%	109	10,633	266	2.5%
Volusia 9,670	2%	65	9,735	196	2.0%
Marion 8,780	1%	14	8,794	212	2.4%
Seminole 8,291	1%	34	8,325	179	2.2%
Pasco 8,214	1%	53	8,267	183	2.2%
Brevard 7,573	1%	25	7,598	234	3.1%
Leon 7,272	1%	204	7,476	39	0.5%
Sarasota 7,315	1%	63	7,378	216	3.0%
St. Lucie 7,246	1%	26	7,272	244	3.4%
Lake 6,707	1%	47	6,754	129	1.9%
Alachua 5,425	1%	73	5,498	33	0.6%
Bay 5,405	1%	86	5,491	85	1.6%
Santa Rosa 4,848	1%	43	4,891	59	1.2%
St. Johns 4,505	1%	82	4,587	60	1.3%
Martin 4,514	1%	31	4,545	120	2.7%
Okaloosa 4,323	1%	38	4,361	85	2.0%
Clay 4,236	1%	15	4,251	79	1.9%
Columbia 3,416	1%	13	3,429	38	1.1%
Indian River 2,874	0%	20	2,894	104	3.6%
Charlotte 2,771	0%	7	2,778	116	4.2%
Hernando 2,746	0%	18	2,764	99	3.6%
Gadsden 2,514	0%	8	2,522	33	1.3%
Suwannee 2,478	0%	17	2,495	63	2.5%

			Non-FL	Total	FL	FL
County	FL residen	t cases	resident	cases	resident	death
			cases		deaths	rate
Jackson	2,455	0%	23	2,478	67	2.7%
Citrus	2,290	0%	7	2,297	64	2.8%
Sumter	2,012	0%	9	2,021	55	2.7%
Hendry	1,992	0%	2	1,994	39	2.0%
Highlands	1,879	0%	9	1,888	69	3.7%
Putnam	1,840	0%	2	1,842	38	2.1%
Nassau	1,677	0%	117	1,794	24	1.4%
Monroe	1,729	0%	29	1,758	16	0.9%
Walton	1,579	0%	144	1,723	20	1.3%
Desoto	1,519	0%	3	1,522	22	1.4%
Flagler	1,380	0%	13	1,393	15	1.1%
Okeechobee	1,275	0%	4	1,279	20	1.6%
Baker	1,247	0%	1	1,248	6	0.5%
Taylor	1,220	0%	3	1,223	10	0.8%
Lafayette	1,211	0%	0	1,211	10	0.8%
Hardee	1,143	0%	7	1,150	9	0.8%
Unknown	266	0%	829	1,095	0	0.0%
Washington	1,018	0%	11	1,029	17	1.7%
Wakulla	941	0%	6	947	8	0.9%
Levy	931	0%	4	935	7	0.8%
Madison	893	0%	14	907	16	1.8%
Gulf	832	0%	10	842	13	1.6%
Bradford	834	0%	1	835	5	0.6%
Dixie	768	0%	1	769	4	0.5%
Hamilton	706	0%	5	711	7	1.0%
Holmes	664	0%	13	677	5	0.8%
Union	654	0%	0	654	5	0.8%
Calhoun	586	0%	1	587	10	1.7%
Franklin	561	0%	4	565	3	0.5%
Jefferson	504	0%	9	513	6	1.2%
Gilchrist	479	0%	0	479	10	2.1%
Glades	460	0%	0	460	4	0.9%
Liberty	444	0%	0	444	7	1.6%
Total	636,653		7,214	643,867	11,811	1.9%

Data through Sep 4, 2020 verified as of Sep 5, 2020 at 09:25 AM

Data in this report are provisional and subject to change.

City and county	Cases
Miami, Dade	94,356
Orlando, Orange	27,294
Jacksonville, Duval	25,396
Hialeah, Dade	22,991
Tampa, Hillsborough	22,790
Fort Lauderdale, Broward	15,917
Hollywood, Broward West Palm Beach, Palm Beach	13,789 10,702
Homestead, Dade	10,762
Kissimmee, Osceola	9,129
Naples, Collier	8,750
Pensacola, Escambia	8,399
Pompano Beach, Broward	8,393
Saint Petersburg, Pinellas	8,238
Fort Myers, Lee	7,772
Bradenton, Manatee	7,195
Tallahassee, Leon	7,036
Ocala, Marion	6,920
Boca Raton, Palm Beach	5,950
Lake Worth, Palm Beach	5,894
Lakeland, Polk	5,694
Sarasota, Sarasota	5,273
Miramar, Broward	4,691
Cape Coral, Lee	4,407
Gainesville, Alachua	4,356
Port Saint Lucie, St. Lucie	4,262
Miami Gardens, Dade	4,105
Clearwater, Pinellas	4,025
Boynton Beach, Palm Beach	3,816
Lehigh Acres, Lee	3,731
Miami Beach, Dade	3,592
Panama City, Bay	3,504
Winter Haven, Polk	3,402
Lake City, Columbia	3,238
Coral Springs, Broward	3,233
Delray Beach, Palm Beach	2,934
Sunrise, Broward Davie, Broward	2,688 2,663
Milton, Santa Rosa	2,615
Fort Pierce, St. Lucie	2,598
Missing, Broward	2,554
Brandon, Hillsborough	2,463
Riverview, Hillsborough	2,442
Plant City, Hillsborough	2,435
Opa Locka, Dade	2,402
Saint Augustine, St. Johns	2,400
Apopka, Orange	2,318
Doral, Dade	2,307
Immokalee, Collier	2,271
Melbourne, Brevard	2,225
Daytona Beach, Volusia	2,221
Largo, Pinellas	2,146
Stuart, Martin	2,125
North Miami Beach, Dade	2,104
Live Oak, Suwannee	2,078
Plantation, Broward	2,059
Sanford, Seminole	2,048
Vero Beach, Indian River	2,039
Miami Lakes, Dade	2,029

Data through Sep 4, 2020 verified as of Sep 5, 2020 at 09:25 AM

Data in this report are provisional and subject to change.

City and county	Cases
Deerfield Beach, Broward	2,015
Tamarac, Broward	1,992
Saint Cloud, Osceola	1,895
Jupiter, Palm Beach	1,876
Orange Park, Clay	1,861
New Port Richey, Pasco	1,811
Coral Gables, Dade	1,759
Deltona, Volusia	1,739
Weston, Broward	1,696
Clermont, Lake	1,689
Palm Bay, Brevard	1,636
Margate, Broward	1,617 1,566
Palmetto, Manatee Lake Worth Beach, Palm Beach	1,561
Missing, Dade	1,556
Fort Walton Beach, Okaloosa	1,501
Deland, Volusia	1,499
Spring Hill, Hernando	1,468
Cutler Ridge, Dade	1,449
Coconut Creek, Broward	1,424
Port Charlotte, Charlotte	1,420
North Lauderdale, Broward	1,409
Haines City, Polk	1,382
Palm Beach Gardens, Palm Beach	1,374
Hallandale, Broward	1,370
Davenport, Polk	1,370
Arcadia, Desoto	1,343
Altamonte Springs, Seminole	1,333
Winter Park, Orange	1,326
Winter Garden, Orange	1,320
Ocoee, Orange	1,311
Oviedo, Seminole	1,274
Bonita Springs, Lee	1,223
Okeechobee, Okeechobee	1,210
Mayo, Lafayette	1,179
Quincy, Gadsden	1,177
North Miami, Dade	1,177
Land O Lakes, Pasco	1,153
Wesley Changl Passa	1,152 1,151
Wesley Chapel, Pasco Palm Harbor, Pinellas	1,137
Royal Palm Beach, Palm Beach	1,131
Oakland Park, Broward	1,112
Perry, Taylor	1,106
Leesburg, Lake	1,097
Ruskin, Hillsborough	1,092
Valrico, Hillsborough	1,055
Palm Coast, Flagler	1,052
Punta Gorda, Charlotte	1,050
Pinellas Park, Pinellas	1,041
Clewiston, Hendry	1,039
Lutz, Hillsborough	1,033
Pembroke Pines, Broward	989
Longwood, Seminole	970
Seminole, Pinellas	959
Indiantown, Martin	958
Missing, Palm Beach	952
Middleburg, Clay	950
Brooksville, Hernando	937

Data through Sep 4, 2020 verified as of Sep 5, 2020 at 09:25 AM

Data in this report are provisional and subject to change.

	110011100
City and county	Cases
Belle Glade, Palm Beach	924
Century, Escambia	920
Wimauma, Hillsborough	904
Crestview, Okaloosa	880
North Port, Sarasota	875
Palatka, Putnam	874
Bartow, Polk	853
Florida City, Dade	851
Ormond Beach, Volusia	848
Windermere, Orange	842
Carol City, Dade	837
Lynn Haven, Bay	836
Casselberry, Seminole	827
Cantonment, Escambia	819
Cocoa, Brevard	815
Graceville, Jackson	802
Sebring, Highlands	798
Key West, Monroe	798
Kissimmee, Polk	791
Chipley, Washington	788
Auburndale, Polk	784
Jacksonville Beach, Duval	782
Crawfordville, Wakulla	774
Lake Mary, Seminole	759
Crossings, Dade	757
Dade City, Pasco	718
Gulf Breeze, Santa Rosa	712
North Fort Myers, Lee	711
Port Orange, Volusia	709
Tavares, Lake Lake Wales, Polk	707 704
Zephyrhills, Pasco	696
Hudson, Pasco	694
Panama City Beach, Bay	684
Aventura, Dade	670
Port Richey, Pasco	661
Marianna, Jackson	654
Sanderson, Baker	650
Venice, Sarasota	644
Labelle, Hendry	640
Winter Springs, Seminole	632
Loxahatchee, Palm Beach	627
Fernandina Beach, Nassau	619
Navarre, Santa Rosa	613
Tarpon Springs, Pinellas	611
Starke, Bradford	610
Inverness, Citrus	607
Riviera Beach, Palm Beach	606
Saint Johns, St. Johns	595
Mulberry, Polk	594
Seffner, Hillsborough	593
Cooper City, Broward	586
Merritt Island, Brevard	585
Green Cove Springs, Clay	577 576
Everglades National Park, Dade	576
Destin, Okaloosa	569 564
Sarasota, Manatee Avon Park, Highlands	562
Orange City, Volusia	559
orange oity, voidola	559

Data through Sep 4, 2020 verified as of Sep 5, 2020 at 09:25 AM

Data in this report are provisional and subject to change.

City and county	Cases
Maitland, Orange	556
Fleming Island, Clay	550
Ponte Vedra Beach, St. Johns	550
Holiday, Pasco	545
Eustis, Lake	543
Defuniak Springs, Walton	541
Niceville, Okaloosa	535
Missing, Collier	531
Palm City, Martin	529
Santa Rosa Beach, Walton	527
The Villages, Sumter	526
Mount Dora, Lake	525
Madison, Madison	523
Wauchula, Hardee	518
Coconut Grove, Dade	511
Dover, Hillsborough	506
South Bay, Palm Beach	506
Dunedin, Pinellas	502
Dania, Broward	495
	493
Missing, Hillsborough	491
New Smyrna Beach, Volusia	489
Bonifay, Holmes	487
Titusville, Brevard	484
Key Biscayne, Dade Lake Butler, Union	483
	474
Gibsonton, Hillsborough	474
Rockledge, Brevard	_
Groveland, Lake	473
Missing, Duval	473 472
Jasper, Hamilton	472
Wewahitchka, Gulf	
Biscayne Park, Dade	471 470
Havana, Gadsden	468
Parrish, Manatee	457
Chattahoochee, Gadsden Parkland, Broward	456
Cross City, Dixie	452
Lantana, Palm Beach	451
Pahokee, Palm Beach	449
Monticello, Jefferson	449
Estero, Lee	449
El Portal, Dade	447
Hobe Sound, Martin	443
Missing, Orange	437
Moore Haven, Glades	424
Odessa, Hillsborough	422
South Miami, Dade	403
Fellsmere, Indian River	396
Lauderdale Lakes, Broward	392
Pinecrest, Dade	390
	387
Crescent City, Putnam Pace, Santa Rosa	383
Sun City Center, Hillsborough	377
Coral, Dade	373
Palm Springs, Palm Beach	372
Blountstown, Calhoun	371
Debary, Volusia	370
Missing, St. Lucie	370
Coleman, Sumter	370

Data through Sep 4, 2020 verified as of Sep 5, 2020 at 09:25 AM

Data in this report are provisional and subject to change.

unit only is not always received as part of the initia	riodinod
City and county	Cases
Macclenny, Baker	368
Carrabelle, Franklin	367
Missing, Santa Rosa	365
Lithia, Hillsborough	365
Missing, Pasco	365
Wildwood, Sumter	365
Oldsmar, Pinellas	362
Missing, Polk	361
Bristol, Liberty	359
Atlantic Beach, Duval	359
Polk City, Polk	352
Alachua, Alachua	348
Summerfield, Marion	347
Lauderhill, Broward	344
Uleta, Dade	341
Frostproof, Polk	339
Missing, St. Johns	338
Yulee, Nassau	334
North Palm Beach, Palm Beach	332
Belleview, Marion	325
Apollo Beach, Hillsborough	324
Crystal River, Citrus	313
South Miami Heights, Dade	310
Lake Placid, Highlands	309
Williston, Levy	302
Ellenton, Manatee	294
Fort Meade, Polk	293
Missing, Volusia	292
Dunnellon, Marion	289
Bowling Green, Hardee	284
Wilton Manors, Broward	284
Ponte Vedra, St. Johns	283
Callahan, Nassau	283
Sebastian, Indian River	282 280
Trenton, Gilchrist Bushnell, Sumter	277
Homosassa, Citrus	277
Safety Harbor, Pinellas	273
Missing, Hendry	268
Old Town, Dixie	257
Lady Lake, Lake	255
Chiefland, Levy	251
Jensen Beach, Martin	251
Port Saint Joe, Gulf	250
Sneads, Jackson	250
Newberry, Alachua	248
Key Largo, Monroe	247
Missing, Citrus	245
Hilliard, Nassau	243
Malone, Jackson	235
Olympia Heights, Dade	232
Mary Esther, Okaloosa	226
Missing, Hernando	223
Kendall, Dade	219
Mascotte, Lake	218
Missing, Marion	217
Missing, Osceola	217
Shalimar, Okaloosa	213
Edgewater, Volusia	212

Data through Sep 4, 2020 verified as of Sep 5, 2020 at 09:25 AM

Data in this report are provisional and subject to change.

that city is not always received as part of the initial	Houriou
City and county	Cases
Palmetto Bay, Dade	211
Lecanto, Citrus	210
Freeport, Walton	209
Missing, Brevard	207
Lake Alfred, Polk	204
Southwest Ranches, Broward	204
Missing, Madison	204
Sweetwater, Dade	202
Thonotosassa, Hillsborough	199
Missing, Hardee	198
Beverly Hills, Citrus	197
Missing, Seminole	193
Minneola, Lake	190
Missing, Highlands	190
Marathon, Monroe	186
Jacksonville, St. Johns	183
Marco Island, Collier	182
Belle Isle, Orange	182
Bronson, Levy	181
Spring Hill, Pasco	178
Satellite Beach, Brevard	171
Fisher Island, Dade	169
Oakland, Orange	169
West Melbourne, Brevard	167
Citra, Marion	163
Keystone Heights, Clay	162
Cocoa Beach, Brevard	162
Missing, Monroe	160
Missing, Martin	160
Myakka City, Manatee	159
Neptune Beach, Duval	159
Pierson, Volusia	158
Midway, Gadsden	158
Dunnellon, Citrus	158
Sorrento, Lake	156
Nokomis, Sarasota	156
Missing, Sarasota	155
Fort White, Columbia	155
Missing, Nassau	152
Missing, Desoto	150
Lake Park, Palm Beach	150
Glen Saint Mary, Baker	148
Clearwater Beach, Pinellas	146
Missing, Indian River	143
Bell, Gilchrist	143
Jennings, Hamilton	143
Missing, Lake	142
Cottondale, Jackson	141
Missing, Okaloosa	141
Englewood, Charlotte	141
Umatilla, Lake	140
Missing, Pinellas	139
High Springs, Alachua	139
Gulfport, Pinellas	138
De Leon Springs, Volusia	137
Miramar Beach, Walton	137
Jay, Santa Rosa	137
Fruitland Park, Lake	136
Medley, Dade	136

Data through Sep 4, 2020 verified as of Sep 5, 2020 at 09:25 AM

Data in this report are provisional and subject to change.

City and county	Cases
Molino, Escambia	135
Hernando, Citrus	134
Holly Hill, Volusia	132
Missing, Unknown	132
Indialantic, Brevard	130
Tavernier, Monroe	129
Palm Beach, Palm Beach	127
Zolfo Springs, Hardee	127
Silver Springs, Marion	127
Missing, Clay	124
Kenneth City, Pinellas	123
Bunnell, Flagler	121
Golden Beach, Dade	120
Branford, Suwannee	119
Edgewood, Orange	117
Alva, Lee	115
Oxford, Sumter	115
Raiford, Union	115
Englewood, Sarasota	113
Gretna, Gadsden	113
Youngstown, Bay	113
East Palatka, Putnam	110
South Daytona, Volusia	108
Missing, Gulf	108
Missing, Gadsden	107
Missing, Leon	107
Missing, Wakulla	106
Flagler Beach, Flagler	105
Tequesta, Palm Beach	105
Trinity, Pasco	104
Montverde, Lake	103
Weeki Wachee, Hernando	103
Missing, Levy	100
Missing, Jackson	100
Eagle Lake, Polk	99
Missing, Flagler	99
Archer, Alachua	97
Altha, Calhoun	96
Lawtey, Bradford	93
Hawthorne, Alachua	93
Greenwood, Jackson	93
Ocklawaha, Marion	93 93
South Pasadena, Pinellas	93
Dundee, Polk Haverhill, Palm Beach	90
Interlachen, Putnam	90
Rotunda West, Charlotte	89
Apalachicola, Franklin	89
Baker, Okaloosa	88
Mims, Brevard	88
Gotha, Orange	88
Floral City, Citrus	88
Missing, Washington	88
White Springs, Hamilton	87
Chuluota, Seminole	86
O Brien, Suwannee	86
Hiawassee, Orange	84
Cape Canaveral, Brevard	84
Satsuma, Putnam	83
22.30	50

Data through Sep 4, 2020 verified as of Sep 5, 2020 at 09:25 AM

Data in this report are provisional and subject to change.

City and county	Cases
Greenville, Madison	83
Webster, Sumter	82
Fort Myers Beach, Lee	82
Osprey, Sarasota	82
Azalea Park, Orange	81
Geneva, Seminole	81
Missing, Lee	80
Florida State University, Leon	80
Missing, Baker	80
Zellwood, Orange	79
Lake Panasoffkee, Sumter	78
Southport, Bay	78
Missing, Calhoun	78
Missing, Manatee	78
Missing, Bradford	77
Missing, Sumter	77
Vernon, Washington	77
Hastings, St. Johns	76
Melbourne Beach, Brevard	75
Pomona Park, Putnam	73
Bay Harbor Islands, Dade	72
Ave Maria, Collier	71
Missing, Walton	71
Missing, Escambia	70
Grand Island, Lake	69
Reddick, Marion	68
Grand Ridge, Jackson	67
Melrose, Putnam	67
Mcdavid, Escambia	66
Eastpoint, Franklin	66
Avon Park, Polk	66
West Miami, Dade	65
Alford, Jackson	64
Indian Harbour Beach, Brevard	64
Lee, Madison	64
Indian Rocks Beach, Pinellas	63
Missing, Taylor	63
Missing, Okeechobee	62
Wellborn, Suwannee	62
Fountain, Bay	61
Missing, Holmes	60
San Antonio, Pasco	60
Lockhart, Orange	59
Mcalpin, Suwannee	58
Missing, Suwannee	58
Westville, Holmes	57
Surfside, Dade	56
Morriston, Levy	56
Bal Harbour, Dade	54
Islamorada, Monroe	54
Anthony, Marion	54
Elkton, St. Johns	54
Ponce De Leon, Holmes	54
Mangonia Park, Palm Beach	54
Greenacres, Palm Beach	54
Lakewood Ranch, Manatee	53
Missing, Gilchrist	52
Weirsdale, Marion	51
Missing, Bay	51

Data through Sep 4, 2020 verified as of Sep 5, 2020 at 09:25 AM

Data in this report are provisional and subject to change.

City and county	Cases
Bay Lake, Orange	51
Astatula, Lake	51
Atlantis, Palm Beach	50
Seville, Volusia	50
Viera, Brevard	50
Poinciana, Polk	49
Stock Island, Monroe	49
Bokeelia, Lee	47
Center Hill, Sumter	47
Citrus Springs, Citrus	47
Caryville, Washington	47
Celebration, Osceola	47
Micanopy, Alachua	46
Sanibel, Lee	46
Valparaiso, Okaloosa	45
Missing, Dixie	44
Lake Hamilton, Polk	44
Bryceville, Nassau	43
Missing, Liberty	42
Babson Park, Polk	42
Inlet Beach, Walton	42
Howey-In-The-Hills, Lake	41
Eglin Air Force Base, Okaloosa	41
Eatonville, Orange	41
Centerville, Leon	41
Hosford, Liberty	40
Sumterville, Sumter	40
Christmas, Orange	40
Lake Helen, Volusia	40
Steinhatchee, Taylor	39
Hallandale Beach, Broward	39
Laurel Hill, Okaloosa	39
Fern Park, Seminole	39
Juno Beach, Palm Beach	39
Malabar, Brevard	38
Princeton, Dade	38
Fort Mccoy, Marion	37
Cloud Lake, Palm Beach	37
Summerland Key, Monroe	37
Cutler Bay, Dade	37
Missing, Jefferson	36
Welaka, Putnam	36
Lauderdale By The Sea, Broward	35
Lady Lake, Sumter	35
Missing, Franklin	35
Belleair, Pinellas	34
Osteen, Volusia	34
San Mateo, Putnam	33
Missing, Union	33
Flemington, Marion	33
Big Pine Key, Monroe	33 32
Madeira Beach, Pinellas	
Canal Point, Palm Beach Brooker, Bradford	32 31
·	
Greensboro, Gadsden	31
Singer Island, Palm Beach Holt, Okaloosa	31
Astor, Lake	30
Hypoluxo, Palm Beach	30
injpolano, i alili boadii	30

Data through Sep 4, 2020 verified as of Sep 5, 2020 at 09:25 AM

Data in this report are provisional and subject to change.

, , , , , , , , , , , , , , , , , , , ,	
City and county	Cases
Yalaha, Lake	30
The Villages, Lake	30
Destin, Walton	29
Felda, Hendry	29
Missing, Charlotte	29
Bradenton Beach, Manatee	27
Saint James City, Lee	27
Altoona, Lake	26
Naranja, Dade	26
Paisley, Lake	26
Panacea, Wakulla	26
Air Mail Facility, Dade	26
Clarksville, Calhoun	26
Sopchoppy, Wakulla	26
Ochopee, Collier	25
Belleair Beach, Pinellas	25
Patrick Air Force Base, Brevard	25
Grant-Valkaria, Brevard	25
Odessa, Pasco	25
Holmes Beach, Manatee	24
Placida, Charlotte	24
Campbellton, Jackson	24
Missing, Alachua	24
Oak Hill, Volusia	24
Unknown, Orange	24
Dinsmore, Duval	23
Jupiter, Martin	23
Ponce Inlet, Volusia	23
Bascom, Jackson	23
Missing, Lafayette	23
Sunny Isles Beach, Dade	23
Waldo, Alachua	23
Lehigh, Lee	22
Temple Terrace, Hillsborough	22 22
Kindred, Osceola	22
Longboat Key, Manatee Baldwin, Duval	22
Florahome, Putnam	22
Florida Dept Of Corrections, Union	22
Fruit Cove, St. Johns	21
Matlacha, Lee	21
Callaway, Bay	21
Inglis, Levy	20
Village Of Wellington, Palm Beach	20
Crystal Beach, Pinellas	20
Sebastian, Brevard	20
Pinetta, Madison	19
Lamont, Jefferson	19
Miami Springs, Dade	19
Georgetown, Putnam	19
Waverly, Polk	18
Hampton, Bradford	18
Alafaya, Orange	18
West Panama City Beach, Bay	18
Kissimmee, Orange	17
Highland Beach, Palm Beach	17
Tierra Verde, Pinellas	17
Tice, Lee	17
Hialeah Gardens, Dade	17

Data through Sep 4, 2020 verified as of Sep 5, 2020 at 09:25 AM

Data in this report are provisional and subject to change.

City and county	Cases
Hollister, Putnam	17
Fort Denaud, Hendry	16
Ona, Hardee	16
Walnut Hill, Escambia	16
Harmony, Osceola	16
Okahumpka, Lake	16
Palm Beach Shores, Palm Beach	16
Sewalls Point, Martin	16
Manalapan, Palm Beach	16
North Bay Village, Dade	15
Lighthouse Point, Broward	15
Carrollwood, Hillsborough	15
Winter Park, Seminole	15
Eaton Park, Polk	15
Missing, Putnam	15
Santa Fe, Alachua	15
Terra Ceia, Manatee	14
Balm, Hillsborough	14
Village Of Palmetto Bay, Dade	14
University Of Central Florida, Orange	14
Dania Beach, Broward	14
Pensacola Beach, Santa Rosa	14
Saint Pete Beach, Pinellas	14
Miami Shores, Dade	14
Bay Pines, Pinellas	14
Missing, Glades	14
Barefoot Bay, Brevard	14
Tangerine, Orange	13 13
North Redington Beach, Pinellas Miami, Unknown	13
Sydney, Hillsborough	13
Missing, Columbia	13
Nocatee, Desoto	13
West Park, Broward	13
Ocean Ridge, Palm Beach	13
Tioga, Alachua	12
Sun City, Hillsborough	12
Goulds, Dade	12
Kenansville, Osceola	12
Bellview, Escambia	12
Tyndall Air Force Base, Bay	12
Kinard, Calhoun	12
Intercession City, Osceola	12
Palm Shores, Brevard	12
La Crosse, Alachua	12
Mexico Beach, Bay	11
Labelle, Glades	11
Palmdale, Glades	11
University Of Miami, Dade	11
Lorida, Highlands	11
Orange Lake, Marion	11
Treasure Island, Pinellas	11
Homosassa Springs, Citrus	10
Bayonet Point, Pasco	10
Heathrow, Seminole	10
Lake Suzy, Desoto	10
Unknown, Dade	10
Reunion, Osceola	9
Kathleen, Polk	9

Data through Sep 4, 2020 verified as of Sep 5, 2020 at 09:25 AM

Data in this report are provisional and subject to change.

that only is not always received as part of the initial	Hodinod
City and county	Cases
Lutz, Pasco	9
Hialeah, Unknown	9
Bagdad, Santa Rosa	9
Highland City, Polk	9
Dowling Park, Suwannee	9
Branford, Lafayette	9
Enterprise, Volusia	9
Key Colony Beach, Monroe	9
Lacoochee, Pasco	8
Hernando Beach, Hernando	8
Wabasso, Indian River	8
Buena Ventura Lakes, Osceola	8
Cedar Key, Levy	8
Venus, Highlands	8
Bradley, Polk	8
Horseshoe Beach, Dixie	8
Paxton, Walton	8
Plymouth, Orange	7
Lake City, Suwannee	7
Loughman, Polk	7
Sparr, Marion	7
North Venice, Sarasota	7
Wahneta, Polk	7
Pasadena, Pinellas	7
South Palm Beach, Palm Beach	7
Perdido Key, Escambia	7
Eloise, Polk	7
Gonzalez, Escambia	7
Aloma, Orange	7
Tallevast, Manatee	7
Steinhatchee, Dixie	6
Saint Marks, Wakulla	6
PsI, Unknown	6
F M, Lee	6
Gulf Breeze, Escambia	6
Poinciana, Osceola	6
Nichols, Polk	6
West Delray Beach, Palm Beach	6
Mcintosh, Marion	6
Goodland, Collier	6
Altamonte Springs, Orange	6
Jacksonville, Unknown	6
Hallandle Beach, Broward	6
Lake Como, Putnam	6
Micco, Brevard	6
Quail Heights, Dade	6
Maitland, Seminole	6
Palma Sola, Manatee	6
Penney Farms, Clay	6
Murdock, Charlotte	5
Woodville, Leon	5
Yankeetown, Levy	5
Long Boat Key, Manatee	5
Bonifay, Washington	5
Ebro, Washington	5
Long Key, Monroe	5
South Fort Myers, Lee	5
Ponce De Leon, Walton	5
Hurlburt Field, Okaloosa	5

Data through Sep 4, 2020 verified as of Sep 5, 2020 at 09:25 AM

Data in this report are provisional and subject to change.

that city is not always received as part of the initial	Houriou
City and county	Cases
Homeland, Polk	5
Crystal Springs, Pasco	5
Trilby, Pasco	5
Lake Monroe, Seminole	5
Lowell, Marion	5
Ferndale, Lake	5
Boca Grande, Lee	5
Candler, Marion	5
Shady Grove, Taylor	5
Parker, Bay	5
Mango, Hillsborough	5
Nobleton, Hernando	5
Northdale, Hillsborough	5
Perrine, Dade	5
Miromar Lakes, Lee	5
New Smyrna, Volusia	5
Indian Lake Estates, Polk	5
Lulu, Columbia	5
Rubonia, Manatee	5
Maxville, Duval	4
Gulf Hammock, Levy	4
Ft Pierce, St. Lucie	4
Salt Springs, Marion	4
Ybor City, Hillsborough	4
Oneco, Manatee	4
City Of Sunrise, Broward	4
Hollywood, Unknown	4
Gulf Stream, Palm Beach	4
Port Saint John, Brevard	4
Durant, Hillsborough	4
Leisure City, Dade	4
Mayport, Duval	4
Pembroke Park, Broward	4
Cortez, Manatee	4
Buckingham, Lee	4
Apopka, Seminole	4
Little Torch Key, Monroe	4
Laud-By-The-Sea, Broward Hawthorne, Putnam	4
Siesta Key, Sarasota	4
Ridge Manor, Pasco	4
Saint Lucie West, St. Lucie	4
The Villages, Marion	4
Redington Shores, Pinellas	4
Cudjoe Key, Monroe	4
Anna Maria, Manatee	4
Fort Charlotte, Charlotte	4
Missing, Hamilton	4
Alturas, Polk	4
Davenport, Osceola	3
Champions Gate, Polk	3
Forest City, Orange	3
Fort Ogden, Desoto	3
Green Acres, Palm Beach	3
Westlake, Palm Beach	3
Wausau, Washington	3
Telogia, Liberty	3
Saint George Island, Franklin	3
Margate, Unknown	3

Data through Sep 4, 2020 verified as of Sep 5, 2020 at 09:25 AM

Data in this report are provisional and subject to change.

that only is not always received as part of the initial	nounca
City and county	Cases
Port Salerno, Martin	3
Everglades City, Collier	3
Eglin, Okaloosa	3
Grove City, Charlotte	3
Bayshore Gardens, Manatee	3
Cottondale, Washington	3
Duette, Manatee	3
East Lake, Marion	3
Daytona Beach Shores, Volusia	3
University Park, Manatee	3
Orlando, Unknown	3
Indian Shores, Pinellas	3
Lynbrook, Broward	3
Belleair Bluffs, Pinellas	3
Captiva, Lee	3
Fort Lauderdale, Unknown	3
Fairfield, Marion	3
Graceville, Holmes	3
Hollywood, Dade	3
Pine Hills, Orange	3
Lauderhill, Unknown	3
Celebration, Orange	3
El Jobean, Charlotte	3
Florida International University, Dade	3
Point Washington, Walton	3
Roseland, Indian River	3
Orlando, Osceola	3
West Palm Beach, Unknown	3
Saint Leo, Pasco	3
Indian River Shores, Indian River	3
International Service Center, Dade	3
Mayport Naval Housing, Duval	3
Evinston, Alachua	3
Fanning Springs, Gilchrist	3
Graham, Bradford	3
Elfers, Pasco	3
Fpo, Duval	3
Cinco Bayou, Okaloosa	3
Braden River, Manatee	3
Salem, Taylor	3
Vernon, Bay	3
Virginia Gardens, Dade	3
Mount Plymouth, Lake	3
Westchase, Hillsborough	3
White Springs, Columbia	3
Sugarloaf, Monroe	3
Pensacola, Unknown	3
Pine Castle, Orange	3
Ozona, Pinellas	3
Clarcona, Orange	3
San Carlos Park, Lee	3
Lakeshore, Polk	3
Miami Gardens, Unknown	3
Miramar, Dade	3
Indian Creek Village, Dade	3
Earleton, Alachua	2
Bayou George, Bay	2
Champions Gate, Osceola	2
Clewiston, Palm Beach	2

Data through Sep 4, 2020 verified as of Sep 5, 2020 at 09:25 AM

Data in this report are provisional and subject to change.

City and county	Cases
Mesa, Unknown	2
Jacksonville Naval Hospital, Duval	2
Longboat Key, Sarasota	2
Ormond Beach, Flagler	2
Morriston, Marion	2
Pompano Beach, Unknown	2
Shady Hills, Pasco	2
Sorrento, Orange	2
University Of South Florida, Hillsborough	2
Cypress, Jackson	2
Deerfield Beach, Unknown	2
Glenwood, Volusia	2
Miccosukee, Leon	2
Milligan, Okaloosa	2
Homeless, Pinellas	2
Lamont, Taylor	2
Nalcrest, Polk	2
Rocky Point, Hillsborough	2
Unknown, Seminole	2
Venice, Manatee	2
Union Park, Orange	2
Palma Ceia, Hillsborough Orange Springs, Marion	2
Oakland Park, Unknown	2
Wakulla Springs, Wakulla	2
St Cloud, Orange	2
Samoset, Manatee	2
Miami, Broward	2
Holder, Citrus	2
Sand Lake, Orange	2
Sugarloaf Key, Monroe	2
Mount Dora, Orange	2
Miami, Martin	2
Miramar, Unknown	2
Fort Lauderdale, Dade	2
Dade City, Hernando	2
Basinger, Okeechobee	2
At Large, Broward	2
Jonesville, Alachua	2
Lake Butler, Bradford	2
Laurel, Sarasota	2
Oklawaha, Marion	2
Orlando, Seminole	2
University Of FI, Alachua	2
Tampa, Pinellas	2
Sunny Hills, Washington	2
Switzerland, St. Johns	2
Inlet Beach, Bay Jacksonville, Clay	2
Grandin, Putnam	2
Florence Villa, Polk	2
Doctors Inlet, Clay	2
Watersound, Walton	2
White City, Gulf	2
Archer, Levy	2
Loxahatchee Groves, Palm Beach	2
Jensen Beach, St. Lucie	2
Hallandale Beach, Unknown	2
Ponte Vedra, Duval	2

Data through Sep 4, 2020 verified as of Sep 5, 2020 at 09:25 AM

Data in this report are provisional and subject to change.

that city is not always received as part of the initial	modinod
City and county	Cases
Port Charlotte, Unknown	2
None, Dade	2
Valkaria, Brevard	2
Trenton, Levy	2
River Ranch, Polk	2
Ramrod Key, Monroe	2
West Bradenton, Manatee	2
Deer Island, Lake	2
Destin, Unknown	2
Homeless, Dade	2
Gibsonia, Polk	2
Redington Beach, Pinellas	2
Town N Country, Hillsborough	2
Madison, Unknown	2
Lealman, Pinellas	2
Wewahitchka, Calhoun	2
Orlando, Brevard	2
Scottsmoor, Brevard	2
Goldenrod, Seminole	2
Lake Harbor, Palm Beach	2
Chokoloskee, Collier	2
Cosselberry, Orange	1
-	1
Crestview, Dade	1
Dania, Unknown Darien, Pasco	1
Bostwick, Putnam	1
	1
Brewton, Escambia	
Bartow, Unknown	1
Boca Rotan, Unknown	1
Caryville, Holmes	1
Cassadaga, Volusia	1
Fort Myers, Seminole	1
Fwb, Unknown	1
Gastonia, Polk	1
Deltona , Volusia	1
Lanark Village, Franklin	1
Grand Island, Unknown	1
Green, Clay	1
Hialean, Unknown	1
Holt, Unknown	1
Los Angeles, Polk	1
Miami Granders, Dade	1
Sea Ranch Lakes, Broward	1
Seminole, Orange	1
Umahlla, Lake	1
Tampa, Dade	1
Wimauma, Manatee	1
Opa Locka, Unknown	1
Orange, Orange	1
Saint Petersburg, Dade	1
San Pedro Sula, Dade	1
Rosemary Beach, Bay	1
Saint Cloud, Orange	1
Port Charlotte FI, Unknown	1
Palm Coast, Orange	1
Winterpark, Unknown	1
University Of Central FI, Orange	1
Unknown Out Of Area, Duval	1
Valrico, Orange	1

Data through Sep 4, 2020 verified as of Sep 5, 2020 at 09:25 AM

Data in this report are provisional and subject to change.

	Troditioa
City and county	Cases
Longwood, Orange	1
Live Oak, Columbia	1
Lauderdale Hill, Unknown	1
N/A, Duval	1
Mc Dade, Broward	1
Miamt, Dade	1
Mid Florida, Seminole	1
Tampa, Orange	1
Pt St Lucie, St. Lucie	1
Palm City, Unknown	1
Olrando, Orange	1
Ocala, Unknown	1
Ocean Breeze, Martin	1
Greenacres, Unknown	1
Fortlauderdale, Unknown	1
Ft Pierce, Unknown	1
Garland, Orange	1
Eustic, Unknown	1
Everett, Dade	1
Florida Power & Light Co, Dade	1
Jacksonville, Dade Hallandate Ben, Unknown	1
Hickory, Lee	1
Hialeah, Broward	1
Apopka, Unknown	1
Alligator Point, Wakulla	1
Amelia City, Nassau	1
Bonita Springs, Collier	1
West Villages, Sarasota	1
Wintergarden, Orange	1
Putnam Hall, Putnam	1
Palm City, St. Lucie	1
Port Saint Lucie, Martin	1
Saint Augusaintine Beach, St. Johns	1
Saint Augustine Beach, St. Johns	1
Seven Springs, Pasco	1
Tallahassee, Unknown	1
South Miami, Unknown	1
Washington, Unknown	1
Unkown, Seminole	1
Upper Key Largo, Monroe	1
Newark, Broward	1
Niceville, Walton	1
Port Everglades, Broward	1
Orlando, Lake	1
Middlesburg, Duval	1
Miami, Palm Beach Mount Pleasant, Gadsden	1
Harrison, Pinellas	1
Hailandale, Unknown	1
Immokalee, Lee	1
Jupiter, Duval	1
Lake Geneva, Clay	1
Boca Raton, Orange	1
Bonita Beach, Lee	1
Brooksville, Pasco	1
Coconut Creek, Unknown	1
Davenport, Orange	1
Fort Myers, Unknown	1

Data through Sep 4, 2020 verified as of Sep 5, 2020 at 09:25 AM

Data in this report are provisional and subject to change.

	Tiodinoa
City and county	Cases
Fort Pierce, Unknown	1
Worthington Springs, Union	1
Wesley Chapel, Alachua	1
Weston, Dade	1
Estero, Collier	1
Fellsmele, Brevard	1
Florida A And M University, Leon	1
Florida Gulf Coast Univ, Lee	1
Fort Pierce, Martin	1
FI, Dade	1
Hispanic, St. Lucie	1
Kissimmee, Brevard	1
Beverly Beach, Flagler	1
Aollywoss, Dade	1
Clermont, Orange	1
Clermont, Polk	1
Dade City, Hillsborough	1
Dallas, Lee	1
Deland, Lake	1
99, Unknown	1
Celeste, Broward	1
Clair-Mel City, Hillsborough	1
Tampa Palms, Hillsborough	1
South Daytona Beach, Volusia	1
St Cloud, Osceola	1
Unknown, Columbia	1
Tarpon Springs, Pasco	1
Tewksbury, Orange	1
Olustee, Baker	1
Opalocka, Dade Okeechobee, St. Lucie	1
Riverview, Unknown	1
San Antonio, Unknown	1
Lecanto, Marion	1
Miamf, Dade	1
Ludlam, Dade	1
Pine Ridge, Citrus	1
Pineland, Lee	1
Julington Creek, St. Johns	1
Jena, Taylor	1
Homeless, Okaloosa	1
Haines City, Orange	1
Lake Worth, Unknown	1
Litchfield Park, Unknown	1
Laurel Hill, Walton	1
Mayport Naval Station, Duval	1
Marathon Shores, Monroe	1
Austin, Dade	1
Boys Ranch, Suwannee	1
Apo, Collier	1
Arcadia, Unknown	1
Astor, Volusia	1
Big Torch Key, Monroe	1
Bonifay, Unknown	1
Citrus Hills, Citrus	1
East Rockland Key, Monroe	1
Na, Dade	1
New Port Richey, Hillsborough	1
Okeechobee, Highlands	1

Data through Sep 4, 2020 verified as of Sep 5, 2020 at 09:25 AM

Data in this report are provisional and subject to change.

	Tiodifiod
City and county	Cases
Orange Park, Duval	1
Orlando, Hillsborough	1
Palatka, Marion	1
Pensacola Naval Hospital, Escambia	1
Port St Luice, Unknown	1
Rices Landing, Dade	1
Seacrest, Bay	1
Stiamk, Dade	1
Unknown, Duval	1
Tavares, Unknown	1
Weston, Unknown	1
West Hollywood, Broward	1
Winter Springs, Orange	1
Lauderdale Lakes, Unknown	1
Island Grove, Alachua	1
Jupiter Inlet, Palm Beach	1
Miamksaohes, Dade	1
Metter, Manatee	1
Mexico Beach, Gulf	1
Miami Dade, Unknown	1
Indian Rock Beach, Pinellas	1
Hillsboro Beach, Broward	
Greenville, Taylor	1
Cross Key, Monroe Cypress Gardens, Polk	1
Dade City, Unknown	1
Fellsmere, Brevard	1
Fernandina, Nassau	1
San Fernando, Unknown	1
Sarasota, Unknown	1
Seacrest, Walton	1
Pooler, Broward	1
Panomo City, Bay	1
Pensacola, Dade	1
Sunrise, Unknown	1
Suwannee, Dixie	1
Syracuse, Unknown	1
Unknown, Manatee	1
Twentynine Palms, Broward	1
Okeechobee, Martin	1
Okeechobi, Unknown	1
Orlando, Manatee	1
North Lauderdale, Unknown	1
Notrealville, Polk	1
North Miami, Palm Beach	1
North Port, Manatee	1
Mount, Lake	1
Xifamk, Dade	1
Windermere, Unknown	1
Westville, Walton Venetian Islands, Dade	1
	1
Tamarac, Dade	
Unkn, Duval Rosemary Beach, Walton	1
Saint Johns, Duval	1
Stetson University, Volusia	1
Northport, Sarasota	1
Orl, Osceola	1
Other, Dade	1
J, D	_

Data through Sep 4, 2020 verified as of Sep 5, 2020 at 09:25 AM

Data in this report are provisional and subject to change.

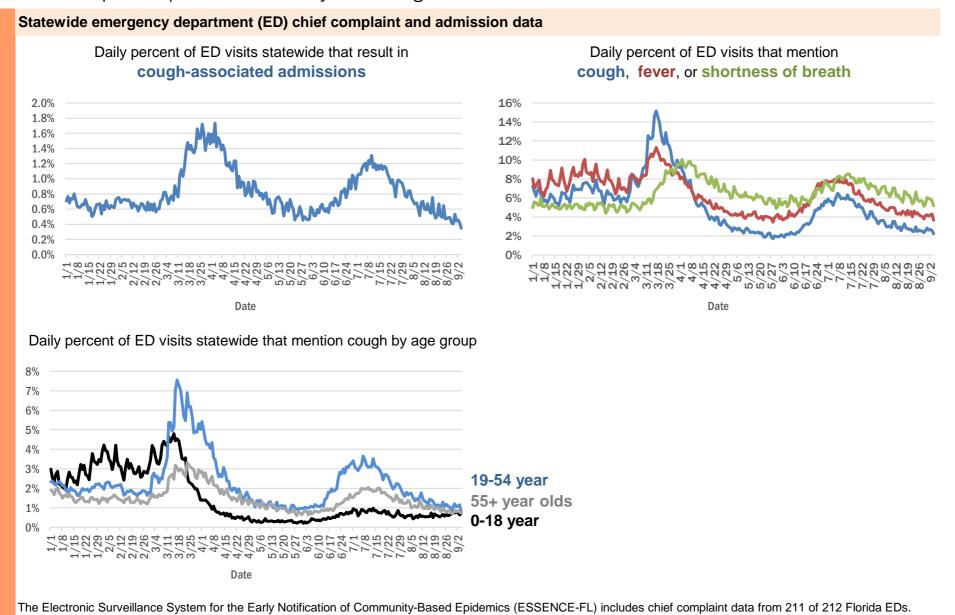
City and county	Cases
Pass-A-Grille Beach, Pinellas	1
Pensacola Beach, Escambia	1
Layton, Monroe	1
Lakeland, Unknown	1
Hutchinson Island, St. Lucie	1
Jacksonville, Orange	1
Los Angeles, Dade	1
Mckinney, Broward	1
Miamc, Dade	1
Franklin, Unknown	1
	1
Hallandale, Unknown	
Homeless, Hillsborough	1
Hoclywsod, Dade	
Coconut Ck, Unknown	1
Carl Fisher, Dade	
Brooklyn, Lee	1
Apollo Beach, Manatee	1
Alpharetta, Broward	1
University Of Tampa, Hillsborough	1
Unk, Alachua	1
Uknown, Unknown	1
Sunrtise, Dade	1
Sharpes, Brevard	1
Punta Gorda, Unknown	1
Panama City, Unknown	1
Perth Amboy, Hillsborough	1
Sanford, Orange	1
North Fort Myers, Charlotte	1
North Laud, Unknown	1
Oldsrav, Manatee	1
Monroe, Hillsborough	1
Lucedale, St. Lucie	1
Cape Haze, Charlotte	1
Duck Key, Monroe	1
Davie, Unknown	1
Babcock Ranch, Charlotte	1
Alva, Escambia	1
Branford, Gilchrist	1
Hialeahgardens, Dade	1
Homossa, Orange	1
Hosford, Calhoun	1
Interlachen, Duval	1
Jacksonville Naval Air Station, Duval	1
Jacksonville, Nassau	1
Kissimmee, Unknown	1
Watersound, Bay	1
Vero Beach, Unknown	1
Wtixrat, Dade	1
Yeehaw, Okeechobee	1
Total	636,653

COVID-19: additional surveillance information

Data through Sep 4, 2020 verified as of Sep 5, 2020 at 09:25 AM

Data in this report are provisional and subject to change.

Data are transmitted electronically to ESSENCE-FL daily or hourly.



COVID-19: All Florida residents with test results reported

Data through Sep 4, 2020 verified as of Sep 5, 2020 at 09:25 AM

Data in this report are provisional and subject to change.

The table below includes persons with laboratory results that the Department of Health has received electronically or by mail/fax for Florida residents.

County	Awaiting testing	Inconclusive	Negative	Positive	Percent positive	Total tested
Dade	488	2,018	672,337	159,783	19%	834,138
Broward	105	875	444,484	72,525	14%	517,884
Palm Beach	285	644	289,637	42,522	13%	332,803
Hillsborough	272	540	246,683	38,081	13%	285,304
Orange	385	296	281,263	36,547	11%	318,106
Duval	225	216	217,221	27,243	11%	244,680
Pinellas	7	137	178,829	20,207	10%	199,173
Lee	21	83	112,527	18,788	14%	131,398
Polk	67	107	100,862	17,633	15%	118,602
Collier	40	77	60,111	11,844	16%	72,032
Osceola	174	129	64,642	11,383	15%	76,154
Manatee	19	77	87,077	10,524	11%	97,678
Escambia	4	57	70,817	10,461	13%	81,335
Volusia	89	116	77,331	9,670	11%	87,117
Marion	16	113	55,747	8,780	14%	64,640
Seminole	84	67	69,935	8,291	11%	78,293
Pasco	172	57	72,420	8,214	10%	80,691
Brevard	20	58	88,302	7,573	8%	95,933
Sarasota	18	57	78,353	7,315	9%	85,725
Leon	22	137	68,336	7,272	10%	75,745
St. Lucie	256	61	46,198	7,246	14%	53,505
Lake	181	97	71,121	6,707	9%	77,925
Alachua	17	32	81,133	5,425	6%	86,590
Bay	15	66	25,978	5,405	17%	31,449
Santa Rosa	24	40	28,765	4,848	14%	33,653
Martin	59	62	27,066	4,514	14%	31,642
St. Johns	44	31	44,349	4,505	9%	48,885
Okaloosa	39	47	29,215	4,323	13%	33,585
Clay	20	40	38,055	4,236	10%	42,331
Columbia	4	56	12,345	3,416	22%	15,817
Indian River	52	14	28,891	2,874	9%	31,779
Charlotte	7	37	27,685	2,771	9%	30,493
Hernando	5	23	21,570	2,746	11%	24,339
Gadsden	5	40	12,733	2,514	16%	15,287
Suwannee	1	49	7,852	2,478	24%	10,379
Jackson	14	12	13,113	2,455	16%	15,580
Citrus	59	11	20,414	2,290	10%	22,715
Sumter	29	29	19,523	2,012	9%	21,564
Hendry		19	7,448	1,992	21%	9,459
Highlands	11	10	17,044	1,879	10%	18,933
Putnam	9	13	13,476	1,840	12%	15,329
Monroe	51	12	14,609	1,729	11%	16,350
Nassau	40	21	16,833	1,677	9%	18,531
Walton		35	9,931	1,579	14%	11,545
Desoto	6	8	8,931	1,519	15%	10,458
Flagler	11	15	16,485	1,380	8%	17,880
Okeechobee	3	15	8,779	1,275	13%	10,069
Baker	32	25	5,743	1,247	18%	7,015

COVID-19: All Florida residents with test results reported

Data through Sep 4, 2020 verified as of Sep 5, 2020 at 09:25 AM

Data in this report are provisional and subject to change.

The table below includes persons with laboratory results that the Department of Health has received electronically or by mail/fax for Florida residents.

County	Awaiting testing	Inconclusive	Negative	Positive	Percent positive	Total tested
Taylor	6	29	4,901	1,220	20%	6,150
Lafayette	3	12	1,382	1,211	46%	2,605
Hardee	3	9	6,016	1,143	16%	7,168
Washington	10	20	5,773	1,018	15%	6,811
Wakulla	3	38	8,293	941	10%	9,272
Levy		8	6,686	931	12%	7,625
Madison	1	11	4,692	893	16%	5,596
Bradford	1	20	5,220	834	14%	6,074
Gulf	2	5	4,650	832	15%	5,487
Dixie		12	4,182	768	15%	4,962
Hamilton	1	2	4,594	706	13%	5,302
Holmes	2	9	4,408	664	13%	5,081
Union		16	8,204	654	7%	8,874
Calhoun	1	10	4,102	586	12%	4,698
Franklin	4	5	4,132	561	12%	4,698
Jefferson		15	2,988	504	14%	3,507
Gilchrist	2	9	3,853	479	11%	4,341
Glades		1	832	460	36%	1,293
Liberty			2,869	444	13%	3,313
Unknown	2	33	7,306	266	3%	7,605
Total	3,548	7,045	4,107,282	636,653	13%	4,750,980

Data through Sep 4, 2020 verified as of Sep 5, 2020 at 09:25 AM

Data in this report are provisional and subject to change.

Reporting lab	Inconclusive	Negative	Positive	Percent positive	Total
LABORATORY CORPORATION OF AMERICA	1,432	826,514	112,507	12%	940,453
QUEST DIAGNOSTICS - TAMPA	6,927	782,187	114,424	13%	903,538
BIO REFERENCE LABORATORIES, INC	6,994	532,027	104,143	16%	643,164
GENETWORX	662	390,621	32,867	8%	424,150
CURATIVE LABS	4,985	310,230	32,132	9%	347,347
REALTOX LABS LLC	3,133	247,545	43,250	15%	293,928
NORTHWEST LABORATORY	231	117,818	6,224	5%	124,273
ADVENT HEALTH LAB	112	101,309	14,150	12%	115,571
ELABNETWORK	849	104,135	8,945	8%	113,929
MEDICAL DIAGNOSTIC LABORATORIES	871	89,307	12,750	12%	102,928
MAKO GENOMICS	4,867	75,576	13,752	15%	94,195
KORVALABS, INC	1,208	87,434	4,436	5%	93,078
MAYO CLINIC LABORATORIES	209	70,014	7,351	9%	77,574
BIOCOLLECTIONS WORLDWIDE, INC	418	64,671	10,104	13%	75,193
MEMORIAL REGIONAL HOSPITAL SOUTH	20	55,326	13,468	20%	68,814
QUEST DIAGNOSTICS NICHOLS INSTITUTE, INC.	296	58,985	7,849	12%	67,130
BAYCARE LABORATORIES LLC	362	60,678	5,881	9%	66,921
BPHL-JACKSONVILLE	15	54,934	9,882	15%	64,831
SACRED HEART HOSPITAL LABORATORY	2	52,579	6,710	11%	59,291
ORLANDO REG MED CENTER CLINICAL LAB	501	48,265	5,902	11%	54,668
RCA LABORATORY SERVICES, LLC		47,279	2,037	4%	49,316
DIATHERIX LABORATORIES		42,170	6,113	13%	48,283
TAMPA GENERAL HOSPITAL	4	44,227	3,450	7%	47,681
UF PATHLABS	33	44,667	2,164	5%	46,864
BPHL-MIAMI	217	37,214	8,163	18%	45,594
TESTING MATTERS INC		39,269	5,162	12%	44,431
Florida_Hospital	52	38,428	4,769	11%	43,249
ARUP LABORATORIES		37,765	2,537	6%	40,302
VIRACOR-EUROFINS LABORATORIES		29,217	8,910	23%	38,127
JACKSON MEMORIAL HOSPITAL CLINICAL LAB	79	29,426	7,038	19%	36,543
BPHL-TAMPA (SPECTRUM BLVD)	45	30,597	5,226	15%	35,868
SUNPATH MEDICAL DIAGNOSTICS LABORATORY	240	29,617	4,986	14%	34,843
SHANDS AT THE UNIVERSITY OF FLORIDA	208	29,514	1,713	5%	31,435
ST VINCENT'S MEDICAL CENTER - RIVERSIDE	1	27,939	3,430	11%	31,370
AIT LABORATORIES		26,876	3,131	10%	30,007
LAKELAND REGIONAL MEDICAL CENTER	84	25,348	3,089	11%	28,521
IMPACT HEALTH BIOMETRIC TESTING, INC	230	21,065	2,870	12%	24,165
AMERICAN HEALTH ASSOCIATES	8	18,704	2,473	12%	21,185
CAPE CORAL HOSPITAL CLINICAL LABORATORY	1	17,921	3,161	15%	21,083
WALGREENS	11	17,926	3,074	15%	21,011
AKESOGEN		16,812	2,674	14%	19,486
BROWARD GENERAL MEDICAL CENTER-CLINICAL LAB	2	16,289	2,112	11%	18,403
TALLAHASSEE MEMORIAL HOSPITAL	81	15,792	1,687	10%	17,560
BAPTIST MEDICAL CENTER JACKSONVILLE	1	16,288	1,069	6%	17,358
BAPTIST HOSPITAL OF MIAMI CLINICAL LABORATORY	37	13,894	2,933	17%	16,864
NIZNIK LAB CORP	348	11,286	5,046	30%	16,680
SHANDS JACKSONVILLE MEDICAL CENTER INC	31	15,112	1,420	9%	16,563
	91		=, .=0		10,000

Data through Sep 4, 2020 verified as of Sep 5, 2020 at 09:25 AM

Data in this report are provisional and subject to change.

Reporting lab	Inconclusive	Negative	Positive	Percent positive	Total
ADVENTHEALTH DAYTONA BEACH	27	13,833	1,063	7%	14,923
STATLAB_MOBILE	1	13,160	1,234	9%	14,395
FLORIDA HOSPITAL - TAMPA	5	12,794	1,281	9%	14,080
APPLIED INGENUITY DIAGNOSTICS LLC		13,014	838	6%	13,852
SARASOTA MEMORIAL HOSPITAL MAIN LAB	12	12,623	1,079	8%	13,714
ACCESS DX LABORATORY	147	11,927	1,543	11%	13,617
PALMETTO GENERAL HOSPITAL LAB	3	9,999	2,928	23%	12,930
NAPLES COMMUNITY HOSPITAL	26	11,422	1,350	11%	12,798
ST JOSEPHS HOSPITAL LABORATORY	12	10,928	1,649	13%	12,589
CLEVELAND CLINIC HOSPITAL LAB	4	11,132	1,191	10%	12,327
MILLENNIUM PHYSICIAN GROUP		10,276	1,966	16%	12,242
MOUNT SINAI MEDICAL CENTER	6	10,957	1,279	10%	12,242
UNIVERSITY OF MIAMI HOSPITAL	9	10,057	1,735	15%	11,801
NICKLAUS CHILDREN'S HOSPITAL	39	9,519	2,202	19%	11,760
ECCO LAB GROUP CO	280	8,550	2,683	23%	11,513
NORTH FLORIDA REGIONAL MEDICAL CENTER		10,237	1,185	10%	11,422
JFK MEDICAL CENTER LAB	1	8,830	1,613	15%	10,444
BRANDON REGIONAL HOSPITAL		8,508	1,498	15%	10,006
SOUTH MIAMI HOSPITAL LAB	15	8,694	1,252	13%	9,961
SAINT MARY'S MEDICAL CENTER	13	8,582	1,331	13%	9,926
INTEGRATED REGIONAL LABORATORIES LLP		8,329	1,593	16%	9,922
JUPITER MEDICAL CENTER LAB	42	8,615	1,084	11%	9,741
ABL MEDICAL CARE LLC		8,996	737	8%	9,733
QUEST NEW ENGLAND	35	8,228	1,001	11%	9,264
MORTON PLANT HOSPITAL-ADLER INSTITUTE	8	8,458	664	7%	9,130
BIOCERNA LABS	326	7,438	1,298	14%	9,062
WELLINGTON REGIONAL MED CTR LAB	3	7,607	1,178	13%	8,788
FLORIDA HOSPITAL WATERMAN LABORATORY	18	7,957	684	8%	8,659
INDIAN RIVER MEDICAL CENTER LAB		8,081	525	6%	8,606
LABCORP BURLINGTON (LPP)	3	8,145	412	5%	8,560
LARKIN COMMUNITY HOSPITAL INC DBA CARDIOTROPIC	3	5,111	3,443	40%	8,554
PANCARE OF FLORIDA INC		7,654	601	7%	8,255
MEMORIAL REGIONAL HOSPITAL CLINICAL LABORATORY	8	7,054	552	7%	7,718
	8				
DRS CLACK SPENCER WHITE & MCCORMACK PA D/B/A		6,837	760	10%	7,597
LEESBURG REGIONAL MEDICAL CENTER	12	6,705	806	11%	7,511
HOMESTEAD HOSPITAL CLINICAL LABORATORY	13	5,728	1,640	22%	7,381
LARKIN COMMUNITY HOSPITAL	10	6,187	1,148	16%	7,345
ARNOLD PALMER MEDICAL CENTER CLINICAL LAB		7,081	261	4%	7,342
QUEST DIAGNOSTICS INFECTIOUS DISEASE INC	49	5,683	1,532	21%	7,264
REAL DIAGNOSTICS	77	6,554	472	7%	7,103
DELRAY MEDICAL CENTER	2	6,243	768	11%	7,013
OSCEOLA REGIONAL MEDICAL CENTER	1	5,693	1,066	16%	6,760
BAPTIST HOSPITAL OF MIAMI MOLECULAR DIAGNOSTICS	58	5,815	846	13%	6,719
WEST KENDALL BAPTIST HOSPITAL LABORATORY	5	5,291	1,411	21%	6,707

Data through Sep 4, 2020 verified as of Sep 5, 2020 at 09:25 AM

Data in this report are provisional and subject to change.

Reporting lab	Inconclusive	Negative	Positive	Percent positive	Tota
AEGIS SCIENCES CORPORATION	28	6,098	571	9%	6,697
MEMORIAL HOSPITAL JACKSONVILLE	8	5,315	1,363	20%	6,686
Lee Memorial Hospital		5,180	1,493	22%	6,673
ST ANTHONY'S HOSPITAL LAB	11	5,757	753	12%	6,521
WINTER HAVEN HOSPITAL CLINICAL LABORATORY	1	5,362	1,017	16%	6,380
LAWNWOOD REGIONAL MEDICAL CENTER	1	5,405	968	15%	6,374
BOSTON HEART DIAGNOSTICS CORP		5,392	897	14%	6,289
QUEST DIAGNOSTICS - WEST HILLS	21	5,803	219	4%	6,043
GOOD SAMARITAN MEDICAL CENTER LAB	1	5,016	935	16%	5,952
BAPTIST MEDICAL CENTER SOUTH		5,495	410	7%	5,905
ST JOSEPHS HOSPITAL	7	5,063	738	13%	5,808
MEASE COUNTRYSIDE LAB	1	5,171	544	10%	5,716
ORANGE PARK MEDICAL CENTER	9	4,533	1,168	20%	5,710
GULF COAST MEDICAL CENTER MICROLAB	•	4,171	1,355	25%	5,526
BETHESDA HOSPITAL EAST		4,808	605	11%	5,413
HALIFAX MEDICAL CENTER LAB	22	4,517	742	14%	5,281
BAPTIST HOSPITAL LABORATORY	4	4,441	835	16%	5,280
WEST FLORIDA HOSPITAL LAB	4				
		4,108	1,080	21%	5,188
PATIENTS FIRST LAKE ELLA MEDICAL CENTER PA	4	3,796	1,368	26%	5,164
FLORIDA HOSPITAL HEARTLAND MED CTR CLINICAL LAB	1	4,584	529	10%	5,114
QUEST DIAGNOSTICS NICHOLS INSTITUTE - SJC (ELR)	27	4,328	708	14%	5,063
MARTIN HOSPITAL SOUTH LAB		4,763	279	6%	5,042
WEST BOCA MEDICAL CENTER LAB		4,488	494	10%	4,982
MANATEE MEMORIAL HOSPITAL		4,488	491	10%	4,979
WESTSIDE REGIONAL MED CTR	2	3,990	943	19%	4,935
CORAL GABLES HOSPITAL CLINICAL LABORATORY		3,774	1,090	22%	4,864
ADVENTHEALTH WESLEY CHAPEL	1	4,414	389	8%	4,804
LARGO MEDICAL CENTER		4,151	593	13%	4,744
RUTGERS CLINICAL GENOMICS LABORATORY	10	4,480	190	4%	4,680
THE VILLAGES REGIONAL HOSPITAL		4,334	343	7%	4,677
NORTHWEST MEDICAL CENTER	1	3,648	1,012	22%	4,661
PALM BEACH GARDENS MEDICAL CTR LAB		4,225	435	9%	4,660
OAK HILL HOSPITAL		4,117	539	12%	4,656
NCH NORTH NAPLES HOSPITAL LAB	5	3,960	630	14%	4,595
MERCY HOSPITAL A CAMPUS OF PLANTATION GEN HOSP LAB	1	3,429	1,148	25%	4,578
HEALTH PARK MEDICAL CENTER CLINICAL LAB	_	3,692	874	19%	4,566
DOCTORS HOSPITAL	2	3,662	898	20%	4,562
QUEST DIAGNOSTICS	4	4,099	387	9%	4,490
AVENTURA HOSPITAL LAB Conitol Regional Medical Ctr		3,350	1,125	25%	4,475
Capital Regional Medical Ctr	40	3,480	870	20%	4,350
MEMORIAL HOSPITAL WEST LABORATORY SERVICES CORAL SPRINGS MED CTR	13	3,825	434	10%	4,272
EXACT SCIENCES LABORATORIES		3,773 3,861	449 348	11% 8%	4,222 4,209
NORTH SHORE MEDICAL CENTER		3,290	902	22%	4,209
NOTHIN SHORE WEDIOAL SENTEN		3,290	902	22 /0	4,132

Data through Sep 4, 2020 verified as of Sep 5, 2020 at 09:25 AM

Data in this report are provisional and subject to change.

Reporting lab	Inconclusive	Negative	Positive	Percent positive	Total
BROWARD HEALTH NORTH CLINICAL LABORATORY		3,592	586	14%	4,178
FLORIDA HOSPITAL ZEPHYRHILLS		3,859	306	7%	4,165
FLORIDA HOSPITAL FLAGLER	2	3,881	271	7%	4,154
BLAKE MEDICAL CENTER		3,430	703	17%	4,133
FLORIDA MEDICAL CENTER - A CAMPUS OF NORTH SHORE	2	3,514	613	15%	4,129
FLORIDA HOSPITAL DELAND	8	3,277	629	16%	3,914
INGENIOUS PERSONALIZED MEDICINE	29	2,849	1,027	26%	3,905
INFORM DIAGNOSTICS, INC		3,612	206	5%	3,818
REGIONAL MEDCIAL CENTER BAYONET POINT	2	3,495	303	8%	3,800
MOFFITT CANCER CENTER	5	3,688	74	2%	3,767
FLORIDA HOSPITAL OF CARROLLWOOD		3,256	505	13%	3,761
PLANTATION GENERAL HOSPITAL		2,870	889	24%	3,759
CLEVELAND CLINIC MARTIN SOUTH HOSPITAL		3,348	339	9%	3,687
BAYFRONT MEDICAL CENTER	12	2,756	915	25%	3,683
NEMOURS CHILDRENS HOSPITAL		3,529	91	3%	3,620
MEDICAL CENTER OF TRINITY CLINICAL LABORATORY		3,093	492	14%	3,585
NORTHSIDE HOSPITAL AND HEART INSTITUTE		3,094	462	13%	3,556
CARDIOTROPIC LABS	81	2,716	710	20%	3,507
LAKE CITY MEDICAL CENTER		2,611	815	24%	3,426
DR. P. PHILLIPS HOSPITAL		3,225	150	4%	3,375
NEW YORK STATE ELR - SUNRISE MEDICAL LABORATORIES		3,288	77	2%	3,365
OCALA REGIONAL MEDICAL CENTER		2,915	436	13%	3,351
BAPTIST MEDICAL CENTER - BEACHES		3,023	208	6%	3,231
CENTRAL FLORIDA REGIONAL HOSPITAL		2,774	410	13%	3,184
LEON MEDICAL CENTERS LLC		2,540	612	19%	3,152
FULGENT DIAGNOSTICS	80	2,850	188	6%	3,118
MORTON PLANT-MEASE	1	2,895	222	7%	3,118
GULF COAST MEDICAL CENTER LAB		2,424	674	22%	3,098
ST JOSEPHS NORTH HOSPITAL LAB		2,724	346	11%	3,070
IMPERIAL POINT MEDICAL CENTER		2,747	286	9%	3,033
LAKEWOOD RANCH MEDICAL CENTER		2,744	266	9%	3,010
ALL CHILDREN'S HOSPITAL LAB		2,816	190	6%	3,006
NIGHT LITE PEDIATRICS	1	2,201	771	26%	2,973
SOUTH LAKE HOSPITAL		2,748	142	5%	2,890
UHEALTH CORAL GABLES/LENNAR MED CTR		2,713	137	5%	2,850
ST LUCIE MEDICAL CENTER		2,246	569	20%	2,815
SOUTH FLORIDA BAPTIST HOSPITAL MICRO	1	2,337	413	15%	2,751
POINCIANA MEDICAL CENTER		1,993	726	27%	2,719
WEST MARION COMMUINITY HOSPTIAL LAB		2,311	352	13%	2,663
PHYSICIANS REGIONAL MEDICAL CENTER - PINE RIDGE RD		2,161	494	19%	2,655
ACCESS MEDICAL LABORATORIES		1,514	1,072	41%	2,586
BAPTIST MEDICAL CENTER - NASSAU		2,453	131	5%	2,584
SOUTH SEMINOLE HOSPITAL LABORATORY		2,394	104	4%	2,498
WESTCHESTER HOSPITAL	21	2,032	439	18%	2,492
UNIVERSITY HOSPITAL AND MEDICAL CENTER		1,852	623	25%	2,475
FLORIDA HOSPITAL FISH MEMORIAL	1	2,076	353	15%	2,430
					-

Data through Sep 4, 2020 verified as of Sep 5, 2020 at 09:25 AM

Data in this report are provisional and subject to change.

Reporting lab	Inconclusive	Negative	Positive	Percent positive	Total
FLORIDA HOSPITAL NORTH PINELLAS	5	2,251	172	7%	2,428
WEST PALM HOSPITAL LAB		2,061	335	14%	2,396
MEDCOMP SCIENCES LLC	28	1,296	1,060	44%	2,384
QUEST DIAGNOSTICS - ATLANTA	4	2,071	265	11%	2,340
WALGREEN CO	2	2,031	265	12%	2,298
HEALTHQUEST ESOTERICS		1,508	780	34%	2,288
ANNE BATES LEACH EYE HOSPITAL/ ABLEH MICROBIOLOGY LABORATORY		2,147	50	2%	2,197
MEMORIAL HOSPITAL MICRO		1,971	220	10%	2,191
AVECINA MEDICAL OAKLEAF	1	1,602	520	24%	2,123
HIALEAH HOSPITAL	4	1,625	487	23%	2,116
ST PETERSBURG GENERAL HOSPITAL		1,607	495	24%	2,102
NONA SCIENTIFIC	3	1,689	389	19%	2,081
ADVENTHEALTH OCALA LABORATORY		1,713	316	16%	2,029
FORT WALTON BEACH MEDICAL CENTER		1,705	308	15%	2,013
CLEVELAND CLINIC TRADITION HOSPITAL		1,804	208	10%	2,012
MEMORIAL HOSPITAL- MIRAMAR	10	1,835	159	8%	2,004
QUEST DIAGNOSTICS LENEXA	17	1,804	173	9%	1,994
BAPTIST NORTH EMERGENCY CENTER		1,487	504	25%	1,991
MEASE DUNEDIN HOSPITAL	4	1,784	187	9%	1,975
CITRUS MEMORIAL HOSPITAL LABORATORY		1,800	138	7%	1,938
WALGREENS OAKLAND PARK	3	1,701	202	11%	1,906
OVIEDO MEDICAL CENTER		1,576	285	15%	1,861
DOCTORS HOSPITAL OF SARASOTA CLINICAL LABORATORY		1,600	183	10%	1,783
RAULERSON HOSPITAL		1,471	299	17%	1,770
LEE HEALTH COCONUT POINT CLINICAL LAB	2	1,415	345	20%	1,762
CLEVELAND CLINIC MARTIN NORTH HOSPITAL		1,514	212	12%	1,726
MEMORIAL HOSPITAL PEMBROKE	3	1,498	211	12%	1,712
AVERO DIAGNOSTICS - IRVING		1,552	141	8%	1,693
PALMS OF PASADENA HOSPITAL		1,413	232	14%	1,645
P4 CLINICAL, LLC	24	1,362	188	12%	1,574
PUTNAM COMMUNITY MEDICAL CENTER		1,359	213	14%	1,572
OPTEO LABORATORY		1,506	30	2%	1,536
SOUTH BAY HOSPITAL MICRO		1,282	248	16%	1,530
BETHESDA HOSPITAL WEST		1,347	154	10%	1,501
PWN HEALTH	7	988	496	33%	1,491
PHYSICIANS REGIONAL MEDICAL CENTER - COLLIER BLVD	1	1,137	336	23%	1,474
LOWER KEYS MEDICAL CENTER		1,315	134	9%	1,449
TWIN CITIES HOSPITAL	1	1,303	144	10%	1,448
BARTOW REGIONAL MEDICAL CENTER	1	1,196	201	14%	1,398
HOLIDAY CVS LLC		1,381	10	1%	1,391
QUEST DIAGNOSTICS - MIRAMAR	6	361	1,012	73%	1,379
SYNERGY LABORATORIES	7	1,235	126	9%	1,368
ST VINCENT'S MEDICAL CENTER - SOUTHSIDE		1,308	27	2%	1,335
AVECINA MEDICAL JULINGTON	1	1,101	224	17%	1,326
SACRED HEART-EMERALD COAST		1,085	193	15%	1,278
BMCT Molecular Diagnostics Subsection		1,037	234	18%	1,271
LAKESIDE MEDICAL CENTER		905	364	29%	1,269

Data through Sep 4, 2020 verified as of Sep 5, 2020 at 09:25 AM

Data in this report are provisional and subject to change.

PATENTS CHOICE LABORATORIES	Reporting lab	Inconclusive	Negative	Positive	Percent positive	Total
CUNDORE 1.12 91 88 1.20 CULF SPEEZE HOSPITAL LAB 1 1.02 1.09 1.07 1.11 HICH LARDS REGIONAL MEDICAL CENTER 974 1.08 1.38 1.01 MICH LITE PEDIATRICS URGERIT CARE 1.043 1.05 1.05 1.11 UNIVERSITY OR IMMAI HOSPITAL & CLINCS 2 1.078 4.04 1.11 UNIVERSITY OR IMMAI HOSPITAL & CLINCS 3 1.05 43 44 1.11 UNIVERSITY OR IMMAI HOSPITAL & CLINCS 3 1.05 43 44 1.11 UNIVERSITY OR IMMAI HOSPITAL 2 1.00 45 1.11 UNIVERS CUENTIFIC 3 1.05 43 44 1.10 VICA NO MARCHA 1 7.00 1.00 1.00 ENGLEWOOD COMMUNITY HOSPITAL 1 7.00 1.00 ENGLEWORD STALE 1 7.00 1.00 SENDIT STANDARD 1 7.00 1.00 SENDIT STANDARD 1 7.00 1.00	QUEST DIAGNOSTICS WOOD DALE	3	1,128	85	7%	1,216
SULP BREZE HOSPITAL LAB	PATIENTS CHOICE LABORATORIES		715	496	41%	1,211
HIGHLANDS REGIONAL MEDICAL CENTER 974 195 17% 1.1.	CLINICORE		1,112	91	8%	1,203
MEM 1	GULF BREEZE HOSPITAL LAB	1	1,022	149	13%	1,172
NGHT LITE PEDIATRICS URECENT CARE UNIVERSITY OF MIAM HOSPITAL & CLINICS 2 1,078 60 68 1,1,1 UNIVERSITY OF MIAM HOSPITAL & CLINICS 2 1,078 60 68 1,1,1 UNIVERSITY OF MIAM HOSPITAL & CLINICS 3 1,055 43 44 1,1,1 UNIVERSITY OF MIAM HOSPITAL & CLINICS 3 1,055 43 44 1,1,1 UNIVERSITY OF MIAM HOSPITAL & CLINICS 4 1,00 ORLANDO VA MEDICAL CENTER 5 1,00 ORLANDO VA MEDICAL CENTER CARLEAS 5 1,00 ORLANDO VA MEDICAL CENTER CARLEAS 5 1,00 ORLANDO VA MEDICAL CENTER CARLEAS 5 1,00 ORLANDO COMMUNITY HOSPITAL 5 1,00 ORLANDO VERTER CARLEAS 5 1,00 ORL	HIGHLANDS REGIONAL MEDICAL CENTER		974	196	17%	1,170
UNINERSITY OF MIAMI HOSPITAL & CLINICS 2 1.078 60 5% 1,1 UHEALTH DEERFIELD BEACH LABORATORY 3 1.058 43 44 1,1 WIGOR SCIENTER 2 608 449 42% 1,0 ORLANDO VA MEDICAL CENTER 559 163 168 1,0 AVECINA MEDICAL 752 262 268 1,0 CRIGEWOOD COMMUNITY HOSPITAL 900 61 68 99 LIMIS 902 61 68 99 BAPTIST EMERGENCY CENTER CALLEAF 707 165 17% 99 GENE BY GENE, GENOMICS RESEARCH CENTER LAB 31 67 65 7% 99 GENE BY GENE, GENOMICS RESEARCH CENTER LAB 31 67 65 7% 99 GENE BY GENE, GENOMICS RESEARCH CENTER LAB 31 67 65 7% 99 GENE BY GENE, GENOMICS RESEARCH CENTER LAB 31 67 65 7% 99 91 88 CLAWER STALL AB 20 61 <td>AVENTUS BIOLABS</td> <td>1</td> <td>629</td> <td>538</td> <td>46%</td> <td>1,168</td>	AVENTUS BIOLABS	1	629	538	46%	1,168
UHBAILTH DERRIFLID BEACH/UMSYLVESTER DEERFIELD BEACH LABORATORY 3 1.058 4.43 4.48 1.1.1 VIKOR SCIENTIFIC 2 6.06 449 428 1.0.0 DELIANDO VA MEDICAL CENTER 859 1.63 1.68 1.0.0 AVEGINA MEDICAL 752 2.02 2.68 1.0.0 ENGLISHOOD COMMUNITY HOSPITAL 902 381 848 99 BAPTIST EMERGENCY CENTER CAKLEAF 797 1.66 1.78 99 BAPTIST EMERGENCY CENTER CAKLEAF 798 1.06 1.78 99 ECRIE BY GENE, GENOMICS RESEARCH CENTER LAB 31 807 1.06 1.78 99 EUGHER SHOSPITAL 798 1.01 38 80 1.08 80 ELORIDA HEALTH EMERGENCY CENTER COUNTRY WALK 713 1.07 1.08 80 ELORIDA HOSPITAL CHANDO 75 72 1.09 1.0 80 STIMICENTS CLAY COUNTY 77 2.0 3.0 80 STIMICENTS CLAY COUNTY 67 4.0	NIGHT LITE PEDIATRICS URGENT CARE		1,043	101	9%	1,144
VIKOR SCIENTIFIC 2 608 449 42% 1,0 ORLANDO VA MEDICAL CENTER 859 163 16% 1,0 ARCEINA MEDICAL 752 262 26% 1,0 ENGLEWOOD COMMUNITY HOSPITAL 906 79 8% 99 LAHS 907 166 17% 99 MARINERS HOSPITAL 554 99 10% 99 GENE BY GENE, GENOMICS RESEARCH CENTER LAB 31 807 65 7% 99 ELOWERS HOSPITAL 722 157 18% 8 ELOWERS HOSPITAL 722 157 18% 8 ELOWERS HOSPITAL 722 157 18% 8 CLARITY LAB SOLUTIONS 713 74 10% 8 CLARITY LAB SOLUTIONS 745 74 10% 8 BAPTIST EMERICANY CENTER CLAY 752 10 3 8 CLORITY LA GUARDO 745 74 9% 8 PATHONDILLO CHARDO 7	UNIVERSITY OF MIAMI HOSPITAL & CLINICS	2	1,078	60	5%	1,140
ORLANDO VA MEDICAL CENTER 859 163 16% 1,00 AVEC ONA MEDICAL 752 262 269 1,00 CRUGLEWOOD COMMUNITY HOSPITAL 960 78 84 99 LIMIS 902 81 80 99 BAPTIST EMERGENCY CENTER OAKLEAF 797 166 17% 99 GENE BY GENE, GENOMICS RESEARCH CENTER LAB 31 807 65 74 99 FLOWERS HOSPITAL 755 99 11% 88 BAPTIST HEALTH EMERGENCY CENTER COUNTRY WALK 718 718 81 CLARITY LAB SOLUTIONS 718 713 16% 88 BAPTIST EMERGENCY CENTER CLAY 74 10 18 88 CLARITY LAB SOLUTIONS 71 71 78 88 88 BAPTIST EMERGENCY CENTER CLAY 71 75 78 88 88 BAPTIST EMERGENCY CENTER CLAY 71 71 71 78 78 88 CLARITY LAG 71 72	UHEALTH DEERFIELD BEACH/UMSYLVESTER DEERFIELD BEACH LABORATORY	3	1,055	43	4%	1,101
AVECINA MEDICAL 752 262 268 1,0 ENGLEWOOD COMMUNITY HOSPITAL 906 79 8% 90 LAHS 902 79 8% 99 BAPTIST EMERGENCY CENTER OAKLEAF 797 166 17% 99 MARINERS HOSPITAL 854 499 10% 99 FLOWERS HOSPITAL 798 69 11% 88 BAPTIST HEALTH EMERGENCY CENTER COUNTRY WALK 732 157 18% 88 CLARITY LAB SOLUTIONS 718 133 16% 88 FLORIDA HOSPITAL ORLANDO 745 74 9% 88 FLORIDA HOSPITAL ORLANDO 775 64 7% 88 FLORIDA HOSPITAL CONTY 775 75 7% 88 LABGORP 1 459 340 88 FLORIDA LASORATORY 77 50 3 61 77 ALAGORP 1 459 340 77 78 3 61 77	VIKOR SCIENTIFIC	2	608	449	42%	1,059
ENGLEWOOD COMMUNITY HOSPITAL 906 79 88 91 LIMHS 902 31 8% 91 BAPTIST EMERGENCY CENTER OAKLEAF 797 166 17% 91 MARINERS HOSPITAL 854 99 10% 99 ELOWER JOSENIAL 795 39 11% 88 BAPTIST HEART HEMERCENCY CENTER CUNTRY WALK 718 133 16% 88 BAPTIST HEMERT HEMERCENCY CENTER CLAY 718 133 16% 88 BAPTIST HEMERT CRUAY 745 10% 18 88 BAPTIST MERCHANDO 745 74 9% 88 ENCINCIA DOSPITAL CRUANDO 775 28 3% 88 ST VINCENTS CLAY COUNTY 775 28 3% 88 ILABCORP 1 499 340 43% 88 ILABCORP 1 499 340 43% 98 ILABCASTATA LAGUAL LABORATORY 3 617 13 10 7	ORLANDO VA MEDICAL CENTER		859	163	16%	1,022
IMMS 902 81 8% 92 BAPTIST EMERGENCY CENTER OAKLEAF 797 166 17% 99 MARINERS HOSPITAL 854 99 10% 99 GENE BY GENGE, GENOMICS RESEARCH CENTER LAB 31 807 65 7% 99 FLOWERS HOSPITAL 755 99 11% 88 BAPTIST HEALTH EMERGENCY CENTER COUNTRY WALK 732 157 18% 38 EAPTIST EMERGENCY CENTER CLAY 724 106 13% 88 FLORIDA HOSPITAL, CHANDO 745 74 9% 8 PATHINOSTICS 87 36 3% 8 ST VINCENTS CLAY COUNTY 77 26 3% 8 MINUTECLINC LLC 93703 77 26 3% 8 JACKSON HOSPITAL CLINICAL LABORATORY 3 617 13 17 DESOTO MEMORIAL HOSPITAL CLINICAL LABORATORY 3 617 13 17 SEASTHA CHANGE 578 123 30% 7	AVECINA MEDICAL		752	262	26%	1,014
BAPTIST EMERGENCY CENTER OAKLEAF 797 166 17% 99 MARINERS HOSPITAL 854 99 10% 99 EGNE BY GENE, GENOMICS RESEARCH CENTER LAB 31 807 69 11% 88 ELOWERS HOSPITAL 732 157 18% 88 EAPTIST HEALTH EMERGENCY CENTER COUNTRY WALK 732 157 18% 88 CLARITY LAB SOLUTIONS 74 133 16% 88 EAPTIST EMERGENCY CENTER CLAY 74 74 9% 88 EAPTIST EMERGENCY CENTER CLAY 74 9% 88 88 EAPTIST EMERGENCY CENTER CLAY 74 9% 88 88 EAPTIST EMERGENCY CENTER CLAY 14 73 74 <td>ENGLEWOOD COMMUNITY HOSPITAL</td> <td></td> <td>906</td> <td>79</td> <td>8%</td> <td>985</td>	ENGLEWOOD COMMUNITY HOSPITAL		906	79	8%	985
MARINERS HOSPITAL 854 99 10% 99 GENE BY GENE, GENOMICS RESEARCH CENTER LAB 31 807 65 7% 98 ELOWERS HOSPITAL 795 99 11% 88 BAPTIST HEALTH EMERGENCY CENTER COUNTRY WALK 732 157 18% 88 CLARITY LAB SOLUTIONS 718 133 16% 88 BAPTIST EMERGENCY CENTER CLAY 724 106 13% 88 FORTIAL OSPITAL ORLANDO 76 74 9% 88 PATHINOSTICS 84 735 90% 88 ST VINCENTS CLAY COUNTY 75 26 3% 88 LABCORP 1 459 340 34 88 ILABCORP 1 459 340 34 81 MINUTECLINIC LLA #3703 1 71 10% 71 JACKSON HOSPITAL CLINICAL LABORATORY 3 617 138 134 77 LORIZA LABORATORY ANALYSIS 1 1 24	LMHS		902	81	8%	983
GENE BY GENE, GENOMICS RESEARCH CENTER LAB 31 807 65 7% 98 FLOWERS HOSPITAL 795 99 11% 88 BAPTIST HEALTH EMERGENCY CENTER COUNTRY WALK 732 157 18% 88 CARRIY LAB SOLUTIONS 718 133 16% 88 BAPTIST EMERGENCY CENTER CLAY 718 133 16% 88 FLORIDA HOSPITAL CRIANDO 745 74 90 88 PATHNOSTICS 84 735 90 88 FLORIDA HOSPITAL CRIANDO 775 26 3% 88 LABCORP 1 459 340 43% 88 LABCORP 1 459 340 43% 88 MINUTECLINICAL LABORATORY 67 90 11% 77 JACKSON HOSPITAL CLINICAL LABORATORY 3 617 23 30 7 FLORIDA LABORATORY ANALYSIS 4 247 33 7 ASUARDA GENORITA LEDINICAL LEDINICAL LABORATORY 51 61	BAPTIST EMERGENCY CENTER OAKLEAF		797	166	17%	963
FLOWERS HOSPITAL 795 99 11% 88 BAPTIST HEALTH EMERGENCY CENTER COUNTRY WALK 732 157 18% 88 CLARITY LAB SOLITONS 718 133 16% 81 BAPTIST EMERGENCY CENTER CLAY 76 10 13% 88 BAPTIST DEAL ORLANDO 745 74 96 88 PATHNOSTICS 84 735 90% 88 ST VINCENTS CLAY COUNTY 775 26 3% 88 LABCORP 1 459 34 43% 88 MINUTECLINICAL LABORATORY 3 617 138 18% 77 JACKSON HOSPITAL CLINICAL LABORATORY 3 617 138 18% 77 PLOSIDA LABORATORY ANALYSIS 494 247 33% 77 SANTA ROSA MEDICAL CENTER 138 592 81% 77 PHYSICIANS STAT LAB 13 59 85% 77 CABCORP RTP 3 6 55 35% 77	MARINERS HOSPITAL		854	99	10%	953
BAPTIST HEALTH EMERGENCY CENTER COUNTRY WALK 732 157 18% 88 CLARITY LAB SOLUTIONS 718 133 16% 88 BAPTIST EMERGENCY CENTER CLAY 724 106 13% 88 FLORIDA HOSPITAL ORLANDO 724 106 13% 88 PATHNOSTICS 84 735 90% 88 ST VINCENTS CLAY COUNTY 775 26 3% 88 LABCORP 1 459 340 43% 88 LABCORP 1 459 340 43% 88 LABCORD HORDAL LABORATORY 677 70 11% 77 JACKSON HOSPITAL CLINICAL LABORATORY 3 617 138 18% 77 FLORIDA LABORATORY ANALYSIS 494 247 33% 77 FLORIDA LABORATORY ANALYSIS 511 223 30% 77 FLORIDA LABORATORY ANALYSIS 418 592 81% 77 CADITA LABORATORY ANALYSIS 51 25 81% <	GENE BY GENE, GENOMICS RESEARCH CENTER LAB	31	807	65	7%	903
CLARITY LAB SOLUTIONS 718 133 164 88 BAPTISE EMERGENCY CENTER CLAY 724 106 134 88 ELORIDA HOSPITAL ORLANDO 745 74 94 88 PATHINOSTICS 775 26 34 88 ST VINCENTS CLAY COUNTY 775 26 34 88 LABCORP 1 459 340 434 88 MINUTECLINICAL LABORATORY 697 90 114 77 JACKSON HOSPITAL CLINICAL LABORATORY 3 677 90 114 77 DESOTO MEMORIAL HOSPITAL CLINICAL LABORATORY 3 677 90 114 77 PESOTIO MEMORIAL HOSPITAL CLINICAL LABORATORY 3 678 159 224 77 SANTA ROSA MEDICAL CENTER 51 123 304 77 SANTA ROSA MEDICAL CENTER 3 10 59 854 77 CAPSTONE HEALTHORE 4 13 9 85 77 LABORDER FIT 3	FLOWERS HOSPITAL		795	99	11%	894
BAPTIST EMERGENCY CENTER CLAY 724 106 13% 88 FLORIDA HOSPITAL ORLANDO 745 74 9% 88 PATHOUSTICS 84 735 90% 88 ST VINCENTS CLAY COUNTY 75 26 3% 88 LABCORP 1 475 26 3% 88 LABCORP 713 75 10% 77 JACKSON HOSPITAL CLINICAL LABORATORY 697 90 11% 77 PLOSIDA LABORATORY ANALYSIS 494 247 33% 77 SAUTA ROSA MEDICAL CENTER 578 159 22% 77 SANTA ROSA MEDICAL CENTER 138 692 81% 77 CAPSTONE HEALTHCARE 138 692 81% 77 LABCORP RTP 3 100 599 85% 77 LABCORP RTP 3 10 599 85% 77 LABCORP RTP 3 10 599 85% 76 BADADORO LABO	BAPTIST HEALTH EMERGENCY CENTER COUNTRY WALK		732	157	18%	889
FLORIDA HOSPITAL ORLANDO 745 74 9% 8 PATHNOSTICS 84 735 90% 8 ST VINCENTS CLAY COUNTY 775 26 3% 86 LABCORP 1 459 340 436 86 LABCORD 15 459 10% 76 10% 76 JACKSON HOSPITAL CLINICAL LABORATORY 667 90 11% 77 10 10 10 77 FLORIDA LABORATORY ANALYSIS 3 617 138 18% 77 75 1518 227 33% 77 75 ASUATA ROSA MEDICAL CENTER 518 529 81% 77 75 ASUATA ROSA MEDICAL CENTER 151 23 30 77 75 ASUATA ROSA MEDICAL CENTER 151 25 38 75 75 ASUATA ROSA MEDICAL CENTER 151 25 38 75 75 ASUATA ROSA MEDICAL CENTER 15 3 10 6 75 4 75 75 ASUATA ROS	CLARITY LAB SOLUTIONS		718	133	16%	851
FLORIDA HOSPITAL ORLANDO 745 74 9% 8 PATHNOSTICS 84 735 90% 8 ST VINCENTS CLAY COUNTY 775 26 3% 86 LABCORP 1 459 340 96 16 LABCORD HOSPITAL CLINICAL LABORATORY 607 90 11% 77 JACKSON HOSPITAL CLINICAL LABORATORY 3 617 138 18% 77 ELORIDA LABORATORY ANALYSIS 494 247 33% 77 ASANTA ROSA MEDICAL CENTER 511 232 30% 77 PHYSICIANS STATL LAB 151 252 81% 77 SANTA ROSA MEDICAL CENTER 138 592 81% 77 PHYSICIANS STATL LAB 151 253 157 25 ABCORDER FAD 3 100 59 85% 77 LABCORD RADE SAL 15 15 16 16 16 17 16 ADAD MORI LABORATORY LLC 1 1	BAPTIST EMERGENCY CENTER CLAY		724	106	13%	830
PATHNOSTICS 84 735 90% 8 ST VINCENTS CLAY COUNTY 775 26 3% 86 LABCORP 1 459 340 43% 88 MINUTECLINICAL CHIRCAL LABORATORY 713 75 10% 77 JACKSON HOSPITAL CLINICAL LABORATORY 3 677 138 18% 77 DESOTO MEMORIAL HOSPITAL CLINICAL LABORATORY 3 677 438 18% 77 FLORIDA LABORATORY ANALYSIS 494 247 33% 77 SANTA ROSA MEDICAL CENTER 511 223 30% 77 SANTA ROSA MEDICAL CENTER 138 592 81% 77 CAPSTONE HEALTHCARE 138 592 81% 77 LABCORP RTP 3 100 599 85% 77 LABCORP RTP 3 10 599 85% 76 ADVANCE MEDICAL OF NAPLES 6 74 12% 66 ADVANCE MEDICAL OF NAPLES 1 58 <t< td=""><td>FLORIDA HOSPITAL ORLANDO</td><td></td><td>745</td><td>74</td><td>9%</td><td>819</td></t<>	FLORIDA HOSPITAL ORLANDO		745	74	9%	819
ST VINCENTS CLAY COUNTY 775 26 3% 88 LABCORP 1 459 340 43% 88 MINUTECLINIC LIC #3703 71 55 10% 77 JACKSON HOSPITAL CLINICAL LABORATORY 697 90 11% 77 DESOTO MEMORIAL HOSPITAL CLINICAL LABORATORY 3 617 138 188 77 FLORIDA LABORATORY ANALYSIS 494 247 33 77 ASSURANCE Scientific Laboratories 578 159 22% 77 SANTA ROSA MEDICAL CENTER 511 223 30% 77 PHYSICIANS STAT LAB 138 592 81% 77 CASTONE HEALTHCARE 138 592 81% 77 LABCORP RTP 3 10 599 85% 77 LABCORD NATURES 6 6 618 91% 66 ADVANCE MEDICAL OR NAPLES 7 6 6 6 6 6 BADRATORY 1 6	PATHNOSTICS		84	735	90%	819
MINITECLINIC LLC #3703 71 10 71 JACKSON HOSPITAL CLINICAL LABORATORY 697 90 11% 73 DESOTO MEMORIAL HOSPITAL CLINICAL LABORATORY 3 617 138 18% 73 FLORIDA LABORATORY ANALYSIS 494 247 33% 73 ASAITA ROSA MEDICAL CENTER 518 258 159 22% 73 SANTA ROSA MEDICAL CENTER 138 592 81% 73 PHYSICIANS STAT LAB 138 592 81% 73 CAPSTONE HEALTHCARE 474 256 35% 73 LABCORP RTP 3 100 599 85% 73 UNITED CLINICAL LABORATORY LLC 64 618 91% 66 ADVANCE MEDICAL OF NAPLES 490 178 27% 66 TAMPA COMMUNITY HOSPITAL 490 178 27% 66 BABADMOOR LABORATORY 1 26 74 12% 66 LAB24 INC 1 28 79 <t< td=""><td>ST VINCENTS CLAY COUNTY</td><td></td><td>775</td><td>26</td><td>3%</td><td>801</td></t<>	ST VINCENTS CLAY COUNTY		775	26	3%	801
JACKSON HOSPITAL CLINICAL LABORATORY 697 90 11% 77 DESOTO MEMORIAL HOSPITAL CLINICAL LABORATORY 3 617 138 18% 75 FLORIDA LABORATORY ANALYSIS 494 247 33% 76 ASSURANCE SCIENTIFIC Laboratories 578 159 22% 77 SANTA ROSA MEDICAL CENTER 511 223 30% 77 PHYSICIANS STAT LAB 138 592 81% 77 CAPSTONE HEALTHCARE 474 256 35% 77 UNITED CLINICAL LABORATORY LLC 64 618 91% 66 ADVANCE MEDICAL OF NAPLES 673 100% 66 TAMPA COMMUNITY HOSPITAL 490 178 27% 66 BARDMOR LABORATORY 1 28 598 95% 66 WALGREENS ORLANDO 563 58 9% 66 VAMC ORLANDO 563 58 9% 66 VAMC ORLANDO 281 329 54% 66	LABCORP	1	459	340	43%	800
DESOTO MEMORIAL HOSPITAL CLINICAL LABORATORY 3 617 138 18% 77 FLORIDA LABORATORY ANALYSIS 494 247 33% 77 Assurance Scientific Laboratories 578 159 22% 73 SANTA ROSA MEDICAL CENTER 511 223 30% 73 PHYSICIANS STAT LAB 138 592 81% 73 CAPSTONE HEALTHCARE 474 256 35% 73 LABCORP RTP 3 100 599 85% 74 UNITED CLINICAL LABORATORY LLC 64 618 91% 66 ADVANCE MEDICAL OF NAPLES 673 100% 66 TAMPA COMMUNITY HOSPITAL 490 178 27% 66 BARDMOOR LABORATORY 1 568 74 12% 66 LAB24 INC 1 28 598 95% 66 WALGREENS ORLANDO 563 58 9% 66 VAMC ORLANDO 303 316 51% 66	MINUTECLINIC LLC #3703		713	75	10%	788
DESOTO MEMORIAL HOSPITAL CLINICAL LABORATORY 3 617 138 18% 77 FLORIDA LABORATORY ANALYSIS 494 247 33% 77 Assurance Scientific Laboratories 578 159 22% 73 SANTA ROSA MEDICAL CENTER 511 223 30% 73 PHYSICIANS STAT LAB 138 592 81% 73 CAPSTONE HEALTHCARE 474 256 35% 73 LABCORP RTP 3 100 599 85% 74 UNITED CLINICAL LABORATORY LLC 64 618 91% 66 ADVANCE MEDICAL OF NAPLES 673 100% 66 TAMPA COMMUNITY HOSPITAL 490 178 27% 66 BARDMOOR LABORATORY 1 568 74 12% 66 LAB24 INC 1 28 598 95% 66 WALGREENS ORLANDO 563 58 9% 66 VAMC ORLANDO 303 316 51% 66	JACKSON HOSPITAL CLINICAL LABORATORY		697	90	11%	787
FLORIDA LABORATORY ANALYSIS 494 247 33% 77 Assurance Scientific Laboratories 578 159 22% 73 SANTA ROSA MEDICAL CENTER 511 223 30% 73 PHYSICIANS STAT LAB 138 592 81% 73 CAPSTONE HEALTHCARE 474 256 35% 73 LABCORP RTP 3 100 599 85% 74 UNITED CLINICAL LABORATORY LLC 64 618 91% 66 ADVANCE MEDICAL OF NAPLES 673 100% 66 TAMPA COMMUNITY HOSPITAL 490 178 27% 66 BARDMOOR LABORATORY 1 568 74 12% 66 LAB24 INC 1 28 598 95% 66 WALGREENS ORLANDO 563 58 9% 66 VAMIC ORLANDO 303 316 51% 66 VAMIC ORLANDO 281 329 54% 66 VAMIC ORLANDO	DESOTO MEMORIAL HOSPITAL CLINICAL LABORATORY	3	617	138	18%	758
Assurance Scientific Laboratories 578 159 22% 77 SANTA ROSA MEDICAL CENTER 511 223 30% 73 PHYSICIANS STAT LAB 138 592 81% 73 CAPSTONE HEALTHCARE 474 256 35% 73 LABCORP RTP 3 100 599 85% 74 UNITED CLINICAL LABORATORY LLC 64 618 91% 66 ADVANCE MEDICAL OF NAPLES 673 100% 67 TAMPA COMMUNITY HOSPITAL 490 178 27% 66 BARDMOOR LABORATORY 1 568 74 12% 66 UAB24 INC 1 28 598 95% 66 WALGREENS ORLANDO 563 58 9% 66 VAMC ORLANDO 303 316 51% 66 EGLIN AIRFORCE BASE LAB 478 138 22% 66 NONE 281 329 54% 66 QUEST 4 148 454 75% 66 PATIENTS FIRST - MAHAND RIVE 5	FLORIDA LABORATORY ANALYSIS		494	247	33%	741
SANTA ROSA MEDICAL CENTER 511 223 30% 73 PHYSICIANS STAT LAB 138 592 81% 73 CAPSTONE HEALTHCARE 474 256 35% 73 LABCORP RTP 3 100 599 85% 74 UNITED CLINICAL LABORATORY LLC 64 618 91% 66 ADVANCE MEDICAL OF NAPLES 673 100% 67 TAMPA COMMUNITY HOSPITAL 490 178 27% 66 BARDMOOR LABORATORY 1 568 74 12% 66 LAB24 INC 1 28 598 95% 66 WALGREENS ORLANDO 563 58 9% 66 VAMC ORLANDO 303 316 51% 66 EGLIN AIRFORCE BASE LAB 478 138 22% 66 NONE 281 329 54% 66 QUEST 4 148 454 75% 66 PATIENTS FIRST - MAHAN DRIVE 5 380 196 34% 56	Assurance Scientific Laboratories		578	159	22%	737
PHYSICIANS STAT LAB 138 592 81% 73 CAPSTONE HEALTHCARE 474 256 35% 73 LABCORP RTP 3 100 599 85% 74 UNITED CLINICAL LABORATORY LLC 64 618 91% 66 ADVANCE MEDICAL OF NAPLES 673 100% 67 TAMPA COMMUNITY HOSPITAL 490 178 27% 66 BARDMOOR LABORATORY 1 568 74 12% 66 LAB24 INC 1 28 598 95% 66 WALGREENS ORLANDO 563 58 9% 66 VAMC ORLANDO 303 316 51% 66 EGLIN AIRFORCE BASE LAB 478 138 22% 66 NONE 281 329 54% 66 QUEST 4 148 454 75% 66 PATIENTS FIRST - MAHAN DRIVE 164 429 72% 56 NON HAND AND CALLED	SANTA ROSA MEDICAL CENTER		511	223	30%	734
CAPSTONE HEALTHCARE 474 256 35% 75 LABCORP RTP 3 100 599 85% 76 UNITED CLINICAL LABORATORY LLC 64 618 91% 66 ADVANCE MEDICAL OF NAPLES 673 100% 67 TAMPA COMMUNITY HOSPITAL 490 178 27% 66 BARDMOOR LABORATORY 1 568 74 12% 66 LAB24 INC 1 28 598 95% 66 WALGREENS ORLANDO 563 58 9% 66 VAMC ORLANDO 303 316 51% 66 EGLIN AIRFORCE BASE LAB 478 138 22% 66 NONE 281 329 54% 66 QUEST 4 148 454 75% 66 PATIENTS FIRST - MAHAN DRIVE 164 429 72% 56 NORTHEAST 5 380 196 34% 56	PHYSICIANS STAT LAB		138	592	81%	730
LABCORP RTP 3 100 599 85% 77 UNITED CLINICAL LABORATORY LLC 64 618 91% 63 ADVANCE MEDICAL OF NAPLES 673 100% 67 TAMPA COMMUNITY HOSPITAL 490 178 27% 60 BARDMOOR LABORATORY 1 568 74 12% 60 LAB24 INC 1 28 598 95% 60 WALGREENS ORLANDO 563 58 9% 60 VAMC ORLANDO 303 316 51% 60 EGLIN AIRFORCE BASE LAB 478 138 22% 60 NONE 281 329 54% 60 QUEST 4 148 454 75% 60 PATIENTS FIRST - MAHAN DRIVE 164 429 72% 50 NCH NORTHEAST 5 380 196 34% 50	CAPSTONE HEALTHCARE		474	256	35%	730
UNITED CLINICAL LABORATORY LLC 64 618 91% 66 ADVANCE MEDICAL OF NAPLES 673 100% 67 TAMPA COMMUNITY HOSPITAL 490 178 27% 66 BARDMOOR LABORATORY 1 568 74 12% 66 LAB24 INC 1 28 598 95% 66 WALGREENS ORLANDO 563 58 9% 66 VAMC ORLANDO 303 316 51% 66 EGLIN AIRFORCE BASE LAB 478 138 22% 66 NONE 281 329 54% 66 QUEST 4 148 454 75% 66 PATIENTS FIRST - MAHAN DRIVE 164 429 72% 55 NCH NORTHEAST 5 380 196 34% 58	LABCORP RTP	3	100	599	85%	702
ADVANCE MEDICAL OF NAPLES TAMPA COMMUNITY HOSPITAL BARDMOOR LABORATORY 1 568 74 12% 66 LAB24 INC 1 28 598 95% 65 WALGREENS ORLANDO 563 58 9% 65 WALGREENS ORLANDO 564 558 59% 65 WALGREENS ORLANDO 565 568 58 9% 65 WALGREENS ORLANDO 566 58 9% 65 WALGREENS ORLANDO 567 58 9% 65 WALGREENS ORLANDO 568 58 9% 65 WALGREENS ORLANDO 569 58 9% 65 WALGREENS ORLANDO 569 59% 65 WALGREENS ORLANDO 570 59% 65 WA	UNITED CLINICAL LABORATORY LLC		64	618	91%	682
TAMPA COMMUNITY HOSPITAL 490 178 27% 60 BARDMOOR LABORATORY 1 568 74 12% 60 LAB24 INC 1 28 598 95% 60 WALGREENS ORLANDO 563 58 9% 60 VAMC ORLANDO 303 316 51% 60 EGLIN AIRFORCE BASE LAB 478 138 22% 60 NONE 281 329 54% 60 QUEST 4 148 454 75% 60 PATIENTS FIRST - MAHAN DRIVE 164 429 72% 56 NCH NORTHEAST 5 380 196 34% 58	ADVANCE MEDICAL OF NAPLES			673	100%	673
BARDMOOR LABORATORY 1 568 74 12% 64 LAB24 INC 1 28 598 95% 65 WALGREENS ORLANDO 563 58 9% 65 VAMC ORLANDO 303 316 51% 65 EGLIN AIRFORCE BASE LAB 478 138 22% 65 NONE 281 329 54% 65 QUEST 4 148 454 75% 66 PATIENTS FIRST - MAHAN DRIVE 164 429 72% 55 NCH NORTHEAST 5 380 196 34% 58	TAMPA COMMUNITY HOSPITAL		490	178	27%	668
LAB24 INC 1 28 598 95% 65 WALGREENS ORLANDO 563 58 9% 65 VAMC ORLANDO 303 316 51% 65 EGLIN AIRFORCE BASE LAB 478 138 22% 65 NONE 281 329 54% 65 QUEST 4 148 454 75% 66 PATIENTS FIRST - MAHAN DRIVE 164 429 72% 55 NCH NORTHEAST 5 380 196 34% 58	BARDMOOR LABORATORY	1	568	74	12%	643
WALGREENS ORLANDO 563 58 9% 65 VAMC ORLANDO 303 316 51% 65 EGLIN AIRFORCE BASE LAB 478 138 22% 65 NONE 281 329 54% 65 QUEST 4 148 454 75% 66 PATIENTS FIRST - MAHAN DRIVE 164 429 72% 55 NCH NORTHEAST 5 380 196 34% 58	LAB24 INC	1	28	598	95%	627
VAMC ORLANDO 303 316 51% 6 EGLIN AIRFORCE BASE LAB 478 138 22% 6 NONE 281 329 54% 6 QUEST 4 148 454 75% 6 PATIENTS FIRST - MAHAN DRIVE 164 429 72% 5 NCH NORTHEAST 5 380 196 34% 5						621
EGLIN AIRFORCE BASE LAB 478 138 22% 6 NONE 281 329 54% 6 QUEST 4 148 454 75% 6 PATIENTS FIRST - MAHAN DRIVE 164 429 72% 5 NCH NORTHEAST 5 380 196 34% 5						619
NONE 281 329 54% 63 QUEST 4 148 454 75% 60 PATIENTS FIRST - MAHAN DRIVE 164 429 72% 55 NCH NORTHEAST 5 380 196 34% 58						616
QUEST 4 148 454 75% 60 PATIENTS FIRST - MAHAN DRIVE 164 429 72% 55 NCH NORTHEAST 5 380 196 34% 58						610
PATIENTS FIRST - MAHAN DRIVE 164 429 72% 559 NCH NORTHEAST 5 380 196 34% 56		4				606
NCH NORTHEAST 5 380 196 34% 58		т				593
		5				581
PHAROS HEALTH 129 2/1/2 5	PHAROS HEALTH		433	139	24%	572

Data through Sep 4, 2020 verified as of Sep 5, 2020 at 09:25 AM

Data in this report are provisional and subject to change.

Reporting lab	Inconclusive	Negative	Positive	Percent positive	Total
LEE MEMORIAL HOSPITAL LAB			572	100%	572
ATLANTIS URGENT CARE		410	158	28%	568
NCH HEALTHCARE SYSTEM MICROBIOLOGY LAB		1	566	100%	567
ARCPOINT LABS - FORT MYERS	2	439	120	21%	561
HISTOPATHOLOGY SERVICES, LLC		480	68	12%	548
QUEST DIAGNOSTICS - IRVING	10	352	178	33%	540
ASSOCIATED PATHOLOGISTS, LLC		441	94	18%	535
HOLY CROSS HOSPITAL LABORATORY			522	100%	522
MAVERICK LABS		356	146	29%	502
SOUTHEAST ALABAMA MEDICAL CENT		451	44	9%	495
DYNIX DIAGNOSTICS	1	297	191	39%	489
LUMINUS DIAGNOSTICS		339	149	31%	488
WATSON CLINIC LLP MAIN		326	149	31%	475
HOLIDAY CVS LLC DBA CVSPHARMACY #5155		457	6	1%	463
MARTIN MEMORIAL LABORATORY AT ST LUCIE WEST		405	53	12%	458
PANCARE OF FLORIDA, INC			443	100%	443
AVECINA MEDICAL - SOUTHSIDE BLVD	1	420	21	5%	442
LAB CORP	1	183	235	56%	419
NORTH FLORIDA PEDIATRICS-TALLAHASSEE		385	33	8%	418
UAB HIGHLANDS LABORATORY		410	4	1%	414
ORLANDO VETERANS AFFAIRS MEDICAL CENTER		112	298	73%	410
MEDARBOR DIAGNOSTICS		1	404	100%	405
CENTRA CARE – WATERFORD LAKES		306	88	22%	394
NEW YORK STATE ELR - NORTH SHORE LONG ISLAND JEWISH HEALTH		364	23	6%	387
AMELIA URGENT CARE		172	211	55%	383
ECCOLAB GROUP	1	79	298	79%	378
QUEST DIAGNOSTICS NICHOLS INSTITUTE	5	353	17	5%	375
CLARITY LABS		322	49	13%	371
NEW YORK STATE ELR - NYU HOSPITALS CENTER CLINICAL LABORATORIES		350	12	3%	362
MEMORIAL PEMBROKE 24/7 CARE CENTER		268	93	26%	361
INFORM DIAGNOSTICS		349	4	1%	353
JAY HOSPITAL CLINICAL LABORATORY		253	87	26%	340
NEW YORK STATE ELR - LENCO MEDICAL LABORATORY		322	13	4%	335
SUNRISE MEDICAL LABORATORIES		257	63	20%	320
NCF DIAGNOSTICS & DNA TECHNOLOGIES	10	57	251	79%	318
DAVITA LABS		292	26	8%	318
ADVENT HEALTH CENTRA CARE: WATERFORD LAKES		248	68	22%	316
NEW YORK STATE ELR - DEPARTMENT OF CLINICAL LABS		301	5	2%	306
NXGEN MDX LLC	2	259	44	14%	305
TEMPUS CLINICAL LABORATORY	1	278	25	8%	304
BAPTIST MD ANDERSON CANCER CENTER		298	2	1%	300
NITE LITE PEDIATRICS		177	123	41%	300
TENNESSEE DOH - NASHVILLE	2	263	32	11%	297
STEWARD REFERENCE LABORATORY		140	157	53%	297
CORE DIAGNOSTIC LABORATORIES LLC		219	75	26%	294
LABCORP TAMPA	1	33	246	88%	280
LABSTAT LLC		280			280

Data through Sep 4, 2020 verified as of Sep 5, 2020 at 09:25 AM

Data in this report are provisional and subject to change.

Reporting lab	Inconclusive	Negative	Positive	Percent positive	Total
BAYA URGENT CARE		3	277	99%	280
VETERANS AFFAIRS MEDICAL CENTER LAB		9	269	97%	278
TALLAHASSEE PRIMARY CARE ASSOCIATES		263	9	3%	272
UNKNOWN		18	253	93%	271
THERADOC		150	121	45%	271
FLAGLER HOSPITAL	5	18	246	91%	269
EXPRESS GENE MOLECULAR DIAGNOSTIC LABORATORY		2	265	99%	267
SANFORD REFERENCE LAB		253	10	4%	263
FULGENT DIAGNOSTICS LABORATORY	4	248	8	3%	260
FLO-MEDILAB SERVICES		82	178	68%	260
GENESIS REFERENCE LABORATORIES		1	254	100%	255
HOLMES REGIONAL MEDICAL CENTER		3	250	99%	253
LABTECH DIAGNOSTIC		124	129	51%	253
EUROFINS NTD, LLC		219	28	11%	247
GESSLER CLINIC		1	245	100%	246
SMA SPECIALITY MEDICAL LAB		63	180	74%	243
SCIONLAB SERVICES LLC		221	12	5%	233
THE CENTER FOR URGENT CARE		164	67	29%	231
ASCEND CLINICAL		225	4	2%	229
JAMES A. HALEY VETERANS MICRO LAB			229	100%	229
ST CLOUD REGIONAL MEDICAL CENTER		126	102	45%	228
HENDRY REGIONAL MEDICAL CENTER		9	218	96%	227
ARCPOINT LABS OF TAMPA		129	97	43%	226
FLORIDA WOMAN CARE LABORATORY LLC		199	23	10%	222
TOM LEE COMMUNITY HEALTH CENTER		7	213	97%	220
INDIAN RIVER PATHOLOGY LLC		213	6	3%	219
MICROGEN DX		61	158	72%	219
CENTRA CARE		35	183	84%	218
MOLECULAR INFECTIOUS DISEASES		212	6	3%	218
BIOCERNA LLC	8	156	53	24%	217
MEDSCAN LABORATORY INC		136	80	37%	216
MINI ER ADULT AND PEDIATRIC URGENT CARE		201	11	5%	212
QUALITOX LABORATORIES		96	109	53%	205
MARTIN MEMORIAL MEDICAL CENTER LAB		100	103	51%	203
ADVENTHEALTH LAB		1	202	100%	203
ARCPOINT LABS OF WEST PALM BEACH			201	100%	201
VAMC WEST PALM LAB		5	196	98%	201
BAY PINES VAMC CLINICAL LABORATORY		4	195	98%	199
AUBURN UNIVERSITY MEDICAL CLINIC		155	43	22%	198
NCH HEALTHCARE BONITA		133	63	32%	196
PREMIER MEDICAL LABORATORY SERVICES		1	195	99%	196
GENESIS MEDICAL LABORATORY MIAMI FL.		78	116	60%	194
SEBASTIAN RIVER MEDICAL CENTER		152	41	21%	193
ADVENT HEALTH -TAMPA		74	117	61%	191
EMERGENCY PHYSICIANS MEDICAL CENTER			189	100%	189
PATHGROUP LABS LLC		90	98	52%	188
MIDWAY SPECIALTY CARE CENTER	1	101	86	46%	188

Data through Sep 4, 2020 verified as of Sep 5, 2020 at 09:25 AM

Data in this report are provisional and subject to change.

Reporting lab	Inconclusive	Negative	Positive	Percent positive	Total
C.W. BILL YOUNG VA MEDICAL CENTER		5	182	97%	187
CLINICAL REFERENCE LABORATORY		175	6	3%	181
BOCA BIOLISTICS REFERENCE LABORATORY	2	138	40	22%	180
FLORIDA HOSPITAL WAUCHULA		104	74	42%	178
HOLIDAY CVS LLC DBA CVS PHARMACY #5154		171	5	3%	176
NEW YORK STATE ELR - NEW YORK PRESBYTERIAN HOSPITAL CUMC CLINICAL		162	13	7%	175
UAB UNIVERSITY OF ALABAMA HOSPITAL LAB		167	7	4%	174
URGENT CARE CURE		126	45	26%	171
BAYCARE HEALTH SYSTEM		2	168	99%	170
ACUTIS DIAGNOSTICS	1	107	62	36%	170
GULF COAST MOLECULAR LABORATORIES	9	114	44	26%	167
COASTAL MED URGENT CARE		2	165	99%	167
SACRED HEART HOSPITAL ON THE GULF		106	61	37%	167
ASAP LAB LLC		95	72	43%	167
FAST TRACK URGENT CARE CENTER - CARROLLWOOD			165	100%	165
NEW YORK STATE ELR - MOUNT SINAI LABORATORY		154	8	5%	162
BUREAU OF CLINICAL LABORATORIES		132	28	18%	160
FAST TRACK URGENT CARE CENTER		1	158	99%	159
NEW YORK STATE ELR - NEW YORK HOSPITAL LABORATORIES	1	152	6	4%	159
WUESTHOFF REF LABORATORY			158	100%	158
LABSTAT		2	155	99%	157
NEO GENOMICS - FORT MYERS	1	150	4	3%	155
FLORIDA HOSPITAL HEARTLAND MED CTR LAKE PLACID		105	46	30%	151
US BIOTEK LABORATORIES	1	65	85	56%	151
UNIVERSITY OF ALABAMA		144	3	2%	147
ST JUDE CHILDREN'S RESEARCH HOSPITAL		135	11	8%	146
AMELIA EXPRESS CARE		51	93	65%	144
VAMC GAINESVILLE		2	139	99%	141
MACDILL AFB HOSPITAL		121	19	14%	140
IRL MARKET LAB ALACHUA		103	31	23%	134
INTEGRATED REGIONAL LABORATORIES		119	12	9%	131
ANGEL KIDS PEDIATRICS		112	19	15%	131
MEMPHIS PATHOLOGY LABORATORY	1	124	5	4%	130
AMERICAN PATHOLOGY PARTNERS		128	1	1%	129
BMHSI-AEL MICROBIOLOGY LABORATORY	2	102	24	19%	128
LEHIGH REGIONAL MEDICAL CENTER LAB		107	20	16%	127
MID-FLORIDA PATHOLOGY		87	40	31%	127
HEALTH FIRST-HOLMES REGIONAL			126	100%	126
VAMC BAY PINES		1	121	99%	122
PRIVA PATH LABS			122	100%	122
NEW PLANT CITY FAMILY CARE	1	25	94	78%	120
GARCIA CLINICAL LABORATORY		1	118	99%	119
ROSEN MEDICAL CENTER		105	13	11%	118
NEW YORK STATE ELR - ENZO CLINICAL LABS INC		117	1	1%	118
BAYFRONT HEALTH BROOKSVILLE			115	100%	115
PALM BEACH COUNTY HEALTH DEPT LAB		113	2	2%	115
SPARROW HEALTHCARE	2	1	112	97%	115

Data through Sep 4, 2020 verified as of Sep 5, 2020 at 09:25 AM

Data in this report are provisional and subject to change.

Reporting lab	Inconclusive	Negative	Positive	Percent positive	Total
FLORIDA MEDICAL CLINIC		54	60	53%	114
LEHIGH VALLEY GENOMICS			114	100%	114
COASTAL LABORATORIES		73	39	35%	112
ALLIED HEALTH FORT PIERCE		112			112
FLORIDA CLINICAL LABORATORY-BIOREFERENCE LABORATORIES		44	68	61%	112
LEON MEDICAL CENTER		7	104	94%	111
MEDICAL DIAGNOSTICS LABORATORIES,INC		18	91	83%	109
FULGENT GENETICS	2	80	27	25%	109
UR MEDICINE LABS- CENTRAL LABORATORY		106	2	2%	108
MILLENNIUM LAB SERVICES			107	100%	107
AVELLINO LAB USA, INC		105	2	2%	107
VAMC LAKE CITY		51	56	52%	107
SHORELINE PHYSICIAN GROUP			105	100%	105
MINUTECLINIC, LLC DBA MINUTECLINIC #4717		102	3	3%	105
NAVAL HOSPITAL - JACKSONVILLE		1	103	99%	104
BAPTIST HEALTH SOUTH FLORIDA		4	100	96%	104
MIDWAY SPECIALTY CARE CENTER DIAGNOSTICS	15	65	21	21%	101
SOLARIS DIAGNOSTICS		8	93	92%	101
STAGEZERO LIFE SCIENCES INC		89	11	11%	100
ACCU REFERENCE MEDICAL LAB			99	100%	99
CENTRACARE		5	92	95%	97
USAFSAM/PHE		23	73	76%	96
ADVENT HEALTH CENTRA CARE		15	80	84%	95
GENETWORKX		15	79	84%	94
DIAGNOSTIC SOLUTIONS		3	91	97%	94
FLORIDA COMMUNITY HEALTH CENTERS INC			93	100%	93
FISHERMENS HOSPITAL CLINICAL LAB		87	5	5%	92
Quest Diag Unspecifd		59	31	34%	90
ADVENTHEALTH CENTRA CARE OVIEDO		29	59	67%	88
DEPARTMENT OF VETERANS AFFAIRS JAMES A. HALEY VETERANS HOSPITAL			87	100%	87
BAY VIEW HEALTHCARE		68	19	22%	87
PACIFIC ANALYTICS			86	100%	86
AURORA DIAGNOSTICS BERNHARDT LABORATORIES PATHOLOGY SERVICE		72	13	15%	85
ADVENT HEALTH CENTRA CARE LONGWOOD		9	76	89%	85
ADVENTHEALTH CENTRA CARE ALTAMONTE SPRINGS		41	43	51%	84
USA HEALTH UNIVERSITY HOSPITAL CLINICAL LABORATORY		82	1	1%	83
HEALTHLINK DIAGNOSTIC LABORATORIES		1	82	99%	83
NORTH OKALOOSA MEDICAL CENTER		36	46	56%	82
CENTRAL FLORIDA HEALTH CARE		46	34	43%	80
ORLANDO HEALTH EMERGENCY DEPARTMENT		74	5	6%	79
PENSACOLA PEDIATRICS		54	23	30%	77
DOCTOR'S MEMORIAL HOSPITAL		15	62	81%	77
AVERO DIAGNOSTICS		53	24	31%	77
DYNAMIC MEDICAL USA			75	100%	75
SELECT LABORATORIES MARION COUNTY, LLC.			74	100%	74
HOLY CROSS HOSPITAL		1	71	99%	72
HOLI CROSS HOSPITAL		_		00,0	

Data through Sep 4, 2020 verified as of Sep 5, 2020 at 09:25 AM

Data in this report are provisional and subject to change.

Reporting lab	Inconclusive	Negative	Positive	Percent positive	Tota
MAYO CLINIC LABS - ROCHESTER MAIN CAMPUS		71	1	1%	72
AMERICAN RESEARCH LABS		4	68	94%	72
Highlands Regional Hospital		63	7	10%	70
UNKNOWN - BAD FACILITY CODE		20	49	71%	69
LABORATORY CORP OF AMERICA	2	26	41	59%	69
FAST TRACK URGENT CARE CENTER - RIVERVIEW			68	100%	68
QPS, LLC		67	1	1%	68
MORTON PLANT HOSPITAL			68	100%	68
LABORATORY SPECIALISTS OF MICHIGAN		1	67	99%	68
AMMON LABS		58	10	15%	68
ADVENTHEALTH CENTRA CARE WESLEY CHAPEL			68	100%	68
INTEGRITY LABORATORIES, LLC		5	62	93%	67
AEL- MEMPHIS		17	50	75%	67
DAVITA LABORATORY SERVICES		53	14	21%	67
HOSPITAL FOR SPECIAL SURGERY		65	1	2%	66
PROTEUS MOLECULAR AND CLINICAL LAB		50	16	24%	66
LIFEBRITE	1	5	59	91%	65
MIAMI VA HEALTHCARE SYSTEM			65	100%	65
FAST TRACK URGENT CARE CENTER - WESTCHASE			65	100%	65
NORTH FLORIDA/SOUTH GEORGA VETERANS HEALTH SYSTEM			63	100%	63
ADVENTHEALTH CENTRA CARE CARROLLWOOD			62	100%	62
SARAPATH DIAGNOSTICS			62	100%	62
FHMG-FLORIDA HOSPITAL MEDICAL GROUP		55	7	11%	62
ALLSOUTH URGENT CARE			61	100%	61
GENE BY GENE			61	100%	61
PROVIDENCE HOSPITAL LABORATORY		58	2	3%	60
FINLAY CLINICAL LABORATORY		24	36	60%	60
EXACT SCIENCES LABORATORIES, LLC		15	45	75%	60
REFUAH HEALTH CENTER LABORATORY		59	1	2%	60
MORTON PLANT HOSPITAL/LAB		1	59	98%	60
BLOCK, NATION, CHASE, AND SMOLEN FAMILY MEDICINE		38	20	34%	58
HURLBURT FIELD CLINIC		23	34	60%	57
NAVY HOSPITAL			57	100%	57
NORTH FLORIDA PEDIATRICS-LAKE CITY			56	100%	56
LABCORP BIRMINGHAM	1	5	50	89%	56
FAWCETT MEMORIAL HOSPITAL-LAB		1	55	98%	56
BAY MEDICAL CENTER SACRED HEART HEALTH SYSTEM		17	39	70%	56
VA MEDICAL CENTER		7	48	87%	55
NEW YORK STATE ELR - WADSWORTH HEALTH CENTER		52	3	5%	55
MINUTECLINIC		52	3	5%	55
BROWARD HEALTH MEDICAL CENTER		1	53	98%	54
QUEST INFECTIOUS DISEASE	1	48	4	8%	53
MOBILE INFIRMARY MED CENTER PATH LAB		44	8	15%	52
BAYCARE LAB		1	51	98%	52
OPTUM LABS LLC		5	46	90%	51
JEFFERY WEINZWEIG		1	50	98%	51
NOAH CLINICAL LABORATORY		40	11	22%	51

Data through Sep 4, 2020 verified as of Sep 5, 2020 at 09:25 AM

Data in this report are provisional and subject to change.

Reporting lab	Inconclusive	Negative	Positive	Percent positive	Tota
SARASOTA CO. HEALTH DEPT # 58		40	11	22%	51
ARTHREX MEDICAL CENTER		28	22	44%	50
RUSKIN HEALTH CENTER			50	100%	50
CVS PHARMACY NO 7881		49	1	2%	50
NEW YORK STATE ELR - EMPIRECITY LABORATORIES		42	8	16%	50
COMMUNITY HEALTH NORTHWEST FLORIDA		31	18	37%	49
BALDWIN PEDIATRICS		40	9	18%	49
325TH MEDICAL GROUP			49	100%	49
MILLENIUM PHYSICIANS GROUP			49	100%	49
P4 DIAGNOSTIX LABORATORY NETWORK		1	48	98%	49
MY CLINICAL LAB			49	100%	49
ADVENT HEALTH CENTRA CARE PALM COAST			48	100%	48
NXGEN MDX		18	30	63%	48
CBS LABORATORY		1	46	98%	47
VHA PUBLIC HEALTH REFERENCE LABORATORY- PALO ALTO		27	20	43%	47
FAST TRACK URGENT CARE CENTER - SOUTH TAMPA			46	100%	46
CAPE CANAVERAL HOSPITAL			46	100%	46
LAB CORP TAMPA			46	100%	46
TRADITION MEDICAL CENTER LABORATORY		21	25	54%	46
H LEE MOFFITT CANCER CENTER MICRO		46			46
BAYFRONT HEALTH ER PINELLAS PARK		19	26	58%	45
GENESIS DIAGNOSTICS			45	100%	45
EAST MANATEE FAMILY	1		44	98%	45
QUEST TAMPA (NEW YORK ELR)		35	10	22%	45
SMA SPECIALTY MEDICAL LAB		1	44	98%	45
FAST TRACK URGENT CARE CENTER - BRANDON			43	100%	43
QUEST DIAGNOSTICS-N ST PETERSBURG-5TH			43	100%	43
AMERICAN FAMILY PACE		10	33	77%	43
APP-UNIPATH, LLC		42	1	2%	43
GENESIS LABORATORY MANAGEMENT		9	34	79%	43
CITRUS MEMORIAL HEALTH SYSTEM LAB		2	40	95%	42
ADVENTHEALTH CENTRA CARE			42	100%	42
LAB CORP RTP	1	2	39	93%	42
FLORIDA HOSPITAL NEW SMYRNA		4	37	90%	41
PALM BAY HOSPITAL		1	40	98%	41
BAYFRONT HEALTH SEVEN RIVERS		41			41
NEW YORK STATE ELR - MONTEFIORE MEDICAL CENTER LABORATORIES - MOSES		34	7	17%	41
RCA LABORATORY SERVICES NEW YORK ELR		10	30	75%	40
ADVENTHEALTH CENTRA CARE LAKE MARY		29	11	28%	40
EGLIN REGIONAL MEDICAL CENTER		4	36	90%	40
LABCORP OF AMERICA	1	15	24	60%	40
GRAVITY DIAGNOSTICS, LLC		12	27	69%	39
NEW YORK STATE ELR - KALEIDA HEALTH CENTER FOR LABORATORY		35	4	10%	39
BAYFRONT		21	18	46%	39
UNIVERSITY HEALTH SYSTEM INC		35	4	10%	39
ADVENITUEAU TU OFNITRA CARE CANFORD		11	28	72%	20
ADVENTHEALTH CENTRA CARE SANFORD		7.7	20	1 2 70	39

Data through Sep 4, 2020 verified as of Sep 5, 2020 at 09:25 AM

Data in this report are provisional and subject to change.

Reporting lab	Inconclusive	Negative	Positive	Percent positive	Total
BAYFRONT HEALTH PORT CHARLOTTE			39	100%	39
LAB PLUS, LLC AT SAINT THOMAS WEST HOSPITAL		29	9	24%	38
HUNTSVILLE HOSPITAL LABORATORY		29	9	24%	38
ST VINCENT'S BIRMINGHAM LABORATORY		37	1	3%	38
DEVANSH LAB WERKS INC		30	8	21%	38
GENPATH			37	100%	37
GRAVITY DIAGNOSTICS		17	20	54%	37
FAST TRACK URGENT CARE CENTER - WESLEY CHAPEL			37	100%	37
MEDICAL DIAGNOSTIC LAB		2	35	95%	37
ALLIANCE PEDIATRICS		24	13	35%	37
SPECIALTY HEALTH AND REHABILITATION CENTER		30	6	17%	36
CAREMOUNT MEDICAL - PATHOLOGY		36			36
IRL		4	31	89%	35
VENICE REGIONAL MEDICAL LAB SERVICES			35	100%	35
ST. CLOUD MEDICAL GROUP		35			35
CAPITAL REGIONAL MEDICAL CENTER		2	33	94%	35
CLINICAL RESEARCH SEQUENCING PLATFORM		4	31	89%	35
NEW YORK STATE ELR - QUEST DIAGNOSTICS NICHOLS		32	2	6%	34
CHILDREN'S HOSPITAL OF ALABAMA		34			34
ALLIANCE OF PHYSICIANS AGAINST COVID-19			34	100%	34
LABFIRST - DEPARTMENT OF PATHOLOGY		33	1	3%	34
EXPERTUS LABORATORIES INC		13	21	62%	34
SANFORD LABORATORIES		27	7	21%	34
ASSOCIATED CLINICAL LABORATORIES		32	1	3%	33
DESOTO MEMORIAL HOSPITAL LAB			33	100%	33
AMERICA FAMILY CARE		21	11	34%	32
QUEST DIAGNOSTICS NICHOLS INSTITUTE- LPP		3	29	91%	32
ADVENTHEALTH CENTRA CARE LEE ROAD		20	12	38%	32
MINUTECLINIC DIAGNOSTIC OF RHODE ISLAND, LLC #729		31	1	3%	32
MINUTECLINIC DIAGNOSTIC OF MICHIGAN, PC #8029		32			32
VIERA HOSPITAL			31	100%	31
QUEST DIAGNOSTICS-VERO BEACH-37TH ST		31			31
VA		15	16	52%	31
NEW YORK STATE ELR - WHITE PLAINS HOSPTIAL CENTER LAB		31			31
DIAGNOSTIC LABORATORY OF OKLAHOMA		27	4	13%	31
BENTON PEDIATRICS INC		19	12	39%	31
ST. MARYS MEDICAL CENTER		1	30	97%	31
NORTH FLORIDA PEDIATRICS		1	29	97%	30
NEXT MOLECULAR ANALYTICS		1	29	97%	30
KENDALL REGIONAL MEDICAL CENTER LAB	3		27	90%	30
QUEST DIAGNOSTIC INC	1	3	26	87%	30
FINLAY CLINICAL LABORATORY INC		26	4	13%	30
DICKERT		26	4	13%	30
HEART OF FLORIDA REGIONAL MED CTR			30	100%	30
P4CLINICAL P4CLINICAL	3	2	24	83%	29
LAB			29	100%	29
RDX BIOSCIENCE,			29	100%	29

Data through Sep 4, 2020 verified as of Sep 5, 2020 at 09:25 AM

Data in this report are provisional and subject to change.

Reporting lab	Inconclusive	Negative	Positive	Percent positive	Tota
NEW YORK STATE ELR - NEWYORK-PRESBYTERIAN/QUEENS DIAGNOSTIC		28	1	3%	29
VAMC			29	100%	29
QUEST DIAGNOSTICS INC.			29	100%	29
JAMES A. HALEY VETERANS' HOSPITAL			29	100%	29
ADVENTHEALTH MEDICAL GROUP		27	2	7%	29
ELLENTON URGENT CARE			29	100%	29
QDX PATHOLOGY SERVICES		19	10	34%	29
ADVENTHEALTH PALM COAST			29	100%	29
SMA LAB		4	25	86%	29
DOH-WEST PALM BEACH BRANCH LABORATORY			28	100%	28
ADVENTHEALTH CENTRA CARE BRANDON			28	100%	28
INTERLAB		1	27	96%	28
INTERNAL LAB		24	4	14%	28
NEIGHBORHOOD MEDICAL CENTER		26	2	7%	28
HEALTH FIRST CAPE CANAVERAL HOSPITAL			27	100%	27
WUESTHOFF MEMORIAL HOSPITAL			27	100%	27
SOFT CELL LABORATORIES		25	2	7%	27
SUNCOAST LABS			27	100%	27
FHMG_CTR FOR SENIOR HEALTH		22	5	19%	27
CDC		17	9	35%	26
CENTRA CARE CONWAY			25	100%	25
VENICE REGIONAL MEDICAL CENTER			25	100%	25
ST. ANTHONY'S HOSPITAL			25	100%	25
PPD	2	20	3	12%	25
NEW YORK STATE ELR - CATHOLIC HEALTH SYSTEM DEPT LABORATORY		24			24
POPLAR HEALTHCARE PLLC	1	10	13	54%	24
NEW YORK STATE ELR - STONY BROOK UNIVERSITY MEDICAL CENTER		21	3	13%	24
BAYFRONT HEALTH SPRING HILL		1	22	96%	23
NIGHT LITE PEDIATRICS WINTER GARDEN		11	12	52%	23
TRUGENX			23	100%	23
FIRST CHOICE URGENT CARE			23	100%	23
PRIDE DIAGNOSTICS		20	3	13%	23
SIGNATURE HEALTHCARE OF NORTH FLORIDA		22	1	4%	23
AVENTIS BIO-SERVICES CTL		23			23
LABORATORY DYNAMICS		20	3	13%	23
ADVENT HEALTH FISH MEMORIAL		2	21	91%	23
AMELIA MEDICAL CARE			23	100%	23
AHSE ROP		23			23
MOLECULAR DIAGNOSTICS		1	22	96%	23
EGL GENETIC DIAGNOSTICS		1	21	95%	22
PENNSYLVANIA DEPT OF HEALTH		19	3	14%	22
IPSUM DIAGNOSTICS			22	100%	22
UNIVERSITY ALABAMA		22			22
PATRICK AIR FORCE BASE		1	21	95%	22
ST. JOSEPH'S HOSPITAL NORTH			22	100%	22
CAYUGA MEDICAL CENTER AT ITHACA		19	3	14%	22
OATOMA MEDIOAE GENTEN AT TITAOA		13		1 70	

Data through Sep 4, 2020 verified as of Sep 5, 2020 at 09:25 AM

Data in this report are provisional and subject to change.

Reporting lab	Inconclusive	Negative	Positive	Percent positive	Total
BROWARD HEALTH CORAL SPRINGS EPIDEMIOLOGY DEPT			21	100%	21
LABCORP - MIAMI		4	17	81%	21
CENTRA CARE – SOUTH ORANGE		7	14	67%	21
WUESTHOFF MEDICAL CENTER-MELBOURNE			21	100%	21
POINT OF CARE			21	100%	21
PRECISION HEALTH SOLUTIONS LAB			21	100%	21
MIAMI BEACH COMMUNITY HEALTH CENTER			21	100%	21
NEW YORK STATE ELR - UNIVERSITY HOSPITAL, STONY BROOK SOUTHAMPTON		21			21
MOLECULAR TESTING LABS			20	100%	20
ST. CLOUD HOSPITAL		20			20
ASSOCIATED PATHOLOGISTS		16	4	20%	20
ST FRANCIS HOSPITAL		14	6	30%	20
MAGNOLIA DIAGNOSTIC			20	100%	20
TIDE LABORATORIES		8	12	60%	20
PARRISH MEDICAL CENTER		1	19	95%	20
HEALTH FIRST-VIERA HOSPITAL			20	100%	20
OUT OF STATE		14	6	30%	20
MOBILE DIVISION LABORATORY		5	15	75%	20
EMPIRE CITY LABORATORIES INC		1	19	95%	20
JACKSON HEALTH SYSTEM			20	100%	20
ACCURATE DIAGNOSTIC LAB		19	1	5%	20
SUNQUEST		2	18	90%	20
EAST ALABAMA MEDICAL CENTER LABORATORY		13	6	32%	19
MINI ER AND URGENT CARE		1	18	95%	19
MAYO CLINIC LABS - ROCHESTER SUPERIOR DRIVE		2	17	89%	19
MALABAR/ADVENT CENTRA CARE			19	100%	19
INTEGRATED REGIONAL LABORATORIES - LARGO			19	100%	19
MED HEALTH SERVICES		18	1	5%	19
NEW YORK STATE ELR - WESTCHESTER MEDICAL CENTER		18			18
INTERCOASTAL MEDICAL GROUP			18	100%	18
MADISON CORE LABORATORIES		17	1	6%	18
LAB INTERMARKET FACILITY LAB			18	100%	18
DOCTORS MEMORIAL HOSPITAL		8	10	56%	18
CENTRA CARE – AZALEA PARK			18	100%	18
XPRESS WELLNESS URGENT CARE			18	100%	18
PALO ALTO VA MEDICAL CENTER		1	17	94%	18
TPCA CLINICAL LABORATORIES		15	3	17%	18
BOND CLINIC		1	17	94%	18
INTERLACHEN PEDIATRICS		14	4	22%	18
STONE WASH CLINICAL LABORATORIES		2	16	89%	18
CENTRA CARE- WINTER GARDEN		_	18	100%	18
NEW YORK STATE ELR - WILSON MEMORIAL REGIONAL MEDICAL CENTER		17	1	6%	18
SUNTREE INTERNAL MEDICINE		18	_		18
NEW YORK STATE ELR - BROOKDALE UNIVERSITY HOSPITAL		16	1	6%	17
WATSON CLINIC LLP SOUTH		10	17	100%	17
GENEDX		11	6	35%	17
			U	3370	1

Data through Sep 4, 2020 verified as of Sep 5, 2020 at 09:25 AM

Data in this report are provisional and subject to change.

Reporting lab	Inconclusive	Negative	Positive	Percent positive	Total
FHMG LAKE MARY PEDS		16	1	6%	17
QUEST DIAGNOSTICS NICHOLS INSTITUTE - SJC (LPP)		12	5	29%	17
BRANCH MEDICAL CLINIC			17	100%	17
REDITUS LABORATORIES			17	100%	17
AMERICAN HEALTH ASSOCIATES OF TAMPA		2	15	88%	17
CLEVELAND CLINIC FOUNDATION		9	8	47%	17
SEVEN RIVERS REGIONAL MEDICAL CENTER		4	13	76%	17
NEW YORK STATE ELR - QUEST DIAGNOSTICS INCORPORATED		14	3	18%	17
POINT WASHINGTON MEDICAL CLINIC			17	100%	17
PATHGROUP			17	100%	17
CLINICAL PATHOLOGY LABS		1	15	94%	16
CONNECTICUT DEPARTMENT OF HEALTH		14	2	13%	16
NADAL PEDIATRICS - VICTORIA STREET (3385)		3	13	81%	16
TGH		1	15	94%	16
COMMUNITY HEALTH CENTERS OF PINELLAS, INC.			16	100%	16
DOCTOR'S IN HOUSE LABORATORY			16	100%	16
LABCORP - CLEARWATER		3	13	81%	16
CONSOLIDATED LAB SERVICES		8	8	50%	16
DOCTORS MEMORIAL FAMILY MEDICINE			16	100%	16
HIGHLANDS MEDICAL CENTER		16			16
PARK WEST MEDICAL CENTER		15	1	6%	16
LABCORP INC		3	13	81%	16
TYNDALL AFB			15	100%	15
QUESTDIAGNOSTICS INCORPORATED		1	14	93%	15
NEW YORK STATE ELR - LENOX HILL HOSPITAL		13	2	13%	15
Diatherix Laboratories, LLC		5	10	67%	15
JACKSON NORTH MEDICAL CENTER		2	13	87%	15
QUEST DIAGNOSTICS INCORPORATED			15	100%	15
NORTHWEST FLORIDA COMMUNITY HOSPITAL		1	14	93%	15
MINUTECLINIC DIAGNOSTIC OF RHODE ISLAND, LLC #1544		15			15
NEW YORK STATE ELR - ROCHESTER GENERAL HOSPITAL LABORATORY		14	1	7%	15
GATEWAY/ADVENT CENTRA CARE			15	100%	15
DIATHERIX		13	2	13%	15
NORTH SHORE UNIVERSITY HOSPITAL LABORATORY		14	1	7%	15
LABORATORY OF FLORIDA			15	100%	15
ST VINCENTS MEDICAL CENTER RIVERSIDE NURSING		1	14	93%	15
TREE HOUSE PEDIATRICS		13	2	13%	15
HEALTH CENTRAL HOSPITAL			14	100%	14
LEE MEMORIAL HEALTH PARK LAB			14	100%	14
GOLDEN GATE FAMILY CLINIC			14	100%	14
POARCH BANC CREEK INDIANS TRIBAL HEALTH DEPARTMENT			14	100%	14
PHOSPHORUS DIAGNOSTICS		12	2	14%	14
SENIOR HEALTH OF WINTER PARK DUNDEE		14	_		14
SEMINOLE COUNTY HEALTH DEPARTMENT		13	1	7%	14
ORLANDO HEALTH		2	12	86%	14
		_			
THE TERRACE OF JACKSONVILLE			14	100%	14

Data through Sep 4, 2020 verified as of Sep 5, 2020 at 09:25 AM

Data in this report are provisional and subject to change.

Reporting lab	Inconclusive	Negative	Positive	Percent positive	Total
WHITE WILSON MEDICAL CENTER CLINIC			14	100%	14
MEDCOMP SCIENCES			14	100%	14
TROY REGIONAL MEDICAL CENTER		7	6	46%	13
TALLAHASSEE PRIMARY CARE ASSOC, PA		12	1	8%	13
UVMMC MICROBIOLOGY		12	1	8%	13
FLORIDA STATE HOSPITAL			13	100%	13
EMERALD COAST URGENT CARE		4	9	69%	13
BAPTIST SOUTH MEDICAL CENTER		2	11	85%	13
XERA MED RESEARCH			13	100%	13
NEW YORK STATE ELR - ERIE COUNTY MEDICAL CTR CLINICAL LABS		13			13
NEW YORK STATE ELR - BRONX LEBANON HOSPITAL-MEDICAL CENTER		12	1	8%	13
ADVANCED URGENT CARE		11	2	15%	13
VISITING PHYSICIANS ASSOCIATION LABORATORY		11	2	15%	13
DEPARTMENT OF VETERANS AFFAIRS MEDICAL CENTER			13	100%	13
SOUTHEAST FAMILY HEALTHCARE CENTER			13	100%	13
ADVENT HEALTH CENTRA CARE- KID'S CARE		12	1	8%	13
DOH		1	11	92%	12
LEON CHD		12			12
ADVENTHEALTH ZEPHYRHILLS			12	100%	12
NEW YORK STATE ELR - SARATOGA HOSPITAL LABORATORY		11	1	8%	12
ADVENTHEALTH CENTRA CARE CITRUS PARK			12	100%	12
DYNAMIC DNA LAB		1	11	92%	12
WESTPAC LABS		1	11	92%	12
Point of Care Testing			12	100%	12
CVS PHARMACY, INC DBA CVS/PHARMACY #5685		12			12
BROWARD DIALYSIS			12	100%	12
TOTAL RENAL LABORATORIES INC		7	5	42%	12
LAKE CITY VETERANS HOSPITAL			12	100%	12
CENTRA CARE – SAND LAKE			12	100%	12
FLORIDA DEPT OF HEALTH		4	8	67%	12
TEN HEALTHCARE		2	10	83%	12
SIGNATURE HEALTHCARE AT THE COURTYARD		10	2	17%	12
SANTA ROSA MEDICAL CENTER CLINICAL LAB		3	8	73%	11
PHYSICIANS STAT			11	100%	11
MINUTE CLINIC LLC #2216		11			11
SELECT REFERENCE LABORATORIES, LLC			11	100%	11
ACHS		2	9	82%	11
AMERICAN ESOTERIC LABORATORIES			11	100%	11
DELRAY MEDICAL CENTER LAB			11	100%	11
BAYCARE OUTREACH LABORATORY SERVICES		1	10	91%	11
ESCAMBIA COMMUNITY CLINIC			11	100%	11
MINUTE CLINIC INCORPORATE		10	1	9%	11
ADVENTHEALTH CENTRA CARE TEMPLE TERRACE			11	100%	11
FUNGAL REFERENCE LABORATORY		11			11
ADVENT HEALTH SEBRING			11	100%	11
FAST TRACK URGENT CARE CENTER - TYRONE			11	100%	11

Data through Sep 4, 2020 verified as of Sep 5, 2020 at 09:25 AM

Data in this report are provisional and subject to change.

PMC CHAUTAUQUA AT WCA LABORATORY ALM BEACH PATHOLOGY HELBY COUNTY HEALTH CARE CORPORATION DCONO MEDICAL CENTER DIAN RIVER MEDICAL CENTER JNCOAST COMMUNITY HEALTH CENTER OF ST. LUCIE	11 9 8	2	positive 18%	11
HELBY COUNTY HEALTH CARE CORPORATION DCONO MEDICAL CENTER DIAN RIVER MEDICAL CENTER JNCOAST COMMUNITY HEALTH CENTERS PEDIATRICS	8	2	1 20/	
DCONO MEDICAL CENTER DIAN RIVER MEDICAL CENTER JNCOAST COMMUNITY HEALTH CENTERS PEDIATRICS			10/0	11
DIAN RIVER MEDICAL CENTER JNCOAST COMMUNITY HEALTH CENTERS PEDIATRICS		3	27%	11
JNCOAST COMMUNITY HEALTH CENTERS PEDIATRICS	11			11
	11			11
ODIDA COMMUNITY HEALTH CENTED OF CT. LUCIE	6	5	45%	11
ORIDA COMMUNITY HEALTH CENTER OF ST. LUCIE		11	100%	11
ROMEDICA LABORITORIES	10	1	9%	11
EDICAL LABORATORY DIAGNOSTICS		10	100%	10
APTIST PRIMARY CARE	3	7	70%	10
CADIAN DIAGNOSTIC LABORATORIES	8	2	20%	10
RSONALIZED GENETIC TESTING		10	100%	10
DRE LABORATORY	1	9	90%	10
EW YORK STATE ELR - NEW YORK CITY DEPARTMENT OF HEALTH & MENTAL	9	1	10%	10
KE MARY KIDS CENTRA CARE		10	100%	10
EY PRIMARY CASE		10	100%	10
EYS MEDICAL GROUP		10	100%	10
RCPOINT LABS - BIRMINGHAM	10			10
EW JERSEY DEPARTMENT OF HEALTH COMMUNICABLE DISEASE SERVICE	3	7	70%	10
REVARD HEALTH ALLIANCE		10	100%	10
oReference Laboratories, Inc		10	100%	10
ED FAST URGENT CARE CENTER		10	100%	10
ARKWEST MEDICAL CENTER	9	1	10%	10
KE BALDWIN CBOC	9	1	10%	10
C URGENT CARE	1	9	90%	10
EW YORK STATE ELR - CATHOLIC HEALTH SERVICES REGIONAL LABORATORY	8	2	20%	10
ROWARD HEALTH CARE		10	100%	10
EW YORK STATE ELR - LOURDES HOSPITAL INC	9			9
ENTRA CARE-LBV		9	100%	9
EW YORK STATE ELR - GOOD SAMARITAN HOSPITAL LABORATORY	9			9
NIVERSITY OF WEST FLORIDA STUDENT HEALTH SERVICES		9	100%	9
AY PINES VA	1	8	89%	9
ORIDA HOSPITAL LABS		9	100%	9
D LABS	2	7	78%	9
EW YORK STATE ELR - VASSAR BROTHERS MEDICAL CENTER LABORATORY	9			9
REATIVE TESTING SOLUTIONS	3	6	67%	9
ASSACHUSETTS GENERAL HOSPITAL	1	8	89%	9
CPM MANUAL MICROBIOLOGY	1	8	89%	9
VINCENT'S EAST LABORATORY	8	1	11%	9
AY CARE OCCUPATIONAL CLINIC		9	100%	9
ATHOGENIUS LABORATORIES	2	7	78%	9
ENTURY HEALTH AND REHABILITATION CENTER		9	100%	9
ICHIGAN DEPARTMENT OF HEALTH AND HUMAN SERVICES		9	100%	9
JNTINGTON HOSPITAL LABORATORY	8	1	11%	9
GENE MOLECULAR LABS	1	7	88%	8
EW YORK STATE ELR - ST PETER'S BENDER LABORATORY	8			8
MEERAH LABS		8	100%	8

Data through Sep 4, 2020 verified as of Sep 5, 2020 at 09:25 AM

Data in this report are provisional and subject to change.

Reporting lab	Inconclusive	Negative	Positive	Percent positive	Total
BIOREFERENCE LABORATORIES		3	5	63%	8
PRATTVILLE BAPTIST HOSPITAL		7	1	13%	8
LEE MEMORIAL LAB GULF COAST	2		6	75%	8
THE COMMONWEALTH OF MASSACHUSETTS			8	100%	8
PARAMOUNT URGENT CARE - OVIEDO		2	6	75%	8
SPORTS DRUG TESTING LABORATORY			8	100%	8
BIOFIRE			8	100%	8
BAYCARE LABORATORIES			8	100%	8
UMHC/SYLVESTER AT KENDALL		1	7	88%	8
DOCTOR'S IN HOUSE LAB			8	100%	8
CVS PHARMACY # 10423		7	1	13%	8
NEW YORK STATE ELR - NORTH CENTRAL BRONX HOSP		7	1	13%	8
BAYONET POINT MEDICAL CENTER			8	100%	8
GENEUS DIAGNOSTICS			8	100%	8
ASCENSION ST. VINCENT'S PRIMARY CARE			8	100%	8
AIM LABORATORIES			8	100%	8
APPLE DIAGNOSTICS LAB		3	5	63%	8
SYLVESTER AT PLANTATION LABORATORY		7	1	13%	8
NORTH CAROLINA DEPARTMENT OF HEALTH & HUMAN SERVICES			8	100%	8
STATE LAB		1	7	88%	8
ST. JOSEPH HOSPITAL AND HEALTH CARE INC.			8	100%	8
MHHS All Lab Subsection		8			8
WOLFSON (USE BAPTIST)			8	100%	8
ADVENTHEALTH CENTRA CARE ORMOND BEACH			8	100%	8
CHEMISYS LABORATORIES			8	100%	8
PECONIC BAY MEDICAL CENTER LABORATORY		6	2	25%	8
NEW YORK STATE ELR - JAMES J PETERS VA MEDICAL CENTER		6	2	25%	8
COMMUNITY HEALTH CENTER		2	6	75%	8
HEALTHQUEST LABORATORIES		2	6	75%	8
HEALTHMARK REGIONAL HOSPITAL LAB		3	4	57%	7
LONGLEAF DIAGNOSTIC LABORATORIES		2	5	71%	7
FLORIDA HOSPITAL KISSIMMEE		4	3	43%	7
UNIVERSITY HOSPITAL - STONY BROOK EASTERN		7			7
ARCHBOLD MEMORIAL HOSPITAL/LAB		3	4	57%	7
ROCKLEDGE			7	100%	7
FLORIDA DEPARTMENT OF HEALTH IN LAKE COUNTY		3	4	57%	7
CLEVELAND CLINIC			7	100%	7
ORMOND BEACH CENTRA CARE			7	100%	7
BOZEMAN HEALTH DEACONESS HOSPITAL		4	3	43%	7
UNIPATH			7	100%	7
NEW YORK STATE ELR - HUDSON VALLEY HOSPITAL CENTER LABORATORY		6	1	14%	7
CENTRA CARE HUNTER'S CREEK		1	6	86%	7
SOUTHEAST ALABAMA MEDICAL CENTER			7	100%	7
INTERMOUNTAIN CENTRAL LAB		1	6	86%	7
CANTON-POTSDAM HOSPITAL LABORATORY		7			7
FLORIDA CLINICAL LAB		•	7	100%	7
Maury Regional Hospital		4	3	43%	7

Data through Sep 4, 2020 verified as of Sep 5, 2020 at 09:25 AM

Data in this report are provisional and subject to change.

Reporting lab	Inconclusive	Negative	Positive	Percent positive	Total
QUEST DIAGNOSTIC CLINICAL LABORATORIES		5	2	29%	7
MINUTECLINIC DIAGNOSTIC OF RHODE ISLAND, LLC #212		7			7
LONGWOOD FAMILY PRACTICE		7			7
SPECIALITY LABORATORIES,INC		6	1	14%	7
NORTH BAY HOSPITAL			7	100%	7
NO NAME		5	2	29%	7
ABBOTT			7	100%	7
ST CATHERINE OF SIENA HOSPITAL		7			7
LEE COUNTY HEALTH DEPARTMENT		4	3	43%	7
LAB CORP OF AMERICA		2	5	71%	7
MEDEMERGE		6	1	14%	7
NEW YORK STATE ELR - LABORATORY ALLIANCE OF CENTRAL NEW		7			7
FLORIDA DEPARTMENT OF HEALTH IN HILLSBOROUGH COUNTY			7	100%	7
BIO-REFERENCE LABORATORIES			7	100%	7
NEW YORK PRESBYTERIAN - ALLEN HOSPITAL		7			7
NORTHWELL HEALTH PLAINVIEW HOSPITAL LABORATORY		5	2	29%	7
BIOCEPT			6	100%	6
ROCKLEDGE FAMILY HEALTH			6	100%	6
MINUTECLINIC #4760		6			6
BAYCARE MEDICAL GROUP INC			6	100%	6
LABCORP - NAPLES		1	5	83%	6
NEW YORK STATE ELR - JAMAICA HOSPITAL MEDICAL CENTER		6			6
EXOSOME DIAGNOSTICS		6			6
QUOTIENT SCIENCES			6	100%	6
TRUE HEALTH DIAGNOSTICS		1	5	83%	6
ADVENTHEALTH PEDIATRICS/LAKE MARY PEDS		5	1	17%	6
CENTRA CARE – APOPKA			6	100%	6
TOTAL ACCESS URGENT CARE			6	100%	6
PALMETTO HEALTH ALLIANCE		3	3	50%	6
GENE STREET LABORATORIES, LLC		6			6
TAMIAMI LAB MILLENIUM			6	100%	6
PALM BAY URGENT CARE			6	100%	6
DCH REGIONAL MEDICAL CENTER LABORATORY		6			6
COVANCE CENTRAL LABORATORY			6	100%	6
VIRTUA VOORHEES HOSPITAL		4	2	33%	6
LABCORP NEW PORT RICHEY			6	100%	6
NICHOLS INSTITUTE QUEST DIAGNOSTICS	1	2	3	50%	6
MONCRIEF ARMY HEALTH CLINIC			6	100%	6
BROOKWOOD BAPTIST MEDICAL CENTER		6			6
LABCORP BURLINGTON CYTO		5	1	17%	6
DALE MEDICAL CENTER		3	3	50%	6
FLORIDA GULF COAST UNIVERSITY			6	100%	6
FAST TRACK URGENT CARE CENTER - SEMINOLE			6	100%	6
ST JOSEPH HOSPITAL		5	1	17%	6
MICHIGAN DEPARTMENT OF COMMUNITY HEALTH		1	5	83%	6
ACH			6	100%	6

Data through Sep 4, 2020 verified as of Sep 5, 2020 at 09:25 AM

Data in this report are provisional and subject to change.

Reporting lab	Inconclusive	Negative	Positive	Percent positive	Total
SOUTH GEORGIA MEDICAL CENTER		1	5	83%	6
FLORIDA WOMAN CARE LABORATORY			6	100%	6
MONTEFIORE NEW ROCHELLE HOSPITAL		6			6
DOH JACKSONVILLE CENTRAL LABORATORY		3	3	50%	6
FLORIDA PEDIATRICS			6	100%	6
STATEN ISLAND UNIVERSITY HOSPITAL-POUCH		6			6
ST ELIZABETH MEDICAL CENTER LABORATORY		6			6
BOCA RATON REGIONAL HOSPITAL LAB			6	100%	6
JFK MEDICAL CENTER NORTH LAB			5	100%	5
COMMUNITY HEALTH OF SOUTH FLORIDA			5	100%	5
OMNICARE PHARMACY OFTEXAS 1, LP DBA OMNICARE		5			5
UNIVERSITY OF MIAMI HEPATOLOGY DIAGNOSTIC LABORATORY			5	100%	5
UPMC HEALTH SYSTEM		4	1	20%	5
XRL SXF REF LAB		5			5
NORTH OKALOOSA PHYSICIAN GROUP		5			5
THOMAS JEFFERSON UNIVERSITY HOSPITAL		4	1	20%	5
WALGREENS #03413		3	2	40%	5
ROBERT WOOD JOHNSON HOSPITAL		4	1	20%	5
BROWARD COUNTY HEALTH DEPT.			5	100%	5
MAKO MEDICAL LABORATORIES		1	4	80%	5
RIVERSIDE MEDICAL GROUP		4	1	20%	5
ST VINCENT'S CHILTON		4	1	20%	5
ADVENT HEALTH NEW SMYRNA BEACH			5	100%	5
ADVENTHEALTH CENTRA CARE DAYTONA BEACH			5	100%	5
COLORADO DEPARTMENT OF PUBLIC HEALTH AND ENVIRONMENT			5	100%	5
DORAL URGENT CARE			5	100%	5
LABCORP DIAGNOSTICS-MIAMI		2	3	60%	5
REHABILITATION CENTER AT PARK PLACE		5			5
SAINT PETER'S UNIVERSITY HOSPITAL		5			5
ADVENTHEALTH CENTRA CARE WINTER PARK			5	100%	5
THE VILLAGES CLINICAL LAB		4	1	20%	5
NORTHWESTERN MEMORIAL HOSPITAL		·	5	100%	5
LAWTON CHILES HEALTH CENTER			5	100%	5
ARNOT OGDEN MEDICAL CENTER LABORATORY		5	<u> </u>	20070	5
ST ANTHONY NORTH			5	100%	5
INDIAN RIVER CHD VERO BEACH		4	1	20%	5
TMH PHYSICIAN PARTNERS - MONTICELLO		5	-	2070	5
BIOTECH		J	5	100%	5
MANATEE PEDIATRICS			5	100%	5
WATAUGA MEDICAL CENTER		3	2	40%	5
FRANCES WARDE MEDICAL LABORATORY		2	3	60%	5
CAPITAL HEALTH PLAN LABORATORIES		2	5	100%	5
Cleveland Clinic Laboratories		1	4	80%	5
NEW YORK STATE ELR - SOUTHSIDE HOSPITAL NORTHWELL HEALTH LABORATORY		4	1	20%	5
HOLY NAME MEDICAL CENTER		5	T	20%	5
BEAUMONT LABORATORY		5	5	100%	5
			5	100%	5

Data through Sep 4, 2020 verified as of Sep 5, 2020 at 09:25 AM

Data in this report are provisional and subject to change.

Reporting lab	Inconclusive	Negative	Positive	Percent positive	Total
MAINSTREET FAMILY CARE		1	4	80%	5
LEHIGH VALLEY HOSPITAL		3	2	40%	5
LAKELAND REGIONAL HEALTH			5	100%	5
AEL KNOXVILLE			5	100%	5
FLORIDA HOSPITAL		1	4	80%	5
SHELBY BAPTIST MEDICAL CENTER		2	3	60%	5
UNKNOWN LAB			5	100%	5
VAVA PARTNERS LLC		2	3	60%	5
CAREWELL 301 - WARWICK			5	100%	5
METRO KNOXVILLE HMA		5			5
CAPE REGIONAL MEDICAL CENTER		4			4
PRECISION LABS LLC		1	3	75%	4
AURORA DIAGNOSTICS			4	100%	4
PEDIATRIC HEALTH CARE ALLIANCE			4	100%	4
UNIVERSITY HOSPITAL		2	2	50%	4
GENUS DIAGNOSTICS			4	100%	4
SUNCOAST URGENT CARE			4	100%	4
NEW YORK STATE ELR - BROOKLYN HOSPITAL CENTER DOWNTOWN CAMPUS		4			4
BAPTIST MEDICAL PLAZA AT DORAL URGENT CARE CENTER		4			4
MINUTECLINIC DIAGNOSTIC OF TEXAS, LLC		4			4
WEST PACIFIC MEDICAL LABORATORY			4	100%	4
DOCTORS CLINICAL LABORATORY, INC		3	1	25%	4
IRL MARKET LAB			4	100%	4
BAPTIST MEDICAL CENTER EAST		2	2	50%	4
BAY CARE			4	100%	4
AMERICAN FAMILY CARE			4	100%	4
QUEST DIAGNOSTIC			4	100%	4
COVENIENT CARE MEDICAL CLINIC			4	100%	4
SONIC REFERENCE LABORATORY			4	100%	4
GENUS3		1	3	75%	4
FAMILY HEALTH CENTERS OF SWF LABS		1	3	75%	4
IU HEALTH PATHOLOGY			4	100%	4
METHODIST MEDICAL CENTER		3	1	25%	4
WALGREENS NO 09204		4			4
STATEN ISLAND UNIVERSITY HOSPITAL		4			4
DAVITA LABORATORY		4			4
SOUTHWESTERN REGIONAL MEDICAL CENTER - TULSA		4			4
GULF COAST MEDICAL GROUP			4	100%	4
FISHERMEN'S HOSPITAL			4	100%	4
MOUNT DORA PEDIATRICS		4			4
MEDLOGIC, LLC		1	3	75%	4
INTERMARKET FACILITY			4	100%	4
NEW YORK STATE ELR - SAMARITAN HOSPITAL LABORATORY		4			4
MISSOURI DEPARTMENT OF HEALTH AND SENIOR SERVICES			4	100%	4
METROPOLITAN HOSPITAL CENTER		4			4
METHOR CENTRAL CENTER					
MINUTECLINIC DIAGNOSTIC OF RHODE ISLAND, LLC #590		4			4

Data through Sep 4, 2020 verified as of Sep 5, 2020 at 09:25 AM

Data in this report are provisional and subject to change.

Reporting lab	Inconclusive	Negative	Positive	Percent positive	Total
LINCOLN MEDICAL AND MENTAL HEALTH CENTER		4			4
BAYFRONT HEALTH PUNTA GORDA			4	100%	4
ILLINOIS DEPT OF PUBLIC HEALTH LAB - SPRINGFIELD			4	100%	4
UNIVERSITY OF CHICAGO MEDICAL CENTER LAB			4	100%	4
STATEN ISLAND UNIVERSITY HOSPITAL SEGUINE AVE		4			4
QUEST DIAGNOSTICS- MELBOURNE			4	100%	4
NORTHSHORE UNIVERSITY HEALTHSYSTEM EVANSTON HOSPITAL LAB			4	100%	4
TA LABCORP TAMPA			4	100%	4
QUEST DIAGNOSTIC INC TECHINICAL			4	100%	4
FINLAY C. LABORATORY		3	1	25%	4
WALGREENS #6637		4			4
CONNECTDX			4	100%	4
DELAWARE CVS PHARMACY, LLC		4			4
ADVENTHEALTH CENTRA CARE DELAND			4	100%	4
OKLAHOMA STATE UNIVERSITY DIAGNOSTIC LAB			4	100%	4
NEW HAMPSHIRE DEPARTMENT OF HEALTH AND HUMAN SERVICES		3	1	25%	4
CAPE COD HOSPITAL			4	100%	4
EXPRESS TESTING-ONE			4	100%	4
MI2297090CV HOLLAND-23D2189684		4			4
NEWYORK-PRESBYTERIAN/ LAWRENCE HOSPITAL LABORATORY		4			4
AARK LABORATORY		4			4
EMERGENCY MEDICAL CENTER			4	100%	4
ABBOTT NORTHWESTERN HOSPITAL LAB		1	3	75%	4
UAB		3	1	25%	4
VA GULF COAST VETERANS HEALTH CARE SYSTEM			4	100%	4
DTR LABS		3	1	25%	4
MONTANA PUBLIC HEALTH LAB			3	100%	3
ST LUKES HOSPITAL LABORATORY		2	1	33%	3
WASHINGTON REHABILITATION AND NURSING CENTER		3			3
JAMES A HALEY VETERAN'S HOSPITAL			3	100%	3
NORTHERN DUTCHESS HOSPITAL LABORATORY		3	_		3
WALGREENS #05398		2	1	33%	3
WALGREENS #17132		3	_	30/3	3
NEW YORK STATE ELR - ORANGE REGIONAL MEDICAL CENTER LABORATORY		3			3
WALGREENS #04834		3			3
TANNER MEDICAL CENTER EAST AL		3			3
PINELLAS COUNTY HEALTH DEPARTMENT		2	1	33%	3
MARSHALL MEDICAL CENTER SOUTH LAB		2	1	33%	3
LABCORP RARITAN		3	_	3370	3
SAMARITAN MEDICAL CENTER		3			3
LAKE WALES MEDICAL CENTER INC		J	3	100%	3
VIRACOR		2	1	33%	3
KEY WEST URGENT CARE, INC		3		3370	3
WALGREENS #10775		3			3
NITE LITE PEDIATRICS - PORT ST. LUCIE		2	1	33%	3
ELINEIDO.3 ELUDI 31 110 IC		_		JJ /0	3
SPECTOR SCIENTIFIC LAB			3	100%	3

Data through Sep 4, 2020 verified as of Sep 5, 2020 at 09:25 AM

Data in this report are provisional and subject to change.

Reporting lab	Inconclusive	Negative	Positive	Percent positive	Tota
PATIENT FIRST - ALLENTOWN			3	100%	3
ST JOSEPH WOMENS HOSPITAL			3	100%	3
PENN MEDICINE PRINCETON MEDICAL CENTER		3			3
KETTERING HEALTH			3	100%	3
PALM BEACH COUNTY HEALTH DEPARTMENT LABORATORY			3	100%	3
WESLEY CHAPEL INTERNAL MEDICINE AND PEDIATRICS			3	100%	3
WIMAUMA COMMUNITY HEALTH CENTER		1	2	67%	3
SANFORD MOBILE LAB		1	2	67%	3
TIMBER RIDGE LABORATORY			3	100%	3
NEW YORK STATE ELR - JACOBI MEDICAL CENTER		3			3
WALGREENS #19348		3			3
UCLA HEALTHCARE CLINICAL LABS			3	100%	3
NORTH NAPLES HOSPITAL RESPIRATORY THERAPY DEPARTMENT			3	100%	3
VIRGINIA DIVISION OF CONSOLIDATED LABORATORIES			3	100%	3
RIVERVIEW REGIONAL MEDICAL CENTER		3			3
WALGREENS #09353		3			3
WALGREENS #5317		3			3
NAPHCARE, INC.			3	100%	3
GRAND ST PAUL CVS		3			3
QUEST ELR		2	1	33%	3
PRECISION GENETICS			3	100%	3
NORTH FLORIDA PEDIATRICS JASPER			3	100%	3
PCB CLINIC			3	100%	3
QUATRACOR PLLC		3			3
PRIMARY CARE OF THE TREASURE COAST			3	100%	3
MARYLAND STATE DEPT OF HEALTH	2		1	33%	3
BAYCARE OUTREACH LABORATORY HOSPITAL			3	100%	3
BAY CARE LAB SERVICES/ST. ANTHONY'S HOSPITAL			3	100%	3
JOHNS HOPKINS MEDICAL LABORATORIES		1	2	67%	3
BETH ISRAEL DEACONESS MEDICAL CENTER			3	100%	3
BLOUNT MEMORIAL HOSPITAL		3			3
ADVANCED LAB			3	100%	3
CENTRA CARE – LAKE NONA		1	2	67%	3
MEDRITE			3	100%	3
SIGNATURE CARE PFLUGERVILLE			3	100%	3
FLORIDA HOSPITAL MEDICAL GROUP		2	1	33%	3
CORAL GABLES HOSPITAL			3	100%	3
EVERLYWELL		2	1	33%	3
TELEVISIT MALABAR PEDIATRICS			3	100%	3
BEEBE MEDICAL CENTER LABORATORY		3			3
JACKSON SOUTH COMMUNITY HOSPITAL LAB			3	100%	3
MONTEFIORE ST LUKE'S CORNWALL HOSPITAL		2	1	33%	3
PALMS WEST HOSPITAL			3	100%	3
MINUTECLINIC DIAGNOSTIC OF ILLINOIS		3			3
DOH-TAMPA BRANCH LABORATORY (MLK BLVD)			3	100%	3
COUNTY OF LOS ANGELES			3	100%	3

Data through Sep 4, 2020 verified as of Sep 5, 2020 at 09:25 AM

Data in this report are provisional and subject to change.

Reporting lab	Inconclusive	Negative	Positive	Percent positive	Total
PENNSYLVANIA DEPARTMENT OF HEALTH BUREAU OF LABORATORIES			3	100%	3
GLEN OAKS HEALTH AND REHABILITATION CENTER			3	100%	3
NEW YORK STATE ELR - LONG ISLAND JEWISH MED CTR		3			3
NOVANT HEALTH INPATIENT CARE			3	100%	3
NORTH BROWARD HOSPITAL DISTRICT HEALTHCARE FOR THE HOMELESS			3	100%	3
CAPTAIN JAMES A. LOVELL FEDERAL HEALTHCARE CENTER			3	100%	3
ALACHUA COUNTY HEALTH DEPARTMENT			3	100%	3
PUBLIC HEALTH LAB		3			3
FORT SANDERS REGIONAL LABORATORY		3			3
EISENHOWER ARMY MEDICAL CENTER			3	100%	3
FLORIDA CLINICAL LABORATORY - BIOREFERENCE LABORATORIES		2	1	33%	3
ACCESS HEALTH CARE		2	1	33%	3
JOE DIMAGGIO CHILDREN'S HOSPITAL		1	2	67%	3
MINUTECLINIC DIAGNOSTIC OF TEXAS, LLC #2580		3			3
AMERICAN FAMILY CARE- ORANGE BEACH			3	100%	3
DOCTOR'S IN-HOUSE LAB/COMMUNITY HEALTH CENTERS OF PINELLAS -PINELLAS P			3	100%	3
SCIENTIFIC LABORATORY DIVISION			3	100%	3
DMH STEINHATCHEE FAMILY MEDICINE		1	2	67%	3
MIAMI CANCER INSTITUTE			3	100%	3
WILLIAM A HINTON STATE LABORATORY INSTITUTE		1	2	67%	3
QUEST DIAGNOSTICS-OCALA-SE 3RD		2	1	33%	3
BARONESS ERLANGER HOSPITAL		3			3
FAMILY AND INTERNAL MEDICINE AT AVALON PARK		3			3
WALGREENS #11293		3			3
MAYO		1	2	67%	3
CALHOUN LIBERTY HOSPITAL			3	100%	3
APPALACHIAN REGIONAL HEALTHCARE SYSTEM		3			3
CELAL GUROL ERBAY, MD			3	100%	3
SSM HEALTH ST LOUIS MICROBIOLOGY LABORATORY		1	2	67%	3
WAKEMED		1	2	67%	3
CENTRAL FLORIDA HEALTH CARE INC			3	100%	3
BIODESIX, INC.		3			3
THE UNIVERSITY OF VERMONT MEDICAL CENTER		3			3
EGL GENETICS DIAGNOSTICS			3	100%	3
UNIVERSITY OF MIAMI			3	100%	3
VA OUTPATIENT			3	100%	3
FLORIDA HOSPITAL ALTAMONTE		2	1	33%	3
DOCTORS URGENT CARE			3	100%	3
DACH MAIN LAB			3	100%	3
WOODHULL MEDICAL AND MENTAL HEALTH CTR		3			3
DEACONESS HOSPITAL		-	3	100%	3
DEPARTMENT OF VETERANS AFFAIRS ORLANDO MEDICAL CENTER			2	100%	2
PIEDMONT HOSPITAL LAB			2	100%	2
SOUTHEAST GEORGIA HEALTH SYSTEM			2	100%	2
UNIVERSITY OF KANSAS MEDICAL CENTER			2	100%	2
PHYSICIANS LABORATORY SERVICES			2	100%	2
			_		2

Data through Sep 4, 2020 verified as of Sep 5, 2020 at 09:25 AM

Data in this report are provisional and subject to change.

Reporting lab	Inconclusive	Negative	Positive	Percent positive	Total
ALABAMA DEPARTMENT OF PUBLIC HEALTH			2	100%	2
PRECISION DIAGNOSTICS INC - NJ		2			2
RIVERVIEW MEDICAL CLINIC		2			2
WALGREENS # 03852		2			2
BFT LAB			2	100%	2
SHARP MEMORIAL HOSPITAL MICROBIOLOGY DEPT			2	100%	2
VETERANS OUTPATIENT CLINIC			2	100%	2
TUFTS MEDICAL CENTER			2	100%	2
QUEST DIAGNOSTICS-OCALA-SW HIGHWAY 200		2			2
BAYLOR ESOTERIC AND MOLECULAR LAB			2	100%	2
MEDICAL CENTER AT OCEAN REEF		1	1	50%	2
MADISON COUNTY MEMORIAL HOSP		1	1	50%	2
SCDHEC BUREAU OF LABORATORIES			2	100%	2
WALGREENS #07388		2			2
GALEN BAYLOR EXTENSION		2			2
ANGEL KIDS PEDIATRICS-BARTRAM PARK		2			2
EXECUTIVE MEDICAL SERVICES		2			2
BIRMINGHAM VAMC		1	1	50%	2
RICHMOND UNIVERSITY MEDICAL CENTER		1	1	50%	2
SARNO EXTENDED HOURS			2	100%	2
SARASOTA MEMORIAL MEDICAL URGENT CARE CENTER			2	100%	2
OKLAHOMA STATE DEPARTMENT OF HEALTH-PUBLIC HEALTH LABORATORY			2	100%	2
QUEENS HOSPITAL CENTER		2			2
ST JOSEPHS CHILDRENS HOSPITAL OUTREACH			2	100%	2
STEWARD ST ELIZABETH MEDICAL CENTER			2	100%	2
SOUTHEASTERN REGIONAL MEDICAL CENTER			2	100%	2
OMNICARE PHARMACY OF TEXAS 1		2			2
VA HOSPITAL			2	100%	2
VERMONT DEPARTMENT OF HEALTH LABORATORY		1	1	50%	2
QUEST DIAGNOSITCS INCORPORATED			2	100%	2
SOUTHEASTERN PEDIATRIC ASSOCIATES			2	100%	2
NATIONWIDE LABORATORY SERVICES		1	1	50%	2
FCHC (OB)-DARWIN SQUARE CTR.			2	100%	2
FLORIDA HEALTH CARE PLANS			2	100%	2
SANFORD REGIONAL HOSPITAL WORTHINGTON		2			2
THOMAS LANGLEY			2	100%	2
SANFORD SOUTH UNIVERSITY		2			2
SYLVAN NURSING			2	100%	2
PREMIER MEDICAL LABORATORY			2	100%	2
ST. JOSEPH REGIONAL MEDICAL CENTER			2	100%	2
BROAD INSTITUTE CLINICAL SEQUENCING RESEARCH PLATFORM		1	1	50%	2
NOT INDICATED			2	100%	2
YORK HOSPITAL - LABORATORY			2	100%	2
OHIO DEPARTMENT OF HEALTH LABORATORY		2			2
ACL LABORATORIES INDUSTRIAL TOXICOLOGY			2	100%	2
UNIVERSITY OF MARYLAND MEDICAL CENTER			2	100%	2
PRMG - EAST NAPLES			2	100%	2

Data through Sep 4, 2020 verified as of Sep 5, 2020 at 09:25 AM

Data in this report are provisional and subject to change.

Reporting lab	Inconclusive	Negative	Positive	Percent positive	Tota
UNIVERSITY OF WASHINGTON MEDICAL CENTER			2	100%	2
UC CORAL GABLES			2	100%	2
ADVANCED URGENT CARE CENTER OF THE UPPER KEYS			2	100%	2
UT SOUTHWESTERN MEDICAL CENTER			2	100%	2
PATHLINE			2	100%	2
JOHN D. ARCHBOLD MEM. HOSPITAL			2	100%	2
FELICIDAD MEDICAL CENTER			2	100%	2
LAB CORP PHOENIX			2	100%	2
ST PETERSBURG PEDIATRICS-EAST BAY			2	100%	2
VIGILINT HEALTHCARE		1	1	50%	2
PREMIER LABORATORY SERVICES, LLC			2	100%	2
TALLAHASSEE MEMORIAL HEALTHCARE FAMILY MED RESIDENCY			2	100%	2
NOVADX		2			2
NOVANT HEALTH GOHEALTH URGENT CARE-HARRISBURG			2	100%	2
CVS/PHARMACY #10373		2			2
ONSLOW MEMORIAL HOSPITAL LABORATORY		2			2
UK HEALTHCARE			2	100%	2
LABCORP - PALM BEACH GARDENS			2	100%	2
ST CHARLES HOSPITAL LABORATORY		2			2
CHILDREN'S MEDICAL CENTER			2	100%	2
MIDMICHIGAN MEDICAL CENTER			2	100%	2
LABCORP - STUART		1	1	50%	2
Cleveland Clinic Weston			2	100%	2
ROCKEFELLER UNIVERSITY CLINICAL GENOMICS LABORATOR		2			2
RUSH UNIVERSITY MEDICAL CENTER LABORATORY			2	100%	2
COLLIER COUNTY HEALTH DEPT.			2	100%	2
MEYER PEDIATRICS			2	100%	2
PTC LABORATORIES			2	100%	2
CARL R DARNALL ARMY MEDICAL CENTER			2	100%	2
LEGACY LABORATORY SERVICES			2	100%	2
CLINICAL LABORATORY SERVICES			2	100%	2
CORE BIO LABS			2	100%	2
LABCORP SOUTH CHARLESTON			2	100%	2
ERIE COUNTY MEDICAL CTR CLINICAL LABS		2			2
NORTH DAKOTA DEPT OF HEALTH MICROBIOLOGY			2	100%	2
VIRTUA MEMORIAL HOSPITAL BURLINGTON COUNTY			2	100%	2
ST LUKES HOSPITAL			2	100%	2
NEW YORK STATE ELR - NEW YORK PRESBYTERIAN-LOWER MANHATTAN		2			2
NLC LABS			2	100%	2
NORTHERN LIGHT LABORATORY			2	100%	2
NORTHWELL HEALTH			2	100%	2
MARSHFIELD LABORATORIES			2	100%	2
OHIO STATE UNIVERSITY MEDICAL CENTER			2	100%	2
EXPRESS GENE MOLECULAR DIAGNOSTICS LABORATORY		1	1	50%	2
DYNACARE LABORATORIES			2	100%	2
ALTRU DIAGNOSTICS INC			2	100%	2
ALTRO BIRGITOS IITO					

Data through Sep 4, 2020 verified as of Sep 5, 2020 at 09:25 AM

Data in this report are provisional and subject to change.

Reporting lab	Inconclusive	Negative	Positive	Percent positive	Total
SHANDS AT LAKE SHORE LAB			2	100%	2
ADVANCED MEDICAL CARE			2	100%	2
JACKSON LABORATORY OF GENOMIC MEDICINE		2			2
OMNI			2	100%	2
BAPTIST HEALTH URGENT CARE AT KENDALL LAKES			2	100%	2
HEALTH FIRST IBM-UX			2	100%	2
MEDLABS DIAGNOSTICS		2			2
ABSOLUTE HEALTH INTERNAL MED & PEDIATRICS		2			2
GEORGIA DEPARTMENT OF PUBLIC HEALTH			2	100%	2
SPARROW CENTRAL LAB			2	100%	2
MEMORIAL SLOAN KETTERING CANCER CENTER		1	1	50%	2
ADVENTHEALTH CARROLLWOOD			2	100%	2
MOLECULAR PATHOLOGY LABORATORY			2	100%	2
DEKALB MEDICAL CENTER LABORATORY			2	100%	2
LAKEWOOD RANCH ER 24/7			2	100%	2
LINCOLN DIAGNOSTIC LAB		2			2
TITUSVILLE/ADVENT CENTRA CARE			2	100%	2
HELIX DIAGNOSTICS			2	100%	2
BAYFRONT MEDICAL			2	100%	2
VRL EUROFINS			2	100%	2
MAILBOX DIAGNOSTICS		1	1	50%	2
UNIVERSITY HOSPITAL OF BROOKLYN		2			2
MOUNT SINAI HOSPITAL LABORATORY		1	1	50%	2
NEW YORK STATE ELR - ERIE COUNTY PUBLIC HEALTH CLINICAL		2			2
TRINITAS REGIONAL MEDICAL CENTER		1	1	50%	2
ASCENSION ST VINCENT'S SOUTHSIDE			2	100%	2
CELERION			2	100%	2
VA COMMUNITY CLINIC			2	100%	2
GENOVA DIAGNOSTICS LABORATORY			2	100%	2
CONEMAUGH MEMORIAL MEDICAL CENTER		2			2
COMPUNET CLINICAL LAB			2	100%	2
BAPTIST HEALTH MEDICAL CENTER			2	100%	2
TREASURE COAST COMMUNITY HEALTH			2	100%	2
LABCORP - LEESBURG			2	100%	2
JOHNSON CITY MEDICAL CENTER		1	1	50%	2
INDIANA STATE DEPARTMENT OF HEALTH			2	100%	2
CVS SC2297110CV CHARLSTON		2			2
LABCORP - BRANDON		2			2
JERSEY SHORE MEDICAL CENTER		2			2
COLORADO DEPARTMENT OF HEALTH LABORATORY SERVICES DIVISION			2	100%	2
GUTHRIE MEDICAL GROUP LABORATORIES		2			2
LABCORP PHOENIX			2	100%	2
LAHEY CLINIC MEDICAL CENTER			2	100%	2
NEW YORK STATE DEPARTMENT OF HEALTH		1	1	50%	2
URGENT CARE TCMA		_	2	100%	2
LABCORP - ORLANDO		1	1	50%	2
LEEESBURG REGIONAL MEDICAL CENTER		1	1	50%	2
ELLEGISTIC REGISTRAL MEDICAL CERTER				00/0	

Data through Sep 4, 2020 verified as of Sep 5, 2020 at 09:25 AM

Data in this report are provisional and subject to change.

Reporting lab	Inconclusive	Negative	Positive	Percent positive	Tota
COOPER HOSPITAL/UNIVERSITY MEDICAL		2			2
LABCORP - OHIO			2	100%	2
MEMORIAL HERMANN CONSOLIDATED LABORATORY SERVICES			2	100%	2
ARNOLD PALMER HOSPITAL LABORATORY			2	100%	2
MINUTECLINIC DIAGNOSTIC		1	1	50%	2
MEDSTAR HARBOR HOSPITAL			2	100%	2
NEBRASKA MEDICAL CENTER			2	100%	2
CVS PHARMACY, INC DBA CVS/PHARMACY #10581		2			2
JRS LABORATORY			2	100%	2
LIFE CARE CENTER OF PENSACOLA		2			2
BRITO MEDICAL CENTER			2	100%	2
ENGLEWOOD HOSPITAL AND MEDICAL CENTER			2	100%	2
WALGREENS # 05818		2			2
FLORIDA CLINICAL LABORATORY INC			2	100%	2
UT MEMPHIS UNIVERSITY HEALTH SERVICES			2	100%	2
VIDANT MEDICAL CENTER			2	100%	2
NEW YORK STATE ELR - COLUMBIA MEMORIAL HOSPITAL LABORATORY		2			2
EMORY UNIVERSITY HOSPITAL			2	100%	2
COASTAL MEDICAL LAB			2	100%	2
LOWELL GENERAL HOSPITAL			2	100%	2
NEW YORK STATE ELR - BELLEVUE HOSPITAL CENTER DEPARTMENT		2			2
PHYSICIANS IMMEDIATE CARE AURORA			2	100%	2
CONSOLIDATED LABORATORY SERVICES			2	100%	2
WHOLE CHILD PEDIATRICS			2	100%	2
NEW YORK STATE ELR - GLENS FALLS HOSPITAL DEPARTMENT OF PATHOLOGY		2			2
PRECISION DIAGNOSTIC INC		2			2
HOME ACCESS HEALTH			2	100%	2
INTERNAL MEDICINE ASSOCIATES-DUNELLON			2	100%	2
ALVERNO CLINICAL LABORATORIES			2	100%	2
GEISINGER MEDICAL CENTER		2			2
MONROE COUNTY HOSPITAL		2			2
BIO-TECH CLINICAL LABORATORIES			2	100%	2
NEW YORK STATE ELR - AUBURN COMMUNITY HOSPITAL		2			2
FLORIDA MEDICAL CLINIC PA		2			2
ALLIANCE LABS @LRMC			2	100%	2
ESOTERIC LAB			1	100%	1
UTMB PATHOLOGY CLINICAL SERVICES LABORATORY			1	100%	1
ECLRS			1	100%	1
CENTRAL FLORIDA PEDIATRICS			1	100%	1
SOUTHWEST FLORIDA DIVISION LAB			1	100%	1
BARBARA O'REILLY MD PA		1	_	200%	1
CAREWELL JW - WORCESTER LNC		_	1	100%	1
CARITHERS PEDIATRIC GROUP			1	100%	1
SONORA QUEST LABORATORIES			1	100%	1
BASCOM PALMER-MICRO LAB			1	100%	1
DUKE UNIVERSITY POINT OF CARE TESTING PROGRAM			1	100%	1
DOTE ON VENOTITION OF OAKE FEOTING PROGRAM			Τ.	100/0	1

Data through Sep 4, 2020 verified as of Sep 5, 2020 at 09:25 AM

Data in this report are provisional and subject to change.

Reporting lab	Inconclusive	Negative	Positive	Percent positive	Tota
UPSON REGIONAL MEDICAL CENTER			1	100%	1
SUNCOAST PATHOLOGY ASSOCIATES			1	100%	1
BRISTOL REGINAL MEDICAL CENTER			1	100%	1
UNIVERSITY OF FLORIDA LAB-OUTPATIENT			1	100%	1
BRANDON REGIONAL EMERGENCY CTR			1	100%	1
URGENT CARE NEW SMYRNA BEACH			1	100%	1
OCALA FAMILY MEDICAL CENTER		1			1
ONPOINT URGENT CARE			1	100%	1
SPRINGS MEDICAL LAB			1	100%	1
STANLY REGIONAL MEDICAL CENTER			1	100%	1
NORTHEAST ALABAMA REGIONAL MEDICAL CENTER		1			1
NORTON HEALTHCARE			1	100%	1
SENTARA NORFOLK GENERAL HOSPITAL CENTRAL LAB			1	100%	1
ATHENS LIMESTONE HOSPITAL		1			1
DOCTOR'S IN-HOUSE LAB/COMMUNITY HEALTH CENTERS OF PINELLAS - JOHNNIE R			1	100%	1
NEW GEN LABS			1	100%	1
ACCESSLAB		1			1
CLINICAL LABORATORY DEPARTMENT			1	100%	1
VAULT MEDICAL SERVICES			1	100%	1
ETHOS LABORATORIES		1			1
DEPARTMENT OF PATHOLOGY ROME MEMORIAL		1			1
DALLAS MEDICAL CENTER			1	100%	1
CVS PHARMACY INC DBA CVS PHARMACY #10227		1			1
WALGREENS # 7308		1			1
DOCTOR'S WALK-IN CLINIC / QUEST DIAGNOSTICS			1	100%	1
WYOMING PUBLIC HEALTH LAB			1	100%	1
APS-SUMMIT CARE PHARMACY, LLC DBA OMNICARE		1			1
FIRST CARE - MIDDLESBORO			1	100%	1
CVS PHARMACY			1	100%	1
ADVANCED URGENT CARE OF MARATHON			1	100%	1
ORMC-ARDEN/EOI			1	100%	1
CAROMONT HEALTH			1	100%	1
BELLIN HEALTH LAB			1	100%	1
VAULT HEALTH			1	100%	1
PLANT CITY PEDIATRICS		1			1
SANFORD PGA CH BUFFALO RIDGE SPRINGS		1			1
CHATSWORTH ASSISTED LIVING COMMUNITY AT PGA NATIONAL			1	100%	1
WELLNOW URGENT CARE		1			1
ADVENT HEALTH PRIMARY CARE AT OWASA			1	100%	1
BEAUMONT REFERENCE LABORATORY			1	100%	1
EXPRESS LAB LIVINGSTON			1	100%	1
TAMPA		1			1
CHP COVID-19 (TX)			1	100%	1
CLEVELAND CLINIC OHIO LABORATORIES			1	100%	1
PEACEHEALTH LABORATORIES			1	100%	1
PATIENTS FIRST LAKE ELLA MEDICAL CENTER		1			1
TAMENTO FINO FERRE ELECTRICAL GENTLA					

Data through Sep 4, 2020 verified as of Sep 5, 2020 at 09:25 AM

Data in this report are provisional and subject to change.

Reporting lab	Inconclusive	Negative	Positive	Percent positive	Total
CVS UT2297068CV SALT LAKE CITY		1			1
PARKWAY REGIONAL MEDICAL CENTER LAB			1	100%	1
CRESTVIEW REHABILITATION CENTER			1	100%	1
BLUEWATER TOXICOLOGY			1	100%	1
BMC/JACSONVILLE		1			1
BAYSTATE MEDICAL CENTER			1	100%	1
BERKSHIRE MEDICAL CENTER			1	100%	1
PORT SAINT JOHN FAMILY PRACTICE			1	100%	1
CAREWELL URGENT CARE FITCHBURG			1	100%	1
POUDRE VALLEY HOSPITAL			1	100%	1
PORT ST LUCIE REHABILITATION AND HEALTHCARE			1	100%	1
ADVENTHEALTH CENTRA CARE - HUNTERS CREEK			1	100%	1
ADVENTHEALTH CENTRA CARE WINTER GARDEN			1	100%	1
ACCESS HEALTH CARE PHYSICIANS			1	100%	1
ADVANCED MEDICAL GROUP			1	100%	1
BAYCARE OUTREACH LAB			1	100%	1
BAYFRONT HEALTH DADE CITY			1	100%	1
AFC PATRIOT URGENT CARE			1	100%	1
BAYCARE ALLIANT HOSPITAL			1	100%	1
DE TAR HOSPITAL			1	100%	1
DHEC - S.C PUBLIC HEALTH LAB			1	100%	1
OMNICARE PHARMACY OF TEXAS 1, LP		1			1
OHIO DEPARTMENT OF HEALTH			1	100%	1
ELITE CARE			1	100%	1
FALMOUTH BY THE SEA			1	100%	1
Northwell Lab			1	100%	1
DUKE HEALTH REGIONAL HOSPITAL			1	100%	1
ASCENSION ST. MICHAEL'S HOSPITAL LAB			1	100%	1
BOSTON MEDICAL CENTER			1	100%	1
BRANDON OUTREACH CLINIC			1	100%	1
BARDMOOR LABORATORY			1	100%	1
VIRGINIA DEPT OF HEALTH OFFICE OF EPIDEMIOLOGY			1	100%	1
BROOKSVILLE REGIONAL HOSPITAL			1	100%	1
TMH EC NORTHEAST LABORATORY			1	100%	1
UW MEDICINE VIROLOGY LAB			1	100%	1
US LABORATORIES			1	100%	1
AFFILIATED LABORATORIES INC			1	100%	1
ALLIANCE LABORATORY SERVICES			1	100%	1
HILTON HEAD HOSPITAL/INPATIENT			1	100%	1
ADVENTIST HINSDALE HOSPITAL LABORATORY			1	100%	1
WALGREENS #04417		1			1
WALGREENS #03234		1			1
WELLINGTON WEST 100176			1	100%	1
WASHINGTON STATE DEPARTMENT OF HEALTH PUBLIC HEALTH LABORATORIES			1	100%	1
SCRIPPS CLINIC MEDICAL			1	100%	1
AMD			1	100%	1
			1	100%	1

Data through Sep 4, 2020 verified as of Sep 5, 2020 at 09:25 AM

Data in this report are provisional and subject to change.

Reporting lab	Inconclusive	Negative	Positive	Percent positive	Tota
SIGNATURE CARE MIDLAND			1	100%	1
REGIONAL MEDICAL CENTER BAYONET POINT			1	100%	1
ANGEL KIDS PEDIATRICS- NORMANDY LOCATION		1			1
SAINT JOSEPHS HOSPITAL OF ATLANTA			1	100%	1
SACRED HEART MEDICAL GROUP			1	100%	1
SUNY AT STONY BROOK			1	100%	1
DOCS URGENT CARE			1	100%	1
CQUENTIA NGS, LLC			1	100%	1
SYNAPSE ANALYTICAL LABS		1			1
EXCEL URGENT CARE OF NJ			1	100%	1
SOUTHERN OCEAN MEDICAL CENTER		1			1
ST. LUKE'S HOSPITAL - BETHLEHEM CAMPUS		1			1
ST. LUCIE COUNTY HEALTH DEPARTMENT		1			1
EDEN SPRINGS NURSING AND REHAB CENTER			1	100%	1
WEST VIRGINIA UNIVERSITY HOSPITALS			1	100%	1
DOTHAN PEDIATRIC CLINIC			1	100%	1
DSI LABORATORIES-NAPLES-7TH			1	100%	1
FHCP-ORANGE CITY			1	100%	1
WALGREENS #06961		1			1
WEST KENDALL HOSPITAL			1	100%	1
EDGAR PRICE FAMILY & CHILDREN HEALTHCARE CENTER			1	100%	1
CEDARS-SINAI MEDICAL CENTER			1	100%	1
GAMMA HEALTHCARE, INC		1			1
GEORGE SAFRAN MD PC		1			1
CBC LAB			1	100%	1
FIT4LIFE MEDICAL CENTER			1	100%	1
CVS/PHARMACY # 07762		1			1
GALVESTON COUNTY HEALTH DISTRICT			1	100%	1
CGH MEDICAL CENTER			1	100%	1
TIMPANOGOS REGIONAL HOSPITAL			1	100%	1
BAYONET POINT HOSPITAL LAB			1	100%	1
BAPTIST HEALTH LEXINGTON			1	100%	1
BAPTIST HEALTH URGENT CARE AT UNIVERSITY CENTRE			1	100%	1
TEXAS MEDCLINIC			1	100%	1
TENNOVA HEALTHCARE - CLEVELAND			1	100%	1
BIODORON LABORATORIES			1	100%	1
THE WOLFF CENTER FOR CHILD & ADOLESCENT HEALTH			1	100%	1
UT AUSTIN UNIVERSITY HEALTH SERVICES			1	100%	1
URGENT CARE CLINIC OF LINCOLN			1	100%	1
FLORIDA HOSPITAL WINTER GARDEN			1	100%	1
VA GREATER LOS ANGELES HEALTH CARE SYSTEM			1	100%	1
UMASS MEMORIAL MEDICAL CENTER, INC		1			1
ALABAMA REFERENCE LAB			1	100%	1
ADVANCED MEDICAL LABORATORIES (AML)			1	100%	1
UNIVERSITY LAB			1	100%	1
GSM OCED Subsection			1	100%	1
CVS/PHARMACY #12000		1			1

Data through Sep 4, 2020 verified as of Sep 5, 2020 at 09:25 AM

Data in this report are provisional and subject to change.

Reporting lab	Inconclusive	Negative	Positive	Percent positive	Total
DELAWARE DIAGNOSTICS LABS			1	100%	1
CITRUS PARK			1	100%	1
CONEY ISLAND HOSPITAL		1			1
FLORIDA CANCER SPECIALISTS AND RESEARCH			1	100%	1
FLORIDA DEPARTMENT OF HEALTH PALM BEACH COUNTY			1	100%	1
EAST FL CORE LAB			1	100%	1
LABCORP - LADY LAKE			1	100%	1
BOULDER COMMUNITY HOSPITAL			1	100%	1
CAH ACQUISITION COMPANY 11 LLC			1	100%	1
BAYLOR COLLEGE OF MEDICINE			1	100%	1
BLOOD SYSTEMS LABORATORIES			1	100%	1
CATHOLIC HEALTH SYSTEM DEPT LABORATORY		1			1
CHIEFLAND MEDICAL CENTER			1	100%	1
LEGACY ER & URGENT CARE - FRISCO WEST			1	100%	1
CAREWELL URGENT CARE			1	100%	1
INNOVATIVE HEALTH DIAGNOSTIC OF CALIFORNIA			1	100%	1
BAYSHORE LABORATORY			1	100%	1
AZALEA HEALTH			1	100%	1
BAPTIST ER TOWN CTR			1	100%	1
CAROLINAS HEALTHCARE SYSTEM LAB			1	100%	1
GWINNETT MEDICAL CENTER			1	100%	1
CARENOW URGENT CARE - LAKE MARY			1	100%	1
HANCOCK REGIONAL HOSPITAL		1			1
KENTUCKY CABINET FOR HEALTH AND FAMILY SERVICES			1	100%	1
FLORIDA HOSPITAL LAB			1	100%	1
KEY WEST BRANCH MEDICAL CLINIC			1	100%	1
KETTERING MEDICAL CENTER			1	100%	1
ISLAND COAST PEDIATRICS		1			1
ADVENTHEALTH MEDICAL GROUP INTERNAL MEDICINE AT WINTER HAVEN			1	100%	1
JEFFERSON COUNTY HEALTH DEPARTMENT-MONTICELLO		1			1
ADVENTHEALTH CENTRA CARE - KID'S CARE			1	100%	1
UNK			1	100%	1
VA OUTPATIENT CLINIC			1	100%	1
UNIVERSITY OF FLORIDA			1	100%	1
NDX-CORE LAB			1	100%	1
MINUTECLINIC DIAGNOSTIC OF TEXAS		1			1
Viracor Eurofins			1	100%	1
VALLEY HOSPITAL MEDICAL CENTER		1			1
MISSION HOSPITAL			1	100%	1
OSWEGO HOSPITAL LABORATORY		1			1
QUEST DIAGNOSTICS-WEST HILLS		1			1
PRORENATA LABS			1	100%	1
STEPHENS COUNTY HOSPITAL			1	100%	1
SYNERGENE LABORATORY			1	100%	1
PATHGROUP LABS, LLC			1	100%	1
WALGREENS #10275		1			1
WALGREEN EASTERN CO, INC		1			1

Data through Sep 4, 2020 verified as of Sep 5, 2020 at 09:25 AM

Data in this report are provisional and subject to change.

Reporting lab	Inconclusive	Negative	Positive	Percent positive	Tota
WALGREENS #02798		1			1
HOUSTON HEALTH DEPARTMENT - BUREAU OF LABORATORY SERVICES			1	100%	1
HYDE PARK MEDICAL CENTER		1			1
WILMINGTON VA MEDICAL CENTER			1	100%	1
HARDIN MEMORIAL HOSPITAL - HEARTLAND PATHOLOGY CONSULTANTS			1	100%	1
JACKSON MADISON CO. GEN. HOSPITAL			1	100%	1
LAWRENCE GENERAL HOSPITAL			1	100%	1
MAINSTREET FAMILY SELECT			1	100%	1
MAGNOLIA PEDIATRICS			1	100%	1
WALGREENS #05362		1			1
MID FLORIDA CLINICAL LABORATORY			1	100%	1
WALGREENS # 19866		1			1
VISTA DEL SOL MED ASSOC		1			1
VITAE DIAGNOSTICS			1	100%	1
WALGREENS #03136		1			1
MERCY HEALTH LAB			1	100%	1
MERITER LABORATORIES			1	100%	1
MERCY MEDICAL CENTER			1	100%	1
RIVIERA BEACH HEALTH CENTER LAB			1	100%	1
UNITED LABORATORY SERVICE			1	100%	1
UNITED CLINICAL LABORATORIES			1	100%	1
MISSOURI DEPARTMENT OF HEALTH AND SENIOR SERVICES - STATE PH LAB		1			1
UNITED MEMORIAL MEDICAL CENTER			1	100%	1
TIEHH BIOTERRORISM RESPONSE LAB			1	100%	1
THE HEART HOSPITAL BAYLOR PLANO			1	100%	1
TRUMAN MEDICAL CENTER - HOSPITAL HILL			1	100%	1
TITUSVILLE FAMILY PRACTICE			1	100%	1
UPMC NORTHWEST HOSPITAL			1	100%	1
MILFORD REGIONAL HOSPITAL			1	100%	1
VAIL VALLEY MEDICAL CENTER			1	100%	1
MERCY HEALTH—MUSKEGON		1			1
MERCYONE DES MOINES MEDICAL CENTER			1	100%	1
URGENT CARE WEST CLINIC			1	100%	1
MINUTECLINIC LLC			1	100%	1
VA HOSPITAL PATH & LAB			1	100%	1
US SPECIALTY LABS			1	100%	1
SHAMRA MEDICAL LABORATORY			1	100%	1
QUEST DIAGNOSTICS INC		1			1
SKY RIDGE MEDICAL CENTER - MICRO			1	100%	1
SIMED LABORATORY		1			1
SAINT BARNABAS MEDICAL CENTER		1			1
SCIENTIA DIAGNOSTICS			1	100%	1
REFERENCE LABORATORY			1	100%	1
RIVERSIDE METHODIST HOSPITAL LAB			1	100%	1
		1			1
PEACHEALTH LABORATORIES					
PEACHEALTH LABORATORIES NORTH SHORE HEMATOLOGY-ONCOLOGY ASSOCIATES, PC		1			1

Data through Sep 4, 2020 verified as of Sep 5, 2020 at 09:25 AM

Data in this report are provisional and subject to change.

Reporting lab	Inconclusive	Negative	Positive	Percent positive	Total
TEXAS DEPARTMENT OF STATE HEALTH SERVICES			1	100%	1
TENNESSEE DOH - KNOXVILLE			1	100%	1
State Lab Unspecifd			1	100%	1
ST VINCENT'S ST CLAIR HOSPITAL LABORATORY		1			1
SV MOBILE HEALTH			1	100%	1
SUMMIT LABORATORY			1	100%	1
KANA MEDICAL			1	100%	1
JS HEALTHCARE			1	100%	1
LAKEVIEW HEALTH SYSTEMS			1	100%	1
LABCORP HOUSTON			1	100%	1
IGENEX INC		1			1
IN & OUT URGENT CARE METAIRIE			1	100%	1
IVAN, MAYA			1	100%	1
GIFFORD MEMORIAL HOSPITAL		1			1
PRACTICE MANAGEMENT OF AMERICA, INC.			1	100%	1
MEDICAL ARTS LABORATORY			1	100%	1
MD ANDERSON			1	100%	1
NORTH SHORE MEDICAL CENTER - SALEM HOSPITAL			1	100%	1
NORTHSIDE HOSPITAL DULUTH			1	100%	1
PATHOLOGY REFERENCE LAB LLC			1	100%	1
LEESBURG FAMILY MEDICINE		1			1
LOYOLA UNIVERSITY MEDICAL CENTER LABORATORY		_	1	100%	1
ONEIDA HEALTHCARE CENTER		1	_		1
MEDONE URGENT CARE		_	1	100%	1
MEDSTAR HEALTH URGENT CARE			1	100%	1
MC DIAGNOSTIC OF CONNECTICUT PC #459		1	*	100%	1
MEDICAL CENTER ENTERPRISE		-	1	100%	1
MORTON PLANT			1	100%	1
NEW YORK CITY DEPARTMENT OF HEALTH			1	100%	1
NORTH CAROLINA STATE LABORATORY OF PUBLIC HEALTH, SPECTRUM LAB NETWORK			1	100%	
MINUTECLINIC, LLC #08366		1		100%	1
MARION COUNTY HEALTH DEPARTMENT			1	100%	1
LabCorp L#09258090 M#09258105			1	100%	1
LABORATORY CORPORTATION OF AMERICA			1	100%	
JEFFERSON WASHINGTON TOWNSHIP HOSPITAL		1	Τ.	100%	1
LABCORP - JACKSONVILLE		1	1	100%	
			1		1
HARMONY CLINIC		1	Τ.	100%	
MADISON COUNTY HEALTH DEPARTMENT		1	4	100%	1
LAKE NONA MEDICAL SERVICES			1	100%	1
HAWAII DEPARTMENT OF HEALTH LAB			1	100%	1
MID FLORIDA COMMUNITY SERVICES		1	1	100%	1
HEALTH NETWORK LABORATORIES		1			1
MONTEFIORE NYACK HOSPITAL AFFILIATED LABORATORY		1			1
MINUTE CLINIC DIAGNOSTIC OF VIRGINIA		1			1
MINUTECLINIC DIAGNOSTICS MEDICAL GROUP		1			1
NEW YORK STATE ELR - MERCY MEDICAL CENTER		1			1
NEW YORK STATE ELR - ST BARNABAS HOSPITAL		1			

Data through Sep 4, 2020 verified as of Sep 5, 2020 at 09:25 AM

Data in this report are provisional and subject to change.

Reporting lab	Inconclusive	Negative	Positive	Percent positive	Tota
MUNSON MEDICAL CENTER			1	100%	1
NAVAL MEDICAL CENTER			1	100%	1
MEDONE URGENT CARE CENTER		1			1
LAKEVIEW REGIONAL HOSPITAL			1	100%	1
LIBERTY HEALTH CENTER			1	100%	1
LARGO MEDICAL CENTER INDIAN ROCKS			1	100%	1
LABCORP KANSAS CITY			1	100%	1
MEDCOMP SCIENCES, LLC			1	100%	1
MEDICAL CLINIC OF HOUSTON			1	100%	1
MARYLAND DEPARTMENT OF HEALTH AND MENTAL HYGIENE-LABORATORIES			1	100%	1
MD 365 MEDICAL CARE PLLC		1			1
NEW YORK PRESBYTERIAN HOSPITAL			1	100%	1
NATIONAL JEWISH HEALTH			1	100%	1
MCH PHYSICIANS GROUP			1	100%	1
MHS LAB		1			1
MONTANA DEPARTMENT OF PUBLIC HEALTH & HUMAN SERVICES			1	100%	1
NEW YORK STATE ELR - MONTEFIORE MEDICAL CENTER LABORATORIES - WEILER			1	100%	1
Mt Sinai Aventura			1	100%	1
MPG JACKSONVILLE ATLANTIC BLVD		1			1
Lourdes Hospital			1	100%	1
INFECTION CONTROL DEPT			1	100%	1
INTERMOUNTAIN MEDICAL CENTER			1	100%	1
HEALTH ALLIANCE			1	100%	1
INDIAN RIVER CLINICAL LABORATORY, INC.		1			1
NORDX			1	100%	1
LABCORP-CRYSTAL RIVER			1	100%	1
OCEAN MEDICAL CENTER		1			1
INTERNATIONAL MEDICAL LABORATORY		1			1
GEORGETOWN URGENT CARE			1	100%	1
UNIVERSITY OF MISSOURI HEALTHCARE			1	100%	1
WALGREENS #10125		1			1
VA OUT PATIENT CENTER			1	100%	1
UNC HOSPITAL/MCLENDON CLINICAL LABORATORIES			1	100%	1
GREENTREE MEDICAL CENTER			1	100%	1
GOLDING-GRANADO MEDICAL ASSOCIATES		1			1
UNIVERSITY OF BALTIMORE WASHINGTON MEDICAL CENTER			1	100%	1
WALKIN MEDICAL URGENT CARE, NEW CITY			1	100%	1
COCOA BEACH/ADVENT CENTRA		1			1
PARROTT MEDICAL CLINIC			1	100%	1
CENTRA CARE KIDS WINTER PARK			1	100%	1
CFCH - FROSTPROOF			1	100%	1
WEST			1	100%	1
WARD MEMORIAL HOSPITAL		1			1
PARADIGM LABORATORIES			1	100%	1
DEPARTMENT OF HEALTH AND HUMAN SERVICES DIVISION OF BEHAVIORAL HEALTH		1			1
MAGNOLIA ADULT, LLC			1	100%	1
					_

Data through Sep 4, 2020 verified as of Sep 5, 2020 at 09:25 AM

Data in this report are provisional and subject to change.

Reporting lab	Inconclusive	Negative	Positive	Percent positive	Tota
LUMICO LIFE INSURANCE COMPANY		1			1
SPECTRUM LABORATORY			1	100%	1
MIAMI BEACH URGENT CARE			1	100%	1
SANTA MONICA CA-UCLA MC			1	100%	1
MARCO ISLAND HOSPITAL INC D/B/A			1	100%	1
SOUTH LAKE FAMILY HEALTH CENTER			1	100%	1
ST. MARY MEDICAL CENTER		1			1
HIGHLANDS CLINICAL LABORATORY			1	100%	1
JOHN D. ARCHBOLD MEMORIAL HOSPITAL			1	100%	1
HARLEM HOSPITAL CENTER		1			1
HEALGEN SCIENTIFIC			1	100%	1
LABCORP-PORT ST.LUCIE		1			1
LATE HOURS URGENT CARE			1	100%	1
KANSAS DEPARTMENT OF HEALTH			1	100%	1
TENNESSEE VALLEY HCS			1	100%	1
CELEBRATION HOSPITAL			1	100%	1
STARR COUNTY MEMORIAL HOSPITAL			1	100%	1
ELMHURST MEMORIAL HOSPITAL			1	100%	1
DERMDX, DIV OF AURORA DIAGNOSTICS/BERNHARDT LAB		1			1
EAST TENNESSEE STATE UNIVERSITY		1			1
GRAND VIEW HOSPITAL			1	100%	1
ADVANCED LABORATORY SERVICES			1	100%	1
FLORIDA HOSPITAL APOPKA			1	100%	1
ST CATHERINE HOSPITAL LABORATORY			1	100%	1
SUNRISE DIAGNOSTIC LABORATORY			1	100%	1
UNITED HEALTHCARE			1	100%	1
BEAUMONT HOSPITAL, GROSSE POINTE			1	100%	1
UNIVERSITY HOSPITALS OF CLEVELAND			1	100%	1
BEAUFORT MEMORIAL			1	100%	1
TAMPA GENERAL MEDICAL GROUP LABORATORY HEALTHPARK			1	100%	1
COMMONWEALTH OF MASSACHUSETTS			1	100%	1
CHARLOTTE CHD PORT CHARLOTTE		1			1
CLIFTON-FINE HOSPITAL LABORATORY		1			1
PROGENESIS INC			1	100%	1
BIOMERIEUX			1	100%	1
BAPTIST HEALTH EXPRESS CARE AT KEY BISCAYNE			1	100%	1
BAYCARE MEDICAL GROUP			1	100%	1
PHYSICIANS IMMEDIATE CARE ELGIN			1	100%	1
CANDLER HOSPITAL			1	100%	1
CALIFORNIA PUBLIC HEALTH LABORATORY			1	100%	1
PINELLAS PARK HEALTH CENTER - PINELLAS CHD			1	100%	1
AVERA ST. MARY'S HOSPITAL			1	100%	1
ALABAMA CLINICS			1	100%	1
SCIENCE CARE			1	100%	1
SMITH NORTHVIEW HOSPITAL LAB			1	100%	1
SKIPPACK MEDICAL LAB			1	100%	1
ARKANSAS DEPARTMENT OF HEALTH			1	100%	1

Data through Sep 4, 2020 verified as of Sep 5, 2020 at 09:25 AM

Data in this report are provisional and subject to change.

Reporting lab	Inconclusive	Negative	Positive	Percent positive	Tota
AUSTIN REGIONAL CLINIC MICROBIOLOGY LAB			1	100%	1
SANFORD MOBILE LAB PGA TOUR		1			1
RHODE ISLAND DEPARTMENT OF HEALTH			1	100%	1
SPRING HILL REGIONAL HOSPITAL			1	100%	1
GENETIC ASSAYS INC			1	100%	1
UMASS MEMORIAL/MARLBORO HOSPITAL			1	100%	1
FLORIDA DEPARTMENT OF HEALTH IN MIAMI DADE COUNTY			1	100%	1
HORIZON MEDICAL CENTER			1	100%	1
ILLINOIS DEPT OF PUBLIC HEALTH LABS			1	100%	1
HACKENSACK UNIVERSITY MEDICAL CENTER		1			1
HARTFORD HOSPITAL ANCILLARY LAB		1			1
UF KANAPAHA LAB BEAKER		1			1
SEA LEVEL LABS			1	100%	1
SJH			1	100%	1
RIDGEWOOD DIAGNOSTIC LABORATORY			1	100%	1
THE CHILDREN'S HOSPITAL OF PHILADELPHIA		1			1
ST.ELIZABETH HEALTH CENTER	1				1
ST. VINCENT HOSPITAL			1	100%	1
SOFTLAB			1	100%	1
SUNY UPSTATE MEDICAL UNIVERSITY			1	100%	1
MARYLAND DEPARTMENT OF HEALTH AND MENTAL HYGIENE			1	100%	1
MD NOW URGENT CARE CENTER INC.			1	100%	1
MARINA DEL REY HOSPITAL LAB			1	100%	1
PRIMEX CLINICAL LABORATORIES INC			1	100%	1
VIVEX/UMTB BIOMEDICAL			1	100%	1
MERCY - NORTH IOWA			1	100%	1
MDS PHARMA SERVICES		1			1
MEMORIAL HEALTH UNIVERSITY MEDICAL CENTER			1	100%	1
LUCID DIAGNOSTICS LABS			1	100%	1
SHARON REGIONAL MEDICAL CENTER			1	100%	1
LABCORP - DAYTONA BEACH			1	100%	1
SMITH KLINE			1	100%	1
INSPIRIT SENIOR LIVING			1	100%	1
LABCORP LAFAYETTE		1			1
LIFELINK TRANSPLANT INSTITUTE LAB			1	100%	1
LABCORP - HOLLYWOOD			1	100%	1
RAPID CITY RUGENT CARE			1	100%	1
UNIVERSITY OF IOWA HOSPITALS & CLINICS			1	100%	1
PEDIATRIC HEALTHCARE ALLIANCE			1	100%	1
PALOS COMMUNITY HOSPTAL LABORATORY			1	100%	1
PALMETTO PRIMARY CARE PHYSICIANS			1	100%	1
PERDIDO URGENT CARE			1	100%	1
ORANGE COUNTY HEALTH DEPT			1	100%	1
NOVANT HEALTH PRESBYTERIAN			1	100%	1
PEDIATRIC ASSOCIATES - JACKSONVILLE			1	100%	1
PENINSULA REGIONAL MED CTR LAB			1	100%	1

Data through Sep 4, 2020 verified as of Sep 5, 2020 at 09:25 AM

Data in this report are provisional and subject to change.

Reporting lab	Inconclusive	Negative	Positive	Percent positive	Total
NORTH BROWARD MEDICAL CENTER			1	100%	1
NORTHERN WESTCHESTER HOSPITAL LABORATORY		1			1
MONROE COUNTY HEALTH DEPARTMENT			1	100%	1
NAVAL BRANCH MEDICAL CLINIC			1	100%	1
PRISMA HEALTH TUOMEY LABORATORY			1	100%	1
PINNACLE DIALYSIS		1			1
QUEST - HOUSTON LAB			1	100%	1
NOT GIVEN			1	100%	1
REMISE OCCUPATIONAL HEALTH SOLUTIONS INC			1	100%	1
UW HOSPITAL AND CLINICS			1	100%	1
VELOCITY CARE			1	100%	1
REGIONAL MEDICAL LABORATORY			1	100%	1
UNKNOWN - MI			1	100%	1
RHEA MEDICAL CENTER		1			1
UT PATH			1	100%	1
RENOWN REGIONAL MEDICAL CENTER			1	100%	1
RAINY LAKE MEDICAL CENTER			1	100%	1
NORTH RIVER FAMILY HEALTH CENTER			1	100%	1
POMONA VALLEY COMMUNITY HOSPITAL			1	100%	1
PHELPS HOSPITAL LABORATORY		1			1
POINT OF CARE TESTING SITE			1	100%	1
PROPATH			1	100%	1
VILKOR SCIENTIFIC			1	100%	1
PRACTITIONERS IN MOTION			1	100%	1
Walker BaptistMedCtr			1	100%	1
Total	37,806	5,712,716	829,243	13%	6,579,765