COVID-19: summary of persons monitored, persons tested, and cases

35.94%

13.41%

Data through Sep 2, 2020 verified as of Sep 3, 2020 at 09:25 AM

Data in this report are provisional and subject to change.

Monitored persons: people the Florida Department of Health was notified of for possible monitoring because they are a contact of a case, traveled from China, or were identified by the Centers for Disease Control and Prevention (CDC) as a part of a airline/ship contact investigation

Total reports	211,622
Total persons of high, medium, or unknown risk	207,961
High/medium/unknown risk still being monitored	14,362

Persons tested: includes PCR and antigen test results received by the Department of Health from the state public health laboratory (BPHL), as well as commercial and hospital laboratories

	Florida residents	Non-Florida residents
Total tested	4,704,959	19,780
Positive	629,913	7,100
Negative	4,068,026	12,657
Inconclusive	7,020	23
Awaiting testing	3,480	29
Cumulative percent positivity (based on positive and negative results from		
(and a see process and residents received	49 440/	2E 0.40/

March 1 - present)

Cases: people with positive PCR or antigen test re	sult				
Total cases	637,013				
Florida residents	629,913				
Non-Florida residents	7,100				
Type of testing					
Florida residents	629,913				
Positive by BPHL/CDC	22,539				
Positive by commercial/hospital lab	607,374				
PCR positive	620,332				
Antigen positive	9,581				
Non-Florida residents	7,100				
Positive by BPHL/CDC	244				
Positive by commercial/hospital lab	6,856				
PCR positive	6,792				
Antigen positive	308				
Characteristics					
Florida residents hospitalized	39,428				
Florida resident deaths	11,650				
Non-Florida resident deaths 150					
Hospitalized counts include anyone who was hospitalized at some point during their illness. It does not reflect the number of people currently hospitalized.					

More information on deaths identified through death certificate data is available on the National Center for Health Statistics website at www.cdc.gov/nchs/nvss/vsrr/COVID19/index.htm.

Risk factors for Florida residents	
Traveled	4,868
Contact with a known case	211,181
Traveled and contact with a known case	5,154
Neither	408,710
No travel and no contact	75,448
Travel is unknown	247,631
Contact is unknown	150,885
Contact is pending	165,785

Travel can be unknown and contact can be unknown or pending for the same case, these numbers will sum to more than the "neither" total.

COVID-19: cases and laboratory testing over time

Data through Sep 2, 2020 verified as of Sep 3, 2020 at 09:25 AM

Data in this report are provisional and subject to change.



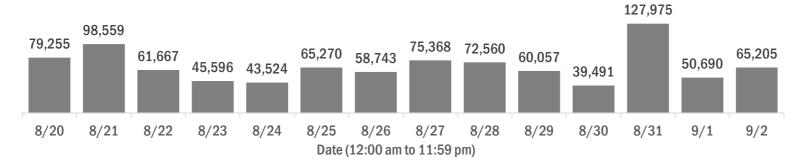
* Includes a one-time historical data submission of 3,825 cases from a large laboratory. The number of new cases on 8/31 excluding the historical data submission was 3,703. See graph on next page for excess cases by specimen collection date.

Median age of cases by day 44 43 43 43 43 43 40 41 38 8/20 8/22 8/24 8/25 8/30 8/21 8/23 8/26 8/27 8/28 8/29 8/31 9/2 Date (12:00 am to 11:59 pm)

Laboratory testing for Florida residents over the past 2 weeks

Number of Florida residents tested per day

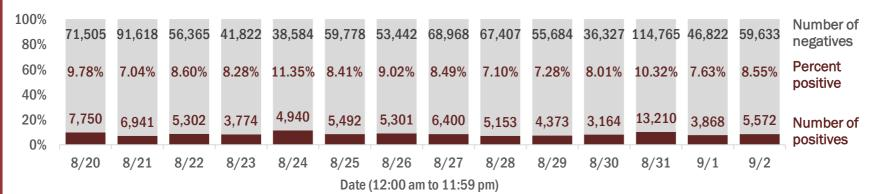
These counts include the number of people for whom the Department received PCR or antigen laboratory results by day. People tested on multiple days will be included for each day a new result was received. A person is only counted once for each day they are tested, regardless of whether multiple specimens are tested or multiple results are received.



Number and percent of Florida residents with positive test results

The percent of positive results ranged from 7.04% to 11.35% over the past 2 weeks and was 8.55% yesterday.

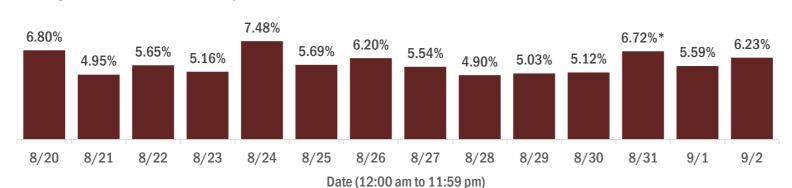
These counts include the number of people for whom the Department received PCR or antigen laboratory results by day. People tested on multiple days will be included for each day a new result was received. A person is only counted once for each day they are tested, regardless of whether multiple specimens are tested or multiple results are received. If a person has a positive specimen and a negative specimen in the same day, only the positive result is counted.



Percent positivity for new cases in Florida residents

The percent of positive results ranged from 4.90% to 7.48% over the past 2 weeks and was 6.23% yesterday.

This percent is the number of people who test PCR- or antigen-positive for the first time divided by all the people tested that day, excluding people who have previously tested positive.



* Includes a one-time historical data submission from a large laboratory. The percent positivity on 8/31 excluding the historical data submission was 5.63%. See graph on next page for excess cases by specimen collection date.

COVID-19: cases and laboratory testing over time

Data through Sep 2, 2020 verified as of Sep 3, 2020 at 09:25 AM

Data in this report are provisional and subject to change.

Excess cases counted on 8/31 by specimen collection date Number of cases per day On 8/31, the Department received a one-time historical data submission from a large laboratory resulting in 3,825 cases being created from specimens collected before 8/27. Below is the number of cases by the earliest specimen collection date.

Date (12:00 am to 11:59 pm)

Data through Sep 2, 2020 verified as of Sep 3, 2020 at 09:25 AM

Data in this report are provisional and subject to change.

Age group	Cases		Hospitaliz	ations	Death	ns
0-4 years	10,765	2%	247	1%	0	0%
5-14 years	26,145	4%	225	1%	4	0%
15-24 years	94,312	15%	992	3%	28	0%
25-34 years	118,161	19%	2,240	6%	80	1%
35-44 years	103,043	16%	3,401	9%	213	2%
45-54 years	100,878	16%	5,025	13%	478	4%
55-64 years	82,420	13%	6,964	18%	1,247	11%
65-74 years	48,064	8%	7,726	20%	2,443	21%
75-84 years	27,711	4%	7,236	18%	3,369	29%
85+ years	16,264	3%	5,366	14%	3,788	33%
Unknown	2,150	0%	6	0%	0	0%
Total	629,913		39,428		11,650	

Gender	Cases	
Female	322,379	51%
Male	303,415	48%
Unknown	4,119	1%
Total	629,913	

Ethnicity	Cases		Hospitaliz	ations	Deat	ths
Hispanic	181,250	29%	11,858	30%	2,909	25%
Non-Hispanic	240,924	38%	25,028	63%	7,586	65%
Unknown	207,739	33%	2,542	6%	1,155	10%
Total	629,913		39,428		11,650	

Race and ethnicity	Cases		Hospitaliz	zations	Dea	ths
White	268,768	43%	23,654	60%	7,821	67%
Hispanic	118,812	19%	8,353	21%	2,247	19%
Non-Hispanic	128,985	20%	14,394	37%	5,108	44%
Unknown	20,971	3%	907	2%	466	4%
Black	97,908	16%	9,484	24%	2,249	19%
Hispanic	4,561	1%	404	1%	79	1%
Non-Hispanic	83,748	13%	8,775	22%	2,067	18%
Unknown	9,599	2%	305	1%	103	1%
Other race	82,315	13%	4,769	12%	970	8%
Hispanic	41,916	7%	2,762	7%	485	4%
Non-Hispanic	24,757	4%	1,735	4%	370	3%
Unknown	15,642	2%	272	1%	115	1%
Unknown race	180,922	29%	1,521	4%	610	5%
Hispanic	15,961	3%	339	1%	98	1%
Non-Hispanic	3,434	1%	124	0%	41	0%
Unknown	161,527	26%	1,058	3%	471	4%
Total	629,913		39,428		11,650	

Hospitalization counts include anyone who was hospitalized at some point during their illness. It does not reflect the number of people currently hospitalized. **Other race** includes any person with a race of American Indian/Alaskan native, Asian, native Hawaiian/Pacific Islander, or other.

COVID-19: deaths in Florida residents and staff of long-term care facilities

Data through Sep 2, 2020 verified as of Sep 3, 2020 at 09:25 AM

Data in this report are provisional and subject to change.

For current cases in residents or staff of long-term care facilities, please visit: https://floridahealthcovid19.gov/

		,						
County	Deaths		County	Deaths		County	Deaths	
Dade	725	15%	Indian River	54	1%	Gadsden	8	0%
Palm Beach	494	10%	Jackson	53	1%	Nassau	8	0%
Pinellas	468	10%	Clay	46	1%	Calhoun	7	0%
Broward	358	7%	Suwannee	46	1%	Gilchrist	7	0%
Hillsborough	263	5%	Osceola	43	1%	Lafayette	6	0%
Polk	243	5%	Hernando	41	1%	Jefferson	4	0%
Lee	235	5%	Okaloosa	41	1%	Baker	3	0%
Brevard	137	3%	St. Johns	28	1%	Taylor	3	0%
St. Lucie	127	3%	Highlands	23	0%	Bradford	2	0%
Sarasota	124	3%	Bay	19	0%	Hardee	2	0%
Manatee	122	3%	Citrus	19	0%	Holmes	2	0%
Seminole	117	2%	Hendry	19	0%	Desoto	1	0%
Duval	111	2%	Sumter	17	0%	Flagler	1	0%
Volusia	105	2%	Alachua	15	0%	Gulf	1	0%
Marion	94	2%	Leon	14	0%	Levy	1	0%
Escambia	90	2%	Walton	13	0%	Monroe	1	0%
Orange	90	2%	Columbia	12	0%	Total	4,879	
Pasco	87	2%	Putnam	12	0%			
Collier	83	2%	Santa Rosa	12	0%			
Martin	75	2%	Washington	12	0%			
Lake	58	1%	Madison	10	0%			
Charlotte	57	1%	Okeechobee	10	0%			
Charlotte	57	1%	Okeechobee	10	0%			

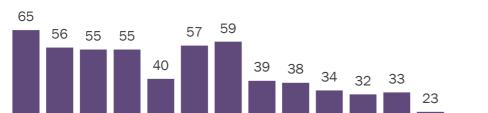
Note: cases are summarized by the county of usual residence. Residents and staff may be cases associated with facilities that are not in their county of usual residence, resulting in cases being included below for counties that do not have facilities with known cases.

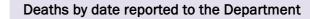
COVID-19: cases in Florida residents who have died

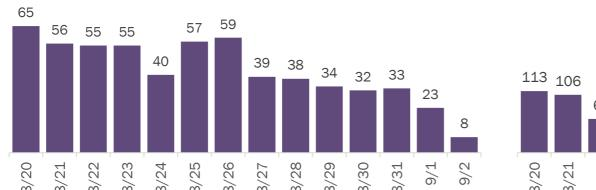
Data through Sep 2, 2020 verified as of Sep 3, 2020 at 09:25 AM

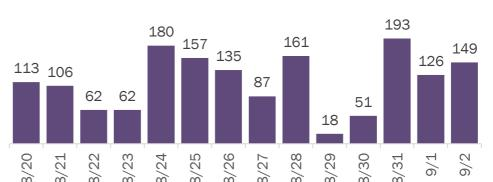
Data in this report are provisional and subject to change.

Demographics for all identified COVID-19 deaths: 11,650 Deaths by date of death







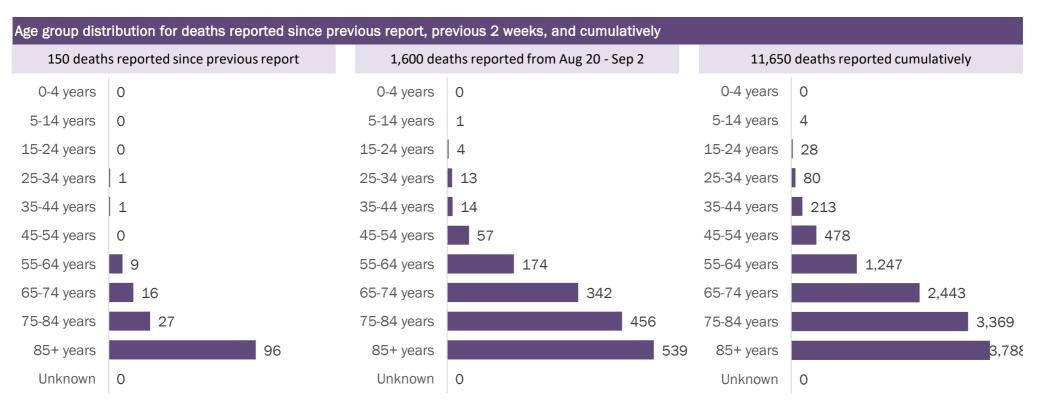


Median age: 79 years						
Age group	Deaths	Cases	Case fatality rate	Mortality rate per 100,000 population		
0-4 years	0	10,765	0.0%	0.0		
5-14 years	4	26,145	0.0%	0.2		
15-24 years	28	94,312	0.0%	1.1		
25-34 years	80	118,161	0.1%	2.8		
35-44 years	213	103,043	0.2%	8.2		
45-54 years	478	100,878	0.5%	17.2		
55-64 years	1,247	82,420	1.5%	43.1		
65-74 years	2,443	48,064	5.1%	100.7		
75-84 years	3,369	27,711	12.2%	239.9		
85+ years	3,788	16,264	23.3%	655.9		
Unknown	0	2,150	0.0%			
Total	11,650	629,913	1.8%	53.9		

				Mortality rate per
			Case fatality	100,000
Race	Deaths	Cases	rate	population
Other	970	82,315	1.2%	78.0
White	7,821	268,768	2.9%	46.8
Black	2,249	97,908	2.3%	61.5
Unknown	610	180,922	0.3%	
Total	11,650	629,913	1.8%	53.9

Gender	Deaths	Cases	Case fatality rate	Mortality rate per 100,000 population
Female	5,172	322,379	1.6%	46.8
Male	6,467	303,415	2.1%	61.2
Unknown	11	4,119	0.3%	
Total	11,650	629,913	1.8%	53.9

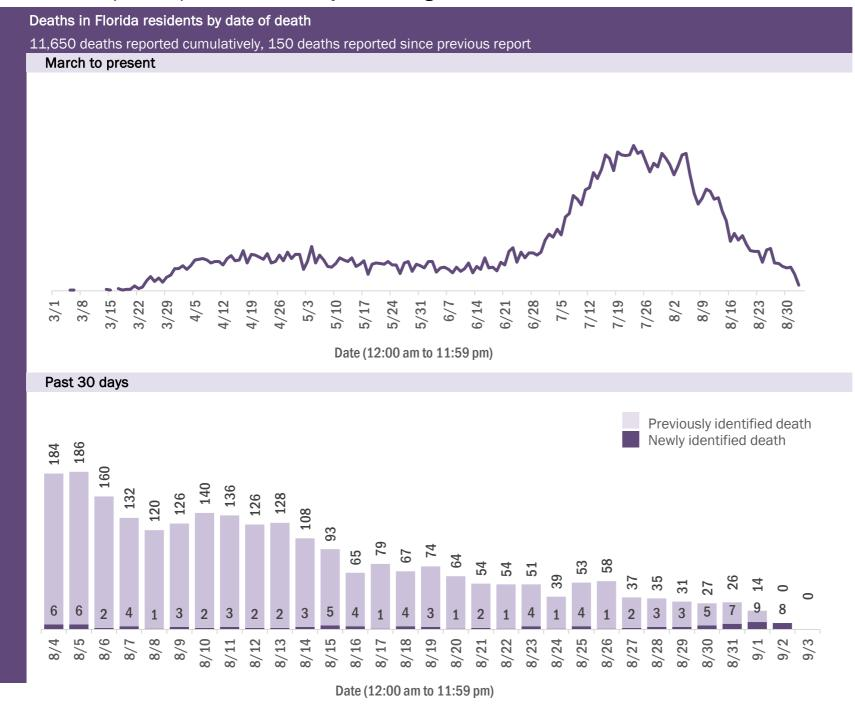
Ethnicity	Deaths	Cases	Case fatality rate	Mortality rate per 100,000 population
Hispanic	2,909	181,250	1.6%	51.2
Non-Hispanic	7,586	240,924	3.1%	47.6
Unknown	1,155	207,739	0.6%	
Total	11,650	629,913	1.8%	53.9



COVID-19: cases in Florida residents who have died

Data through Sep 2, 2020 verified as of Sep 3, 2020 at 09:25 AM

Data in this report are provisional and subject to change.



COVID-19: characteristics of 637,013 cases

Data through Sep 2, 2020 verified as of Sep 3, 2020 at 09:25 AM

Data in this report are provisional and subject to change.

Tables below include cases in Florida residents and non-Florida residents.

All 67 Florida counties have cases:

			Non-FL	Total	FL	FL
County	FL resident cases		resident	cases	resident	death
			cases	Cases	deaths	rate
Dade	158,753	25%	1,225	159,978	2,600	1.6%
Broward	72,054	11%	580	72,634	1,206	1.7%
Palm Beach	42,274	7%	369	42,643	1,150	2.7%
Hillsborough	37,643	6%	178	37,821	558	1.5%
Orange	36,250	6%	418	36,668	386	1.1%
Duval	26,946	4%	295	27,241	267	1.0%
Pinellas	20,028	3%	149	20,177	669	3.3%
Lee	18,645	3%	315	18,960	435	2.3%
Polk	17,359	3%	59	17,418	461	2.7%
Collier	11,748	2%	105	11,853	180	1.5%
Escambia	10,344	2%	1,016	11,360	190	1.8%
Osceola	11,254	2%	88	11,342	132	1.2%
Manatee	10,448	2%	109	10,557	265	2.5%
Volusia	9,524	2%	65	9,589	196	2.1%
Marion	8,661	1%	14	8,675	200	2.3%
Seminole	8,208	1%	32	8,240	175	2.1%
Pasco	8,146	1%	52	8,198	183	2.2%
Brevard	7,440	1%	24	7,464	223	3.0%
Sarasota	7,242	1%	63	7,305	212	2.9%
St. Lucie	7,167	1%	26	7,193	243	3.4%
Leon	6,698	1%	177	6,875	38	0.6%
Lake	6,577	1%	45	6,622	126	1.9%
Bay	5,370	1%	85	5,455	84	1.6%
Alachua	5,279	1%	66	5,345	33	0.6%
Santa Rosa	4,769	1%	43	4,812	58	1.2%
Martin	4,484	1%	30	4,514	119	2.7%
St. Johns	4,407	1%	78	4,485	60	1.4%
Okaloosa	4,247	1%	31	4,278	80	1.9%
Clay	4,165	1%	14	4,179	79	1.9%
Columbia	3,374	1%	13	3,387	38	1.1%
Indian River	2,851	0%	20	2,871	103	3.6%
Charlotte	2,737	0%	7	2,744	114	4.2%
Hernando	2,704	0%	17	2,721	93	3.4%
Suwannee	2,454	0%	17	2,471	63	2.6%
Jackson	2,404	0%	24	2,428	66	2.7%

			Non-FL	Total	FL	FL
County	FL residen	t cases	resident	cases	resident	death
			cases	tases	deaths	rate
Gadsden	2,379	0%	8	2,387	31	1.3%
Citrus	2,159	0%	7	2,166	61	2.8%
Hendry	1,981	0%	2	1,983	39	2.0%
Sumter	1,948	0%	9	1,957	55	2.8%
Highlands	1,845	0%	9	1,854	69	3.7%
Putnam	1,816	0%	2	1,818	38	2.1%
Nassau	1,652	0%	113	1,765	22	1.3%
Monroe	1,724	0%	29	1,753	16	0.9%
Walton	1,550	0%	144	1,694	20	1.3%
Desoto	1,500	0%	3	1,503	22	1.5%
Flagler	1,327	0%	13	1,340	15	1.1%
Okeechobee	1,263	0%	4	1,267	19	1.5%
Baker	1,230	0%	1	1,231	6	0.5%
Taylor	1,212	0%	3	1,215	10	0.8%
Lafayette	1,207	0%	0	1,207	10	0.8%
Hardee	1,114	0%	7	1,121	9	0.8%
Unknown	262	0%	821	1,083	0	0.0%
Washington	1,012	0%	11	1,023	16	1.6%
Wakulla	931	0%	6	937	7	0.8%
Levy	923	0%	4	927	6	0.7%
Madison	873	0%	14	887	16	1.8%
Gulf	824	0%	10	834	13	1.6%
Bradford	797	0%	0	797	5	0.6%
Dixie	748	0%	1	749	4	0.5%
Hamilton	702	0%	5	707	6	0.9%
Holmes	650	0%	12	662	5	0.8%
Union	636	0%	0	636	5	0.8%
Calhoun	574	0%	1	575	10	1.7%
Franklin	556	0%	4	560	3	0.5%
Jefferson	498	0%	8	506	6	1.2%
Gilchrist	472	0%	0	472	10	2.1%
Glades	458	0%	0	458	4	0.9%
Liberty	436	0%	0	436	7	1.6%
Total	629,913		7,100	637,013	11,650	1.8%

Data through Sep 2, 2020 verified as of Sep 3, 2020 at 09:25 AM

Data in this report are provisional and subject to change.

City and county	Cases
Miami, Dade	93,821
Orlando, Orange	27,129
Jacksonville, Duval	25,128
Hialeah, Dade	22,848
Tampa, Hillsborough	22,510
Fort Lauderdale, Broward	15,832
Hollywood, Broward	13,716
West Palm Beach, Palm Beach	10,636
Homestead, Dade	10,611
Kissimmee, Osceola	9,032
Naples, Collier	8,674
Pompano Beach, Broward	8,331
Pensacola, Escambia	8,308
Saint Petersburg, Pinellas	8,179
Fort Myers, Lee	7,714
Bradenton, Manatee	7,149
Ocala, Marion	6,832
Tallahassee, Leon Boca Raton, Palm Beach	6,475 5,892
Lake Worth, Palm Beach	5,892
Lakeland, Polk	5,619
Sarasota, Sarasota	5,231
Miramar, Broward	4,666
Cape Coral, Lee	4,378
Gainesville, Alachua	4,243
Port Saint Lucie, St. Lucie	4,217
Miami Gardens, Dade	4,071
Clearwater, Pinellas	3,994
Boynton Beach, Palm Beach	3,792
Lehigh Acres, Lee	3,710
Miami Beach, Dade	3,573
Panama City, Bay	3,482
Winter Haven, Polk	3,356
Coral Springs, Broward Lake City, Columbia	3,222 3,197
Delray Beach, Palm Beach	2,917
Sunrise, Broward	2,674
Davie, Broward	2,644
Milton, Santa Rosa	2,586
Fort Pierce, St. Lucie	2,572
Missing, Broward	2,516
Brandon, Hillsborough	2,445
Riverview, Hillsborough	2,430
Plant City, Hillsborough	2,411
Opa Locka, Dade	2,396
Saint Augustine, St. Johns	2,351
Apopka, Orange	2,306
Doral, Dade	2,302
Immokalee, Collier	2,264
Melbourne, Brevard	2,189
Daytona Beach, Volusia	2,179
Largo, Pinellas Stuart, Martin	2,119 2,112
North Miami Beach, Dade	2,112
Live Oak, Suwannee	2,091
Plantation, Broward	2,004
Vero Beach, Indian River	2,021
Sanford, Seminole	2,021
Deerfield Beach, Broward	1,994

Data through Sep 2, 2020 verified as of Sep 3, 2020 at 09:25 AM

Data in this report are provisional and subject to change.

City and county	Cases
Miami Lakes, Dade	1,994
Tamarac, Broward	1,981
Saint Cloud, Osceola	1,876
Jupiter, Palm Beach	1,865
Orange Park, Clay	1,851
New Port Richey, Pasco	1,795
Coral Gables, Dade	1,734
Deltona, Volusia	1,727
Weston, Broward	1,672
Clermont, Lake	1,661
Palm Bay, Brevard	1,614
Margate, Broward	1,606
Lake Worth Beach, Palm Beach	1,553
Palmetto, Manatee	1,547
Missing, Dade	1,519
Fort Walton Beach, Okaloosa	1,489
Deland, Volusia	1,485
Spring Hill, Hernando	1,447
Cutler Ridge, Dade	1,433
Coconut Creek, Broward	1,412
North Lauderdale, Broward	1,404
Port Charlotte, Charlotte	1,403
Palm Beach Gardens, Palm Beach	1,366
Haines City, Polk	1,366
Hallandale, Broward	1,365
Davenport, Polk	1,339
Winter Garden, Orange	1,329
Altamonte Springs, Seminole	1,327
Arcadia, Desoto	1,325
Winter Park, Orange	1,302
Ocoee, Orange	1,299
Oviedo, Seminole	1,255
Bonita Springs, Lee	1,218
Okeechobee, Okeechobee	1,202
Mayo, Lafayette	1,175
Quincy, Gadsden	1,170
North Miami, Dade	1,162
Wesley Chapel, Pasco	1,146
Wellington, Palm Beach	1,142
Land O Lakes, Pasco	1,141
Royal Palm Beach, Palm Beach	1,129
Palm Harbor, Pinellas	1,124
Oakland Park, Broward	1,109
Perry, Taylor	1,100
Ruskin, Hillsborough	1,084
Leesburg, Lake	1,084
Valrico, Hillsborough	1,046
Punta Gorda, Charlotte	1,038
Clewiston, Hendry	1,033
Pinellas Park, Pinellas	1,027
Lutz, Hillsborough	1,015
Palm Coast, Flagler	1,010
Pembroke Pines, Broward	979
Longwood, Seminole	963
Indiantown, Martin	953
Seminole, Pinellas	948
Missing, Palm Beach	947
Middleburg, Clay	936
Brooksville, Hernando	923

Data through Sep 2, 2020 verified as of Sep 3, 2020 at 09:25 AM

Data in this report are provisional and subject to change.

City and county	Cases
Belle Glade, Palm Beach	923
Century, Escambia	919
Wimauma, Hillsborough	892
North Port, Sarasota	867
Palatka, Putnam	864
Crestview, Okaloosa	862
Florida City, Dade	850
Ormond Beach, Volusia	838
Lynn Haven, Bay	835
Carol City, Dade	832
Bartow, Polk	830
Casselberry, Seminole	826
Windermere, Orange	825
Cantonment, Escambia	802
Cocoa, Brevard	798
Key West, Monroe	795
Chipley, Washington	783
Graceville, Jackson	782
Kissimmee, Polk	781
Sebring, Highlands	780
Auburndale, Polk	777
Jacksonville Beach, Duval	775
Crawfordville, Wakulla	768
Lake Mary, Seminole	751
Crossings, Dade	745
Dade City, Pasco	712
North Fort Myers, Lee	710
Tavares, Lake	699
Gulf Breeze, Santa Rosa	699
Lake Wales, Polk	698
Port Orange, Volusia	695
Zephyrhills, Pasco	691
Hudson, Pasco	688
Panama City Beach, Bay	677
Aventura, Dade	667
Port Richey, Pasco	658
Sanderson, Baker	647
Marianna, Jackson	637
Labelle, Hendry	636
Venice, Sarasota	630
Winter Springs, Seminole	629
Loxahatchee, Palm Beach	625
Fernandina Beach, Nassau	616
Tarpon Springs, Pinellas	606
Riviera Beach, Palm Beach	603
Navarre, Santa Rosa	599
Mulberry, Polk	592
Starke, Bradford	591
Seffner, Hillsborough	591
Saint Johns, St. Johns	582
Cooper City, Broward	579
Merritt Island, Brevard	576
Everglades National Park, Dade	568
Sarasota, Manatee	562
Destin, Okaloosa	558
Avon Park, Highlands	558
Orange City, Volusia	554
Maitland, Orange	549
Green Cove Springs, Clay	548

Data through Sep 2, 2020 verified as of Sep 3, 2020 at 09:25 AM

Data in this report are provisional and subject to change.

City and county	Cases
Fleming Island, Clay	543
Holiday, Pasco	541
Eustis, Lake	536
Ponte Vedra Beach, St. Johns	536
Defuniak Springs, Walton	530
Palm City, Martin	526
Inverness, Citrus	525
Niceville, Okaloosa	523
Missing, Collier	523
South Bay, Palm Beach	520
The Villages, Sumter	519
Madison, Madison	518
Santa Rosa Beach, Walton	517
Coconut Grove, Dade	505
Wauchula, Hardee	505
Dunedin, Pinellas	498
Dover, Hillsborough	498
Dania, Broward	490
Titusville, Brevard	487
Mount Dora, Lake	486 484
New Smyrna Beach, Volusia	481
Missing, Hillsborough	480
Key Biscayne, Dade Bonifay, Holmes	479
Lake Butler, Union	479
Jasper, Hamilton	471
Gibsonton, Hillsborough	469
Wewahitchka, Gulf	467
Parrish, Manatee	465
Groveland, Lake	465
Biscayne Park, Dade	461
Missing, Duval	461
Rockledge, Brevard	460
Havana, Gadsden	458
Lantana, Palm Beach	451
Parkland, Broward	450
Pahokee, Palm Beach	447
Cross City, Dixie	445
Monticello, Jefferson	443
Estero, Lee	442
Missing, Orange	441
Hobe Sound, Martin	436
El Portal, Dade	436
Moore Haven, Glades	423
Odessa, Hillsborough	416
South Miami, Dade	403
Fellsmere, Indian River	395
Lauderdale Lakes, Broward	390
Pinecrest, Dade	387
Crescent City, Putnam	384
Pace, Santa Rosa	377
Palm Springs, Palm Beach	371
Coral, Dade	370
Sun City Center, Hillsborough	370
Carrabelle, Franklin	366 366
Blountstown, Calhoun Debary, Volusia	366 362
Missing, St. Lucie	362
Macclenny, Baker	362
macolomy, banci	302

Data through Sep 2, 2020 verified as of Sep 3, 2020 at 09:25 AM

Data in this report are provisional and subject to change.

, ,	
City and county	Cases
Lithia, Hillsborough	360
Missing, Pasco	357
Wildwood, Sumter	356
Oldsmar, Pinellas	355
Atlantic Beach, Duval	354
Chattahoochee, Gadsden	353
Bristol, Liberty	352
Polk City, Polk	352
Missing, Santa Rosa	349
Missing, Polk	347
Summerfield, Marion	345
Lauderhill, Broward	341
Alachua, Alachua	340
Uleta, Dade	336
Coleman, Sumter	335
North Palm Beach, Palm Beach	331
Missing, St. Johns	325
Yulee, Nassau	325
Frostproof, Polk	322
Belleview, Marion	321
Apollo Beach, Hillsborough	320
South Miami Heights, Dade	310
Crystal River, Citrus	302
Lake Placid, Highlands	301
Williston, Levy	300
Ellenton, Manatee	293
Fort Meade, Polk	284
Wilton Manors, Broward	281
Callahan, Nassau	281
Dunnellon, Marion	280
Ponte Vedra, St. Johns	280
Sebastian, Indian River	279
Trenton, Gilchrist	276
Bushnell, Sumter	274
Bowling Green, Hardee	274
Homosassa, Citrus	274
Safety Harbor, Pinellas	271
Missing, Hendry	268
Missing, Volusia	267
Lady Lake, Lake	251
Jensen Beach, Martin	250
Old Town, Dixie	249
Sneads, Jackson	247
Port Saint Joe, Gulf	247
Chiefland, Levy	247
Key Largo, Monroe	246
Newberry, Alachua	241
Missing, Citrus	240
Hilliard, Nassau	236
Malone, Jackson	234
Olympia Heights, Dade	227
Mary Esther, Okaloosa	225
Kendall, Dade	219
Missing, Hernando	218
Mascotte, Lake	218
Missing, Marion	213
Palmetto Bay, Dade	212
Edgewater, Volusia	210
Freeport, Walton	208

Data through Sep 2, 2020 verified as of Sep 3, 2020 at 09:25 AM

Data in this report are provisional and subject to change.

, ,	
City and county	Cases
Shalimar, Okaloosa	208
Missing, Osceola	207
Lecanto, Citrus	206
Southwest Ranches, Broward	203
Lake Alfred, Polk	202
Missing, Brevard	200
Missing, Madison	199
Missing, Hardee	198
Sweetwater, Dade	197
Thonotosassa, Hillsborough	195
Beverly Hills, Citrus	189
Missing, Seminole	188
Missing, Highlands	187
Minneola, Lake	184
Marathon, Monroe	184
Jacksonville, St. Johns	180
Bronson, Levy	179
Marco Island, Collier	178
Spring Hill, Pasco	175
Satellite Beach, Brevard	169
Belle Isle, Orange	167
West Melbourne, Brevard Citra, Marion	165 162
Fisher Island, Dade	161
Missing, Monroe	160
Missing, Martin	160
Cocoa Beach, Brevard	159
Myakka City, Manatee	158
Pierson, Volusia	157
Keystone Heights, Clay	157
Neptune Beach, Duval	156
Fort White, Columbia	154
Dunnellon, Citrus	154
Sorrento, Lake	153
Midway, Gadsden	153
Nokomis, Sarasota	153
Missing, Sarasota	153
Oakland, Orange	151
Missing, Desoto	149
Missing, Nassau	148
Lake Park, Palm Beach	146
Clearwater Beach, Pinellas	145
Glen Saint Mary, Baker	143
Bell, Gilchrist	142
Missing, Indian River	142
Jennings, Hamilton	141
Englewood, Charlotte	140 139
Umatilla, Lake Missing, Pinellas	139
De Leon Springs, Volusia	138
Cottondale, Jackson	137
Missing, Lake	137
Gulfport, Pinellas	137
Medley, Dade	136
High Springs, Alachua	135
Jay, Santa Rosa	135
Miramar Beach, Walton	134
Fruitland Park, Lake	132
Molino, Escambia	131

Data through Sep 2, 2020 verified as of Sep 3, 2020 at 09:25 AM

Data in this report are provisional and subject to change.

City and county	Cases
Missing, Okaloosa	131
Holly Hill, Volusia	130
Missing, Unknown	130
Tavernier, Monroe	129
Hernando, Citrus	128
Indialantic, Brevard	128
Palm Beach, Palm Beach	126
Kenneth City, Pinellas	122
Zolfo Springs, Hardee	121
Silver Springs, Marion	121
Golden Beach, Dade	119
Missing, Clay	119
Bunnell, Flagler	118
Branford, Suwannee	116
Alva, Lee	115
Oxford, Sumter	114
Edgewood, Orange	112
Youngstown, Bay	112
Englewood, Sarasota	112
Raiford, Union	110
Gretna, Gadsden	110
East Palatka, Putnam	110
South Daytona, Volusia	107
Missing, Gulf	107
Missing, Leon	106
Trinity, Pasco	104
Montverde, Lake	103
Missing, Gadsden	103
Tequesta, Palm Beach	102
Missing, Wakulla	102
Weeki Wachee, Hernando	101
Missing, Levy	99
Missing, Jackson	99
Flagler Beach, Flagler	99
Missing, Flagler	97
Eagle Lake, Polk	96
Archer, Alachua	95
Altha, Calhoun	93
South Pasadena, Pinellas	93
Ocklawaha, Marion	92
Greenwood, Jackson	92
Hawthorne, Alachua	91
Haverhill, Palm Beach	89
Interlachen, Putnam	88
Rotunda West, Charlotte	88
Baker, Okaloosa	88
Apalachicola, Franklin	88
Gotha, Orange	87
Missing, Washington	87
White Springs, Hamilton	86
Chuluota, Seminole	85
O Brien, Suwannee	85
Lawtey, Bradford	85
Dundee, Polk	84
Mims, Brevard	84
Fort Myers Beach, Lee	83
Floral City, Citrus	83
Cape Canaveral, Brevard	82
Satsuma, Putnam	81

Data through Sep 2, 2020 verified as of Sep 3, 2020 at 09:25 AM

Data in this report are provisional and subject to change.

City and county	Cases
	81
Webster, Sumter	
Geneva, Seminole	80
Zellwood, Orange	79 79
Osprey, Sarasota	78
Hiawassee, Orange	
Southport, Bay	78 77
Missing Polyar	
Missing, Baker	77 77
Vernon, Washington	77 76
Lake Panasoffkee, Sumter	76 76
Greenville, Madison	76 75
Missing, Calhoun Melbourne Beach, Brevard	75
	74
Hastings, St. Johns Azalea Park, Orange	73
	73
Pomona Park, Putnam Missing, Sumter	72
<u> </u>	71
Ave Maria, Collier Florida State University, Leon	71
· ·	69
Missing, Walton	69
Bay Harbor Islands, Dade	69
Missing, Bradford	69
Missing, Escambia	69
Grand Island, Lake	68
Reddick, Marion Avon Park, Polk	66
Grand Ridge, Jackson Mcdavid, Escambia	66 65
	64
Eastpoint, Franklin West Miami, Dade	63
Indian Rocks Beach, Pinellas	63
Melrose, Putnam	62
Missing, Lee	62
Indian Harbour Beach, Brevard	62
Fountain, Bay	61
Missing, Taylor	61
Alford, Jackson	61
Lee, Madison	61
Wellborn, Suwannee	60
San Antonio, Pasco	60
Missing, Holmes	58
Mcalpin, Suwannee	58
Missing, Okeechobee	58
Morriston, Levy	57
Westville, Holmes	56
Surfside, Dade	56
Islamorada, Monroe	55
Bal Harbour, Dade	54
Mangonia Park, Palm Beach	54
Greenacres, Palm Beach	54
Missing, Suwannee	54
Ponce De Leon, Holmes	53
Lakewood Ranch, Manatee	53
Elkton, St. Johns	53
Astatula, Lake	51
Anthony, Marion	51
Lockhart, Orange	51
Weirsdale, Marion	51
Missing, Gilchrist	50
G .	

Data through Sep 2, 2020 verified as of Sep 3, 2020 at 09:25 AM

Data in this report are provisional and subject to change.

City and county	Cases
Atlantis, Palm Beach	50
Seville, Volusia	50
Viera, Brevard	49
Stock Island, Monroe	49
Missing, Bay	49
Bokeelia, Lee	47
Center Hill, Sumter	47
Caryville, Washington	47
Poinciana, Polk	47
Bay Lake, Orange	46
Celebration, Osceola	45
Citrus Springs, Citrus	45
Micanopy, Alachua	45
Sanibel, Lee	45
Valparaiso, Okaloosa	44
Bryceville, Nassau	43
Lake Hamilton, Polk	43
Babson Park, Polk	42
Missing, Liberty	41
Missing, Dixie	41 40
Hosford, Liberty	40
Inlet Beach, Walton Christmas, Orange	40
Lake Helen, Volusia	39
Howey-In-The-Hills, Lake	39
Princeton, Dade	39
Steinhatchee, Taylor	39
Laurel Hill, Okaloosa	39
Sumterville, Sumter	39
Eglin Air Force Base, Okaloosa	39
Juno Beach, Palm Beach	39
Fern Park, Seminole	38
Centerville, Leon	38
Cutler Bay, Dade	38
Malabar, Brevard	38
Hallandale Beach, Broward	38
Cloud Lake, Palm Beach	37
Summerland Key, Monroe	37
Eatonville, Orange	37
Missing, Jefferson	36
Welaka, Putnam	36
Lauderdale By The Sea, Broward	35 35
Fort Mccoy, Marion Lady Lake, Sumter	35
Osteen, Volusia	34
Missing, Franklin	34
Big Pine Key, Monroe	33
Belleair, Pinellas	33
San Mateo, Putnam	33
Flemington, Marion	33
Madeira Beach, Pinellas	32
Canal Point, Palm Beach	32
Missing, Union	31
Greensboro, Gadsden	31
Singer Island, Palm Beach	31
Hypoluxo, Palm Beach	30
Yalaha, Lake	30
The Villages, Lake	30
Holt, Okaloosa	30

Data through Sep 2, 2020 verified as of Sep 3, 2020 at 09:25 AM

Data in this report are provisional and subject to change.

that only is not always received as part of the initial	Tiodifiod
City and county	Cases
Astor, Lake	29
Destin, Walton	29
Felda, Hendry	29
Brooker, Bradford	28
Missing, Charlotte	27
Bradenton Beach, Manatee	27
Saint James City, Lee	27
Naranja, Dade	27
Altoona, Lake	26
Panacea, Wakulla	26
Air Mail Facility, Dade	26
Sopchoppy, Wakulla	26
Clarksville, Calhoun	25
Belleair Beach, Pinellas	25
Patrick Air Force Base, Brevard	25
Odessa, Pasco	25
Paisley, Lake	25
Campbellton, Jackson	24
Grant-Valkaria, Brevard	24
Placida, Charlotte	24
Oak Hill, Volusia	24
Ochopee, Collier	24
Jupiter, Martin	23
Unknown, Orange	23
Sunny Isles Beach, Dade	23
Bascom, Jackson	23
Missing, Lafayette	23
Baldwin, Duval	22
Holmes Beach, Manatee	22
Kindred, Osceola	22 22
Florido Port Of Corrections, Union	22
Florida Dept Of Corrections, Union Ponce Inlet, Volusia	22
Dinsmore, Duval	21
Fruit Cove, St. Johns	21
Lehigh, Lee	21
Temple Terrace, Hillsborough	21
Waldo, Alachua	21
Longboat Key, Manatee	21
Village Of Wellington, Palm Beach	20
Crystal Beach, Pinellas	20
Inglis, Levy	20
Callaway, Bay	20
Georgetown, Putnam	19
Matlacha, Lee	19
Miami Springs, Dade	19
Pinetta, Madison	19
Lamont, Jefferson	19
Hampton, Bradford	18
Alafaya, Orange	18
West Panama City Beach, Bay	18
Missing, Alachua	18
Hollister, Putnam	17
Kissimmee, Orange	17
Tierra Verde, Pinellas	17
Highland Beach, Palm Beach	17
Waverly, Polk	17
Tice, Lee	17
Hialeah Gardens, Dade	17

Data through Sep 2, 2020 verified as of Sep 3, 2020 at 09:25 AM

Data in this report are provisional and subject to change.

	Tiotilloa
City and county	Cases
Okahumpka, Lake	16
Palm Beach Shores, Palm Beach	16
Manalapan, Palm Beach	16
Ona, Hardee	16
Walnut Hill, Escambia	16
Harmony, Osceola	16
Eaton Park, Polk	15
Missing, Putnam	15
Santa Fe, Alachua	15
Fort Denaud, Hendry	15
North Bay Village, Dade	15
Winter Park, Seminole	15
Pensacola Beach, Santa Rosa	14
Carrollwood, Hillsborough	14
Saint Pete Beach, Pinellas	14
Miami Shores, Dade	14
Bay Pines, Pinellas	14
Lighthouse Point, Broward	14
Sewalls Point, Martin	14
Dania Beach, Broward	14
Terra Ceia, Manatee	14
Balm, Hillsborough	14
Ocean Ridge, Palm Beach	13
West Park, Broward	13
Village Of Palmetto Bay, Dade	13 13
University Of Central Florida, Orange	13
Nocatee, Desoto	13
Tangerine, Orange Missing, Glades	13
Barefoot Bay, Brevard	13
Miami, Unknown	13
Sydney, Hillsborough	13
Missing, Columbia	13
Sebastian, Brevard	12
Bellview, Escambia	12
Tyndall Air Force Base, Bay	12
North Redington Beach, Pinellas	12
Intercession City, Osceola	12
Palm Shores, Brevard	12
Tioga, Alachua	12
Sun City, Hillsborough	12
Goulds, Dade	12
Kenansville, Osceola	12
University Of Miami, Dade	11
Lorida, Highlands	11
Orange Lake, Marion	11
Treasure Island, Pinellas	11
Kinard, Calhoun	11
Labelle, Glades	11
Palmdale, Glades	11
Unknown, Dade	10
Mexico Beach, Bay	10
La Crosse, Alachua	10
Bayonet Point, Pasco	10
Heathrow, Seminole	10
Lake Suzy, Desoto	10
Highland City, Polk	9
Dowling Park, Suwannee	9
Branford, Lafayette	9

Data through Sep 2, 2020 verified as of Sep 3, 2020 at 09:25 AM

Data in this report are provisional and subject to change.

City and county	Cases
Homosassa Springs, Citrus	9
Enterprise, Volusia	9
Key Colony Beach, Monroe	9
Bagdad, Santa Rosa	9
Lutz, Pasco	9
Kathleen, Polk	9
Reunion, Osceola	9
Paxton, Walton	8
Hialeah, Unknown	8
Bradley, Polk	8
Lacoochee, Pasco	8
Hernando Beach, Hernando	8
Wabasso, Indian River	8
Cedar Key, Levy	8
Buena Ventura Lakes, Osceola	7
South Palm Beach, Palm Beach	7
Venus, Highlands	7
Wahneta, Polk	7
Pasadena, Pinellas	7
Eloise, Polk	7
Gonzalez, Escambia	7
Aloma, Orange	7
Tallevast, Manatee	7
North Venice, Sarasota	7
Sparr, Marion	7
Plymouth, Orange	7
Lake City, Suwannee	7
Loughman, Polk	7
Palma Sola, Manatee	6
Maitland, Seminole	6
Horseshoe Beach, Dixie	6
Jacksonville, Unknown	6
Micco, Brevard	6
Quail Heights, Dade	6
Steinhatchee, Dixie	6
Saint Marks, Wakulla	6
Psl, Unknown	6
Poinciana, Osceola	6
West Delray Beach, Palm Beach	6
Mcintosh, Marion	6
Goodland, Collier	6
Altamonte Springs, Orange	6
Perdido Key, Escambia	6
Nichols, Polk	6
Miromar Lakes, Lee	5
Nobleton, Hernando	5
Northdale, Hillsborough	5
Perrine, Dade	5
Gulf Breeze, Escambia	5
Indian Lake Estates, Polk	5
Lulu, Columbia	5
Rubonia, Manatee	5
F M, Lee	5
Ferndale, Lake	5
Lowell, Marion	5
Lake Como, Putnam	5
Lake Monroe, Seminole	5
Mango, Hillsborough	5
Parker, Bay	5

Data through Sep 2, 2020 verified as of Sep 3, 2020 at 09:25 AM

Data in this report are provisional and subject to change.

City and county	Cases
Shady Grove, Taylor	5
Boca Grande, Lee	5
Hallandle Beach, Broward	5
Hurlburt Field, Okaloosa	5
Crystal Springs, Pasco	5
Long Key, Monroe	5
South Fort Myers, Lee	5
Ponce De Leon, Walton	5
Trilby, Pasco	5
Penney Farms, Clay	5
Murdock, Charlotte	5
Woodville, Leon	5
Yankeetown, Levy	5
Long Boat Key, Manatee	5
Bonifay, Washington	5
Ebro, Washington	5
Alturas, Polk	4
Missing, Hamilton	4
Cudjoe Key, Monroe	4
Anna Maria, Manatee	4
Homeland, Polk	4
Buckingham, Lee	4
Candler, Marion	4
Cortez, Manatee	4
Pembroke Park, Broward	4
Mayport, Duval	4
Laud-By-The-Sea, Broward	4
Little Torch Key, Monroe	4
Hawthorne, Putnam	4
Indian Shores, Pinellas	4
Fairfield, Marion	4
Apopka, Seminole	4
Saint Lucie West, St. Lucie	4
Siesta Key, Sarasota	4
Ridge Manor, Pasco	4
The Villages, Marion	4
Maxville, Duval	4
Gulf Hammock, Levy	4
Ft Pierce, St. Lucie	4
Salt Springs, Marion Ybor City, Hillsborough	4
Durant, Hillsborough	4
Leisure City, Dade	4
New Smyrna, Volusia	4
Oneco, Manatee	4
City Of Sunrise, Broward	4
Hollywood, Unknown	4
Gulf Stream, Palm Beach	4
Indian River Shores, Indian River	3
International Service Center, Dade	3
Mayport Naval Housing, Duval	3
Evinston, Alachua	3
Fanning Springs, Gilchrist	3
Graham, Bradford	3
Elfers, Pasco	3
Fpo, Duval	3
Cinco Bayou, Okaloosa	3
Braden River, Manatee	3
Salem, Taylor	3

Data through Sep 2, 2020 verified as of Sep 3, 2020 at 09:25 AM

Data in this report are provisional and subject to change.

unit only is not always received as part of the initial	nounou
City and county	Cases
Vernon, Bay	3
Virginia Gardens, Dade	3
Mount Plymouth, Lake	3
Westchase, Hillsborough	3
Lauderhill, Unknown	3
Celebration, Orange	3
El Jobean, Charlotte	3
Florida International University, Dade	3
Point Washington, Walton	3
Roseland, Indian River	3
Port Saint John, Brevard	3
Orlando, Osceola	3
West Palm Beach, Unknown	3
Saint Leo, Pasco	3
White Springs, Columbia	3
Sugarloaf, Monroe	3
Pensacola, Unknown	3
Pine Castle, Orange	3
Ozona, Pinellas	3
Clarcona, Orange	3
Indian Creek Village, Dade	3
San Carlos Park, Lee	3
Lakeshore, Polk	3
Miami Gardens, Unknown	3
Miramar, Dade	3
University Park, Manatee	3
None, Dade	3
Orlando, Unknown	3
Belleair Bluffs, Pinellas	3
Captiva, Lee	3
Fort Lauderdale, Unknown	3
Lynbrook, Broward	3
Pine Hills, Orange	3
Graceville, Holmes	3
Hollywood, Dade	3
Grove City, Charlotte	3
Fort Charlotte, Charlotte	3
Everglades City, Collier	3
Bayshore Gardens, Manatee	3
Cottondale, Washington	3
Duette, Manatee	3
East Lake, Marion	3
Port Salerno, Martin	3
Redington Shores, Pinellas	3
Margate, Unknown	3
Wewahitchka, Calhoun	3
Davenport, Osceola	
Champions Gate, Polk	3
Forest City, Orange	
Fort Ogden, Desoto Green Acres, Palm Beach	3
Wausau, Washington	3
Telogia, Liberty	3
Saint George Island, Franklin	3
Orlando, Brevard	2
Scottsmoor, Brevard	2
Westlake, Palm Beach	2
Goldenrod, Seminole	2
Lake Harbor, Palm Beach	2
	_

Data through Sep 2, 2020 verified as of Sep 3, 2020 at 09:25 AM

Data in this report are provisional and subject to change.

unit only is not always received as part of the initial	Hounoa
City and county	Cases
Chokoloskee, Collier	2
Madison, Unknown	2
Lealman, Pinellas	2
Redington Beach, Pinellas	2
Town N Country, Hillsborough	2
Daytona Beach Shores, Volusia	2
Deer Island, Lake	2
Destin, Unknown	2
Gibsonia, Polk	2
Inlet Beach, Bay	2
Jacksonville, Clay	2
Grandin, Putnam	2
Doctors Inlet, Clay	2
Laurel, Sarasota	2
Orlando, Seminole	2
Oklawaha, Marion	2
Tampa, Pinellas	2
University Of FI, Alachua	2
Sunny Hills, Washington	2
Switzerland, St. Johns	2
Watersound, Walton	2
White City, Gulf Loxahatchee Groves, Palm Beach	2
Jensen Beach, St. Lucie	2
Hallandale Beach, Unknown	2
Archer, Levy	2
Ponte Vedra, Duval	2
Port Charlotte, Unknown	2
Valkaria, Brevard	2
Trenton, Levy	2
West Bradenton, Manatee	2
River Ranch, Polk	2
Ramrod Key, Monroe	2
Mesa, Unknown	2
Jacksonville Naval Hospital, Duval	2
Longboat Key, Sarasota	2
Ormond Beach, Flagler	2
Morriston, Marion	2
Shady Hills, Pasco	2
Sorrento, Orange	2
Pompano Beach, Unknown	2
Earleton, Alachua	2
Bayou George, Bay	2
Champions Gate, Osceola	2
Clewiston, Palm Beach	2
Cypress, Jackson	2
Deerfield Beach, Unknown	2
Glenwood, Volusia Miccosukee, Leon	2
Milligan, Okaloosa	2
Homeless, Pinellas	2
Lamont, Taylor	2
Nalcrest, Polk	2
Rocky Point, Hillsborough	2
Unknown, Seminole	2
Venice, Manatee	2
Sand Lake, Orange	2
Sugarloaf Key, Monroe	2
Mount Dora, Orange	2

Data through Sep 2, 2020 verified as of Sep 3, 2020 at 09:25 AM

Data in this report are provisional and subject to change.

	Tiotinoa
City and county	Cases
Miami, Martin	2
Miramar, Unknown	2
Fort Lauderdale, Dade	2
Dade City, Hernando	2
Basinger, Okeechobee	2
At Large, Broward	2
Jonesville, Alachua	2
Lake Butler, Bradford	2
Union Park, Orange	2
Palma Ceia, Hillsborough	2
Orange Springs, Marion	2
Oakland Park, Unknown	2
Wakulla Springs, Wakulla	2
Samoset, Manatee	2
Miami, Broward	2
Holder, Citrus	2
Lauderdale Lakes, Unknown	1
Island Grove, Alachua	1
Jacksonville, Marion	1
Jupiter Inlet, Palm Beach	1
Miamksaohes, Dade	1
Metter, Manatee	1
Mexico Beach, Gulf	1
Miami Dade, Unknown	1
Indian Rock Beach, Pinellas	1
Hillsboro Beach, Broward	1
Greenville, Taylor	1
Cross Key, Monroe	1
Cypress Gardens, Polk	1
Dade City, Unknown	1
Fellsmere, Brevard	1
Fernandina, Nassau	1
San Fernando, Unknown	1
Sarasota, Unknown	1
Seacrest, Walton	1
Pooler, Broward	1
Panomo City, Bay	1
Pensacola, Dade	1
Unknown, Manatee	1
Twentynine Palms, Broward	1
St Cloud, Orange	1
Sunrise, Unknown	1
Suwannee, Dixie	1
Syracuse, Unknown	1
Okeechobee, Martin	1
Okeechobi, Unknown	1
Orlando, Manatee	1
North Lauderdale, Unknown	1
Notrealville, Polk	1
North Miami, Palm Beach	1
North Port, Manatee	1
Mount, Lake	1
Xifamk, Dade	1
Windermere, Unknown	1
Julington Creek, St. Johns	1
Jena, Taylor	1
Homeless, Okaloosa	1
Haines City, Orange	1
Lake Worth, Unknown	1

Data through Sep 2, 2020 verified as of Sep 3, 2020 at 09:25 AM

Data in this report are provisional and subject to change.

City and county	Cases
Litchfield Park, Unknown	1
Laurel Hill, Walton	1
Mayport Naval Station, Duval	1
Marathon Shores, Monroe	1
Austin, Dade	1
Boys Ranch, Suwannee	1
Apo, Collier	1
Arcadia, Unknown	1
Astor, Volusia	1
Big Torch Key, Monroe	1
Bonifay, Unknown	1
Citrus Hills, Citrus	1
East Rockland Key, Monroe	1
Na, Dade New Port Richey, Hillsborough	1
Okeechobee, Highlands	1
Orange Park, Duval	1
Palatka, Marion	1
Pensacola Naval Hospital, Escambia	1
Port St Luice, Unknown	1
Rices Landing, Dade	1
Seacrest, Bay	1
Stiamk, Dade	1
Unknown, Duval	1
Tavares, Unknown	1
Weston, Unknown	1
West Hollywood, Broward	1
Winter Springs, Orange	1
Westville, Walton	1
Venetian Islands, Dade	1
Tamarac, Dade	1
Unkn, Duval	1
Rosemary Beach, Walton	1
Saint Johns, Duval	1
Stetson University, Volusia	1
Northport, Sarasota	1
Orl, Osceola	1
Other, Dade	1
Pass-A-Grille Beach, Pinellas	1
Pensacola Beach, Escambia	1
Layton, Monroe Lakeland, Unknown	1
Hutchinson Island, St. Lucie	1
Jacksonville, Orange	1
Los Angeles, Dade	1
Mckinney, Broward	1
Miamc, Dade	1
Franklin, Unknown	1
Hallandale, Unknown	1
Homeless, Hillsborough	1
Hoclywsod, Dade	1
Coconut Ck, Unknown	1
Carl Fisher, Dade	1
Brooklyn, Lee	1
Apollo Beach, Manatee	1
Alpharetta, Broward	1
Cape Haze, Charlotte	1
Branford, Gilchrist	1
Davie, Unknown	1

Data through Sep 2, 2020 verified as of Sep 3, 2020 at 09:25 AM

Data in this report are provisional and subject to change.

	modifica
City and county	Cases
Alva, Escambia	1
Babcock Ranch, Charlotte	1
Baker, Santa Rosa	1
Duck Key, Monroe	1
Interlachen, Duval	1
Jacksonville Naval Air Station, Duval	1
Kingsley Lake, Bradford	1
Homossa, Orange	1
Hosford, Calhoun	1
Hialeahgardens, Dade	1
Perth Amboy, Hillsborough	1
Panama City, Unknown	1
Punta Gorda, Unknown	1
Sharpes, Brevard	1
Sanford, Orange	1
Sunrtise, Dade	1
University Of South Florida, Hillsborough	1
University Of Tampa, Hillsborough	1
Unk, Alachua	1
North Fort Myers, Charlotte	1
North Laud, Unknown	1
Oldsrav, Manatee	1
Monroe, Hillsborough	1
Lucedale, St. Lucie	1
Jacksonville, Nassau Uknown, Unknown	1
Vero Beach, Unknown	1
Watersound, Bay	1
Wtixrat, Dade	1
Yeehaw, Okeechobee	1
Seven Springs, Pasco	1
Saint Augusaintine Beach, St. Johns	1
Saint Augustine Beach, St. Johns	1
Palm City, St. Lucie	1
Port Saint Lucie, Martin	1
Port St. Lucie, Martin	1
West Villages, Sarasota	1
Washington, Unknown	1
Unkown, Seminole	1
Upper Key Largo, Monroe	1
Tallahassee, Unknown	1
South Miami, Unknown	1
Port Everglades, Broward	1
Orlando, Lake	1
Newark, Broward	1
Niceville, Walton	1
Middlesburg, Duval	1
Miami, Palm Beach	1
Mount Pleasant, Gadsden	1
Boca Raton, Orange	1
Bonita Beach, Lee	1
Brooksville, Pasco	1
Coconut Creek, Unknown	1
Fort Diorea Unknown	1
Fort Pierce, Unknown	1
Davenport, Orange	1
Harrison, Pinellas Hailandale, Unknown	1
Immokalee, Lee	1
	_

Data through Sep 2, 2020 verified as of Sep 3, 2020 at 09:25 AM

Data in this report are provisional and subject to change.

	Tiodinoa
City and county	Cases
Jupiter, Duval	1
Lake Geneva, Clay	1
Wintergarden, Orange	1
Worthington Springs, Union	1
Weston, Dade	1
Wesley Chapel, Alachua	1
Tewksbury, Orange	1
Tampa Palms, Hillsborough	1
St Cloud, Osceola	1
South Daytona Beach, Volusia	1
San Antonio, Unknown	1
Unknown, Columbia	1
Tarpon Springs, Pasco	1
Olustee, Baker	1
Opalocka, Dade	1
Okeechobee, St. Lucie	1
Riverview, Unknown	1
Lecanto, Marion	1
Miamf, Dade	1
Ludlam, Dade	1
Pine Ridge, Citrus	1
Pineland, Lee	1
Fort Pierce, Martin	1
Florence Villa, Polk	1
Florida A And M University, Leon	1
Florida Gulf Coast Univ, Lee	1
Estero, Collier	1
FI, Dade	1
Fellsmele, Brevard	1
Gainsville, Alachua	1
Hispanic, St. Lucie Kissimmee, Brevard	1
·	1
Clermont, Orange Clermont, Polk	1
Dade City, Hillsborough	1
Dallas, Lee	1
Deland, Lake	1
Celeste, Broward	1
99, Unknown	1
Clair-Mel City, Hillsborough	1
Beverly Beach, Flagler	1
Aollywoss, Dade	1
Florida Power & Light Co, Dade	1
Greenacres, Unknown	1
Eustic, Unknown	1
Everett, Dade	1
Fortlauderdale, Unknown	1
Ft Pierce, Unknown	1
Garland, Orange	1
Hallandate Ben, Unknown	1
Hickory, Lee	1
Hialeah, Broward	1
Homeless, Dade	1
Jacksonville, Dade	1
Apopka, Unknown	1
Alligator Point, Wakulla	1
Amelia City, Nassau	1
Bonita Springs, Collier	1
Tampa, Orange	1

Data through Sep 2, 2020 verified as of Sep 3, 2020 at 09:25 AM

Data in this report are provisional and subject to change.

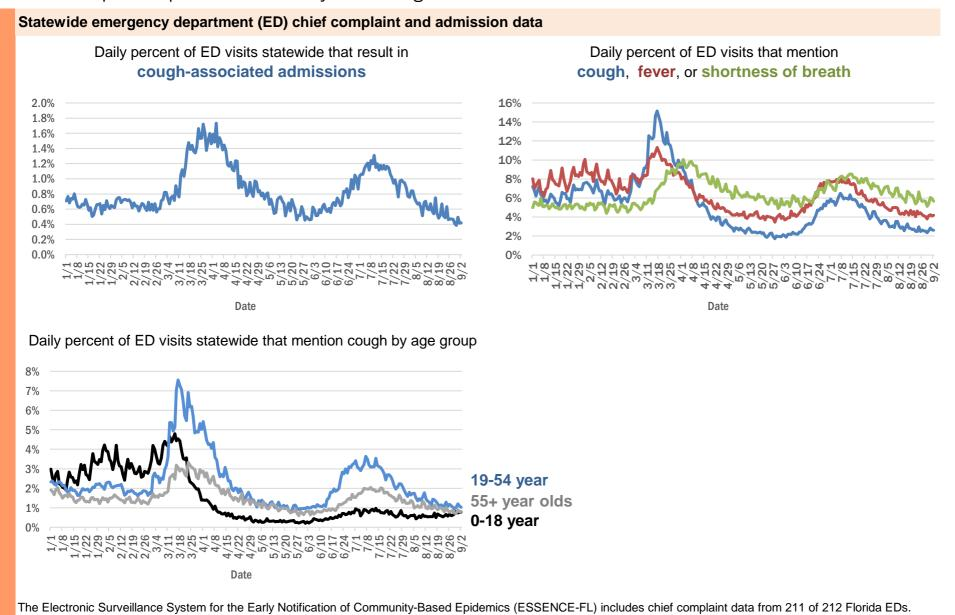
City and county	Cases
Pt St Lucie, St. Lucie	1
Olrando, Orange	1
Ocala, Unknown	1
Ocean Breeze, Martin	1
Palm City, Unknown	1
Live Oak, Columbia	1
Longwood, Orange	1
Lauderdale Hill, Unknown	1
Mc Dade, Broward	1
Miamt, Dade	1
Mid Florida, Seminole	1
N/A, Duval	1
University Of Central FI, Orange	1
Unknown Out Of Area, Duval	1
Valrico, Orange	1
Winterpark, Unknown	1
Cosselberry, Orange	1
Crestview, Dade	1
Dania, Unknown	1
Darien, Pasco	1
Bostwick, Putnam	1
Brewton, Escambia	1
Bartow, Unknown	1
Boca Rotan, Unknown	1
Caryville, Holmes	1
Cassadaga, Volusia	1
Fort Myers, Seminole	1
Fwb, Unknown	1
Gastonia, Polk	1
Deltona , Volusia	1
Lanark Village, Franklin	1
Grand Island, Unknown	1
Green, Clay	1
Hialean, Unknown	1
Holt, Unknown	1
Los Angeles, Polk	1
Miami Granders, Dade	1
Wimauma, Manatee	1
Sea Ranch Lakes, Broward	1
Seminole, Orange	1
Umahlla, Lake	1
Tampa, Dade	1
Opa Locka, Unknown	1
Orange, Orange	1
Saint Petersburg, Dade	1
San Pedro Sula, Dade	1
Rosemary Beach, Bay	1
Saint Cloud, Orange	1
Port Charlotte FI, Unknown	1
Palm Coast, Orange	1
Total	629,913

COVID-19: additional surveillance information

Data through Sep 2, 2020 verified as of Sep 3, 2020 at 09:25 AM

Data in this report are provisional and subject to change.

Data are transmitted electronically to ESSENCE-FL daily or hourly.



COVID-19: All Florida residents with test results reported

Data through Sep 2, 2020 verified as of Sep 3, 2020 at 09:25 AM

Data in this report are provisional and subject to change.

The table below includes persons with laboratory results that the Department of Health has received electronically or by mail/fax for Florida residents.

County	Awaiting testing	Inconclusive	Negative	Positive	Percent positive	Total tested
Dade	480	2,007	666,958	158,753	19%	827,718
Broward	104	879	441,020	72,054	14%	513,953
Palm Beach	285	638	287,329	42,274	13%	330,241
Hillsborough	260	537	244,575	37,643	13%	282,755
Orange	392	300	278,478	36,250	12%	315,028
Duval	226	219	214,346	26,946	11%	241,511
Pinellas	7	136	177,259	20,028	10%	197,423
Lee	23	84	111,482	18,645	14%	130,211
Polk	68	109	99,596	17,359	15%	117,064
Collier	34	77	59,521	11,748	16%	71,346
Osceola	173	128	63,770	11,254	15%	75,152
Manatee	16	75	86,167	10,448	11%	96,690
Escambia	5	57	70,106	10,344	13%	80,507
Volusia	90	116	76,636	9,524	11%	86,276
Marion	13	115	55,020	8,661	14%	63,796
Seminole	81	70	69,349	8,208	11%	77,627
Pasco	144	55	71,707	8,146	10%	79,908
Brevard	19	57	87,600	7,440	8%	95,097
Sarasota	18	57	77,584	7,242	9%	84,883
St. Lucie	254	59	45,628	7,167	14%	52,854
Leon	24	134	67,409	6,698	9%	74,241
Lake	177	99	70,402	6,577	9%	77,078
Bay	14	63	25,699	5,370	17%	31,132
Alachua	20	31	80,291	5,279	6%	85,601
Santa Rosa	26	39	28,419	4,769	14%	33,227
Martin	60	60	26,816	4,484	14%	31,360
St. Johns	45	31	43,702	4,407	9%	48,140
Okaloosa	46	47	28,915	4,247	13%	33,209
Clay	19	39	37,622	4,165	10%	41,826
Columbia	4	56	12,202	3,374	22%	15,632
Indian River	51	14	28,539	2,851	9%	31,404
Charlotte	7	37	27,434	2,737	9%	30,208
Hernando	5	22	21,396	2,704	11%	24,122
Suwannee	1	49	7,742	2,454	24%	10,245
Jackson	10	13	13,025	2,404	16%	15,442
Gadsden	5	40	12,623	2,379	16%	15,042
Citrus	53	9	20,312	2,159	10%	22,480
Hendry		19	7,402	1,981	21%	9,402
Sumter	22	28	19,274	1,948	9%	21,250
Highlands	11	10	16,852	1,845	10%	18,707
Putnam	4	14	13,305	1,816	12%	15,135
Monroe	52	12	14,504	1,724	11%	16,240
Nassau	39	18	16,455	1,652	9%	18,125
Walton		35	9,800	1,550	14%	11,385
Desoto	6	8	8,889	1,500	14%	10,397
Flagler	8	16	16,285	1,327	8%	17,628
Okeechobee	3	15	8,717	1,263	13%	9,995
Baker	33	25	5,673	1,230	18%	6,928

COVID-19: All Florida residents with test results reported

Data through Sep 2, 2020 verified as of Sep 3, 2020 at 09:25 AM

Data in this report are provisional and subject to change.

The table below includes persons with laboratory results that the Department of Health has received electronically or by mail/fax for Florida residents.

County	Awaiting testing	Inconclusive	Negative	Positive	Percent positive	Total tested
Taylor	6	29	4,861	1,212	20%	6,102
Lafayette	4	12	1,377	1,207	46%	2,596
Hardee	4	9	5,965	1,114	16%	7,088
Washington	10	21	5,760	1,012	15%	6,793
Wakulla	3	36	8,199	931	10%	9,166
Levy		8	6,601	923	12%	7,532
Madison	1	11	4,679	873	16%	5,563
Gulf	3	5	4,603	824	15%	5,432
Bradford	1	20	5,152	797	13%	5,969
Dixie	1	12	4,136	748	15%	4,896
Hamilton	1	2	4,575	702	13%	5,279
Holmes	1	9	4,386	650	13%	5,045
Union		16	8,151	636	7%	8,803
Calhoun	1	10	4,029	574	12%	4,613
Franklin	3	5	4,073	556	12%	4,634
Jefferson		15	2,968	498	14%	3,481
Gilchrist	2	9	3,792	472	11%	4,273
Glades		1	821	458	36%	1,280
Liberty			2,857	436	13%	3,293
Unknown	2	32	7,206	262	3%	7,500
Total	3,480	7,020	4,068,026	629,913	13%	4,704,959

Data through Sep 2, 2020 verified as of Sep 3, 2020 at 09:25 AM

Data in this report are provisional and subject to change.

Reporting lab	Inconclusive	Negative	Positive	Percent positive	Total
LABORATORY CORPORATION OF AMERICA	1,416	816,864	111,770	12%	930,050
QUEST DIAGNOSTICS - TAMPA	6,851	776,930	113,333	13%	897,114
BIO REFERENCE LABORATORIES, INC	6,951	529,182	103,773	16%	639,906
GENETWORX	662	390,622	32,867	8%	424,151
CURATIVE LABS	4,876	304,559	31,505	9%	340,940
REALTOX LABS LLC	3,089	243,565	42,552	15%	289,206
NORTHWEST LABORATORY	231	117,684	6,211	5%	124,126
ADVENT HEALTH LAB	112	101,309	14,139	12%	115,560
ELABNETWORK	849	100,527	8,781	8%	110,157
MEDICAL DIAGNOSTIC LABORATORIES	865	88,814	12,668	12%	102,347
KORVALABS, INC	1,194	87,166	4,427	5%	92,787
MAKO GENOMICS	4,741	73,263	13,494	15%	91,498
MAYO CLINIC LABORATORIES	206	69,272	7,270	9%	76,748
BIOCOLLECTIONS WORLDWIDE, INC	413	64,159	10,089	14%	74,661
MEMORIAL REGIONAL HOSPITAL SOUTH	20	54,808	13,384	20%	68,212
QUEST DIAGNOSTICS NICHOLS INSTITUTE, INC.	293	58,495	7,799	12%	66,587
BAYCARE LABORATORIES LLC	356	60,111	5,857	9%	66,324
BPHL-JACKSONVILLE	15	53,776	9,760	15%	63,551
SACRED HEART HOSPITAL LABORATORY	2	51,945	6,640	11%	58,587
ORLANDO REG MED CENTER CLINICAL LAB	499	47,952	5,877	11%	54,328
DIATHERIX LABORATORIES		41,706	6,046	13%	47,752
TAMPA GENERAL HOSPITAL	4	43,891	3,415	7%	47,310
RCA LABORATORY SERVICES, LLC		44,579	1,909	4%	46,488
UF PATHLABS	33	44,115	2,047	4%	46,195
BPHL-MIAMI	217	36,794	8,108	18%	45,119
TESTING MATTERS INC		38,922	5,149	12%	44,071
Florida_Hospital	52	36,710	4,653	11%	41,415
ARUP LABORATORIES		37,372	2,520	6%	39,892
VIRACOR-EUROFINS LABORATORIES		28,951	8,865	23%	37,816
JACKSON MEMORIAL HOSPITAL CLINICAL LAB	79	29,401	7,036	19%	36,516
BPHL-TAMPA (SPECTRUM BLVD)	45	30,039	5,125	15%	35,209
SUNPATH MEDICAL DIAGNOSTICS LABORATORY	227	28,346	4,830	14%	33,403
SHANDS AT THE UNIVERSITY OF FLORIDA	202	29,126	1,689	5%	31,017
ST VINCENT'S MEDICAL CENTER - RIVERSIDE	1	27,447	3,376	11%	30,824
AIT LABORATORIES		26,629	3,115	10%	29,744
LAKELAND REGIONAL MEDICAL CENTER	83	24,945	3,041	11%	28,069
IMPACT HEALTH BIOMETRIC TESTING, INC	221	18,637	2,692	12%	21,550
CAPE CORAL HOSPITAL CLINICAL LABORATORY	1	17,771	3,146	15%	20,918
WALGREENS	11	17,833	3,058	15%	20,902
AMERICAN HEALTH ASSOCIATES	8	18,212	2,429	12%	20,649
AKESOGEN		17,637	2,649	13%	20,286
BROWARD GENERAL MEDICAL CENTER-CLINICAL LAB	2	16,078	2,108	12%	18,188
BAPTIST MEDICAL CENTER JACKSONVILLE	1	15,988	1,057	6%	17,046
NIZNIK LAB CORP	348	11,281	5,046	30%	16,675
SHANDS JACKSONVILLE MEDICAL CENTER INC	31	14,941	1,410	9%	16,382
BAPTIST HOSPITAL OF MIAMI CLINICAL LABORATORY	35	13,454	2,877	18%	16,366
TALLAHASSEE MEMORIAL HOSPITAL	80	14,914	1,350	8%	16,344
		- 1,0 - 1	_,000	3 70	10,077

Data through Sep 2, 2020 verified as of Sep 3, 2020 at 09:25 AM

Data in this report are provisional and subject to change.

Reporting lab	Inconclusive	Negative	Positive	Percent positive	Total
ADVENTHEALTH DAYTONA BEACH	27	13,675	1,054	7%	14,756
STATLAB_MOBILE	1	13,018	1,216	9%	14,235
FLORIDA HOSPITAL - TAMPA	5	12,690	1,271	9%	13,966
APPLIED INGENUITY DIAGNOSTICS LLC		12,800	822	6%	13,622
ACCESS DX LABORATORY	137	11,737	1,545	12%	13,419
SARASOTA MEMORIAL HOSPITAL MAIN LAB	12	12,316	1,066	8%	13,394
PALMETTO GENERAL HOSPITAL LAB	3	9,888	2,916	23%	12,807
NAPLES COMMUNITY HOSPITAL	26	11,320	1,335	11%	12,681
ST JOSEPHS HOSPITAL LABORATORY	12	10,804	1,637	13%	12,453
CLEVELAND CLINIC HOSPITAL LAB	4	11,132	1,189	10%	12,325
MOUNT SINAI MEDICAL CENTER	6	10,798	1,270	11%	12,074
MILLENNIUM PHYSICIAN GROUP		10,053	1,948	16%	12,001
UNIVERSITY OF MIAMI HOSPITAL	9	9,903	1,725	15%	11,637
NICKLAUS CHILDREN'S HOSPITAL	39	9,331	2,185	19%	11,555
NORTH FLORIDA REGIONAL MEDICAL CENTER		10,072	1,165	10%	11,237
ECCO LAB GROUP CO	279	7,897	2,578	24%	10,754
JFK MEDICAL CENTER LAB	1	8,714	1,600	16%	10,315
BRANDON REGIONAL HOSPITAL		8,396	1,488	15%	9,884
INTEGRATED REGIONAL LABORATORIES LLP		8,295	1,586	16%	9,881
SAINT MARY'S MEDICAL CENTER	13	8,462	1,328	14%	9,803
SOUTH MIAMI HOSPITAL LAB	12	8,487	1,227	13%	9,726
JUPITER MEDICAL CENTER LAB	42	8,551	1,077	11%	9,670
QUEST NEW ENGLAND	35	8,173	1,001	11%	9,209
MORTON PLANT HOSPITAL-ADLER INSTITUTE	8	8,393	663	7%	9,064
ABL MEDICAL CARE LLC		8,334	682	8%	9,016
WELLINGTON REGIONAL MED CTR LAB	3	7,493	1,174	14%	8,670
LARKIN COMMUNITY HOSPITAL INC DBA CARDIOTROPIC		5,111	3,443	40%	8,554
FLORIDA HOSPITAL WATERMAN LABORATORY	17	7,858	675	8%	8,550
LABCORP BURLINGTON (LPP)	3	8,112	407	5%	8,522
INDIAN RIVER MEDICAL CENTER LAB	-	7,952	520	6%	8,472
BIOCERNA LABS	316	6,691	1,219	15%	8,226
PANCARE OF FLORIDA INC	010	7,491	588	7%	8,079
MEMORIAL REGIONAL HOSPITAL CLINICAL LABORATORY	8	7,077	548	7%	7,633
LEESBURG REGIONAL MEDICAL CENTER		6,578	789	11%	7,367
DRS CLACK SPENCER WHITE & MCCORMACK PA D/B/A		6,613	753	10%	7,366
LARKIN COMMUNITY HOSPITAL	10	6,130		16%	
HOMESTEAD HOSPITAL CLINICAL LABORATORY	13	5,630	1,141	22%	7,281
			1,628		7,271
QUEST DIAGNOSTICS INFECTIOUS DISEASE INC	49	5,671	1,532	21%	7,252
ARNOLD PALMER MEDICAL CENTER CLINICAL LAB		6,971	256	4%	7,227
REAL DIAGNOSTICS	77	6,554	471	7%	7,102
DELRAY MEDICAL CENTER	2	6,203	763	11%	6,968
BAPTIST HOSPITAL OF MIAMI MOLECULAR DIAGNOSTICS	58	5,813	846	13%	6,717
OSCEOLA REGIONAL MEDICAL CENTER	1	5,635	1,062	16%	6,698
WEST KENDALL BAPTIST HOSPITAL LABORATORY	4	5,230	1,397	21%	6,631

Data through Sep 2, 2020 verified as of Sep 3, 2020 at 09:25 AM

Data in this report are provisional and subject to change.

Reporting lab	Inconclusive	Negative	Positive	Percent positive	Total
AEGIS SCIENCES CORPORATION	27	6,041	561	8%	6,629
Lee Memorial Hospital		5,139	1,475	22%	6,614
MEMORIAL HOSPITAL JACKSONVILLE	8	5,237	1,352	20%	6,597
ST ANTHONY'S HOSPITAL LAB	11	5,680	745	12%	6,436
WINTER HAVEN HOSPITAL CLINICAL LABORATORY	1	5,298	1,005	16%	6,304
LAWNWOOD REGIONAL MEDICAL CENTER	1	5,310	958	15%	6,269
BOSTON HEART DIAGNOSTICS CORP		5,238	862	14%	6,100
QUEST DIAGNOSTICS - WEST HILLS	21	5,735	219	4%	5,975
GOOD SAMARITAN MEDICAL CENTER LAB	1	4,961	931	16%	5,893
BAPTIST MEDICAL CENTER SOUTH		5,433	401	7%	5,834
ST JOSEPHS HOSPITAL	7	4,989	731	13%	5,727
MEASE COUNTRYSIDE LAB	1	5,102	541	10%	5,644
ORANGE PARK MEDICAL CENTER	9	4,470	1,163	21%	5,642
GULF COAST MEDICAL CENTER MICROLAB	•	4,114	1,345	25%	5,459
BETHESDA HOSPITAL EAST		4,711	597	11%	5,308
BAPTIST HOSPITAL LABORATORY	4	4,385	827	16%	5,216
HALIFAX MEDICAL CENTER LAB	22	4,461	731	14%	5,214
WEST FLORIDA HOSPITAL LAB	22	4,026	1,068	21%	5,094
FLORIDA HOSPITAL HEARTLAND MED CTR CLINICAL LAB	1		517	10%	
MARTIN HOSPITAL SOUTH LAB	1	4,528			5,046
	07	4,763	279	6%	5,042
QUEST DIAGNOSTICS NICHOLS INSTITUTE - SJC (ELR)	27	4,289	697	14%	5,013
WEST BOCA MEDICAL CENTER LAB		4,428	488	10%	4,916
MANATEE MEMORIAL HOSPITAL		4,416	490	10%	4,906
WESTSIDE REGIONAL MED CTR	2	3,932	936	19%	4,870
PATIENTS FIRST LAKE ELLA MEDICAL CENTER PA		3,609	1,206	25%	4,815
CORAL GABLES HOSPITAL CLINICAL LABORATORY		3,712	1,083	23%	4,795
ADVENTHEALTH WESLEY CHAPEL	1	4,368	389	8%	4,758
RUTGERS CLINICAL GENOMICS LABORATORY	10	4,480	190	4%	4,680
LARGO MEDICAL CENTER		4,064	589	13%	4,653
PALM BEACH GARDENS MEDICAL CTR LAB		4,182	432	9%	4,614
OAK HILL HOSPITAL		4,068	530	12%	4,598
NORTHWEST MEDICAL CENTER	1	3,581	1,007	22%	4,589
THE VILLAGES REGIONAL HOSPITAL	_	4,248	338	7%	4,586
NCH NORTH NAPLES HOSPITAL LAB	5	3,915	625	14%	4,545
MERCY HOSPITAL A CAMPUS OF PLANTATION GEN HOSP LAB	1	3,365	1,140	25%	4,506
DOCTORS HOSPITAL	2	3,599	895	20%	4,496
HEALTH PARK MEDICAL CENTER CLINICAL LAB		3,613	860	19%	4,473
AVENTURA HOSPITAL LAB	4	3,311	1,117	25%	4,428
QUEST DIAGNOSTICS Capital Regional Medical Ctr	4	3,961 3,427	376 853	9% 20%	4,341 4,280
MEMORIAL HOSPITAL WEST LABORATORY SERVICES	13	3,427	432	10%	4,280
CORAL SPRINGS MED CTR	13	3,721	432	10%	4,224
PALMS WEST HOSPITAL LAB	2	3,721	866	21%	4,139
BROWARD HEALTH NORTH CLINICAL LABORATORY	2	3,555	582	14%	4,137
		3,000	002	- T/0	7,101

Data through Sep 2, 2020 verified as of Sep 3, 2020 at 09:25 AM

Data in this report are provisional and subject to change.

BLAKE MEDICAL CENTER FLORIDA HOSPITAL FLAGLER FLORIDA HOSPITAL ZEPHYRHILLS	2	3,397	701	4.70/	
FLORIDA HOSPITAL ZEPHYRHILLS	2			17%	4,098
		3,830	265	6%	4,097
FLODIDA MEDIONI, OFNITED, A CAMPUIG OF COLORS		3,791	303	7%	4,094
FLORIDA MEDICAL CENTER - A CAMPUS OF NORTH SHORE	2	3,441	608	15%	4,051
EXACT SCIENCES LABORATORIES		3,680	345	9%	4,025
FLORIDA HOSPITAL DELAND	8	3,223	623	16%	3,854
MOFFITT CANCER CENTER	5	3,677	74	2%	3,756
REGIONAL MEDCIAL CENTER BAYONET POINT	2	3,440	299	8%	3,741
INFORM DIAGNOSTICS, INC		3,533	202	5%	3,735
PLANTATION GENERAL HOSPITAL		2,831	890	24%	3,721
FLORIDA HOSPITAL OF CARROLLWOOD		3,201	501	14%	3,702
INGENIOUS PERSONALIZED MEDICINE	26	2,635	986	27%	3,647
CLEVELAND CLINIC MARTIN SOUTH HOSPITAL		3,311	335	9%	3,646
BAYFRONT MEDICAL CENTER	12	2,720	909	25%	3,641
NEMOURS CHILDRENS HOSPITAL		3,488	91	3%	3,579
MEDICAL CENTER OF TRINITY CLINICAL LABORATORY		3,047	490	14%	3,537
NORTHSIDE HOSPITAL AND HEART INSTITUTE		3,050	460	13%	3,510
CARDIOTROPIC LABS	81	2,716	710	20%	3,507
LAKE CITY MEDICAL CENTER		2,574	807	24%	3,381
NEW YORK STATE ELR - SUNRISE MEDICAL LABORATORIES		3,288	77	2%	3,365
OCALA REGIONAL MEDICAL CENTER		2,885	434	13%	3,319
DR. P. PHILLIPS HOSPITAL		3,168	144	4%	3,312
BAPTIST MEDICAL CENTER - BEACHES		3,001	207	6%	3,208
CENTRAL FLORIDA REGIONAL HOSPITAL		2,724	406	13%	3,130
FULGENT DIAGNOSTICS	80	2,850	188	6%	3,118
LEON MEDICAL CENTERS LLC		2,500	610	20%	3,110
MORTON PLANT-MEASE	1	2,860	218	7%	3,079
GULF COAST MEDICAL CENTER LAB		2,382	673	22%	3,055
ST JOSEPHS NORTH HOSPITAL LAB		2,692	340	11%	3,032
IMPERIAL POINT MEDICAL CENTER		2,709	285	10%	2,994
LAKEWOOD RANCH MEDICAL CENTER		2,710	265	9%	2,975
ALL CHILDREN'S HOSPITAL LAB		2,736	188	6%	2,924
NIGHT LITE PEDIATRICS	1	2,171	725	25%	2,897
SOUTH LAKE HOSPITAL		2,700	141	5%	2,841
UHEALTH CORAL GABLES/LENNAR MED CTR		2,685	134	5%	2,819
ST LUCIE MEDICAL CENTER		2,223	563	20%	2,786
SOUTH FLORIDA BAPTIST HOSPITAL MICRO	1	2,310	409	15%	2,720
POINCIANA MEDICAL CENTER		1,974	721	27%	2,695
PHYSICIANS REGIONAL MEDICAL CENTER - PINE RIDGE RD		2,148	492	19%	2,640
WEST MARION COMMUINITY HOSPTIAL LAB		2,271	348	13%	2,619
BAPTIST MEDICAL CENTER - NASSAU		2,434	130	5%	2,564
WESTCHESTER HOSPITAL	21	2,013	437	18%	2,471
SOUTH SEMINOLE HOSPITAL LABORATORY		2,364	102	4%	2,466
ACCESS MEDICAL LABORATORIES		1,393	1,057	43%	2,450
UNIVERSITY HOSPITAL AND MEDICAL CENTER		1,821	620	25%	2,441
FLORIDA HOSPITAL NORTH PINELLAS	5	2,225	170	7%	2,400
MEDCOMP SCIENCES LLC	28	1,296	1,051	44%	2,375

Data through Sep 2, 2020 verified as of Sep 3, 2020 at 09:25 AM

Data in this report are provisional and subject to change.

Reporting lab	Inconclusive	Negative	Positive	Percent positive	Total
FLORIDA HOSPITAL FISH MEMORIAL	1	2,023	349	15%	2,373
VISTA CLINICAL		1,167	1,199	51%	2,366
WEST PALM HOSPITAL LAB		2,031	334	14%	2,365
QUEST DIAGNOSTICS - ATLANTA	4	2,052	262	11%	2,318
WALGREEN CO	2	2,029	265	12%	2,296
HEALTHQUEST ESOTERICS		1,431	770	35%	2,201
ANNE BATES LEACH EYE HOSPITAL/ ABLEH MICROBIOLOGY LABORATORY		2,140	50	2%	2,190
MEMORIAL HOSPITAL MICRO		1,952	219	10%	2,171
ST PETERSBURG GENERAL HOSPITAL		1,589	494	24%	2,083
HIALEAH HOSPITAL	4	1,591	478	23%	2,073
NONA SCIENTIFIC	3	1,626	378	19%	2,007
ADVENTHEALTH OCALA LABORATORY		1,692	310	15%	2,002
MEMORIAL HOSPITAL- MIRAMAR	10	1,818	157	8%	1,985
FORT WALTON BEACH MEDICAL CENTER		1,678	306	15%	1,984
QUEST DIAGNOSTICS LENEXA	17	1,782	164	8%	1,963
BAPTIST NORTH EMERGENCY CENTER		1,457	503	26%	1,960
MEASE DUNEDIN HOSPITAL	4	1,767	187	10%	1,958
CITRUS MEMORIAL HOSPITAL LABORATORY		1,790	136	7%	1,926
CLEVELAND CLINIC TRADITION HOSPITAL		1,721	202	11%	1,923
WALGREENS OAKLAND PARK	3	1,657	203	11%	1,863
OVIEDO MEDICAL CENTER		1,559	284	15%	1,843
DOCTORS HOSPITAL OF SARASOTA CLINICAL LABORATORY		1,584	183	10%	1,767
LEE HEALTH COCONUT POINT CLINICAL LAB	2	1,404	344	20%	1,750
RAULERSON HOSPITAL		1,444	294	17%	1,738
AVECINA MEDICAL OAKLEAF		1,221	502	29%	1,723
MEMORIAL HOSPITAL PEMBROKE	3	1,489	211	12%	1,703
CLEVELAND CLINIC MARTIN NORTH HOSPITAL		1,465	210	13%	1,675
PALMS OF PASADENA HOSPITAL		1,402	229	14%	1,631
AVERO DIAGNOSTICS - IRVING		1,405	133	9%	1,538
P4 CLINICAL, LLC	24	1,325	188	12%	1,537
PUTNAM COMMUNITY MEDICAL CENTER		1,327	210	14%	1,537
OPTEO LABORATORY		1,506	29	2%	1,535
SOUTH BAY HOSPITAL MICRO		1,260	248	16%	1,508
BETHESDA HOSPITAL WEST		1,322	153	10%	1,475
PHYSICIANS REGIONAL MEDICAL CENTER - COLLIER BLVD	1	1,124	334	23%	1,459
LOWER KEYS MEDICAL CENTER		1,302	134	9%	1,436
PWN HEALTH	7	946	482	34%	1,435
TWIN CITIES HOSPITAL	1	1,288	139	10%	1,428
BARTOW REGIONAL MEDICAL CENTER	1	1,179	200	14%	1,380
QUEST DIAGNOSTICS - MIRAMAR	6	359	1,003	73%	1,368
SYNERGY LABORATORIES	7	1,220	117	9%	1,344
ST VINCENT'S MEDICAL CENTER - SOUTHSIDE		1,308	27	2%	1,335
HOLIDAY CVS LLC		1,284	7	1%	1,291
BMCT Molecular Diagnostics Subsection		1,023	234	19%	1,257
SACRED HEART-EMERALD COAST		1,060	191	15%	1,251
LAKESIDE MEDICAL CENTER		886	362	29%	1,248
CLINICORE		1,112	91	8%	1,203

Data through Sep 2, 2020 verified as of Sep 3, 2020 at 09:25 AM

Data in this report are provisional and subject to change.

Reporting lab	Inconclusive	Negative	Positive	Percent positive	Total
QUEST DIAGNOSTICS WOOD DALE	3	1,105	83	7%	1,191
GULF BREEZE HOSPITAL LAB	1	1,015	148	13%	1,164
HIGHLANDS REGIONAL MEDICAL CENTER		965	193	17%	1,158
PATIENTS CHOICE LABORATORIES		662	473	42%	1,135
UNIVERSITY OF MIAMI HOSPITAL & CLINICS	2	1,051	60	5%	1,113
UHEALTH DEERFIELD BEACH/UMSYLVESTER DEERFIELD BEACH LABORATORY	3	1,028	43	4%	1,074
AVENTUS BIOLABS	1	526	530	50%	1,057
VIKOR SCIENTIFIC	2	608	443	42%	1,053
AVECINA MEDICAL		752	262	26%	1,014
ORLANDO VA MEDICAL CENTER		859	155	15%	1,014
LMHS		901	80	8%	981
ENGLEWOOD COMMUNITY HOSPITAL		895	79	8%	974
BAPTIST EMERGENCY CENTER OAKLEAF		791	162	17%	953
MARINERS HOSPITAL		833	99	11%	932
AVECINA MEDICAL JULINGTON	1	709	208	23%	918
NIGHT LITE PEDIATRICS URGENT CARE		826	89	10%	915
GENE BY GENE, GENOMICS RESEARCH CENTER LAB	31	802	65	7%	898
FLOWERS HOSPITAL		795	99	11%	894
BAPTIST HEALTH EMERGENCY CENTER COUNTRY WALK		721	155	18%	876
CLARITY LAB SOLUTIONS		715	132	16%	847
FLORIDA HOSPITAL ORLANDO		745	74	9%	819
BAPTIST EMERGENCY CENTER CLAY		713	104	13%	817
PATHNOSTICS		84	725	90%	809
ST VINCENTS CLAY COUNTY		775	26	3%	801
LABCORP	1	438	337	43%	776
JACKSON HOSPITAL CLINICAL LABORATORY		677	89	12%	766
MINUTECLINIC LLC #3703		680	73	10%	753
DESOTO MEMORIAL HOSPITAL CLINICAL LABORATORY	3	608	138	18%	749
FLORIDA LABORATORY ANALYSIS		483	245	34%	728
CAPSTONE HEALTHCARE		473	255	35%	728
Assurance Scientific Laboratories		563	153	21%	716
PHYSICIANS STAT LAB		138	559	80%	697
LABCORP RTP	3	97	594	86%	694
SANTA ROSA MEDICAL CENTER		465	215	32%	680
ADVANCE MEDICAL OF NAPLES			673	100%	673
TAMPA COMMUNITY HOSPITAL		472	178	27%	650
BARDMOOR LABORATORY	1	557	73	12%	631
LAB24 INC	1	28	591	95%	620
UNITED CLINICAL LABORATORY LLC		4	610	99%	614
NONE		281	330	54%	611
VAMC ORLANDO		303	307	50%	610
EGLIN AIRFORCE BASE LAB		478	131	22%	609
WALGREENS ORLANDO		553	54	9%	607
QUEST	4	146	451	75%	601
PATIENTS FIRST - MAHAN DRIVE		164	429	72%	593
NCH NORTHEAST	5	376	195	34%	576

Data through Sep 2, 2020 verified as of Sep 3, 2020 at 09:25 AM

Data in this report are provisional and subject to change.

Reporting lab	Inconclusive	Negative	Positive	Percent positive	Total
NCH HEALTHCARE SYSTEM MICROBIOLOGY LAB		1	562	100%	563
PHAROS HEALTH		417	131	24%	548
QUEST DIAGNOSTICS - IRVING	10	352	178	33%	540
ASSOCIATED PATHOLOGISTS, LLC		431	92	18%	523
HOLY CROSS HOSPITAL LABORATORY			520	100%	520
ATLANTIS URGENT CARE		363	143	28%	506
HISTOPATHOLOGY SERVICES, LLC		437	65	13%	502
MAVERICK LABS		354	144	29%	498
SOUTHEAST ALABAMA MEDICAL CENT		451	44	9%	495
ARCPOINT LABS - FORT MYERS	2	376	115	23%	493
LUMINUS DIAGNOSTICS		337	149	31%	486
DYNIX DIAGNOSTICS	1	268	190	41%	459
HOLIDAY CVS LLC DBA CVSPHARMACY #5155		440	6	1%	446
PANCARE OF FLORIDA, INC			443	100%	443
MARTIN MEMORIAL LABORATORY AT ST LUCIE WEST		389	51	12%	440
ORLANDO VETERANS AFFAIRS MEDICAL CENTER		112	298	73%	410
MEDARBOR DIAGNOSTICS		1	402	100%	403
UAB HIGHLANDS LABORATORY		397	3	1%	400
LAB CORP	1	165	232	58%	398
NORTH FLORIDA PEDIATRICS-TALLAHASSEE		367	29	7%	396
NEW YORK STATE ELR - NORTH SHORE LONG ISLAND JEWISH HEALTH		364	23	6%	387
WATSON CLINIC LLP MAIN		253	131	34%	384
QUEST DIAGNOSTICS NICHOLS INSTITUTE	5	353	17	5%	375
CLARITY LABS		322	49	13%	371
ECCOLAB GROUP	1	79	285	78%	365
NEW YORK STATE ELR - NYU HOSPITALS CENTER CLINICAL LABORATORIES		350	12	3%	362
MEMORIAL PEMBROKE 24/7 CARE CENTER		268	93	26%	361
INFORM DIAGNOSTICS		349	3	1%	352
JAY HOSPITAL CLINICAL LABORATORY		250	86	26%	336
NEW YORK STATE ELR - LENCO MEDICAL LABORATORY		322	13	4%	335
CENTRA CARE - WATERFORD LAKES		261	72	22%	333
AMELIA URGENT CARE		140	181	56%	321
DAVITA LABS		292	26	8%	318
NCF DIAGNOSTICS & DNA TECHNOLOGIES	10	57	249	79%	316
ADVENT HEALTH CENTRA CARE: WATERFORD LAKES		248	67	21%	315
NEW YORK STATE ELR - DEPARTMENT OF CLINICAL LABS		301	5	2%	306
CORE DIAGNOSTIC LABORATORIES LLC		219	75	26%	294
STEWARD REFERENCE LABORATORY		140	154	52%	294
SUNRISE MEDICAL LABORATORIES		230	63	22%	293
NITE LITE PEDIATRICS		177	115	39%	292
BAPTIST MD ANDERSON CANCER CENTER		289	2	1%	291
TENNESSEE DOH - NASHVILLE	2	257	32	11%	291
TEMPUS CLINICAL LABORATORY	1	261	25	9%	287
LABCORP TAMPA	1	33	245	88%	279
TALLAHASSEE PRIMARY CARE ASSOCIATES		268	9	3%	277
VETERANS AFFAIRS MEDICAL CENTER LAB		9	268	97%	277
BAYA URGENT CARE		3	267	99%	270

Data through Sep 2, 2020 verified as of Sep 3, 2020 at 09:25 AM

Data in this report are provisional and subject to change.

Reporting lab	Inconclusive	Negative	Positive	Percent positive	Total
UNKNOWN		18	250	93%	268
FLAGLER HOSPITAL	5	18	243	91%	266
THERADOC		150	115	43%	265
SANFORD REFERENCE LAB		252	10	4%	262
FULGENT DIAGNOSTICS LABORATORY	4	248	8	3%	260
FLO-MEDILAB SERVICES		82	177	68%	259
GENESIS REFERENCE LABORATORIES		1	254	100%	255
LABTECH DIAGNOSTIC		124	129	51%	253
EXPRESS GENE MOLECULAR DIAGNOSTIC LABORATORY		2	248	99%	250
HOLMES REGIONAL MEDICAL CENTER		3	243	99%	246
GESSLER CLINIC		1	245	100%	246
EUROFINS NTD, LLC		213	28	12%	241
SMA SPECIALITY MEDICAL LAB		63	177	74%	240
JAMES A. HALEY VETERANS MICRO LAB			229	100%	229
ASCEND CLINICAL		224	4	2%	228
HENDRY REGIONAL MEDICAL CENTER		9	218	96%	227
ST CLOUD REGIONAL MEDICAL CENTER		126	101	44%	227
ARCPOINT LABS OF TAMPA		127	96	43%	223
CENTRA CARE		35	183	84%	218
TOM LEE COMMUNITY HEALTH CENTER		7	211	97%	218
THE CENTER FOR URGENT CARE		161	56	26%	217
BIOCERNA LLC	8	156	53	24%	217
MEDSCAN LABORATORY INC		136	80	37%	216
MOLECULAR INFECTIOUS DISEASES		208	5	2%	213
FLORIDA WOMAN CARE LABORATORY LLC		189	23	11%	212
MINI ER ADULT AND PEDIATRIC URGENT CARE		201	11	5%	212
MARTIN MEMORIAL MEDICAL CENTER LAB		100	103	51%	203
ADVENTHEALTH LAB			203	100%	203
VAMC WEST PALM LAB		5	196	98%	201
BAY PINES VAMC CLINICAL LABORATORY		4	195	98%	199
AUBURN UNIVERSITY MEDICAL CLINIC		155	43	22%	198
PREMIER MEDICAL LABORATORY SERVICES		1	195	99%	196
ARCPOINT LABS OF WEST PALM BEACH			195	100%	195
NCH HEALTHCARE BONITA		130	63	33%	193
ADVENT HEALTH -TAMPA		74	117	61%	191
QUALITOX LABORATORIES		96	94	49%	190
GENESIS MEDICAL LABORATORY MIAMI FL.		78	111	59%	189
MIDWAY SPECIALTY CARE CENTER	1	101	86	46%	188
PATHGROUP LABS LLC		90	96	52%	186
C.W. BILL YOUNG VA MEDICAL CENTER		5	180	97%	185
EMERGENCY PHYSICIANS MEDICAL CENTER			184	100%	184
SEBASTIAN RIVER MEDICAL CENTER		144	40	22%	184
FLORIDA HOSPITAL WAUCHULA		103	74	42%	177
HOLIDAY CVS LLC DBA CVS PHARMACY #5154		171	5	3%	176
NEW YORK STATE ELR - NEW YORK PRESBYTERIAN HOSPITAL CUMC CLINICAL		162	13	7%	175
BOCA BIOLISTICS REFERENCE LABORATORY		138	36	21%	174
SCIONLAB SERVICES LLC		161	12	7%	173

Data through Sep 2, 2020 verified as of Sep 3, 2020 at 09:25 AM

Data in this report are provisional and subject to change.

Reporting lab	Inconclusive	Negative	Positive	Percent positive	Total
MICROGEN DX		37	136	79%	173
UAB UNIVERSITY OF ALABAMA HOSPITAL LAB		163	7	4%	170
BAYCARE HEALTH SYSTEM		2	167	99%	169
INDIAN RIVER PATHOLOGY LLC		164	5	3%	169
ASAP LAB LLC		95	72	43%	167
ACUTIS DIAGNOSTICS	1	107	55	34%	163
SACRED HEART HOSPITAL ON THE GULF		103	60	37%	163
NEW YORK STATE ELR - MOUNT SINAI LABORATORY		154	8	5%	162
BUREAU OF CLINICAL LABORATORIES		132	28	18%	160
NEW YORK STATE ELR - NEW YORK HOSPITAL LABORATORIES	1	152	6	4%	159
GULF COAST MOLECULAR LABORATORIES	8	106	44	28%	158
WUESTHOFF REF LABORATORY			158	100%	158
LABSTAT		2	155	99%	157
FAST TRACK URGENT CARE CENTER		1	155	99%	156
URGENT CARE CURE		113	42	27%	155
CLINICAL REFERENCE LABORATORY		148	6	4%	154
NEO GENOMICS - FORT MYERS	1	148	4	3%	153
US BIOTEK LABORATORIES	1	65	86	57%	152
FLORIDA HOSPITAL HEARTLAND MED CTR LAKE PLACID		100	46	32%	146
ST JUDE CHILDREN'S RESEARCH HOSPITAL		134	11	8%	145
FAST TRACK URGENT CARE CENTER - CARROLLWOOD			145	100%	145
COASTAL MED URGENT CARE			144	100%	144
UNIVERSITY OF ALABAMA		141	3	2%	144
MACDILL AFB HOSPITAL		120	19	14%	139
VAMC GAINESVILLE		2	135	99%	137
NXGEN MDX LLC	2	105	29	21%	136
IRL MARKET LAB ALACHUA	_	103	31	23%	134
INTEGRATED REGIONAL LABORATORIES		119	12	9%	131
MEMPHIS PATHOLOGY LABORATORY	1	124	5	4%	130
AMERICAN PATHOLOGY PARTNERS	_	128	1	1%	129
BMHSI-AEL MICROBIOLOGY LABORATORY	2	102	24	19%	128
LEHIGH REGIONAL MEDICAL CENTER LAB	2	107	20	16%	127
HEALTH FIRST-HOLMES REGIONAL		101	126	100%	126
AMELIA EXPRESS CARE		38	87	70%	125
AVECINA MEDICAL - SOUTHSIDE BLVD	1	110	14	11%	125
VAMC BAY PINES	_	1	120	99%	121
MID-FLORIDA PATHOLOGY		80	40	33%	120
NEW PLANT CITY FAMILY CARE	1	25	93	78%	119
NEW YORK STATE ELR - ENZO CLINICAL LABS INC	<u> </u>	117	1	1%	118
ROSEN MEDICAL CENTER		104	13	11%	117
PALM BEACH COUNTY HEALTH DEPT LAB		113	2	2%	115
SPARROW HEALTHCARE	2	1	111	97%	114
PRIVA PATH LABS	2	T	113	100%	
		112	113	100%	113
ALLIED HEALTH FORT PIERCE			101	0.40/	112
LEON MEDICAL CLINIC		7	104	94%	111
FLORIDA MEDICAL CLINIC		54	57	51%	111
FLORIDA CLINICAL LABORATORY-BIOREFERENCE LABORATORIES		44	67	60%	111

Data through Sep 2, 2020 verified as of Sep 3, 2020 at 09:25 AM

Data in this report are provisional and subject to change.

Reporting lab	Inconclusive	Negative	Positive	Percent positive	Total
MEDICAL DIAGNOSTICS LABORATORIES,INC		18	91	83%	109
BAYFRONT HEALTH BROOKSVILLE			108	100%	108
UR MEDICINE LABS- CENTRAL LABORATORY		106	2	2%	108
ANGEL KIDS PEDIATRICS		89	19	18%	108
VAMC LAKE CITY		51	56	52%	107
MILLENNIUM LAB SERVICES			107	100%	107
SHORELINE PHYSICIAN GROUP			103	100%	103
BAPTIST HEALTH SOUTH FLORIDA		4	97	96%	101
SOLARIS DIAGNOSTICS		8	93	92%	101
NAVAL HOSPITAL - JACKSONVILLE		1	99	99%	100
ACCU REFERENCE MEDICAL LAB			99	100%	99
FULGENT GENETICS	2	71	25	26%	98
COASTAL LABORATORIES		60	38	39%	98
USAFSAM/PHE		23	73	76%	96
CENTRACARE		5	90	95%	95
DIAGNOSTIC SOLUTIONS		3	91	97%	94
FLORIDA COMMUNITY HEALTH CENTERS INC			93	100%	93
STAGEZERO LIFE SCIENCES INC		81	11	12%	92
FISHERMENS HOSPITAL CLINICAL LAB		86	5	5%	91
GENETWORKX		15	76	84%	91
MINUTECLINIC, LLC DBA MINUTECLINIC #4717		87	3	3%	90
AVELLINO LAB USA, INC		88	2	2%	90
ADVENTHEALTH CENTRA CARE OVIEDO		29	59	67%	88
BAY VIEW HEALTHCARE		68	19	22%	87
PACIFIC ANALYTICS			86	100%	86
AURORA DIAGNOSTICS BERNHARDT LABORATORIES PATHOLOGY SERVICE		72	13	15%	85
ADVENT HEALTH CENTRA CARE LONGWOOD		9	76	89%	85
HEALTHLINK DIAGNOSTIC LABORATORIES		1	82	99%	83
ADVENTHEALTH CENTRA CARE ALTAMONTE SPRINGS		41	42	51%	83
Quest Diag Unspecifd		52	31	37%	83
USA HEALTH UNIVERSITY HOSPITAL CLINICAL LABORATORY		81	1	1%	82
GARCIA CLINICAL LABORATORY		1	81	99%	82
DEPARTMENT OF VETERANS AFFAIRS JAMES A. HALEY VETERANS HOSPITAL			80	100%	80
CENTRAL FLORIDA HEALTH CARE		46	34	43%	80
ADVENT HEALTH CENTRA CARE		5	72	94%	77
AVERO DIAGNOSTICS		53	24	31%	77
ORLANDO HEALTH EMERGENCY DEPARTMENT		70	5	7%	75
NORTH OKALOOSA MEDICAL CENTER		36	39	52%	75
DYNAMIC MEDICAL USA			74	100%	74
DOCTOR'S MEMORIAL HOSPITAL		13	59	82%	72
MAYO CLINIC LABS - ROCHESTER MAIN CAMPUS		71	1	1%	72
AMERICAN RESEARCH LABS		4	68	94%	72
HOLY CROSS HOSPITAL		1	71	99%	72
LEHIGH VALLEY GENOMICS			71	100%	71
Highlands Regional Hospital		63	7	10%	70
SELECT LABORATORIES MARION COUNTY, LLC.			70	100%	70
AMMON LABS		58	11	16%	69

Data through Sep 2, 2020 verified as of Sep 3, 2020 at 09:25 AM

Data in this report are provisional and subject to change.

Reporting lab	Inconclusive	Negative	Positive	Percent positive	Total
LABORATORY CORP OF AMERICA	2	26	40	59%	68
MORTON PLANT HOSPITAL			68	100%	68
UNKNOWN - BAD FACILITY CODE		20	48	71%	68
QPS, LLC		67	1	1%	68
DAVITA LABORATORY SERVICES		53	14	21%	67
AEL- MEMPHIS		17	50	75%	67
HOSPITAL FOR SPECIAL SURGERY		65	1	2%	66
PROTEUS MOLECULAR AND CLINICAL LAB		50	16	24%	66
INTEGRITY LABORATORIES, LLC		5	61	92%	66
DOC SMILEY'S URGENT CARE		15	49	77%	64
LABORATORY SPECIALISTS OF MICHIGAN		1	63	98%	64
NORTH FLORIDA/SOUTH GEORGA VETERANS HEALTH SYSTEM			63	100%	63
LIFEBRITE	1	5	56	90%	62
FHMG-FLORIDA HOSPITAL MEDICAL GROUP		55	7	11%	62
SARAPATH DIAGNOSTICS			62	100%	62
MIAMI VA HEALTHCARE SYSTEM			61	100%	61
GENE BY GENE			61	100%	61
ALLSOUTH URGENT CARE			61	100%	61
EXACT SCIENCES LABORATORIES, LLC		15	45	75%	60
REFUAH HEALTH CENTER LABORATORY		59	1	2%	60
MORTON PLANT HOSPITAL/LAB		1	59	98%	60
PROVIDENCE HOSPITAL LABORATORY		57	2	3%	59
FINLAY CLINICAL LABORATORY		24	35	59%	59
ADVENTHEALTH CENTRA CARE CARROLLWOOD			58	100%	58
BLOCK, NATION, CHASE, AND SMOLEN FAMILY MEDICINE		38	20	34%	58
ADVENTHEALTH CENTRA CARE WESLEY CHAPEL			58	100%	58
NAVY HOSPITAL			57	100%	57
HURLBURT FIELD CLINIC		23	33	59%	56
LABCORP BIRMINGHAM	1	5	50	89%	56
BAY MEDICAL CENTER SACRED HEART HEALTH SYSTEM		17	39	70%	56
VA MEDICAL CENTER		7	48	87%	55
NORTH FLORIDA PEDIATRICS-LAKE CITY			55	100%	55
NEW YORK STATE ELR - WADSWORTH HEALTH CENTER		52	3	5%	55
PENSACOLA PEDIATRICS		35	19	35%	54
BROWARD HEALTH MEDICAL CENTER		1	53	98%	54
FAWCETT MEMORIAL HOSPITAL-LAB		1	52	98%	53
MOBILE INFIRMARY MED CENTER PATH LAB		44	8	15%	52
BAYCARE LAB		1	51	98%	52
SARASOTA CO. HEALTH DEPT # 58		40	11	22%	51
JEFFERY WEINZWEIG		1	50	98%	51
FAST TRACK URGENT CARE CENTER - RIVERVIEW			51	100%	51
OPTUM LABS LLC		5	46	90%	51
ARTHREX MEDICAL CENTER		28	22	44%	50
RUSKIN HEALTH CENTER			50	100%	50
NEW YORK STATE ELR - EMPIRECITY LABORATORIES		42	8	16%	50
QUEST INFECTIOUS DISEASE	1	45	4	8%	50
	-	70	49	100%	49

Data through Sep 2, 2020 verified as of Sep 3, 2020 at 09:25 AM

Data in this report are provisional and subject to change.

Reporting lab	Inconclusive	Negative	Positive	Percent positive	Total
P4 DIAGNOSTIX LABORATORY NETWORK		1	48	98%	49
MILLENIUM PHYSICIANS GROUP			49	100%	49
BALDWIN PEDIATRICS		39	9	19%	48
NXGEN MDX		18	29	62%	47
VHA PUBLIC HEALTH REFERENCE LABORATORY- PALO ALTO		27	20	43%	47
MY CLINICAL LAB			46	100%	46
H LEE MOFFITT CANCER CENTER MICRO		46			46
TRADITION MEDICAL CENTER LABORATORY		21	25	54%	46
LAB CORP TAMPA			45	100%	45
EAST MANATEE FAMILY	1		44	98%	45
SMA SPECIALTY MEDICAL LAB		1	44	98%	45
BAYFRONT HEALTH ER PINELLAS PARK		19	26	58%	45
QUEST TAMPA (NEW YORK ELR)		34	11	24%	45
GENESIS DIAGNOSTICS			44	100%	44
CAPE CANAVERAL HOSPITAL			43	100%	43
APP-UNIPATH, LLC		42	1	2%	43
CVS PHARMACY NO 7881		42	1	2%	43
CBS LABORATORY		1	42	98%	43
QUEST DIAGNOSTICS-N ST PETERSBURG-5TH			43	100%	43
AMERICAN FAMILY PACE		10	32	76%	42
LAB CORP RTP	1	2	39	93%	42
ADVENTHEALTH CENTRA CARE			42	100%	42
CITRUS MEMORIAL HEALTH SYSTEM LAB		2	39	95%	41
FLORIDA HOSPITAL NEW SMYRNA		4	37	90%	41
NEW YORK STATE ELR - MONTEFIORE MEDICAL CENTER LABORATORIES - MOSES		34	7	17%	41
BAYFRONT HEALTH SEVEN RIVERS		41			41
PALM BAY HOSPITAL		1	39	98%	40
RCA LABORATORY SERVICES NEW YORK ELR		10	30	75%	40
EGLIN REGIONAL MEDICAL CENTER		4	36	90%	40
GENESIS LABORATORY MANAGEMENT		6	34	85%	40
GRAVITY DIAGNOSTICS, LLC		12	27	69%	39
HEALTH FIRST-PALM BAY		1	38	97%	39
NEW YORK STATE ELR - KALEIDA HEALTH CENTER FOR LABORATORY		35	4	10%	39
UNIVERSITY HEALTH SYSTEM INC		35	4	10%	39
BAYFRONT		21	17	45%	38
DEVANSH LAB WERKS INC		30	8	21%	38
ADVENTHEALTH CENTRA CARE SANFORD		11	27	71%	38
ST VINCENT'S BIRMINGHAM LABORATORY		37	1	3%	38
LAB PLUS, LLC AT SAINT THOMAS WEST HOSPITAL		28	9	24%	37
GENPATH			37	100%	37
MEDICAL DIAGNOSTIC LAB		2	35	95%	37
BAYFRONT HEALTH PORT CHARLOTTE			37	100%	37
ALLIANCE PEDIATRICS		24	13	35%	37
HUNTSVILLE HOSPITAL LABORATORY		27	9	25%	36
CAREMOUNT MEDICAL - PATHOLOGY		36			36
CLINICAL RESEARCH SEQUENCING PLATFORM		4	31	89%	35
IRL		4	31	89%	35
		·			

Data through Sep 2, 2020 verified as of Sep 3, 2020 at 09:25 AM

Data in this report are provisional and subject to change.

Reporting lab	Inconclusive	Negative	Positive	Percent positive	Total
CAPITAL REGIONAL MEDICAL CENTER		2	33	94%	35
FAST TRACK URGENT CARE CENTER - SOUTH TAMPA			35	100%	35
VENICE REGIONAL MEDICAL LAB SERVICES			35	100%	35
ST. CLOUD MEDICAL GROUP		35			35
SANFORD LABORATORIES		27	7	21%	34
NEW YORK STATE ELR - QUEST DIAGNOSTICS NICHOLS		32	2	6%	34
ALLIANCE OF PHYSICIANS AGAINST COVID-19			34	100%	34
CHILDREN'S HOSPITAL OF ALABAMA		34			34
EXPERTUS LABORATORIES INC		13	21	62%	34
DESOTO MEMORIAL HOSPITAL LAB			33	100%	33
LABCORP OF AMERICA	1	15	16	50%	32
AMERICA FAMILY CARE		21	11	34%	32
ASSOCIATED CLINICAL LABORATORIES		31	1	3%	32
LABFIRST - DEPARTMENT OF PATHOLOGY		31	1	3%	32
GRAVITY DIAGNOSTICS		17	15	47%	32
QUEST DIAGNOSTICS NICHOLS INSTITUTE- LPP		3	29	91%	32
ST. MARYS MEDICAL CENTER		1	30	97%	31
VA		15	16	52%	31
ADVENT HEALTH CENTRA CARE PALM COAST			31	100%	31
QUEST DIAGNOSTICS-VERO BEACH-37TH ST		31			31
NEW YORK STATE ELR - WHITE PLAINS HOSPTIAL CENTER LAB		31			31
FAST TRACK URGENT CARE CENTER - WESTCHASE			31	100%	31
HEART OF FLORIDA REGIONAL MED CTR			30	100%	30
DIAGNOSTIC LABORATORY OF OKLAHOMA		27	3	10%	30
NEXT MOLECULAR ANALYTICS		1	29	97%	30
FINLAY CLINICAL LABORATORY INC		26	4	13%	30
ADVENTHEALTH CENTRA CARE LEE ROAD		20	10	33%	30
DICKERT		26	4	13%	30
NORTH FLORIDA PEDIATRICS		1	29	97%	30
KENDALL REGIONAL MEDICAL CENTER LAB	3		27	90%	30
QUEST DIAGNOSTIC INC	1	3	25	86%	29
VIERA HOSPITAL			29	100%	29
QDX PATHOLOGY SERVICES		19	10	34%	29
MINUTECLINIC DIAGNOSTIC OF MICHIGAN, PC #8029		29			29
NEW YORK STATE ELR - NEWYORK-PRESBYTERIAN/QUEENS DIAGNOSTIC		28	1	3%	29
RDX BIOSCIENCE,			29	100%	29
SMA LAB		4	25	86%	29
QUEST DIAGNOSTICS INC.			29	100%	29
P4CLINICAL P4CLINICAL	3	2	24	83%	29
JAMES A. HALEY VETERANS' HOSPITAL			29	100%	29
MINUTECLINIC DIAGNOSTIC OF RHODE ISLAND, LLC #729		28	1	3%	29
INTERLAB		1	27	96%	28
ADVENTHEALTH PALM COAST			28	100%	28
VAMC			28	100%	28
LAB			28	100%	28
DOH-WEST PALM BEACH BRANCH LABORATORY			28	100%	28
BENTON PEDIATRICS INC		18	10	36%	28

Data through Sep 2, 2020 verified as of Sep 3, 2020 at 09:25 AM

Data in this report are provisional and subject to change.

Reporting lab	Inconclusive	Negative	Positive	Percent positive	Total
WUESTHOFF MEMORIAL HOSPITAL			27	100%	27
HEALTH FIRST CAPE CANAVERAL HOSPITAL			27	100%	27
FHMG_CTR FOR SENIOR HEALTH		22	5	19%	27
INTERNAL LAB		24	3	11%	27
SUNCOAST LABS			27	100%	27
NEIGHBORHOOD MEDICAL CENTER		25	2	7%	27
MIDWAY SPECIALTY CARE CENTER DIAGNOSTICS	1	24	2	7%	27
SOFT CELL LABORATORIES		24	2	8%	26
CDC		17	9	35%	26
FAST TRACK URGENT CARE CENTER - BRANDON			26	100%	26
MINUTECLINIC		24	1	4%	25
PPD	2	20	3	12%	25
CENTRA CARE CONWAY			25	100%	25
ST. ANTHONY'S HOSPITAL			25	100%	25
FAST TRACK URGENT CARE CENTER - WESLEY CHAPEL			25	100%	25
NEW YORK STATE ELR - CATHOLIC HEALTH SYSTEM DEPT LABORATORY		24			24
POPLAR HEALTHCARE PLLC	1	10	13	54%	24
ELLENTON URGENT CARE			24	100%	24
VENICE REGIONAL MEDICAL CENTER			24	100%	24
NEW YORK STATE ELR - STONY BROOK UNIVERSITY MEDICAL CENTER		21	3	13%	24
BAYFRONT HEALTH SPRING HILL		1	22	96%	23
MOLECULAR DIAGNOSTICS		1	22	96%	23
AMELIA MEDICAL CARE			23	100%	23
AVENTIS BIO-SERVICES CTL		23			23
ADVENT HEALTH FISH MEMORIAL		2	21	91%	23
TRUGENX			23	100%	23
PRIDE DIAGNOSTICS		20	3	13%	23
FIRST CHOICE URGENT CARE			23	100%	23
AHSE ROP		23			23
LABORATORY DYNAMICS		20	3	13%	23
EGL GENETIC DIAGNOSTICS		1	21	95%	22
NIGHT LITE PEDIATRICS WINTER GARDEN		11	11	50%	22
UNIVERSITY ALABAMA		22			22
PENNSYLVANIA DEPT OF HEALTH		19	3	14%	22
IPSUM DIAGNOSTICS			22	100%	22
ST. JOSEPH'S HOSPITAL NORTH			22	100%	22
CAYUGA MEDICAL CENTER AT ITHACA		19	3	14%	22
PATRICK AIR FORCE BASE		1	20	95%	21
ADVENTHEALTH CENTRA CARE BRANDON			21	100%	21
SIGNATURE HEALTHCARE OF NORTH FLORIDA		20	1	5%	21
MIAMI BEACH COMMUNITY HEALTH CENTER			21	100%	21
LECONTE MEDICAL CENTER LAB		17	4	19%	21
BROWARD HEALTH CORAL SPRINGS EPIDEMIOLOGY DEPT			21	100%	21
NEW YORK STATE ELR - UNIVERSITY HOSPITAL, STONY BROOK SOUTHAMPTON		21			21
PRECISION HEALTH SOLUTIONS LAB			21	100%	21
WUESTHOFF MEDICAL CENTER-MELBOURNE			21	100%	21
ST FRANCIS HOSPITAL		14	6	30%	20

Data through Sep 2, 2020 verified as of Sep 3, 2020 at 09:25 AM

Data in this report are provisional and subject to change.

UT OF STATE EALTH FIRST-VIERA HOSPITAL T. CLOUD HOSPITAL	14			
T. CLOUD HOSPITAL		6	30%	20
		20	100%	20
	20			20
10LECULAR TESTING LABS		20	100%	20
SSOCIATED PATHOLOGISTS	16	4	20%	20
ARRISH MEDICAL CENTER	1	19	95%	20
UNQUEST	2	18	90%	20
1AGNOLIA DIAGNOSTIC		20	100%	20
ENTRA CARE – SOUTH ORANGE	6	13	68%	19
NTEGRATED REGIONAL LABORATORIES - LARGO		19	100%	19
IINI ER AND URGENT CARE	1	18	95%	19
1ED HEALTH SERVICES	18	1	5%	19
1AYO CLINIC LABS - ROCHESTER SUPERIOR DRIVE	2	17	89%	19
AB INTERMARKET FACILITY LAB		18	100%	18
ALO ALTO VA MEDICAL CENTER	1	17	94%	18
NTERCOASTAL MEDICAL GROUP		18	100%	18
UNTREE INTERNAL MEDICINE	18			18
OCTORS MEMORIAL HOSPITAL	8	10	56%	18
IEW YORK STATE ELR - WILSON MEMORIAL REGIONAL MEDICAL CENTER	17	1	6%	18
IEW YORK STATE ELR - WESTCHESTER MEDICAL CENTER	18			18
TONE WASH CLINICAL LABORATORIES	2	16	89%	18
OND CLINIC	1	17	94%	18
MADISON CORE LABORATORIES	17	1	6%	18
ACKSON HEALTH SYSTEM		18	100%	18
AST ALABAMA MEDICAL CENTER LABORATORY	12	6	33%	18
PRESS WELLNESS URGENT CARE		18	100%	18
PCA CLINICAL LABORATORIES	15	3	17%	18
NTERLACHEN PEDIATRICS	14	4	22%	18
ENTRA CARE- WINTER GARDEN		18	100%	18
EDITUS LABORATORIES		17	100%	17
IEW YORK STATE ELR - QUEST DIAGNOSTICS INCORPORATED	14	3	18%	17
LORIDA DEPARTMENT OF HEALTH	10	7	41%	17
ENEDX	11	6	35%	17
EVEN RIVERS REGIONAL MEDICAL CENTER	4	13	76%	17
IDE LABORATORIES	5	12	71%	17
HMG LAKE MARY PEDS	16	1	6%	17
MERICAN HEALTH ASSOCIATES OF TAMPA	2	15	88%	17
10BILE DIVISION LABORATORY	3	14	82%	17
IEW YORK STATE ELR - BROOKDALE UNIVERSITY HOSPITAL	16	1	6%	17
LEVELAND CLINIC FOUNDATION	9	8	47%	17
VATSON CLINIC LLP SOUTH	J	17	100%	17
UEST DIAGNOSTICS NICHOLS INSTITUTE - SJC (LPP)	12	5	29%	17
ABCORP INC	3	13	81%	16
ONSOLIDATED LAB SERVICES	8	8	50%	16
ARK WEST MEDICAL CENTER	15	1	6%	16
OCTORS MEMORIAL FAMILY MEDICINE	10	16	100%	16
LINICAL PATHOLOGY LABS	1	15	94%	16

Data through Sep 2, 2020 verified as of Sep 3, 2020 at 09:25 AM

Data in this report are provisional and subject to change.

Reporting lab	Inconclusive	Negative	Positive	Percent positive	Total
TGH		1	15	94%	16
BRANCH MEDICAL CLINIC			16	100%	16
LABCORP - CLEARWATER		3	13	81%	16
PATHGROUP			16	100%	16
EMPIRE CITY LABORATORIES INC		1	15	94%	16
CONNECTICUT DEPARTMENT OF HEALTH		14	2	13%	16
NADAL PEDIATRICS - VICTORIA STREET (3385)		3	13	81%	16
ADVENTHEALTH MEDICAL GROUP		13	2	13%	15
NEW YORK STATE ELR - ROCHESTER GENERAL HOSPITAL LABORATORY		14	1	7%	15
Diatherix Laboratories, LLC		5	10	67%	15
TYNDALL AFB			15	100%	15
NORTH SHORE UNIVERSITY HOSPITAL LABORATORY		14	1	7%	15
MINUTECLINIC DIAGNOSTIC OF RHODE ISLAND, LLC #1544		15			15
LABORATORY OF FLORIDA			15	100%	15
DOCTOR'S IN HOUSE LABORATORY			15	100%	15
QUESTDIAGNOSTICS INCORPORATED		1	14	93%	15
DIATHERIX		13	2	13%	15
NEW YORK STATE ELR - LENOX HILL HOSPITAL		13	2	13%	15
QUEST DIAGNOSTICS INCORPORATED			15	100%	15
LABCORP - MIAMI		4	11	73%	15
HEALTH CENTRAL HOSPITAL			14	100%	14
POARCH BANC CREEK INDIANS TRIBAL HEALTH DEPARTMENT			14	100%	14
GOLDEN GATE FAMILY CLINIC			14	100%	14
HIGHLANDS MEDICAL CENTER		14			14
ORLANDO HEALTH		2	12	86%	14
MILLENNIUM PHYSICIAN GROUP LCC			14	100%	14
SEMINOLE COUNTY HEALTH DEPARTMENT		13	1	7%	14
MEDCOMP SCIENCES			14	100%	14
ST VINCENTS MEDICAL CENTER RIVERSIDE NURSING		1	13	93%	14
TREE HOUSE PEDIATRICS		12	2	14%	14
WHITE WILSON MEDICAL CENTER CLINIC			14	100%	14
ACCURATE DIAGNOSTIC LAB		13	1	7%	14
JACKSON NORTH MEDICAL CENTER		1	13	93%	14
ADVANCED URGENT CARE		11	2	15%	13
TALLAHASSEE PRIMARY CARE ASSOC, PA		12	1	8%	13
SOUTHEAST FAMILY HEALTHCARE CENTER			13	100%	13
LEE MEMORIAL HEALTH PARK LAB			13	100%	13
POINT WASHINGTON MEDICAL CLINIC			13	100%	13
XERA MED RESEARCH			13	100%	13
NEW YORK STATE ELR - BRONX LEBANON HOSPITAL-MEDICAL CENTER		12	1	8%	13
NEW YORK STATE ELR - ERIE COUNTY MEDICAL CTR CLINICAL LABS		13			13
DEPARTMENT OF VETERANS AFFAIRS MEDICAL CENTER			13	100%	13
UVMMC MICROBIOLOGY		12	1	8%	13
BAPTIST SOUTH MEDICAL CENTER		2	11	85%	13
ADVENT HEALTH CENTRA CARE- KID'S CARE		12	1	8%	13
NEW YORK STATE ELR - SARATOGA HOSPITAL LABORATORY		11	1	8%	12
THE TOTAL OF THE LEFT OF THE LEFT THE L					

Data through Sep 2, 2020 verified as of Sep 3, 2020 at 09:25 AM

Data in this report are provisional and subject to change.

Reporting lab	Inconclusive	Negative	Positive	Percent positive	Total
LEON CHD		12			12
ADVENTHEALTH ZEPHYRHILLS			12	100%	12
DOH		1	11	92%	12
BROWARD DIALYSIS			12	100%	12
WESTPAC LABS		1	11	92%	12
PHOSPHORUS DIAGNOSTICS		10	2	17%	12
EMERALD COAST URGENT CARE		4	8	67%	12
FLORIDA STATE HOSPITAL			12	100%	12
CVS PHARMACY, INC DBA CVS/PHARMACY #5685		12			12
TEN HEALTHCARE		2	10	83%	12
LAKE CITY VETERANS HOSPITAL			12	100%	12
FLORIDA DEPT OF HEALTH		4	8	67%	12
DYNAMIC DNA LAB		1	11	92%	12
COMMUNITY HEALTH CENTERS OF PINELLAS, INC.			12	100%	12
NORTHWEST FLORIDA COMMUNITY HOSPITAL		1	11	92%	12
TOTAL RENAL LABORATORIES INC		7	5	42%	12
Point of Care Testing			12	100%	12
DELRAY MEDICAL CENTER LAB			11	100%	11
FUNGAL REFERENCE LABORATORY		11			11
ADVENTHEALTH CENTRA CARE TEMPLE TERRACE			11	100%	11
CENTRA CARE - SAND LAKE			11	100%	11
SUNCOAST COMMUNITY HEALTH CENTERS PEDIATRICS		6	5	45%	11
ESCAMBIA COMMUNITY CLINIC			11	100%	11
MINUTE CLINIC INCORPORATE		10	1	9%	11
MINUTE CLINIC LLC #2216		11			11
UPMC CHAUTAUQUA AT WCA LABORATORY		11			11
SHELBY COUNTY HEALTH CARE CORPORATION		8	3	27%	11
FLORIDA COMMUNITY HEALTH CENTER OF ST. LUCIE			11	100%	11
AMERICAN ESOTERIC LABORATORIES			11	100%	11
SELECT REFERENCE LABORATORIES, LLC			11	100%	11
INDIAN RIVER MEDICAL CENTER		11			11
BAYCARE OUTREACH LABORATORY SERVICES		1	10	91%	11
ELLENTON PEDIATRICS		11			11
PALM BEACH PATHOLOGY		9	2	18%	11
ACHS		2	9	82%	11
PROMEDICA LABORITORIES		9	1	10%	10
NEW YORK STATE ELR - NEW YORK CITY DEPARTMENT OF HEALTH & MENTAL		9	1	10%	10
NEW JERSEY DEPARTMENT OF HEALTH COMMUNICABLE DISEASE SERVICE		3	7	70%	10
BROWARD HEALTH CARE			10	100%	10
PERSONALIZED GENETIC TESTING			10	100%	10
BioReference Laboratories, Inc			10	100%	10
GATEWAY/ADVENT CENTRA CARE			10	100%	10
ARCPOINT LABS - BIRMINGHAM		10			10
PHYSICIANS STAT			10	100%	10
KEY PRIMARY CASE			10	100%	10
PARKWEST MEDICAL CENTER		9	1	10%	10
ADVENTHEALTH CENTRA CARE LAKE MARY		2	8	80%	10

Data through Sep 2, 2020 verified as of Sep 3, 2020 at 09:25 AM

Data in this report are provisional and subject to change.

Reporting lab	Inconclusive	Negative	Positive	Percent positive	Tota
LAKE BALDWIN CBOC		9	1	10%	10
THE TERRACE OF JACKSONVILLE			10	100%	10
MEDICAL LABORATORY DIAGNOSTICS			10	100%	10
SANTA ROSA MEDICAL CENTER CLINICAL LAB		2	8	80%	10
ACADIAN DIAGNOSTIC LABORATORIES		8	2	20%	10
ADVENT HEALTH SEBRING			10	100%	10
NEW YORK STATE ELR - CATHOLIC HEALTH SERVICES REGIONAL LABORATORY		8	2	20%	10
CORE LABORATORY		1	9	90%	10
TROY REGIONAL MEDICAL CENTER		6	4	40%	10
PATHOGENIUS LABORATORIES		2	7	78%	9
KEYS MEDICAL GROUP			9	100%	9
GCPM MANUAL MICROBIOLOGY		1	8	89%	9
CENTURY HEALTH AND REHABILITATION CENTER			9	100%	9
MICHIGAN DEPARTMENT OF HEALTH AND HUMAN SERVICES			9	100%	9
AFC URGENT CARE			9	100%	9
ST VINCENT'S EAST LABORATORY		8	1	11%	9
BAY CARE OCCUPATIONAL CLINIC			9	100%	9
NEW YORK STATE ELR - VASSAR BROTHERS MEDICAL CENTER LABORATORY		9			9
NEW YORK STATE ELR - GOOD SAMARITAN HOSPITAL LABORATORY		9			9
BAY PINES VA		1	8	89%	9
HUNTINGTON HOSPITAL LABORATORY		8	1	11%	9
FLORIDA HOSPITAL LABS			9	100%	9
NEW YORK STATE ELR - LOURDES HOSPITAL INC		9			9
GENEUS DIAGNOSTICS			8	100%	8
ST. JOSEPH HOSPITAL AND HEALTH CARE INC.			8	100%	8
STATE LAB		1	7	88%	8
NEW YORK STATE ELR - ST PETER'S BENDER LABORATORY		8			8
HEALTHQUEST LABORATORIES		2	6	75%	8
NEW YORK STATE ELR - JAMES J PETERS VA MEDICAL CENTER		6	2	25%	8
DOCTOR'S IN HOUSE LAB			8	100%	8
SPORTS DRUG TESTING LABORATORY			8	100%	8
BAYCARE LABORATORIES			8	100%	8
UMHC/SYLVESTER AT KENDALL		1	7	88%	8
SYLVESTER AT PLANTATION LABORATORY		7	1	13%	8
SIGNATURE HEALTHCARE AT THE COURTYARD		6	2	25%	8
X-GENE MOLECULAR LABS		1	7	88%	8
PRATTVILLE BAPTIST HOSPITAL		7	1	13%	8
CVS PHARMACY # 10423		7	1	13%	8
THE COMMONWEALTH OF MASSACHUSETTS			8	100%	8
COMMUNITY HEALTH CENTER		2	6	75%	8
CENTRA CARE-LBV			8	100%	8
BAYONET POINT MEDICAL CENTER			8	100%	8
PARAMOUNT URGENT CARE - OVIEDO		2	6	75%	8
NORTH CAROLINA DEPARTMENT OF HEALTH & HUMAN SERVICES			8	100%	8
MHHS All Lab Subsection		8			8
NOAH CLINICAL LABORATORY			8	100%	8

Data through Sep 2, 2020 verified as of Sep 3, 2020 at 09:25 AM

Data in this report are provisional and subject to change.

Reporting lab	Inconclusive	Negative	Positive	Percent positive	Tota
MALABAR/ADVENT CENTRA CARE			8	100%	8
LEE MEMORIAL LAB GULF COAST	2		6	75%	8
NEW YORK STATE ELR - NORTH CENTRAL BRONX HOSP		7	1	13%	8
WOLFSON (USE BAPTIST)			8	100%	8
MASSACHUSETTS GENERAL HOSPITAL		1	7	88%	8
AIM LABORATORIES			8	100%	8
PECONIC BAY MEDICAL CENTER LABORATORY		6	1	14%	7
LEE COUNTY HEALTH DEPARTMENT		4	3	43%	7
CANTON-POTSDAM HOSPITAL LABORATORY		7			7
MINUTECLINIC DIAGNOSTIC OF RHODE ISLAND, LLC #212		7			7
ARCHBOLD MEMORIAL HOSPITAL/LAB		3	4	57%	7
FLORIDA DEPARTMENT OF HEALTH IN HILLSBOROUGH COUNTY			7	100%	7
NEW YORK STATE ELR - LABORATORY ALLIANCE OF CENTRAL NEW		7			7
NORTH BAY HOSPITAL			7	100%	7
FLORIDA CLINICAL LAB			7	100%	7
ABBOTT			7	100%	7
ORMOND BEACH CENTRA CARE			7	100%	7
NEW YORK STATE ELR - HUDSON VALLEY HOSPITAL CENTER LABORATORY		6	1	14%	7
CREATIVE TESTING SOLUTIONS		1	6	86%	7
LONGLEAF DIAGNOSTIC LABORATORIES		2	5	71%	7
NEW YORK PRESBYTERIAN - ALLEN HOSPITAL		7			7
NORTHWELL HEALTH PLAINVIEW HOSPITAL LABORATORY		5	2	29%	7
CLEVELAND CLINIC			7	100%	7
ST CATHERINE OF SIENA HOSPITAL		7			7
BIOFIRE			7	100%	7
LONGWOOD FAMILY PRACTICE		7			7
UNIVERSITY HOSPITAL - STONY BROOK EASTERN		7			7
MD LABS		2	5	71%	7
INTERMOUNTAIN CENTRAL LAB		1	6	86%	7
UNIPATH			7	100%	7
FLORIDA HOSPITAL KISSIMMEE		4	3	43%	7
BAPTIST PRIMARY CARE		3	4	57%	7
ADVENTHEALTH CENTRA CARE ORMOND BEACH			7	100%	7
Maury Regional Hospital		4	3	43%	7
SPECIALITY LABORATORIES, INC		6	1	14%	7
HEALTHMARK REGIONAL HOSPITAL LAB		3	4	57%	7
ROCKLEDGE			7	100%	7
SOUTHEAST ALABAMA MEDICAL CENTER			7	100%	7
FLORIDA DEPARTMENT OF HEALTH IN LAKE COUNTY		3	4	57%	7
BOZEMAN HEALTH DEACONESS HOSPITAL		4	3	43%	7
COMMUNITY HEALTH NORTHWEST FLORIDA		7	7	100%	7
NO NAME		5	2	29%	7
NEW YORK STATE ELR - JAMAICA HOSPITAL MEDICAL CENTER		6		2070	6
BOCA RATON REGIONAL HOSPITAL LAB		U	6	100%	6
FLORIDA GULF COAST UNIVERSITY			6	100%	6
LABCORP NEW PORT RICHEY			6	100%	6
ACH			6	100%	6

Data through Sep 2, 2020 verified as of Sep 3, 2020 at 09:25 AM

Data in this report are provisional and subject to change.

Reporting lab	Inconclusive	Negative	Positive	Percent positive	Tota
BIOCEPT			6	100%	6
CENTRA CARE HUNTER'S CREEK		1	5	83%	6
BROOKWOOD BAPTIST MEDICAL CENTER		6			6
BIO-REFERENCE LABORATORIES			6	100%	6
ST ELIZABETH MEDICAL CENTER LABORATORY		6			6
ADVENTHEALTH PEDIATRICS/LAKE MARY PEDS		5	1	17%	6
BAYCARE MEDICAL GROUP INC			6	100%	6
CENTRA CARE – AZALEA PARK			6	100%	6
PALMETTO HEALTH ALLIANCE		3	3	50%	6
HEALTH CARE LABORATORY SERVICES			6	100%	6
NICHOLS INSTITUTE QUEST DIAGNOSTICS	1	2	3	50%	6
BREVARD HEALTH ALLIANCE			6	100%	6
STATEN ISLAND UNIVERSITY HOSPITAL-POUCH		6			6
AMEERAH LABS			6	100%	6
CENTRA CARE – APOPKA			6	100%	6
FLORIDA WOMAN CARE LABORATORY			6	100%	6
PALM BAY URGENT CARE			6	100%	6
MICHIGAN DEPARTMENT OF COMMUNITY HEALTH		1	5	83%	6
GENE STREET LABORATORIES, LLC		6			6
COVANCE CENTRAL LABORATORY			6	100%	6
QUOTIENT SCIENCES			6	100%	6
DCH REGIONAL MEDICAL CENTER LABORATORY		6			6
TAMIAMI LAB MILLENIUM			6	100%	6
TOTAL ACCESS URGENT CARE			6	100%	6
LAB CORP OF AMERICA		2	4	67%	6
TRUE HEALTH DIAGNOSTICS		1	5	83%	6
LABCORP BURLINGTON CYTO		5	1	17%	6
MONTEFIORE NEW ROCHELLE HOSPITAL		6			6
ST JOSEPH HOSPITAL		5	1	17%	6
UNIVERSITY OF WEST FLORIDA STUDENT HEALTH SERVICES			6	100%	6
VIRTUA VOORHEES HOSPITAL		3	2	40%	5
CHILDREN'S HOSPITAL OF PHILADELPHIA		5			5
ST VINCENT'S CHILTON		4	1	20%	5
MANATEE PEDIATRICS			5	100%	5
FRANCES WARDE MEDICAL LABORATORY		2	3	60%	5
BIOTECH			5	100%	5
ST ANTHONY NORTH			5	100%	5
THE VILLAGES CLINICAL LAB		4	1	20%	5
EXOSOME DIAGNOSTICS		5			5
Cleveland Clinic Laboratories		1	4	80%	5
XRL SXF REF LAB		5			5
METRO KNOXVILLE HMA		5			5
WALGREENS #03413		3	2	40%	5
SENIOR HEALTH OF WINTER PARK DUNDEE		5			5
COMMUNITY HEALTH OF SOUTH FLORIDA			5	100%	5
TALL DUVCIOLAN DADTNEDC MONTICELLO		5			5
TMH PHYSICIAN PARTNERS - MONTICELLO		5			_

Data through Sep 2, 2020 verified as of Sep 3, 2020 at 09:25 AM

Data in this report are provisional and subject to change.

Reporting lab	Inconclusive	Negative	Positive	Percent positive	Tota
THOMAS JEFFERSON UNIVERSITY HOSPITAL		4	1	20%	5
SHELBY BAPTIST MEDICAL CENTER		2	3	60%	5
LABCORP - NAPLES			5	100%	5
UPMC HEALTH SYSTEM		4	1	20%	5
ADVENT HEALTH NEW SMYRNA BEACH			5	100%	5
INDIAN RIVER CHD VERO BEACH		4	1	20%	5
CHEMISYS LABORATORIES			5	100%	5
DORAL URGENT CARE			5	100%	5
CAPITAL HEALTH PLAN LABORATORIES			5	100%	5
DOH JACKSONVILLE CENTRAL LABORATORY		3	2	40%	5
BROWARD COUNTY HEALTH DEPT.			5	100%	5
DALE MEDICAL CENTER		2	3	60%	5
CAREWELL 301 - WARWICK			5	100%	5
LAWTON CHILES HEALTH CENTER			5	100%	5
ARNOT OGDEN MEDICAL CENTER LABORATORY		5			5
NORTHWESTERN MEMORIAL HOSPITAL			5	100%	5
LEHIGH VALLEY HOSPITAL		3	2	40%	5
SAINT PETER'S UNIVERSITY HOSPITAL		5			5
NEW YORK STATE ELR - SOUTHSIDE HOSPITAL NORTHWELL HEALTH LABORATORY		4	1	20%	5
RIVERSIDE MEDICAL GROUP		4	1	20%	5
UNKNOWN LAB			5	100%	5
MEDEMERGE		4	1	20%	5
JFK MEDICAL CENTER NORTH LAB			5	100%	5
BEAUMONT LABORATORY			5	100%	5
LABCORP DIAGNOSTICS-MIAMI		2	3	60%	5
AEL KNOXVILLE			5	100%	5
COLORADO DEPARTMENT OF PUBLIC HEALTH AND ENVIRONMENT			5	100%	5
LAKELAND REGIONAL HEALTH			5	100%	5
ADVENTHEALTH CENTRA CARE DAYTONA BEACH			5	100%	5
WALGREENS NO 09204		4			4
ROCKLEDGE FAMILY HEALTH			4	100%	4
NEW YORK STATE ELR - SAMARITAN HOSPITAL LABORATORY		4			4
LINCOLN MEDICAL AND MENTAL HEALTH CENTER		4			4
GULF COAST MEDICAL GROUP			4	100%	4
WEST PACIFIC MEDICAL LABORATORY			4	100%	4
MAINSTREET FAMILY CARE		1	3	75%	4
SPECIALTY HEALTH AND REHABILITATION CENTER		2	2	50%	4
MAKO MEDICAL LABORATORIES		1	3	75%	4
NORTHSHORE UNIVERSITY HEALTHSYSTEM EVANSTON HOSPITAL LAB			4	100%	4
STATEN ISLAND UNIVERSITY HOSPITAL SEGUINE AVE		4			4
METHODIST MEDICAL CENTER		3	1	25%	4
GENUS3		1	3	75%	4
INTERMARKET FACILITY		_	4	100%	4
SONIC REFERENCE LABORATORY			4	100%	4
ILLINOIS DEPT OF PUBLIC HEALTH LAB - SPRINGFIELD			4	100%	4
SOUTHWESTERN REGIONAL MEDICAL CENTER - TULSA		4	7	20070	4
FLORIDA PEDIATRICS		7	4	100%	4

Data through Sep 2, 2020 verified as of Sep 3, 2020 at 09:25 AM

Data in this report are provisional and subject to change.

Reporting lab	Inconclusive	Negative	Positive	Percent positive	Tota
QUEST DIAGNOSTIC			4	100%	4
VA GULF COAST VETERANS HEALTH CARE SYSTEM			4	100%	4
QUEST DIAGNOSTICS- MELBOURNE			4	100%	4
WALGREENS #6637		4			4
IU HEALTH PATHOLOGY			4	100%	4
WATAUGA MEDICAL CENTER		2	2	50%	4
NEWYORK-PRESBYTERIAN/ LAWRENCE HOSPITAL LABORATORY		4			4
REHABILITATION CENTER AT PARK PLACE		4			4
IRL MARKET LAB			4	100%	4
NEW HAMPSHIRE DEPARTMENT OF HEALTH AND HUMAN SERVICES		3	1	25%	4
BAPTIST MEDICAL PLAZA AT DORAL URGENT CARE CENTER		4			4
DAVITA LABORATORY		4			4
MINUTECLINIC #4760		4			4
COVENIENT CARE MEDICAL CLINIC			4	100%	4
PRECISION LABS LLC		1	3	75%	4
CONNECTDX			4	100%	4
FISHERMEN'S HOSPITAL			4	100%	4
PEDIATRIC HEALTH CARE ALLIANCE			4	100%	4
QUEST DIAGNOSTIC INC TECHINICAL			4	100%	4
BAPTIST MEDICAL CENTER EAST		2	2	50%	4
AURORA DIAGNOSTICS			4	100%	4
AMERICAN FAMILY CARE			4	100%	4
CAPE COD HOSPITAL			4	100%	4
GENUS DIAGNOSTICS			4	100%	4
MINUTECLINIC DIAGNOSTIC OF TEXAS, LLC		4			4
EXPRESS TESTING-ONE			4	100%	4
AARK LABORATORY		4			4
BAYFRONT HEALTH PUNTA GORDA			4	100%	4
APPLE DIAGNOSTICS LAB		1	3	75%	4
EMERGENCY MEDICAL CENTER			4	100%	4
DTR LABS		3	1	25%	4
UAB		3	1	25%	4
TA LABCORP TAMPA			4	100%	4
LAKE MARY KIDS CENTRA CARE			4	100%	4
OKLAHOMA STATE UNIVERSITY DIAGNOSTIC LAB			4	100%	4
OMNICARE PHARMACY OFTEXAS 1, LP DBA OMNICARE		4			4
METROPOLITAN HOSPITAL CENTER		4			4
CAPE REGIONAL MEDICAL CENTER		4			4
NEW YORK STATE ELR - BROOKLYN HOSPITAL CENTER DOWNTOWN CAMPUS		4			4
SUNCOAST URGENT CARE			4	100%	4
FAST TRACK URGENT CARE CENTER - TYRONE			4	100%	4
FLORIDA HOSPITAL		1	3	75%	4
MISSOURI DEPARTMENT OF HEALTH AND SENIOR SERVICES			4	100%	4
MEDLOGIC, LLC		1	3	75%	4
MOUNT DORA PEDIATRICS		4			4
BAY CARE			4	100%	4

Data through Sep 2, 2020 verified as of Sep 3, 2020 at 09:25 AM

Data in this report are provisional and subject to change.

Reporting lab	Inconclusive	Negative	Positive	Percent positive	Total
FINLAY C. LABORATORY		3	1	25%	4
MARSHALL MEDICAL CENTER SOUTH LAB		2	1	33%	3
BETH ISRAEL DEACONESS MEDICAL CENTER			3	100%	3
WAKEMED		1	2	67%	3
JOE DIMAGGIO CHILDREN'S HOSPITAL		1	2	67%	3
PALMS WEST HOSPITAL			3	100%	3
MAYO		1	2	67%	3
MARYLAND STATE DEPT OF HEALTH	2		1	33%	3
LABCORP RARITAN		3			3
BIODESIX, INC.		3			3
PENNSYLVANIA DEPARTMENT OF HEALTH BUREAU OF LABORATORIES			3	100%	3
UNIVERSITY OF CHICAGO MEDICAL CENTER LAB			3	100%	3
ST JOSEPH WOMENS HOSPITAL			3	100%	3
VISITING PHYSICIANS ASSOCIATION LABORATORY		2	1	33%	3
LAKE WALES MEDICAL CENTER INC			3	100%	3
WILLIAM A HINTON STATE LABORATORY INSTITUTE		1	2	67%	3
ADVANCED LAB			3	100%	3
DEACONESS HOSPITAL			3	100%	3
NAPHCARE, INC.			3	100%	3
MONTANA PUBLIC HEALTH LAB			3	100%	3
MINUTECLINIC DIAGNOSTIC OF RHODE ISLAND, LLC #590		3			3
DOCTORS URGENT CARE			3	100%	3
ALACHUA COUNTY HEALTH DEPARTMENT			3	100%	3
WALGREENS #11293		3			3
SAMARITAN MEDICAL CENTER		3			3
MIAMI CANCER INSTITUTE			3	100%	3
BAY CARE LAB SERVICES/ST. ANTHONY'S HOSPITAL			3	100%	3
FORT SANDERS REGIONAL LABORATORY		3			3
KETTERING HEALTH			3	100%	3
NORTH FLORIDA PEDIATRICS JASPER			3	100%	3
PUBLIC HEALTH LAB		3			3
SCIENTIFIC LABORATORY DIVISION			3	100%	3
JOHNS HOPKINS MEDICAL LABORATORIES		1	2	67%	3
WESLEY CHAPEL INTERNAL MEDICINE AND PEDIATRICS			3	100%	3
WALGREENS #5317		3			3
SANFORD MOBILE LAB		1	2	67%	3
SIGNATURE CARE PFLUGERVILLE			3	100%	3
JACKSON SOUTH COMMUNITY HOSPITAL LAB			3	100%	3
APPALACHIAN REGIONAL HEALTHCARE SYSTEM		3			3
WALGREENS #19348		3			3
DOH-TAMPA BRANCH LABORATORY (MLK BLVD)			3	100%	3
TELEVISIT MALABAR PEDIATRICS			3	100%	3
NORTH NAPLES HOSPITAL RESPIRATORY THERAPY DEPARTMENT			3	100%	3
WALGREENS #10775		3			3
WALGREENS #17132		3			3
VA OUTPATIENT			3	100%	3
WALGREENS #04834		3			3

Data through Sep 2, 2020 verified as of Sep 3, 2020 at 09:25 AM

Data in this report are provisional and subject to change.

VIRIGINA DIVISION OF CONSOLIDATED LABORATORIES 3 100% WITE LITE PEDIATRICS - PORT ST. LUCIE 2 1 3.9% MARES A PALEY VERTEARIS 'NOSPITAL 3 100% MIZES 2008COV HOLLAND-22021890894 3 100% CORRAL GABLES HOSPITAL 3 100% NEW WIST UNGENT CARE, INC 3 1 ACED SEAL THE CRIT CORANGE REGIONAL MEDICAL CENTER LABORATORY 3 100% ACCESS HEALTH CARE 2 1 3.3% SECH MEST LINGTON HOSPITAL 2 67% ACCESS HEALTH CARE 2 1 3.3% BIOREFERENCE LABORATORIES 1 2 67% BIOREFERENCE LABORATORIES 1 2 67% BIOREFERENCE LABORATORIES 1 3 100% BIOREFERENCE LABORATORIES 3 100% BIOREFERENCE LABORATORIES 3 100% BIOREFERENCE LABORATORIES 3 100% BIOREFERENCE LABORATORIES 3 100% BILLING SCERARIMENT OF PUBLIC HEALTH 3 100%	Reporting lab	Inconclusive	Negative	Positive	Percent positive	Total
NITE LITE PEDIATRICS - PORT ST. LUCIE AMES A PILALEY YSTERNA'S HOSPITAL AMES A PILALEY YSTERNA'S HOSPITAL AMES A PILALEY YSTERNA'S HOSPITAL COPAL GABLES HOSPITAL COPAL GABLES HOSPITAL NEW YORK STATE ELF - ORANGE REGIONAL MEDICAL CENTER LABORATORY AND WAS ALLES HOSPITAL AND CALHOUN LISERTY HOSPITAL AND CALHOUN LISERTY HOSPITAL AND CALHOUN LISERTY HOSPITAL AND CACESS HEALTH ST LOUIS MICROBIOLOGY LABORATORY 1 2 67% BIORETERNOE LABORATORIES 1 1 33% ROBERT WOOD JOHNSON HOSPITAL LABORATORY MONTHERND DITCHESS HOSPITAL LABORATORY MONTHERN DUTCHESS HOSPITAL LABORATORY MONTHERN HEALTH INPATIENT CARE BEGIL GENERICS DIAMNAL HOSPITAL ROBERT WOOD JOHNSON HOSPITAL ROBERT WOOD JOHNSON HOSPITAL ROBERT WOOD JOHNSON HOSPITAL ROBERT WAS ALLES WAS ALLE	FLORIDA HOSPITAL MEDICAL GROUP		2	1	33%	3
MANES A HALEY VETERAN'S HOSPITAL 3 100%	VIRGINIA DIVISION OF CONSOLIDATED LABORATORIES			3	100%	3
MIZ297090CV HOLLAND-23D2189684 CORAL GABLES HOSPITAL CORAL GABLES HOSPITAL CORAL GABLES HOSPITAL CALHOUN LIBERTY HOSPITAL CALHOUN LIBERTY HOSPITAL CALHOUN LIBERTY HOSPITAL CALHOUN LIBERTY HOSPITAL CORAL GABLES HOSPITAL HORRE CORAL GABLES HOSPITAL HORRE HORRE CORAL GABLES HOSPITAL HORRE CORAL GABLES HOR	NITE LITE PEDIATRICS - PORT ST. LUCIE		2	1	33%	3
CORAL GABLES HOSPITAL NEW YORK STATE ELR- ORANGE REGIONAL MEDICAL CENTER LABORATORY NEW YORK STATE ELR- ORANGE REGIONAL MEDICAL CENTER LABORATORY REW WEST URGENT CAREL, INC CALHOUN LIBERTY HOSPITAL 3 100% ACCESS HEALTH CARE 2 1 33% SASS MI HEALTH ST LOUIS WICKROBIOLOGY LABORATORY 1 2 67% CONTROLLED LIDUS WICKROBIOLOGY LABORATORY 1 2 67% CONTROLLED LABORATORIES 1 0 0 0 0 0 0 0 0 0 0 0 0 0 0 0 0 0 0	JAMES A HALEY VETERAN'S HOSPITAL			3	100%	3
NEW YORK STATE ELR - ORANGE REGIONAL MEDICAL CENTER LABORATORY 3 KEY WEST LINGENT CARE, INC ACCESS HEALTH CARE 2 1 33% SOME HEALTH ST LOUIS MICROBIOLOGY LABORATORY 1 2 67% SIGNED REFERENCE LABORATORIES 1 2 67% SIGNED REFERENCE LABORATORIES 1 2 67% CENTRAL FLORIDA HEALTH CARE INC CONNA DEPARTMENT OF PUBLIC HEALTH MONTHERD NOTCHESS HOSPITAL LABORATORY 3 100% MONTHERD NOTCHESS HOSPITAL LABORATORY 3 1 1 33% MONTHERD NOTCHESS HOSPITAL LABORATORY 3 1 1 33% MONTHERD NOTCHESS HOSPITAL LABORATORY 3 1 1 33% MONTHERD NOTCHESS HOSPITAL LABORATORY 3 1 1 00% PROMEDICAL LABORATORIES 1 1 1 0 0 0 0 0 0 0 0 0 0 0 0 0 0 0 0	MI2297090CV HOLLAND-23D2189684		3			3
KEY WEST LINGENT CARE, INC 3 100% CALHOUN LIBERTY HOSPITAL 3 100% SSM HEALTH ST LOUIS MICROBIOLOGY LABORATORY 1 2 67% SIGNE FRENCE LABORATORIES 1 2 67% SIGNE FRENCE LABORATORIES 1 2 67% SOWA DEPARTMENT OF PUBLIC HEALTH 3 100% MORTHERIN DUTCHESS HOSPITAL LABORATORY 3 100% MORTHERIN DUTCHESS HOSPITAL LABORATORY 3 100% MORTHERIN DUTCHESS HOSPITAL LABORATORY 3 100% ROBERT WOOD JOHNSON HOSPITAL 2 1 33% ROBERT WOOD JOHNSON HOSPITAL 3 100% PRIMARY CARE OF THE TREASURE COAST 3 100% REBEIEB MEDICAL CENTER LABORATORY 3 100% BEEBE MEDICAL CENTER LABORATORY 3 100% BEG GENETICS DIAGNOSTICS 3 100% BEG GENE	CORAL GABLES HOSPITAL			3	100%	3
CALHOUN LIBERTY HOSPITAL ACCESS HEALTH CARE ACCESS HEALTH CLOUS MICROBIOLOGY LABORATORY 1 2 67% BIOREFERENCE LABORATORIES 1 0 2 67% BIOREFERENCE LABORATORIES 1 0 2 67% CENTRAL FLORIDA HEALTH CARE INC NORTHERN DUTCHESS HOSPITAL LABORATORY NORTHERN DUTCHESS HOSPITAL LABORATORY NORTHERN DUTCHESS HOSPITAL LABORATORY ROBERT WOOD JOHNSON HOSPITAL 2 1 33% FROMEDICA LESS ORNWALL HOSPITAL 2 1 33% FROMEDICA LESS ORNWALL HOSPITAL 3 100% FROMEDICA LESS ORNWALL HOSPITAL 4 3 100% FROMEDICA LESS ORNWALL HOSPITAL 5 1 0 0 0 0 0 0 0 0 0 0 0 0 0 0 0 0 0 0	NEW YORK STATE ELR - ORANGE REGIONAL MEDICAL CENTER LABORATORY		3			3
ACCESS HEALTH CARE ACCESS HEALTH CARE ASSM HEALTH ST LOUIS MICROBIOLOGY LABORATORY 1 2 67% BORDEFERENCE LABORATORIES 1 2 67% BORDEFERENCE LABORATORIES 1 0 3 100% BORDEFERENCE LABORATORIES BORDEFERENCE LABORATORIES BORDEFERENCE LABORATORIES BORDEFERENCE LABORATORY 3 100% BEBESE MEDICAL CENTER LABORATORY 3 100% BEBESE MEDICAL CENTER LABORATORY 3 100% BEBESE MEDICAL CENTER LABORATORY 3 100% BURNANT HEALTH INDRIENT CARE GELINION SUBJECT CARE GELIN	KEY WEST URGENT CARE, INC		3			3
SSM HEALTH ST LOUIS MICROBIOLOGY LABORATORY 1 2 67% BIOREFRENCE LABORATORIES 1 2 67% CENTRAL FLORIDA HEALTH CARE INC 3 100% CENTRAL FLORIDA HEALTH CARE INC 3 100% CENTRAL FLORIDA HEALTH CARE INC 3 100% COUNTO DEPARTMENT OF PUBLIC HEALTH 3 100% COUNTO JOHNSON HOSPITAL LABORATORY 3 100% COUNTO JOHNSON HOSPITAL LABORATORY 2 1 33% CROBERT WOOD JOHNSON HOSPITAL 3 100% CROBERT WOOD JOHNSON HOSPITAL 5 100% CROBERT WOO	CALHOUN LIBERTY HOSPITAL			3	100%	3
1	ACCESS HEALTH CARE		2	1	33%	3
CENTRAL FLORIDA HEALTH CARE INC 3 100% IOWA DEPARTMENT OF PUBLIC HEALTH 3 100% NORTHERN DUTCHESS HOSPITAL LABORATORY 3 3 MONTEFIORE ST LUKE'S CORNWALL HOSPITAL 2 1 33% ROBERT WOOD JOHNSON HOSPITAL 2 1 33% PRIMARY CARE OF THE TREASURE COAST 3 100% PROMADICA LABORATORIES 3 100% BEEBE MEDICAL CENTER LABORATORY 3 100% BEEBE MEDICAL CENTER LABORATORY 3 100% NOVANT HEALTH INPATIENT CARE 3 100% BEEBE GLE GENETICS DIAGNOSTICS 3 100% NEW YORK STATE ELR - JACOBI MEDICAL CENTER 3 100% CENTRA CARE - LAKE NONA 1 2 6 NEW YORK STATE ELR - JONG SILVAD JEWISH MED CENTER 3 100% BESENHOWER ARMY MEDICAL CENTER 3 100% BESENHOWER ARMY MEDICAL LABS 3 100% BESENHOWER ARMY MEDICAL LABS 3 100% BESENHOWER ARMY MEDICAL CENTER 3 100% <	SSM HEALTH ST LOUIS MICROBIOLOGY LABORATORY		1	2	67%	3
IOWA DEPARTMENT OF PUBLIC HEALTH 3 100% NORTHERN DUTCHESS HOSPITAL LABORATORY 3 3 ROBERT WOOD JOHNSON HOSPITAL 2 1 33% ROBERT WOOD JOHNSON HOSPITAL 2 1 33% PRIMARY CARE OF THE TREASURE COAST 3 100% PROMEDICA LABORATORIES 3 100% BEEBE MEDICAL CENTER LABORATORY 3 100% BEEBE MEDICAL CENTER LABORATORY 3 100% NOVANT HEALTH INPATIENT CARE 3 100% SEEL GENETICS DIAGNOSTICS 3 100% NEW YORK STATE ELR - JACOBI MEDICAL CENTER 3 100% NEW YORK STATE ELR - JACOBI MEDICAL CENTER 3 100% SESHENHOWER BARMY MEDICAL CENTER 3 100% UCLA HEALTHCARE CLINICAL LABS 3 100% WEB YORK STATE ELR - LONG ISLAND JEWISH MED CTR 3 100% WALEGREEN BO9353 3 100% WALEGREEN BO9354 3 100% WALEGREEN BO9355 3 100% DELWARE CKY SPHARMACY, LLC 3	BIOREFERENCE LABORATORIES		1	2	67%	3
NORTHERN DUTCHESS HOSPITAL LABORATORY MONTEPIORE ST LUKE'S CORNWALL HOSPITAL ROBERT WOOD JOHNSON HOSPITAL 2 1 33% PRIMARY CARE OF THE TREASURE COAST 3 100% PROMEDICA LABORATORIES 3 100% PROMEDICA LABORATORIES 3 100% BEBEE MEDICAL CENTER LABORATORY NOVANT HEALTH INPATIENT CARE EGLE GENETICS DIAGNOSTICS 3 100% BEBEE MEDICAL CENTER LABORATORY NOVANT HEALTH INPATIENT CARE EGL GENETICS DIAGNOSTICS 3 100% BEBEE MEDICAL CENTER LAGOBI MEDICAL CENTER 3 100% BEST TRACK URGENT CARE CENTER - SEMINOLE EISENHOWER STATE ELR - JACOBI MEDICAL CENTER 3 100% EISENHOWER ARMY MEDICAL CENTER 3 100% EISENHOWER ARMY MEDICAL CENTER 3 100% BUCIA HEALTHCARE CLINICAL LABS 3 100% BUCIA HEALTHCARE CLINICAL LABS 3 100% BUCIA HEALTHCARE CENTER CARE GENTER BUCIA HEALTHCARE CLINICAL LABS 3 100% BUCIA HEALTHCARE LABORATORY 1 3 100% BUCIA HEALTHCARE LABORATORY 2 1 3 3 100% BUCIA HEALTHCARE LABORATORY HOSPITAL BUCIA HEALTHCARE LABORATORY HO	CENTRAL FLORIDA HEALTH CARE INC			3	100%	3
MONTEFIORE ST LUKE'S CORNWALL HOSPITAL ROBERT WOOD JOHNSON HOSPITAL ROBERT	IOWA DEPARTMENT OF PUBLIC HEALTH			3	100%	3
ROBERT WOOD JOHNSON HOSPITAL PRIMARY CARE OF THE TREASURE COAST 3 100% PRIMARY CARE OF THE TREASURE COAST 3 100% PROMAEDICA LABORATORIES 3 100% BEESE MEDICAL CENTER LABORATORY BEESE MEDICAL CENTER LABORATORY BEESE MEDICAL CENTER LABORATORY NOVANT HEALTH INPATIENT CARE GI GENETICS DIAGNOSTICS 3 100% REW YORK STATE ELR - JACOBI MEDICAL CENTER FAST TRACK URGENT CARE CENTER - SEMINOLE CENTRA CARE - LAKE NONA 1 2 67% EISENHOWER ARMY MEDICAL CENTER SEISHNOWER ARMY MEDICAL CENTER MEDICAL HEALTHCARE CLINICAL LABS MED FAST URGENT CARE CENTER - SEMINOLE LICLA HEALTHCARE CLINICAL LABS MED FAST URGENT CARE CENTER MED FAST URGENT CARE C	NORTHERN DUTCHESS HOSPITAL LABORATORY		3			3
PRIMARY CARE OF THE TREASURE COAST PROMEDICA LABORATORIES 3 LILLINOIS DEPARTMENT OF PUBLIC HEALTH 3 BEEBE MEDICAL CENTER LABORATORY NOVANT HEALTH INPATIENT CARE BEEBE MEDICAL CENTER LABORATORY NOVANT HEALTH INPATIENT CARE BEIG GENETICS DIAGNOSTICS BEIG GENETICS DIAGNOSTICS BEIG STATE ELR JACOBI MEDICAL CENTER BEST TRACK URGENT CARE CENTER - SEMINOLE BEIG STATE LAKE NONA BEIG STATE LABORATORY BEIGNACH LAKE NONA BEIGNACH LAKE	MONTEFIORE ST LUKE'S CORNWALL HOSPITAL		2	1	33%	3
RECEIVE PROMEDICA LABORATORIES 3 100% ILLINOIS DEPARTMENT OF PUBLIC HEALTH 3 100% BEEBE MEDICAL CENTER LABORATORY 3 100% SEED MEDICAL CENTER SEMINOLE 3 100% SEED MEDICAL CENTER - SEMINOLE 3 100% SEED MEDICAL CENTER CLINICAL LABS 3 100% SEED MEDICAL CENTER CLINICAL LABS 3 100% SEED MEDICAL CENTER CLINICAL LABS 3 100% SEED MEDICAL CENTER LABORATORY 3 100% SEED MEDICAL CENTER LABORATORY 3 100% SEED MEDICAL CENTER CLINICAL LABS 3 100% SEED MEDICAL CENTER CLI	ROBERT WOOD JOHNSON HOSPITAL		2	1	33%	3
ILLINOIS DEPARTMENT OF PUBLIC HEALTH	PRIMARY CARE OF THE TREASURE COAST			3	100%	3
BEEBE MEDICAL CENTER LABORATORY NOVANT HEALTH INPATIENT CARE 601 GENETICS DIAGNOSTICS 1 000% NEW YORK STATE ELR - JACOBI MEDICAL CENTER 3 100% CENTRA CARE - LAKE NONA 1 2 67% EISENHOWER ARMY MEDICAL CENTER 3 100% CENTRA CARE - LAKE NONA 1 2 67% EISENHOWER ARMY MEDICAL CENTER 3 100% MED FAST URGENT CARE CENTER 1 0 100% MED FAST URGENT CARE CENTER 3 100% MED FAST	PROMEDICA LABORATORIES		3			3
NOVANT HEALTH INPATIENT CARE EGL GENETICS DIAGNOSTICS 1 100% NEW YORK STATE ELR- JACOBI MEDICAL CENTER 3 100% CENTRA CARE - LAKE NONA 1 0 0 6 7 7 8 100% CENTRA CARE - LAKE NONA 1 0 0 7 8 100% CENTRA CARE - LAKE NONA 1 0 0 7 8 100% CENTRA CARE - LAKE NONA 1 0 0 7 8 100% CENTRA CARE - LAKE NONA 1 0 0 0 0 0 0 0 0 0 0 0 0 0 0 0 0 0 0	ILLINOIS DEPARTMENT OF PUBLIC HEALTH			3	100%	3
EGI GENETICS DIAGNOSTICS NEW YORK STATE ELR - JACOBI MEDICAL CENTER FAST TRACK URGENT CARE CENTER - SEMINOLE SATURACK URGENT CARE CENTER - SEMINOLE CENTRA CARE - LAKE NONA 1 2 67% EISENHOWER ARMY MEDICAL CENTER LICLA HEALTHCARE CLINICAL LABS MED FAST URGENT CARE CENTER NEW YORK STATE ELR - LONG ISLAND JEWISH MED CTR AMERICAN FAMILY CARE- ORANGE BEACH NEW YORK STATE ELR - LONG ISLAND JEWISH MED CTR AMERICAN FAMILY CARE- ORANGE BEACH NEW YORK STATE ELR - LONG ISLAND JEWISH MED CTR AMERICAN FAMILY CARE- ORANGE BEACH SATURACK MEDICAL CENTER EAST AL BODICAN SIN-HOUSE LAB/COMMUNITY HEALTH CENTERS OF PINELLAS - PINELLAS P DEDLEAWARE CVS PHARMACY, LLC PRECISION GENETICS NORTH BROWARD HOSPITAL DISTRICT HEALTHCARE FOR THE HOMELESS NORTH BROWARD HOSPITAL DISTRICT HEALTHCARE FOR THE HOMELESS ST LUKES HOSPITAL LABORATORY 2 1 3 100% COUNTY OF LOS ANGELES ST LUKES HOSPITAL LABORATORY BAYCARE OUTREACH LABORATORY HOSPITAL BAYCARE OUTREACH LABORATORY HOSPITAL BAYCARE OUTREACH LABORATORY TIMBER RIDGE LABORATORY RIVERVIEW REGIONAL MEDICAL CENTER 3 100% RIVERVIEW REGIONAL MEDICAL CENTER 3 100% 100%	BEEBE MEDICAL CENTER LABORATORY		3			3
NEW YORK STATE ELR - JACOBI MEDICAL CENTER FAST TRACK URGENT CARE CENTER - SEMINOLE CENTRA CARE - LAKE NONA 1 2 67% EISENHOWER ARMY MEDICAL CENTER 3 100% UCLA HEALTHCARE CLINICAL LABS MED FAST URGENT CARE CENTER MERICAN FAMILY CARE- ORANGE BEACH MUSCHENS #09353 MUSCHEN #09353 MUSCHE	NOVANT HEALTH INPATIENT CARE			3	100%	3
FAST TRACK URGENT CARE CENTER - SEMINOLE CENTRA CARE - LAKE NONA 1 2 67% EISENHOWER ARMY MEDICAL CENTER 3 100% MED FAST URGENT CARE CENTER MED CARE	EGL GENETICS DIAGNOSTICS			3	100%	3
CENTRA CARE - LAKE NONA 1 2 67% EISENHOWER ARMY MEDICAL CENTER 3 100% UCLA HEALTHCARE CLINICAL LABS 3 100% MED FAST URGENT CARE CENTER 3 100% NEW YORK STATE ELR - LONG ISLAND JEWISH MED CTR 3 100% AMERICAN FAMILY CARE- ORANGE BEACH 3 100% WALGREENS #09353 3 3 100% TANNER MEDICAL CENTER EAST AL 3 100% 100% DOCTOR'S IN-HOUSE LAB/COMMUNITY HEALTH CENTERS OF PINELLAS - PINELLAS P 3 100% HOLLY NAME MEDICAL CENTER 3 100% PRECISION GENETICS 3 100% NORTH BROWARD HOSPITAL DISTRICT HEALTHCARE FOR THE HOMELESS 3 100% PPCB CLINIC 3 100% COUNTY OF LOS ANGELES 3 100% ST LUKES HOSPITAL LABORATORY 2 1 33% DACH MAIN LAB 3 100% BAYCARE OUTREACH LABORATORY HOSPITAL 3 100% PENN MEDICINE PRINCETON MEDICAL CENTER 3 100%	NEW YORK STATE ELR - JACOBI MEDICAL CENTER		3			3
EISENHOWER ARMY MEDICAL CENTER UCLA HEALTHCARE CLINICAL LABS MED FAST URGENT CARE CENTER NEW YORK STATE ELR - LONG ISLAND JEWISH MED CTR AMERICAN FAMILY CARE- ORANGE BEACH WALGREENS #09353 TANNER MEDICAL CENTER EAST AL 3 100% DELAWARE CVS PHARMACY, LLC 30 100% DOCTOR'S IN-HOUSE LAB/COMMUNITY HEALTH CENTERS OF PINELLAS - PINELLAS P HOLLY NAME MEDICAL CENTER NORTH BROWARD HOSPITAL DISTRICT HEALTHCARE FOR THE HOMELESS NORTH BROWARD HOSPITAL DISTRICT HEALTHCARE FOR THE HOMELESS TILUKES HOSPITAL LABORATORY DACH MAIN LAB BAYCARE OUTREACH LABORATORY HOSPITAL BRYCARE OUTREACH LABORATORY HOSPITAL BRYCARE OUTREACH LABORATORY HOSPITAL BRYCARE RIDGE LABORATORY RIVERVIEW REGIONAL MEDICAL CENTER 3 100% 100%	FAST TRACK URGENT CARE CENTER - SEMINOLE			3	100%	3
UCLA HEALTHCARE CLINICAL LABS MED FAST URGENT CARE CENTER NEW YORK STATE ELR - LONG ISLAND JEWISH MED CTR AMERICAN FAMILY CARE- ORANGE BEACH SALE ALBERT CARE CENTER STATE ELR - LONG ISLAND JEWISH MED CTR AMERICAN FAMILY CARE- ORANGE BEACH SALE ALBERT CARE CENTER EAST AL SALE ALBERT CAST AL DELAWARE CVS PHARMACY, LLC SALE ALBERT CONTONING STATE ELR - LONG ISLAND JEWISH MED CTR AND DOCTOR'S IN-HOUSE LAB/COMMUNITY HEALTH CENTERS OF PINELLAS PINELLAS P HOLY NAME MEDICAL CENTER PRECISION GENETICS SALE ALBERT CAST AL SAL	CENTRA CARE – LAKE NONA		1	2	67%	3
MED FAST URGENT CARE CENTER NEW YORK STATE ELR - LONG ISLAND JEWISH MED CTR AMERICAN FAMILY CARE- ORANGE BEACH WALGREENS #09353 TANNER MEDICAL CENTER EAST AL DELAWARE CVS PHARMACY, LLC DOCTOR'S IN-HOUSE LAB/COMMUNITY HEALTH CENTERS OF PINELLAS - PINELLAS P HOLY NAME MEDICAL CENTER PRECISION GENETICS NORTH BROWARD HOSPITAL DISTRICT HEALTHCARE FOR THE HOMELESS PCB CLINIC COUNTY OF LOS ANGELES ST LUKES HOSPITAL LABORATORY DACH MAIN LAB BAYCARE OUTREACH LABORATORY HOSPITAL BRYCARE OUTREACH LABORATORY PENN MEDICINE PRINCETON MEDICAL CENTER 3 100% RIVERVIEW REGIONAL MEDICAL CENTER 3 100% ST LUKES HOSPITAL LABORATORY 3 100% BRYCARE OUTREACH LABORATORY 3 100% BRYCARE OUTREACH LABORATORY 3 100% RIVERVIEW REGIONAL MEDICAL CENTER 3 100%	EISENHOWER ARMY MEDICAL CENTER			3	100%	3
NEW YORK STATE ELR - LONG ISLAND JEWISH MED CTR 3 100% AMERICAN FAMILY CARE- ORANGE BEACH 3 100% WALGREENS #09353 3 3 TANNER MEDICAL CENTER EAST AL 3 100% DELAWARE CVS PHARMACY, LLC 3 100% DOCTOR'S IN-HOUSE LAB/COMMUNITY HEALTH CENTERS OF PINELLAS - PINELLAS P 3 100% HOLY NAME MEDICAL CENTER 3 100% PRECISION GENETICS 3 100% NORTH BROWARD HOSPITAL DISTRICT HEALTHCARE FOR THE HOMELESS 3 100% PCB CLINIC 3 100% COUNTY OF LOS ANGELES 3 100% ST LUKES HOSPITAL LABORATORY 2 1 33% DACH MAIN LAB 3 100% BAYCARE OUTREACH LABORATORY HOSPITAL 3 100% PENN MEDICINE PRINCETON MEDICAL CENTER 3 100% RIVERVIEW REGIONAL MEDICAL CENTER 3 100%	UCLA HEALTHCARE CLINICAL LABS			3	100%	3
AMERICAN FAMILY CARE- ORANGE BEACH WALGREENS #09353 TANNER MEDICAL CENTER EAST AL DELAWARE CVS PHARMACY, LLC 3 DOCTOR'S IN-HOUSE LAB/COMMUNITY HEALTH CENTERS OF PINELLAS - PINELLAS P HOLY NAME MEDICAL CENTER 3 100% PRECISION GENETICS 3 100% NORTH BROWARD HOSPITAL DISTRICT HEALTHCARE FOR THE HOMELESS TOUGH COUNTY OF LOS ANGELES 3 100% ST LUKES HOSPITAL LABORATORY DACH MAIN LAB BAYCARE OUTREACH LABORATORY HOSPITAL BY PENN MEDICINE PRINCETON MEDICAL CENTER 3 100% RIVERVIEW REGIONAL MEDICAL CENTER 3 100%	MED FAST URGENT CARE CENTER			3	100%	3
WALGREENS #09353 3 TANNER MEDICAL CENTER EAST AL 3 DELAWARE CVS PHARMACY, LLC 3 DOCTOR'S IN-HOUSE LAB/COMMUNITY HEALTH CENTERS OF PINELLAS - PINELLAS P 3 100% HOLY NAME MEDICAL CENTER 3 100% PRECISION GENETICS 3 100% NORTH BROWARD HOSPITAL DISTRICT HEALTHCARE FOR THE HOMELESS 3 100% PCB CLINIC 3 100% COUNTY OF LOS ANGELES 3 100% ST LUKES HOSPITAL LABORATORY 2 1 33% DACH MAIN LAB 3 100% BAYCARE OUTREACH LABORATORY HOSPITAL 3 100% PENN MEDICINE PRINCETON MEDICAL CENTER 3 100% RIVERVIEW REGIONAL MEDICAL CENTER 3 100%	NEW YORK STATE ELR - LONG ISLAND JEWISH MED CTR		3			3
WALGREENS #09353 3 TANNER MEDICAL CENTER EAST AL 3 DELAWARE CVS PHARMACY, LLC 3 DOCTOR'S IN-HOUSE LAB/COMMUNITY HEALTH CENTERS OF PINELLAS - PINELLAS P 3 100% HOLY NAME MEDICAL CENTER 3 100% PRECISION GENETICS 3 100% NORTH BROWARD HOSPITAL DISTRICT HEALTHCARE FOR THE HOMELESS 3 100% PCB CLINIC 3 100% COUNTY OF LOS ANGELES 3 100% ST LUKES HOSPITAL LABORATORY 2 1 33% DACH MAIN LAB 3 100% BAYCARE OUTREACH LABORATORY HOSPITAL 3 100% PENN MEDICINE PRINCETON MEDICAL CENTER 3 100% RIVERVIEW REGIONAL MEDICAL CENTER 3 100%	AMERICAN FAMILY CARE- ORANGE BEACH			3	100%	3
DELAWARE CVS PHARMACY, LLC DOCTOR'S IN-HOUSE LAB/COMMUNITY HEALTH CENTERS OF PINELLAS P HOLY NAME MEDICAL CENTER PRECISION GENETICS NORTH BROWARD HOSPITAL DISTRICT HEALTHCARE FOR THE HOMELESS PCB CLINIC COUNTY OF LOS ANGELES ST LUKES HOSPITAL LABORATORY DACH MAIN LAB BAYCARE OUTREACH LABORATORY HOSPITAL BAYCARE OUTREACH LABORATORY PENN MEDICINE PRINCETON MEDICAL CENTER TIMBER RIDGE LABORATORY ST LUKER HOSPITAL CENTER 3 100% 1	WALGREENS #09353		3			3
DOCTOR'S IN-HOUSE LAB/COMMUNITY HEALTH CENTERS OF PINELLAS P	TANNER MEDICAL CENTER EAST AL		3			3
HOLY NAME MEDICAL CENTER PRECISION GENETICS NORTH BROWARD HOSPITAL DISTRICT HEALTHCARE FOR THE HOMELESS PCB CLINIC COUNTY OF LOS ANGELES ST LUKES HOSPITAL LABORATORY DACH MAIN LAB BAYCARE OUTREACH LABORATORY HOSPITAL PENN MEDICINE PRINCETON MEDICAL CENTER TIMBER RIDGE LABORATORY RIVERVIEW REGIONAL MEDICAL CENTER 3 100% 3 100% 3 100% 3 100% 3 100% 3 100% 3 100% 3 100% 3 100% 3 100% 3 100% 3 100% 3 100%	DELAWARE CVS PHARMACY, LLC		3			3
PRECISION GENETICS NORTH BROWARD HOSPITAL DISTRICT HEALTHCARE FOR THE HOMELESS PCB CLINIC COUNTY OF LOS ANGELES ST LUKES HOSPITAL LABORATORY DACH MAIN LAB BAYCARE OUTREACH LABORATORY HOSPITAL PENN MEDICINE PRINCETON MEDICAL CENTER TIMBER RIDGE LABORATORY RIVERVIEW REGIONAL MEDICAL CENTER 3 100% 3 100% 3 100% 3 100% 3 100% 3 100% 3 100% 3 100% 3 100%	DOCTOR'S IN-HOUSE LAB/COMMUNITY HEALTH CENTERS OF PINELLAS P			3	100%	3
NORTH BROWARD HOSPITAL DISTRICT HEALTHCARE FOR THE HOMELESS PCB CLINIC COUNTY OF LOS ANGELES ST LUKES HOSPITAL LABORATORY DACH MAIN LAB BAYCARE OUTREACH LABORATORY HOSPITAL PENN MEDICINE PRINCETON MEDICAL CENTER TIMBER RIDGE LABORATORY RIVERVIEW REGIONAL MEDICAL CENTER 3 100% 3 100% 3 100% 3 100% 3 100% 3 100%	HOLY NAME MEDICAL CENTER		3			3
PCB CLINIC COUNTY OF LOS ANGELES ST LUKES HOSPITAL LABORATORY DACH MAIN LAB BAYCARE OUTREACH LABORATORY HOSPITAL BAYCARE OUTREACH LABORATORY HOSPITAL PENN MEDICINE PRINCETON MEDICAL CENTER TIMBER RIDGE LABORATORY RIVERVIEW REGIONAL MEDICAL CENTER 3 100% 3 100% 3 100% 3 100%	PRECISION GENETICS			3	100%	3
COUNTY OF LOS ANGELES ST LUKES HOSPITAL LABORATORY DACH MAIN LAB BAYCARE OUTREACH LABORATORY HOSPITAL PENN MEDICINE PRINCETON MEDICAL CENTER TIMBER RIDGE LABORATORY RIVERVIEW REGIONAL MEDICAL CENTER 3 100% 3 100% 3 100% 3 100% 3 100% 3 100%	NORTH BROWARD HOSPITAL DISTRICT HEALTHCARE FOR THE HOMELESS			3	100%	3
ST LUKES HOSPITAL LABORATORY DACH MAIN LAB BAYCARE OUTREACH LABORATORY HOSPITAL PENN MEDICINE PRINCETON MEDICAL CENTER TIMBER RIDGE LABORATORY RIVERVIEW REGIONAL MEDICAL CENTER 3 100% 3 100%	PCB CLINIC			3	100%	3
DACH MAIN LAB BAYCARE OUTREACH LABORATORY HOSPITAL PENN MEDICINE PRINCETON MEDICAL CENTER 3 100% TIMBER RIDGE LABORATORY RIVERVIEW REGIONAL MEDICAL CENTER 3 100%	COUNTY OF LOS ANGELES			3	100%	3
BAYCARE OUTREACH LABORATORY HOSPITAL PENN MEDICINE PRINCETON MEDICAL CENTER 3 TIMBER RIDGE LABORATORY RIVERVIEW REGIONAL MEDICAL CENTER 3 100% 3 100%	ST LUKES HOSPITAL LABORATORY		2	1	33%	3
PENN MEDICINE PRINCETON MEDICAL CENTER TIMBER RIDGE LABORATORY RIVERVIEW REGIONAL MEDICAL CENTER 3 100% 3	DACH MAIN LAB			3	100%	3
TIMBER RIDGE LABORATORY RIVERVIEW REGIONAL MEDICAL CENTER 3 100% 3	BAYCARE OUTREACH LABORATORY HOSPITAL			3	100%	3
TIMBER RIDGE LABORATORY RIVERVIEW REGIONAL MEDICAL CENTER 3 100% 3	PENN MEDICINE PRINCETON MEDICAL CENTER		3			3
RIVERVIEW REGIONAL MEDICAL CENTER 3	TIMBER RIDGE LABORATORY			3	100%	3
	RIVERVIEW REGIONAL MEDICAL CENTER		3			3
,	CELAL GUROL ERBAY, MD			3	100%	3

Data through Sep 2, 2020 verified as of Sep 3, 2020 at 09:25 AM

Data in this report are provisional and subject to change.

Reporting lab	Inconclusive	Negative	Positive	Percent positive	Total
WIMAUMA COMMUNITY HEALTH CENTER		1	2	67%	3
PALM BEACH COUNTY HEALTH DEPARTMENT LABORATORY			3	100%	3
BARONESS ERLANGER HOSPITAL		3			3
MINUTECLINIC DIAGNOSTIC OF ILLINOIS		3			3
PATIENT FIRST - ALLENTOWN			3	100%	3
FLORIDA CLINICAL LABORATORY - BIOREFERENCE LABORATORIES		2	1	33%	3
QUATRACOR PLLC		3			3
WOODHULL MEDICAL AND MENTAL HEALTH CTR		3			3
VIRACOR		2	1	33%	3
CAPTAIN JAMES A. LOVELL FEDERAL HEALTHCARE CENTER			3	100%	3
PINELLAS COUNTY HEALTH DEPARTMENT		2	1	33%	3
QUEST ELR		2	1	33%	3
FAMILY HEALTH CENTERS OF SWF LABS			3	100%	3
FAMILY AND INTERNAL MEDICINE AT AVALON PARK		3			3
TUFTS MEDICAL CENTER			2	100%	2
SOUTHEASTERN PEDIATRIC ASSOCIATES			2	100%	2
NORTHWELL HEALTH			2	100%	2
JACKSON LABORATORY OF GENOMIC MEDICINE		2			2
CVS PHARMACY, INC DBA CVS/PHARMACY #10581		2			2
AMERICAN MEDICAL LABORATORIES			2	100%	2
OHIO STATE UNIVERSITY MEDICAL CENTER			2	100%	2
SANFORD SOUTH UNIVERSITY		2			2
QUEST DIAGNOSTICS-OCALA-SE 3RD		2			2
ANGEL KIDS PEDIATRICS-BARTRAM PARK		2			2
COASTAL MEDICAL LAB			2	100%	2
UNIVERSITY OF MIAMI			2	100%	2
PHYSICIANS LABORATORY SERVICES			2	100%	2
MOLECULAR PATHOLOGY LABORATORY			2	100%	2
UNIVERSITY OF KANSAS MEDICAL CENTER			2	100%	2
POINT OF CARE			2	100%	2
MEDLABS DIAGNOSTICS		2			2
PIEDMONT HOSPITAL LAB			2	100%	2
HOME ACCESS HEALTH			2	100%	2
INTERNAL MEDICINE ASSOCIATES-DUNELLON			2	100%	2
CELERION			2	100%	2
GEISINGER MEDICAL CENTER		2			2
MEMORIAL SLOAN KETTERING CANCER CENTER		1	1	50%	2
BAYFRONT MEDICAL			2	100%	2
FLORIDA MEDICAL CLINIC PA		2			2
NEW YORK STATE ELR - LONG ISLAND JEWISH VALLEY STREAM		2			2
RICHMOND UNIVERSITY MEDICAL CENTER		1	1	50%	2
ST JOSEPHS CHILDRENS HOSPITAL OUTREACH			2	100%	2
ALTRU DIAGNOSTICS INC			2	100%	2
GEORGIA DEPARTMENT OF PUBLIC HEALTH			2	100%	2
SHARP MEMORIAL HOSPITAL MICROBIOLOGY DEPT			2	100%	2
STEWARD ST ELIZABETH MEDICAL CENTER			2	100%	2
NORTHERN LIGHT LABORATORY			2	100%	2

Data through Sep 2, 2020 verified as of Sep 3, 2020 at 09:25 AM

Data in this report are provisional and subject to change.

Reporting lab	Inconclusive	Negative	Positive	Percent positive	Tota
BRITO MEDICAL CENTER			2	100%	2
NLC LABS			2	100%	2
NEW YORK STATE ELR - NEW YORK PRESBYTERIAN-LOWER MANHATTAN		2			2
THOMAS LANGLEY			2	100%	2
EXPRESS GENE MOLECULAR DIAGNOSTICS LABORATORY		1	1	50%	2
NORTH DAKOTA DEPT OF HEALTH MICROBIOLOGY			2	100%	2
THE UNIVERSITY OF VERMONT MEDICAL CENTER		2			2
MEDICAL CENTER AT OCEAN REEF		1	1	50%	2
ABSOLUTE HEALTH INTERNAL MED & PEDIATRICS		1	1	50%	2
JOHN D. ARCHBOLD MEM. HOSPITAL			2	100%	2
ADVANCED MEDICAL CARE			2	100%	2
LABCORP - BRANDON		2			2
GALEN BAYLOR EXTENSION		2			2
DYNACARE LABORATORIES			2	100%	2
LAB CORP PHOENIX			2	100%	2
CVS/PHARMACY #10373		2			2
SPARROW CENTRAL LAB			2	100%	2
MADISON COUNTY MEMORIAL HOSP		1	1	50%	2
ERIE COUNTY MEDICAL CTR CLINICAL LABS		2			2
ALLIANCE LABS @LRMC			2	100%	2
LAKEWOOD RANCH ER 24/7			2	100%	2
NEW YORK STATE ELR - COLUMBIA MEMORIAL HOSPITAL LABORATORY		2			2
CONSOLIDATED LABORATORY SERVICES			2	100%	2
MAILBOX DIAGNOSTICS		1	1	50%	2
LINCOLN DIAGNOSTIC LAB		2			2
BAPTIST HEALTH URGENT CARE AT KENDALL LAKES			2	100%	2
PRECISION DIAGNOSTIC INC		2			2
ALVERNO CLINICAL LABORATORIES			2	100%	2
EXECUTIVE MEDICAL SERVICES		2			2
ARNOLD PALMER HOSPITAL LABORATORY			2	100%	2
BIO-TECH CLINICAL LABORATORIES			2	100%	2
DEPARTMENT OF VETERANS AFFAIRS ORLANDO MEDICAL CENTER			2	100%	2
ST LUKES HOSPITAL			2	100%	2
VA COMMUNITY CLINIC			2	100%	2
BFT LAB			2	100%	2
VRL EUROFINS			2	100%	2
BIRMINGHAM VAMC		1	1	50%	2
ENGLEWOOD HOSPITAL AND MEDICAL CENTER			2	100%	2
NATIONWIDE LABORATORY SERVICES		1	1	50%	2
FLORIDA CLINICAL LABORATORY INC			2	100%	2
HEALTH FIRST IBM-UX			2	100%	2
PREMIER MEDICAL LABORATORY			2	100%	2
OMNICARE PHARMACY OF TEXAS 1		2			2
BAYLOR ESOTERIC AND MOLECULAR LAB			2	100%	2
ASCENSION ST VINCENT'S SOUTHSIDE			2	100%	2
MIDMICHIGAN MEDICAL CENTER			2	100%	2

Data through Sep 2, 2020 verified as of Sep 3, 2020 at 09:25 AM

Data in this report are provisional and subject to change.

Reporting lab	Inconclusive	Negative	Positive	Percent positive	Total
GUTHRIE MEDICAL GROUP LABORATORIES		2			2
DMH STEINHATCHEE FAMILY MEDICINE			2	100%	2
DEKALB MEDICAL CENTER LABORATORY			2	100%	2
LABCORP - PALM BEACH GARDENS			2	100%	2
MEDRITE			2	100%	2
TREASURE COAST COMMUNITY HEALTH			2	100%	2
BLOUNT MEMORIAL HOSPITAL		2			2
EMORY UNIVERSITY HOSPITAL			2	100%	2
CONEMAUGH MEMORIAL MEDICAL CENTER		2			2
COMPUNET CLINICAL LAB			2	100%	2
COLORADO DEPARTMENT OF HEALTH LABORATORY SERVICES DIVISION			2	100%	2
VIGILINT HEALTHCARE		1	1	50%	2
ST PETERSBURG PEDIATRICS-EAST BAY			2	100%	2
VAVA PARTNERS LLC		2			2
VIDANT MEDICAL CENTER			2	100%	2
SYLVAN NURSING			2	100%	2
Cleveland Clinic Weston			2	100%	2
CHILDREN'S MEDICAL CENTER			2	100%	2
MINUTECLINIC DIAGNOSTIC		1	1	50%	2
CORE BIO LABS		_	2	100%	2
MONROE COUNTY HOSPITAL		2	_		2
ST CHARLES HOSPITAL LABORATORY		2			2
MEDSTAR HARBOR HOSPITAL		_	2	100%	2
MEMORIAL HERMANN CONSOLIDATED LABORATORY SERVICES			2	100%	2
WALGREENS # 05818		2	_	100%	2
RUSH UNIVERSITY MEDICAL CENTER LABORATORY			2	100%	2
LABCORP - ORLANDO		1	1	50%	2
SANFORD REGIONAL HOSPITAL WORTHINGTON		2		3070	2
PTC LABORATORIES		2	2	100%	2
LABCORP - STUART		1	1	50%	2
UK HEALTHCARE		_	2	100%	2
PREMIER LABORATORY SERVICES, LLC			2	100%	2
UT MEMPHIS UNIVERSITY HEALTH SERVICES			2	100%	2
ST. JOSEPH REGIONAL MEDICAL CENTER			2	100%	2
CLINICAL LABORATORY SERVICES			2	100%	2
URGENT CARE TCMA			2	100%	
		1		50%	2
BROAD INSTITUTE CLINICAL SEQUENCING RESEARCH PLATFORM LABCORP PHOENIX		1	1 2	100%	2
COLLIER COUNTY HEALTH DEPT.			2	100%	2
SARASOTA MEMORIAL MEDICAL URGENT CARE CENTER		4	2	100%	2
JOHNSON CITY MEDICAL CLINIC		1	1	50%	2
RIVERVIEW MEDICAL CLINIC		2	^	4000/	2
OMNI			2	100%	2
SCDHEC BUREAU OF LABORATORIES			2	100%	2
SARNO EXTENDED HOURS		_	2	100%	2
ROCKEFELLER UNIVERSITY CLINICAL GENOMICS LABORATOR		2			2
QUEENS HOSPITAL CENTER		2			2

Data through Sep 2, 2020 verified as of Sep 3, 2020 at 09:25 AM

Data in this report are provisional and subject to change.

Reporting lab	Inconclusive	Negative	Positive	Percent positive	Tota
PRMG - EAST NAPLES			2	100%	2
MARSHFIELD LABORATORIES			2	100%	2
QUEST DIAGNOSTICS-OCALA-SW HIGHWAY 200		2			2
FELICIDAD MEDICAL CENTER			2	100%	2
QUEST DIAGNOSITCS INCORPORATED			2	100%	2
LABCORP - LEESBURG			2	100%	2
PHYSICIANS IMMEDIATE CARE AURORA			2	100%	2
WALGREENS # 03852		2			2
WALGREENS #07388		2			2
TALLAHASSEE MEMORIAL HEALTHCARE FAMILY MED RESIDENCY			2	100%	2
WHOLE CHILD PEDIATRICS			2	100%	2
CARL R DARNALL ARMY MEDICAL CENTER			2	100%	2
UC CORAL GABLES			2	100%	2
HELIX DIAGNOSTICS			2	100%	2
OHIO DEPARTMENT OF HEALTH LABORATORY		2			2
INDIANA STATE DEPARTMENT OF HEALTH			2	100%	2
NOT INDICATED			2	100%	2
UNIVERSITY OF WASHINGTON MEDICAL CENTER			2	100%	2
GRAND ST PAUL CVS		2			2
SOUTHEAST GEORGIA HEALTH SYSTEM			2	100%	2
VA HOSPITAL			2	100%	2
ACL LABORATORIES INDUSTRIAL TOXICOLOGY			2	100%	2
NEW YORK STATE DEPARTMENT OF HEALTH		1	1	50%	2
TRINITAS REGIONAL MEDICAL CENTER		1	1	50%	2
UNIVERSITY OF MARYLAND MEDICAL CENTER			2	100%	2
FLORIDA HEALTH CARE PLANS			2	100%	2
ONSLOW MEMORIAL HOSPITAL LABORATORY		2			2
ALABAMA DEPARTMENT OF PUBLIC HEALTH			2	100%	2
TITUSVILLE/ADVENT CENTRA CARE			2	100%	2
VERMONT DEPARTMENT OF HEALTH LABORATORY		1	1	50%	2
UNIVERSITY HOSPITAL			2	100%	2
LOWELL GENERAL HOSPITAL			2	100%	2
UNIVERSITY HOSPITAL OF BROOKLYN		2			2
ADVANCED URGENT CARE CENTER OF THE UPPER KEYS			2	100%	2
LEEESBURG REGIONAL MEDICAL CENTER		1	1	50%	2
NEW YORK STATE ELR - GLENS FALLS HOSPITAL DEPARTMENT OF PATHOLOGY		2			2
YORK HOSPITAL - LABORATORY			2	100%	2
NEW YORK STATE ELR - BELLEVUE HOSPITAL CENTER DEPARTMENT		2			2
FCHC (OB)-DARWIN SQUARE CTR.			2	100%	2
NEW YORK STATE ELR - AUBURN COMMUNITY HOSPITAL		2			2
OKLAHOMA STATE DEPARTMENT OF HEALTH-PUBLIC HEALTH LABORATORY			2	100%	2
UT SOUTHWESTERN MEDICAL CENTER			2	100%	2
LEGACY LABORATORY SERVICES			2	100%	2
PATHLINE			2	100%	2
LAHEY CLINIC MEDICAL CENTER			2	100%	2
LABCORP - OHIO			2	100%	2
					_

Data through Sep 2, 2020 verified as of Sep 3, 2020 at 09:25 AM

Data in this report are provisional and subject to change.

Reporting lab	Inconclusive	Negative	Positive	Percent positive	Tota
LABCORP SOUTH CHARLESTON			2	100%	2
VIRTUA MEMORIAL HOSPITAL BURLINGTON COUNTY			2	100%	2
NOVADX		2			2
NOVANT HEALTH GOHEALTH URGENT CARE-HARRISBURG			2	100%	2
EVERLYWELL		2			2
NEBRASKA MEDICAL CENTER			2	100%	2
SANTA MONICA CA-UCLA MC			1	100%	1
DOCTOR'S IN-HOUSE LAB/COMMUNITY HEALTH CENTERS OF PINELLAS – JOHNNIE R			1	100%	1
BAPTIST HEALTH MEDICAL CENTER			1	100%	1
WARD MEMORIAL HOSPITAL		1			1
CVS UT2297068CV SALT LAKE CITY		1			1
BASCOM PALMER-MICRO LAB			1	100%	1
WEST			1	100%	1
CRUC CMCH-COVID-19		1			1
WALKIN MEDICAL URGENT CARE,NEW CITY			1	100%	1
BARBARA O'REILLY MD PA		1			1
LabCorp L#09258090 M#09258105			1	100%	1
JS HEALTHCARE			1	100%	1
QUEST - HOUSTON LAB			1	100%	1
LABCORP - JACKSONVILLE			1	100%	1
BMC/JACSONVILLE		1			1
ADVENTHEALTH CENTRA CARE - KID'S CARE			1	100%	1
ADVANCED URGENT CARE OF MARATHON			1	100%	1
LABORATORY CORPORTATION OF AMERICA			1	100%	1
FIT4LIFE MEDICAL CENTER			1	100%	1
BEAUFORT MEMORIAL			1	100%	1
IGENEX INC		1			1
CHP COVID-19 (TX)			1	100%	1
COOPER HOSPITAL/UNIVERSITY MEDICAL		1	_		1
CLEVELAND CLINIC OHIO LABORATORIES		_	1	100%	1
ETHOS LABORATORIES		1	_		1
CAREWELL URGENT CARE FITCHBURG		_	1	100%	1
JEFFERSON WASHINGTON TOWNSHIP HOSPITAL		1	_		1
EXPRESS LAB LIVINGSTON		_	1	100%	1
ABBOTT NORTHWESTERN HOSPITAL LAB			1	100%	1
CLINICAL LABORATORY DEPARTMENT			1	100%	1
PATHOLOGY REFERENCE LAB LLC			1	100%	1
CHATSWORTH ASSISTED LIVING COMMUNITY AT PGA NATIONAL			1	100%	1
NORTHSIDE HOSPITAL DULUTH			1	100%	1
CENTRAL FLORIDA PEDIATRICS			1	100%	1
FALMOUTH BY THE SEA			1	100%	1
PRIMEX CLINICAL LABORATORIES INC			1	100%	1
NORTH SHORE MEDICAL CENTER - SALEM HOSPITAL			1	100%	1
PRACTICE MANAGEMENT OF AMERICA, INC.			1	100%	1
BAPTIST HEALTH URGENT CARE AT UNIVERSITY CENTRE			1	100%	1
UNIVERSITY OF MIAMI HEPATOLOGY DIAGNOSTIC LABORATORY			1	100%	1
UNIVERSITY OF MIANU REPAILS OF TRANSPORTED				100 /0	

Data through Sep 2, 2020 verified as of Sep 3, 2020 at 09:25 AM

Data in this report are provisional and subject to change.

Reporting lab	Inconclusive	Negative	Positive	Percent positive	Total
ONEIDA HEALTHCARE CENTER		1			1
UNIVERSITY OF BALTIMORE WASHINGTON MEDICAL CENTER			1	100%	1
UNC HOSPITAL/MCLENDON CLINICAL LABORATORIES			1	100%	1
BRISTOL REGINAL MEDICAL CENTER			1	100%	1
FLORIDA DEPARTMENT OF HEALTH IN MIAMI DADE COUNTY			1	100%	1
BIODORON LABORATORIES			1	100%	1
ADVENT HEALTH PRIMARY CARE AT OWASA			1	100%	1
UNIVERSITY OF MISSOURI HEALTHCARE			1	100%	1
GENOVA DIAGNOSTICS LABORATORY			1	100%	1
ADVANCED MEDICAL LABORATORIES (AML)			1	100%	1
DOCTOR'S WALK-IN CLINIC / QUEST DIAGNOSTICS			1	100%	1
DUKE HEALTH REGIONAL HOSPITAL			1	100%	1
DEPARTMENT OF PATHOLOGY ROME MEMORIAL		1			1
DHEC - S.C PUBLIC HEALTH LAB			1	100%	1
DE TAR HOSPITAL			1	100%	1
WALGREENS #10125		1			1
GIFFORD MEMORIAL HOSPITAL		1			1
NEW YORK STATE ELR - MONTEFIORE MEDICAL CENTER LABORATORIES - WEILER			1	100%	1
VA OUT PATIENT CENTER			1	100%	1
SPECTRUM LABORATORY			1	100%	1
ST. MARY MEDICAL CENTER		1			1
ADVENTHEALTH CARROLLWOOD			1	100%	1
ALABAMA REFERENCE LAB			1	100%	1
DALLAS MEDICAL CENTER			1	100%	1
SOUTH LAKE FAMILY HEALTH CENTER			1	100%	1
ELITE CARE			1	100%	1
SOUTHWEST REGIONAL PCR LABORATORY			1	100%	1
ATHENS LIMESTONE HOSPITAL		1			1
BLUEWATER TOXICOLOGY			1	100%	1
DSI LABORATORIES-NAPLES-7TH			1	100%	1
EDEN SPRINGS NURSING AND REHAB CENTER			1	100%	1
SMITH KLINE			1	100%	1
SHARON REGIONAL MEDICAL CENTER			1	100%	1
ALLIANCE LABORATORY SERVICES			1	100%	1
EDGAR PRICE FAMILY & CHILDREN HEALTHCARE CENTER			1	100%	1
WALGREENS #06961		1			1
ESOTERIC LAB			1	100%	1
FIRST CARE - MIDDLESBORO			1	100%	1
AFFILIATED LABORATORIES INC			1	100%	1
ADVENTIST HINSDALE HOSPITAL LABORATORY			1	100%	1
WEST KENDALL HOSPITAL			1	100%	1
BRANDON OUTREACH CLINIC			1	100%	1
BOSTON MEDICAL CENTER			1	100%	1
BROOKSVILLE REGIONAL HOSPITAL			1	100%	1
NORTH CAROLINA STATE LABORATORY OF PUBLIC HEALTH, SPECTRUM LAB NETWORK	(1	100%	1
NORTH RIVER FAMILY HEALTH CENTER			1	100%	1
UNK			1	100%	1

Data through Sep 2, 2020 verified as of Sep 3, 2020 at 09:25 AM

Data in this report are provisional and subject to change.

Reporting lab	Inconclusive	Negative	Positive	Percent positive	Total
DOTHAN PEDIATRIC CLINIC			1	100%	1
WEST VIRGINIA UNIVERSITY HOSPITALS			1	100%	1
RAPID CITY RUGENT CARE			1	100%	1
CVS/PHARMACY # 07762		1			1
BARDMOOR LABORATORY			1	100%	1
ECLRS			1	100%	1
BRANDON REGIONAL EMERGENCY CTR			1	100%	1
UT PATH			1	100%	1
UW HOSPITAL AND CLINICS			1	100%	1
ACCESSLAB		1			1
ADVENTHEALTH CENTRA CARE WINTER PARK			1	100%	1
BELLIN HEALTH LAB			1	100%	1
THE CHILDREN'S HOSPITAL OF PHILADELPHIA		1			1
BEAUMONT REFERENCE LABORATORY			1	100%	1
UNIVERSITY OF IOWA HOSPITALS & CLINICS			1	100%	1
UNKNOWN - MI			1	100%	1
APS-SUMMIT CARE PHARMACY, LLC DBA OMNICARE		1			1
VELOCITY CARE			1	100%	1
UT AUSTIN UNIVERSITY HEALTH SERVICES			1	100%	1
CAROMONT HEALTH			1	100%	1
VA GREATER LOS ANGELES HEALTH CARE SYSTEM			1	100%	1
SPRING HILL REGIONAL HOSPITAL			1	100%	1
DUKE UNIVERSITY POINT OF CARE TESTING PROGRAM			1	100%	1
ST. VINCENT HOSPITAL			1	100%	1
SUNY UPSTATE MEDICAL UNIVERSITY			1	100%	1
FLORIDA HOSPITAL WINTER GARDEN			1	100%	1
FHCP-ORANGE CITY			1	100%	1
CAREWELL JW - WORCESTER LNC			1	100%	1
Walker BaptistMedCtr			1	100%	1
VA OUTPATIENT CLINIC			1	100%	1
ORANGE COUNTY HEALTH DEPT			1	100%	1
MC DIAGNOSTIC OF CONNECTICUT PC #459		1			1
AMD			1	100%	1
AZALEA HEALTH			1	100%	1
BAPTIST ER TOWN CTR			1	100%	1
MEDICAL CENTER ENTERPRISE			1	100%	1
MEDSTAR HEALTH URGENT CARE			1	100%	1
NOVANT HEALTH PRESBYTERIAN			1	100%	1
MEDONE URGENT CARE			1	100%	1
AFFINITY URGENT CARE			1	100%	1
ADVENTHEALTH CENTRA CARE DELAND			1	100%	1
MARION COUNTY HEALTH DEPARTMENT			1	100%	1
PINNACLE DIALYSIS		1			1
ADVENTHEALTH MEDICAL GROUP INTERNAL MEDICINE AT WINTER HAVEN		_	1	100%	1
PRISMA HEALTH TUOMEY LABORATORY			1	100%	1
LAKE NONA MEDICAL SERVICES			1	100%	1
BERKSHIRE MEDICAL CENTER			1	100%	1

Data through Sep 2, 2020 verified as of Sep 3, 2020 at 09:25 AM

Data in this report are provisional and subject to change.

Reporting lab	Inconclusive	Negative	Positive	Percent positive	Tota
BAYSTATE MEDICAL CENTER			1	100%	1
ANGEL KIDS PEDIATRICS- NORMANDY LOCATION		1			1
MADISON COUNTY HEALTH DEPARTMENT		1			1
PEDIATRIC HEALTHCARE ALLIANCE			1	100%	1
PERDIDO URGENT CARE			1	100%	1
ASCENSION ST. MICHAEL'S HOSPITAL LAB			1	100%	1
BAYSHORE LABORATORY			1	100%	1
NEW YORK CITY DEPARTMENT OF HEALTH			1	100%	1
WALGREENS #03136		1			1
CQUENTIA NGS, LLC			1	100%	1
CEDARS-SINAI MEDICAL CENTER			1	100%	1
WALGREENS #05362		1			1
WALGREENS # 19866		1			1
CGH MEDICAL CENTER			1	100%	1
VALLEY HOSPITAL MEDICAL CENTER		1			1
Viracor Eurofins			1	100%	1
VITAE DIAGNOSTICS			1	100%	1
VISTA DEL SOL MED ASSOC		1			1
DOCS URGENT CARE			1	100%	1
EXCEL URGENT CARE OF NJ			1	100%	1
WALGREEN EASTERN CO, INC		1			1
WALGREENS #02798		1			1
CARENOW URGENT CARE - LAKE MARY			1	100%	1
WALGREENS #10275		1			1
MINUTECLINIC, LLC #08366		1			1
MORTON PLANT			1	100%	1
WILMINGTON VA MEDICAL CENTER			1	100%	1
CBC LAB			1	100%	1
VETERANS OUTPATIENT CLINIC			1	100%	1
CAROLINAS HEALTHCARE SYSTEM LAB			1	100%	1
TENNOVA HEALTHCARE - CLEVELAND			1	100%	1
VIVEX/UMTB BIOMEDICAL			1	100%	1
GENETIC ASSAYS INC			1	100%	1
TAMPA		1			1
VAIL VALLEY MEDICAL CENTER			1	100%	1
VA HOSPITAL PATH & LAB			1	100%	1
TEXAS MEDCLINIC			1	100%	1
THE WOLFF CENTER FOR CHILD & ADOLESCENT HEALTH			1	100%	1
SUNCOAST PATHOLOGY ASSOCIATES			1	100%	1
SONORA QUEST LABORATORIES			1	100%	1
SOUTHWEST FLORIDA DIVISION LAB			1	100%	1
SANFORD PGA CH BUFFALO RIDGE SPRINGS		1			1
SENTARA NORFOLK GENERAL HOSPITAL CENTRAL LAB			1	100%	1
SPRINGS MEDICAL LAB			1	100%	1
STANLY REGIONAL MEDICAL CENTER			1	100%	1
HARTFORD HOSPITAL ANCILLARY LAB		1			1
HACKENSACK UNIVERSITY MEDICAL CENTER		1			1

Data through Sep 2, 2020 verified as of Sep 3, 2020 at 09:25 AM

Data in this report are provisional and subject to change.

Reporting lab	Inconclusive	Negative	Positive	Percent positive	Tota
URGENT CARE WEST CLINIC			1	100%	1
UMASS MEMORIAL MEDICAL CENTER, INC		1			1
SV MOBILE HEALTH			1	100%	1
TEXAS DEPARTMENT OF STATE HEALTH SERVICES			1	100%	1
TENNESSEE DOH - KNOXVILLE			1	100%	1
State Lab Unspecifd			1	100%	1
URGENT CARE CLINIC OF LINCOLN			1	100%	1
SUMMIT LABORATORY			1	100%	1
UNIVERSITY LAB			1	100%	1
THE HEART HOSPITAL BAYLOR PLANO			1	100%	1
UNITED MEMORIAL MEDICAL CENTER			1	100%	1
UNITED LABORATORY SERVICE			1	100%	1
TIMPANOGOS REGIONAL HOSPITAL			1	100%	1
UPMC NORTHWEST HOSPITAL			1	100%	1
TITUSVILLE FAMILY PRACTICE			1	100%	1
TIEHH BIOTERRORISM RESPONSE LAB			1	100%	1
UNITED CLINICAL LABORATORIES			1	100%	1
TRUMAN MEDICAL CENTER - HOSPITAL HILL			1	100%	1
HORIZON MEDICAL CENTER			1	100%	1
MISSION HOSPITAL			1	100%	1
MISSOURI DEPARTMENT OF HEALTH AND SENIOR SERVICES - STATE PH LAB		1			1
MID FLORIDA CLINICAL LABORATORY			1	100%	1
MINUTECLINIC DIAGNOSTIC OF TEXAS		1			1
MILFORD REGIONAL HOSPITAL			1	100%	1
NEW GEN LABS			1	100%	1
MINUTECLINIC LLC			1	100%	1
NDX-CORE LAB			1	100%	1
MERITER LABORATORIES			1	100%	1
LARGO MEDICAL CENTER INDIAN ROCKS			1	100%	1
NORTH SHORE HEMATOLOGY-ONCOLOGY ASSOCIATES, PC		1			1
HEALTH NETWORK LABORATORIES		1			1
NORTHWEST FLORIDA CLINICAL LAB			1	100%	1
MERCY HEALTH LAB			1	100%	1
MERCY MEDICAL CENTER			1	100%	1
LAWRENCE GENERAL HOSPITAL			1	100%	1
MAGNOLIA PEDIATRICS			1	100%	1
MERCYONE DES MOINES MEDICAL CENTER			1	100%	1
LABCORP LAFAYETTE		1			1
LABCORP - HOLLYWOOD			1	100%	1
ORMC-ARDEN/EOI			1	100%	1
LIFELINK TRANSPLANT INSTITUTE LAB			1	100%	1
INSPIRIT SENIOR LIVING			1	100%	1
ILLINOIS DEPT OF PUBLIC HEALTH LABS			1	100%	1
LABCORP - DAYTONA BEACH			1	100%	1
PLANT CITY PEDIATRICS		1			1
LUCID DIAGNOSTICS LABS			1	100%	1
MEMORIAL HEALTH UNIVERSITY MEDICAL CENTER			1	100%	1

Data through Sep 2, 2020 verified as of Sep 3, 2020 at 09:25 AM

Data in this report are provisional and subject to change.

Reporting lab	Inconclusive	Negative	Positive	Percent positive	Tota
MDS PHARMA SERVICES		1			1
MERCY HEALTH—MUSKEGON		1			1
MERCY – NORTH IOWA			1	100%	1
MARINA DEL REY HOSPITAL LAB			1	100%	1
NORTON HEALTHCARE			1	100%	1
MD NOW URGENT CARE CENTER INC.			1	100%	1
MARYLAND DEPARTMENT OF HEALTH AND MENTAL HYGIENE			1	100%	1
ST VINCENT'S ST CLAIR HOSPITAL LABORATORY		1			1
SANFORD MOBILE LAB PGA TOUR		1			1
LABCORP KANSAS CITY			1	100%	1
RHODE ISLAND DEPARTMENT OF HEALTH			1	100%	1
LAKEVIEW REGIONAL HOSPITAL			1	100%	1
SKIPPACK MEDICAL LAB			1	100%	1
SMITH NORTHVIEW HOSPITAL LAB			1	100%	1
SCIENCE CARE			1	100%	1
SHANDS AT LAKE SHORE LAB			1	100%	1
LIBERTY HEALTH CENTER			1	100%	1
MINUTE CLINIC DIAGNOSTIC OF VIRGINIA		1			1
MEDICAL CLINIC OF HOUSTON			1	100%	1
MINUTECLINIC DIAGNOSTICS MEDICAL GROUP		1			1
MINUTECLINIC DIAGNOSTIC OF TEXAS, LLC #2580		1			1
MD 365 MEDICAL CARE PLLC		1			1
MARYLAND DEPARTMENT OF HEALTH AND MENTAL HYGIENE-LABORATORIES			1	100%	1
MEDCOMP SCIENCES, LLC			1	100%	1
PROGENESIS INC			1	100%	1
JACKSON MADISON CO. GEN. HOSPITAL			1	100%	1
VAULT HEALTH			1	100%	1
UNIVERSITY OF FLORIDA LAB-OUTPATIENT			1	100%	1
WALGREENS # 7308		1			1
VAULT MEDICAL SERVICES			1	100%	1
UTMB PATHOLOGY CLINICAL SERVICES LABORATORY			1	100%	1
URGENT CARE NEW SMYRNA BEACH			1	100%	1
UNIVERSITY OF MISSOURI HEALTH CARE			1	100%	1
UPSON REGIONAL MEDICAL CENTER			1	100%	1
UNIVERSITY HOSPITALS OF CLEVELAND			1	100%	1
SUNRISE DIAGNOSTIC LABORATORY			1	100%	1
TAMPA GENERAL MEDICAL GROUP LABORATORY HEALTHPARK			1	100%	1
ST CATHERINE HOSPITAL LABORATORY			1	100%	1
STARR COUNTY MEMORIAL HOSPITAL			1	100%	1
UNITED HEALTHCARE			1	100%	1
HARDIN MEMORIAL HOSPITAL - HEARTLAND PATHOLOGY CONSULTANTS			1	100%	1
HYDE PARK MEDICAL CENTER		1			1
HOUSTON HEALTH DEPARTMENT - BUREAU OF LABORATORY SERVICES			1	100%	1
PINELLAS PARK HEALTH CENTER - PINELLAS CHD			1	100%	1
LABCORP HOUSTON			1	100%	1
LAKEVIEW HEALTH SYSTEMS			1	100%	1

Data through Sep 2, 2020 verified as of Sep 3, 2020 at 09:25 AM

Data in this report are provisional and subject to change.

Reporting lab	Inconclusive	Negative	Positive	Percent positive	Tota
QUEST DIAGNOSTICS-WEST HILLS		1			1
PRORENATA LABS			1	100%	1
PRECISION DIAGNOSTICS INC - NJ		1			1
LEESBURG FAMILY MEDICINE		1			1
LOYOLA UNIVERSITY MEDICAL CENTER LABORATORY			1	100%	1
RIVIERA BEACH HEALTH CENTER LAB			1	100%	1
HAWAII DEPARTMENT OF HEALTH LAB			1	100%	1
SKY RIDGE MEDICAL CENTER - MICRO			1	100%	1
SPECTOR SCIENTIFIC LAB			1	100%	1
HARMONY CLINIC			1	100%	1
JERSEY SHORE MEDICAL CENTER		1			1
SAINT BARNABAS MEDICAL CENTER		1			1
SHAMRA MEDICAL LABORATORY			1	100%	1
IVAN, MAYA			1	100%	1
MEDICAL ARTS LABORATORY			1	100%	1
NEW YORK STATE ELR - ST BARNABAS HOSPITAL		1			1
NEW YORK STATE ELR - MERCY MEDICAL CENTER		1			1
PARADIGM LABORATORIES			1	100%	1
PARROTT MEDICAL CLINIC			1	100%	1
MUNSON MEDICAL CENTER			1	100%	1
MONTEFIORE NYACK HOSPITAL AFFILIATED LABORATORY		1			1
NAVAL MEDICAL CENTER			1	100%	1
PHYSICIANS IMMEDIATE CARE ELGIN			1	100%	1
OCEAN MEDICAL CENTER		1			1
MONTANA DEPARTMENT OF PUBLIC HEALTH & HUMAN SERVICES			1	100%	1
MPG JACKSONVILLE ATLANTIC BLVD		1			1
MID FLORIDA COMMUNITY SERVICES			1	100%	1
PATHGROUP LABS, LLC			1	100%	1
NEW YORK PRESBYTERIAN HOSPITAL			1	100%	1
NORDX			1	100%	1
Mt Sinai Aventura			1	100%	1
OSWEGO HOSPITAL LABORATORY		1			1
DELAWARE DIAGNOSTICS LABS			1	100%	1
EAST FL CORE LAB			1	100%	1
SOUTHERN OCEAN MEDICAL CENTER		1			1
CVS/PHARMACY #12000		1			1
FLORIDA CANCER SPECIALISTS AND RESEARCH			1	100%	1
SAINT JOSEPHS HOSPITAL OF ATLANTA			1	100%	1
SIGNATURE CARE MIDLAND			1	100%	1
SCRIPPS CLINIC MEDICAL			1	100%	1
ST. LUCIE COUNTY HEALTH DEPARTMENT		1	_		1
CHIEFLAND MEDICAL CENTER		_	1	100%	1
SYNAPSE ANALYTICAL LABS		1	_		1
CAREWELL URGENT CARE		_	1	100%	1
CATHOLIC HEALTH SYSTEM DEPT LABORATORY		1	_		1
CONEY ISLAND HOSPITAL		1			1
JOHEL IODINE HOULINE					

Data through Sep 2, 2020 verified as of Sep 3, 2020 at 09:25 AM

Data in this report are provisional and subject to change.

Reporting lab	Inconclusive	Negative	Positive	Percent positive	Tota
SUNY AT STONY BROOK			1	100%	1
CITRUS PARK			1	100%	1
SACRED HEART MEDICAL GROUP			1	100%	1
PARKWAY REGIONAL MEDICAL CENTER LAB			1	100%	1
AVERA ST. MARY'S HOSPITAL			1	100%	1
PATIENTS FIRST LAKE ELLA MEDICAL CENTER		1			1
AUSTIN REGIONAL CLINIC MICROBIOLOGY LAB			1	100%	1
OMNICARE PHARMACY OF TEXAS 1, LP		1			1
OHIO DEPARTMENT OF HEALTH			1	100%	1
BAPTIST HEALTH EXPRESS CARE AT KEY BISCAYNE			1	100%	1
BAYCARE MEDICAL GROUP			1	100%	1
PEACEHEALTH LABORATORIES			1	100%	1
ADVANCED LABORATORY SERVICES			1	100%	1
ALABAMA CLINICS			1	100%	1
FLORIDA DEPARTMENT OF HEALTH PALM BEACH COUNTY			1	100%	1
FLORIDA HOSPITAL LAB			1	100%	1
PORT ST LUCIE REHABILITATION AND HEALTHCARE			1	100%	1
PORT SAINT JOHN FAMILY PRACTICE			1	100%	1
ARKANSAS DEPARTMENT OF HEALTH			1	100%	1
POUDRE VALLEY HOSPITAL			1	100%	1
TMH EC NORTHEAST LABORATORY			1	100%	1
LABCORP-CRYSTAL RIVER			1	100%	1
FLORIDA HOSPITAL APOPKA			1	100%	1
EAST TENNESSEE STATE UNIVERSITY		1			1
ELMHURST MEMORIAL HOSPITAL			1	100%	1
ADVANCED MEDICAL GROUP			1	100%	1
ADVENTHEALTH CENTRA CARE - HUNTERS CREEK			1	100%	1
GRAND VIEW HOSPITAL			1	100%	1
ACCESS HEALTH CARE PHYSICIANS			1	100%	1
DOCTORS CLINICAL LABORATORY, INC			1	100%	1
CHARLOTTE CHD PORT CHARLOTTE		1			1
CLIFTON-FINE HOSPITAL LABORATORY		1			1
BEAUMONT HOSPITAL, GROSSE POINTE			1	100%	1
MHS LAB		1			1
Lourdes Hospital			1	100%	1
DERMDX, DIV OF AURORA DIAGNOSTICS/BERNHARDT LAB		1			1
COMMONWEALTH OF MASSACHUSETTS			1	100%	1
MCH PHYSICIANS GROUP			1	100%	1
AFC PATRIOT URGENT CARE			1	100%	1
WALGREENS #04417		1			1
VIRGINIA DEPT OF HEALTH OFFICE OF EPIDEMIOLOGY			1	100%	1
WASHINGTON STATE DEPARTMENT OF HEALTH PUBLIC HEALTH LABORATORIES			1	100%	1
WALGREENS #05398			1	100%	1
BLOOD SYSTEMS LABORATORIES			1	100%	1
CAH ACQUISITION COMPANY 11 LLC			1	100%	1
UW MEDICINE VIROLOGY LAB			1	100%	1
US LABORATORIES			1	100%	1

Data through Sep 2, 2020 verified as of Sep 3, 2020 at 09:25 AM

Data in this report are provisional and subject to change.

Reporting lab	Inconclusive	Negative	Positive	Percent positive	Total
WELLINGTON WEST 100176			1	100%	1
INDIAN RIVER CLINICAL LABORATORY, INC.		1			1
BAYCARE ALLIANT HOSPITAL			1	100%	1
INTERNATIONAL MEDICAL LABORATORY		1			1
INTERMOUNTAIN MEDICAL CENTER			1	100%	1
BAYFRONT HEALTH DADE CITY			1	100%	1
BAYLOR COLLEGE OF MEDICINE			1	100%	1
HEALTH ALLIANCE			1	100%	1
BAYCARE OUTREACH LAB			1	100%	1
BIOMERIEUX			1	100%	1
POINT OF CARE TESTING SITE			1	100%	1
POMONA VALLEY COMMUNITY HOSPITAL			1	100%	1
PENINSULA REGIONAL MED CTR LAB			1	100%	1
PHELPS HOSPITAL LABORATORY		1			1
REGIONAL MEDICAL LABORATORY			1	100%	1
REMISE OCCUPATIONAL HEALTH SOLUTIONS INC			1	100%	1
PRACTITIONERS IN MOTION			1	100%	1
PROPATH			1	100%	1
WELLNOW URGENT CARE		1			1
NORTHERN WESTCHESTER HOSPITAL LABORATORY		1			1
NOT GIVEN			1	100%	1
GAMMA HEALTHCARE, INC		1			1
GALVESTON COUNTY HEALTH DISTRICT			1	100%	1
WYOMING PUBLIC HEALTH LAB			1	100%	1
PEDIATRIC ASSOCIATES - JACKSONVILLE			1	100%	1
PALM SPRINGS GENERAL HOSPITAL			1	100%	1
PALOS COMMUNITY HOSPTAL LABORATORY			1	100%	1
SYNERGENE LABORATORY			1	100%	1
REFERENCE LABORATORY			1	100%	1
QUEST DIAGNOSTICS INC		1	_	10070	1
RIVERSIDE METHODIST HOSPITAL LAB		_	1	100%	1
ST.ELIZABETH HEALTH CENTER	1		_	100%	1
UNIVERSITY OF FLORIDA	_		1	100%	1
PEACHEALTH LABORATORIES		1	_	10070	1
UF KANAPAHA LAB BEAKER		1			1
UMASS MEMORIAL/MARLBORO HOSPITAL		_	1	100%	1
SOUTHEASTERN REGIONAL MEDICAL CENTER			1	100%	1
RHEA MEDICAL CENTER		1	Τ.	100/0	
RIDGEWOOD DIAGNOSTIC LABORATORY		T	1	100%	1
STEPHENS COUNTY HOSPITAL			1	100%	
RENOWN REGIONAL MEDICAL CENTER			1	100%	1 1
SCIENTIA DIAGNOSTICS			1	100%	1
SOFTLAB			1	100%	1
SEA LEVEL LABS			1	100%	
SJH					1
NORTH BROWARD MEDICAL CENTER			1	100%	1
		4	1	100%	1
HARLEM HOSPITAL CENTER		1			1

Data through Sep 2, 2020 verified as of Sep 3, 2020 at 09:25 AM

Data in this report are provisional and subject to change.

Reporting lab	Inconclusive	Negative	Positive	Percent positive	Total
HIGHLANDS CLINICAL LABORATORY			1	100%	1
GEORGETOWN URGENT CARE			1	100%	1
GREENTREE MEDICAL CENTER			1	100%	1
LEGACY ER & URGENT CARE - FRISCO WEST			1	100%	1
LABCORP-PORT ST.LUCIE		1			1
JOHN D. ARCHBOLD MEMORIAL HOSPITAL			1	100%	1
KANSAS DEPARTMENT OF HEALTH			1	100%	1
FLORIDA HOSPITAL ALTAMONTE			1	100%	1
CANDLER HOSPITAL			1	100%	1
CELEBRATION HOSPITAL			1	100%	1
Northwell Lab			1	100%	1
CALIFORNIA PUBLIC HEALTH LABORATORY			1	100%	1
COCOA BEACH/ADVENT CENTRA		1			1
DEPARTMENT OF HEALTH AND HUMAN SERVICES DIVISION OF BEHAVIORAL HEALTH		1			1
CENTRA CARE KIDS WINTER PARK			1	100%	1
CFCH - FROSTPROOF			1	100%	1
LATE HOURS URGENT CARE			1	100%	1
MONROE COUNTY HEALTH DEPARTMENT			1	100%	1
HANCOCK REGIONAL HOSPITAL		1			1
ISLAND COAST PEDIATRICS		1			1
INNOVATIVE HEALTH DIAGNOSTIC OF CALIFORNIA			1	100%	1
GSM OCED Subsection			1	100%	1
GEORGE SAFRAN MD PC		1			1
NAVAL BRANCH MEDICAL CLINIC			1	100%	1
GWINNETT MEDICAL CENTER			1	100%	1
JEFFERSON COUNTY HEALTH DEPARTMENT-MONTICELLO		1			1
MARCO ISLAND HOSPITAL INC D/B/A			1	100%	1
LABCORP - LADY LAKE			1	100%	1
LUMICO LIFE INSURANCE COMPANY		1			1
MAGNOLIA ADULT, LLC			1	100%	1
KENTUCKY CABINET FOR HEALTH AND FAMILY SERVICES			1	100%	1
MIAMI BEACH URGENT CARE			1	100%	1
MEYER PEDIATRICS			1	100%	1
KETTERING MEDICAL CENTER			1	100%	1
Total	37,273	5,642,186	820,290	13%	6,499,749