COVID-19: summary of persons monitored, persons tested, and cases

Data through Aug 31, 2020 verified as of Sep 1, 2020 at 09:25 AM

Data in this report are provisional and subject to change.

Monitored persons: people the Florida Department of Health was notified of for possible monitoring because they are a contact of a case, traveled from China, or were identified by the Centers for Disease Control and Prevention (CDC) as a part of a airline/ship contact investigation

Total reports	206,741
Total persons of high, medium, or unknown risk	203,080
High/medium/unknown risk still being monitored	13,669

Persons tested: includes PCR and antigen test results received by the Department of Health from the state public health laboratory (BPHL), as well as commercial and hospital laboratories

as commercial and nospital laboratories		
	Florida residents	Non-Florida residents
Total tested	4,663,302	19,581
Positive	624,116	6,924
Negative	4,032,191	12,635
Inconclusive	6,995	22
Awaiting testing	3,430	29
Cumulative percent positivity (based on positive and negative results from	13.40%	35.40%
March 1 - present)	13.40%	33.40%

March 1 - present)

Cases: people with positive PCR or antigen test re	sult				
Total cases	631,040				
Florida residents	624,116				
Non-Florida residents	6,924				
Type of testing					
Florida residents	624,116				
Positive by BPHL/CDC	22,280				
Positive by commercial/hospital lab	601,836				
PCR positive	615,240				
Antigen positive	8,876				
Non-Florida residents	6,924				
Positive by BPHL/CDC	241				
Positive by commercial/hospital lab	6,683				
PCR positive	6,643				
Antigen positive	281				
Characteristics					
Florida residents hospitalized	38,859				
Florida resident deaths	11,374				
Non-Florida resident deaths	147				
Hospitalized counts include anyone who was hospitalized at some point during their illness. It does not reflect the number of people currently hospitalized.					
More information on deaths identified through death certificate data is					

Risk factors for Florida residents

Traveled	4,788
Contact with a known case	207,309
Traveled and contact with a known case	5,072
Neither	406,947
No travel and no contact	73,978
Travel is unknown	248,925
Contact is unknown	147,815
Contact is pending	168,758

available on the National Center for Health Statistics website at

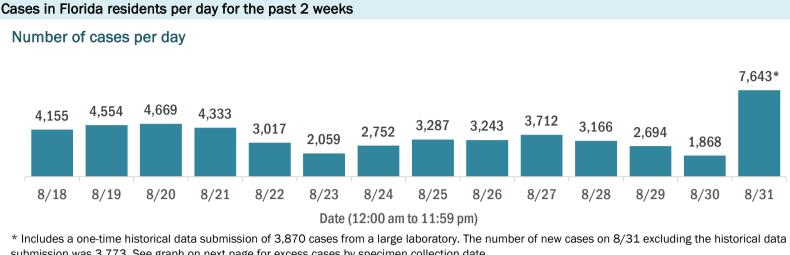
www.cdc.gov/nchs/nvss/vsrr/COVID19/index.htm.

Travel can be unknown and contact can be unknown or pending for the same case, these numbers will sum to more than the "neither" total.

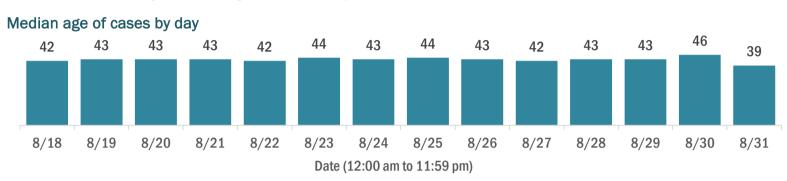
COVID-19: cases and laboratory testing over time

Data through Aug 31, 2020 verified as of Sep 1, 2020 at 09:25 AM

Data in this report are provisional and subject to change.



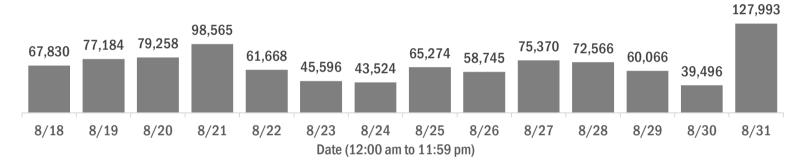
submission was 3,773. See graph on next page for excess cases by specimen collection date.



Laboratory testing for Florida residents over the past 2 weeks

Number of Florida residents tested per day

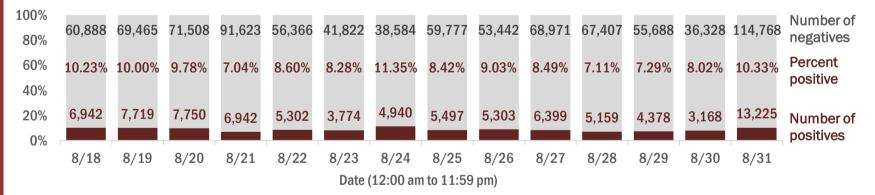
These counts include the number of people for whom the Department received PCR or antigen laboratory results by day. People tested on multiple days will be included for each day a new result was received. A person is only counted once for each day they are tested, regardless of whether multiple specimens are tested or multiple results are received.



Number and percent of Florida residents with positive test results

The percent of positive results ranged from 7.04% to 11.35% over the past 2 weeks and was 10.33% yesterday.

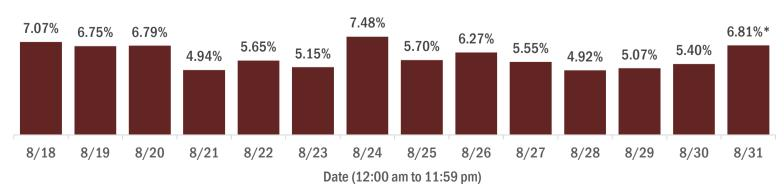
These counts include the number of people for whom the Department received PCR or antigen laboratory results by day. People tested on multiple days will be included for each day a new result was received. A person is only counted once for each day they are tested, regardless of whether multiple specimens are tested or multiple results are received. If a person has a positive specimen and a negative specimen in the same day, only the positive result is counted.



Percent positivity for new cases in Florida residents

The percent of positive results ranged from 4.92% to 7.48% over the past 2 weeks and was 6.81% yesterday.

This percent is the number of people who test PCR- or antigen-positive for the first time divided by all the people tested that day, excluding people who have previously tested positive.

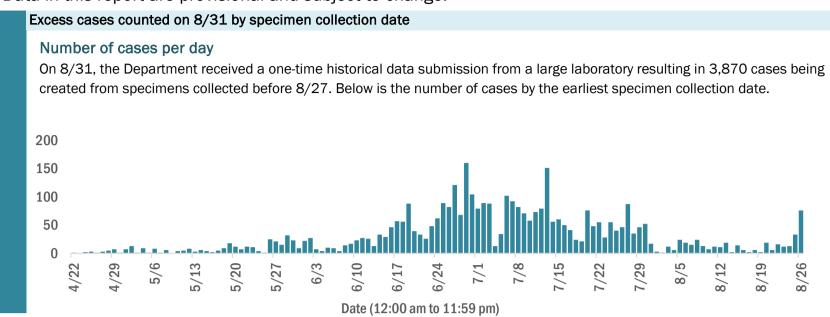


^{*} Includes a one-time historical data submission from a large laboratory. The percent positivity on 8/31 excluding the historical data submission was 5.89%. See graph on next page for excess cases by specimen collection date.

COVID-19: cases and laboratory testing over time

Data through Aug 31, 2020 verified as of Sep 1, 2020 at 09:25 AM

Data in this report are provisional and subject to change.



Data through Aug 31, 2020 verified as of Sep 1, 2020 at 09:25 AM

Data in this report are provisional and subject to change.

Age group	Cases		Hospitaliz	ations	Dea	ths
0-4 years	10,645	2%	245	1%	0	0%
5-14 years	25,839	4%	220	1%	4	0%
15-24 years	93,056	15%	980	3%	27	0%
25-34 years	117,306	19%	2,220	6%	75	1%
35-44 years	102,211	16%	3,360	9%	211	2%
45-54 years	100,026	16%	4,960	13%	474	4%
55-64 years	81,696	13%	6,887	18%	1,223	11%
65-74 years	47,546	8%	7,596	20%	2,392	21%
75-84 years	27,413	4%	7,113	18%	3,311	29%
85+ years	16,084	3%	5,272	14%	3,657	32%
Unknown	2,294	0%	6	0%	0	0%
Total	624,116		38,859		11,374	

Gender	Cases	
Female	319,172	51%
Male	300,711	48%
Unknown	4,233	1%
Total	624,116	

Ethnicity	Cases	Cases		Hospitalizations		hs
Hispanic	178,795	29%	11,702	30%	2,846	25%
Non-Hispanic	236,722	38%	24,634	63%	7,415	65%
Unknown	208,599	33%	2,523	6%	1,113	10%
Total	624,116		38,859		11,374	

Race and ethnicity	Cases		Hospitali	zations	Dea	ths
White	264,331	42%	23,305	60%	7,635	67%
Hispanic	117,179	19%	8,246	21%	2,202	19%
Non-Hispanic	126,384	20%	14,150	36%	4,976	44%
Unknown	20,768	3%	909	2%	457	4%
Black	96,966	16%	9,381	24%	2,208	19%
Hispanic	4,521	1%	404	1%	77	1%
Non-Hispanic	82,822	13%	8,674	22%	2,034	18%
Unknown	9,623	2%	303	1%	97	1%
Other race	80,675	13%	4,691	12%	945	8%
Hispanic	41,189	7%	2,720	7%	471	4%
Non-Hispanic	24,072	4%	1,690	4%	364	3%
Unknown	15,414	2%	281	1%	110	1%
Unknown race	182,144	29%	1,482	4%	586	5%
Hispanic	15,906	3%	332	1%	96	1%
Non-Hispanic	3,444	1%	120	0%	41	0%
Unknown	162,794	26%	1,030	3%	449	4%
Total	624,116		38,859		11,374	

Hospitalization counts include anyone who was hospitalized at some point during their illness. It does not reflect the number of people currently hospitalized. **Other race** includes any person with a race of American Indian/Alaskan native, Asian, native Hawaiian/Pacific Islander, or other.

COVID-19: deaths in Florida residents and staff of long-term care facilities

Data through Aug 31, 2020 verified as of Sep 1, 2020 at 09:25 AM

Data in this report are provisional and subject to change.

For current cases in residents or staff of long-term care facilities, please visit: https://floridahealthcovid19.gov/

	icolacitic of otali of loi	ig torrir oaro r	domado, picado vi					
County	Deaths		County	Deaths		County	Deaths	
Dade	714	15%	Jackson	53	1%	Gilchrist	7	0%
Palm Beach	485	10%	Lake	53	1%	Okeechobee	7	0%
Pinellas	462	10%	Clay	44	1%	Calhoun	6	0%
Broward	356	7%	Suwannee	43	1%	Nassau	6	0%
Hillsborough	261	5%	Osceola	42	1%	Lafayette	5	0%
Polk	235	5%	Okaloosa	39	1%	Jefferson	4	0%
Lee	229	5%	Hernando	35	1%	Baker	3	0%
Brevard	131	3%	St. Johns	27	1%	Taylor	3	0%
Manatee	122	3%	Highlands	22	0%	Bradford	2	0%
St. Lucie	121	3%	Hendry	19	0%	Hardee	2	0%
Sarasota	119	3%	Bay	18	0%	Holmes	2	0%
Seminole	116	2%	Citrus	18	0%	Desoto	1	0%
Duval	108	2%	Alachua	15	0%	Flagler	1	0%
Volusia	102	2%	Sumter	15	0%	Gulf	1	0%
Escambia	89	2%	Leon	13	0%	Levy	1	0%
Orange	88	2%	Walton	13	0%	Monroe	1	0%
Pasco	86	2%	Columbia	12	0%	Total	4,759	
Marion	85	2%	Putnam	12	0%			
Collier	81	2%	Washington	12	0%			
Martin	74	2%	Santa Rosa	11	0%			
Charlotte	56	1%	Madison	9	0%			
Indian River	54	1%	Gadsden	8	0%			

Note: cases are summarized by the county of usual residence. Residents and staff may be cases associated with facilities that are not in their county of usual residence, resulting in cases being included below for counties that do not have facilities with known cases.

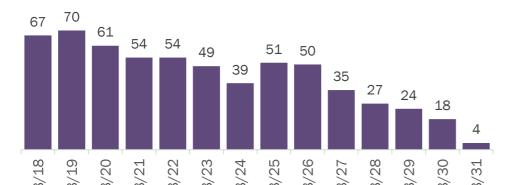
COVID-19: cases in Florida residents who have died

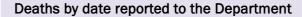
Data through Aug 31, 2020 verified as of Sep 1, 2020 at 09:25 AM

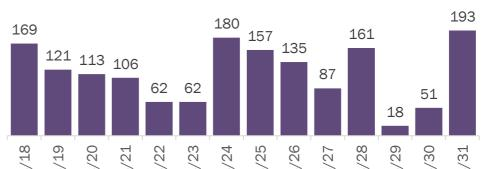
Data in this report are provisional and subject to change.

Demographics for all identified COVID-19 deaths: 11,374

Deaths by date of death





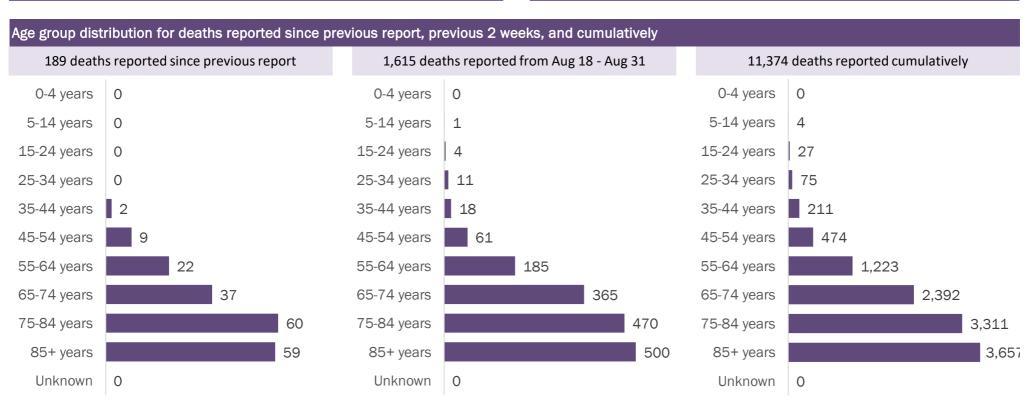


Median age: 7	9 years			
Age group	Deaths	Cases	Case fatality rate	Mortality rate per 100,000 population
0-4 years	0	10,645	0.0%	0.0
5-14 years	4	25,839	0.0%	0.2
15-24 years	27	93,056	0.0%	1.1
25-34 years	75	117,306	0.1%	2.6
35-44 years	211	102,211	0.2%	8.1
45-54 years	474	100,026	0.5%	17.0
55-64 years	1,223	81,696	1.5%	42.3
65-74 years	2,392	47,546	5.0%	98.6
75-84 years	3,311	27,413	12.1%	235.8
85+ years	3,657	16,084	22.7%	633.2
Unknown	0	2,294	0.0%	
Total	11,374	624,116	1.8%	52.7

				Mortality rate per
			Case fatality	100,000
Race	Deaths	Cases	rate	population
White	7,635	264,331	2.9%	45.7
Black	2,208	96,966	2.3%	60.4
Other	945	80,675	1.2%	75.9
Unknown	586	182,144	0.3%	
Total	11,374	624,116	1.8%	52.7

Gender	Deaths	Cases	Case fatality rate	Mortality rate per 100,000 population
Female	5,049	319,172	1.6%	45.7
Male	6,313	300,711	2.1%	59.8
Unknown	12	4,233	0.3%	
Total	11,374	624,116	1.8%	52.7

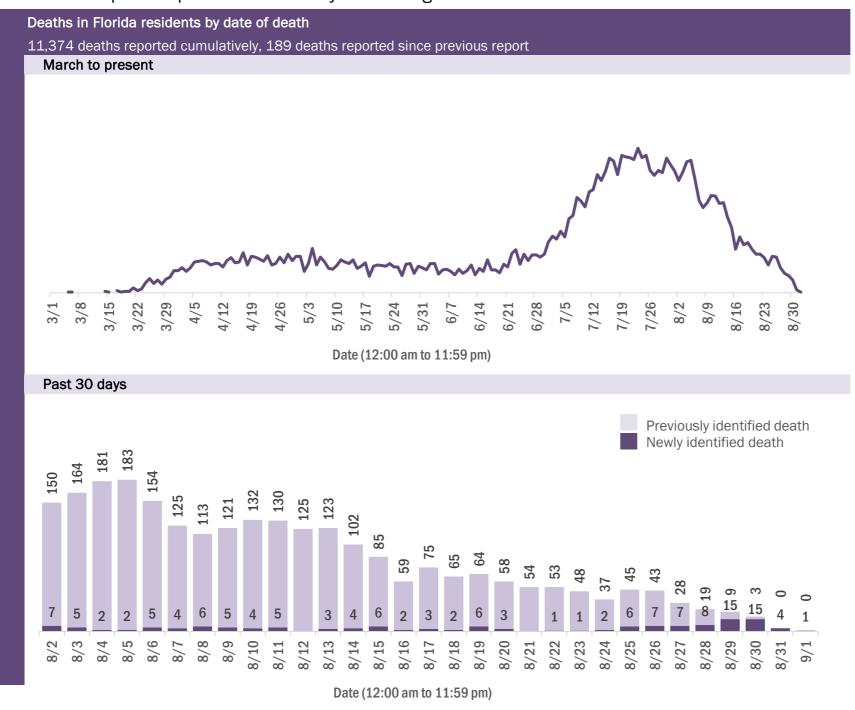
Ethnicity	Deaths	Cases	Case fatality rate	Mortality rate per 100,000 population
Hispanic	2,846	178,795	1.6%	50.1
Non-Hispanic	7,415	236,722	3.1%	46.6
Unknown	1,113	208,599	0.5%	
Total	11,374	624,116	1.8%	52.7



COVID-19: cases in Florida residents who have died

Data through Aug 31, 2020 verified as of Sep 1, 2020 at 09:25 AM

Data in this report are provisional and subject to change.



COVID-19: characteristics of 631,040 cases

Data through Aug 31, 2020 verified as of Sep 1, 2020 at 09:25 AM

Data in this report are provisional and subject to change.

Tables below include cases in Florida residents and non-Florida residents.

All 67 Florida counties have cases:

			Non-FL	Total	FL	FL
County	FL resident cases		resident	Total	resident	death
			cases	cases	deaths	rate
Dade	157,843	25%	1,216	159,059	2,537	1.6%
Broward	71,673	11%	572	72,245	1,187	1.7%
Palm Beach	42,021	7%	366	42,387	1,128	2.7%
Hillsborough	37,293	6%	165	37,458	551	1.5%
Orange	35,984	6%	416	36,400	378	1.1%
Duval	26,404	4%	279	26,683	259	1.0%
Pinellas	19,878	3%	148	20,026	663	3.3%
Lee	18,516	3%	308	18,824	426	2.3%
Polk	17,101	3%	58	17,159	447	2.6%
Collier	11,691	2%	105	11,796	177	1.5%
Osceola	11,172	2%	88	11,260	129	1.2%
Escambia	10,247	2%	1,009	11,256	188	1.8%
Manatee	10,381	2%	109	10,490	260	2.5%
Volusia	9,352	1%	65	9,417	190	2.0%
Marion	8,569	1%	13	8,582	187	2.2%
Seminole	8,141	1%	32	8,173	173	2.1%
Pasco	8,083	1%	52	8,135	180	2.2%
Brevard	7,356	1%	22	7,378	210	2.9%
Sarasota	7,177	1%	62	7,239	204	2.8%
St. Lucie	7,094	1%	26	7,120	236	3.3%
Lake	6,498	1%	40	6,538	118	1.8%
Leon	6,317	1%	158	6,475	35	0.6%
Bay	5,315	1%	84	5,399	79	1.5%
Alachua	5,186	1%	65	5,251	33	0.6%
Santa Rosa	4,671	1%	43	4,714	57	1.2%
Martin	4,503	1%	30	4,533	118	2.6%
St. Johns	4,320	1%	69	4,389	59	1.4%
Okaloosa	4,171	1%	28	4,199	77	1.8%
Clay	4,141	1%	14	4,155	77	1.9%
Columbia	3,366	1%	13	3,379	38	1.1%
Indian River	2,839	0%	19	2,858	102	3.6%
Charlotte	2,707	0%	6	2,713	112	4.1%
Hernando	2,668	0%	17	2,685	85	3.2%
Suwannee	2,438	0%	17	2,455	60	2.5%
Jackson	2,363	0%	22	2,385	66	2.8%

			Non-FL	Total	FL	FL
County	FL resident	t cases	resident	cases	resident	death
			cases	- Cu3C3	deaths	rate
Gadsden	2,353	0%	8	2,361	31	1.3%
Citrus	2,117	0%	7	2,124	59	2.8%
Hendry	1,977	0%	2	1,979	39	2.0%
Sumter	1,872	0%	9	1,881	53	2.8%
Highlands	1,830	0%	8	1,838	67	3.7%
Putnam	1,788	0%	2	1,790	38	2.1%
Monroe	1,714	0%	29	1,743	16	0.9%
Nassau	1,619	0%	109	1,728	20	1.2%
Walton	1,524	0%	138	1,662	20	1.3%
Desoto	1,490	0%	3	1,493	22	1.5%
Flagler	1,310	0%	13	1,323	15	1.1%
Okeechobee	1,244	0%	4	1,248	15	1.2%
Taylor	1,205	0%	3	1,208	9	0.7%
Lafayette	1,204	0%	0	1,204	10	0.8%
Baker	1,164	0%	0	1,164	6	0.5%
Hardee	1,097	0%	7	1,104	9	0.8%
Unknown	256	0%	771	1,027	0	0.0%
Washington	998	0%	11	1,009	16	1.6%
Levy	917	0%	4	921	6	0.7%
Wakulla	890	0%	6	896	7	0.8%
Madison	863	0%	14	877	15	1.7%
Gulf	817	0%	10	827	12	1.5%
Bradford	753	0%	0	753	5	0.7%
Dixie	734	0%	1	735	4	0.5%
Hamilton	698	0%	5	703	6	0.9%
Holmes	629	0%	11	640	5	0.8%
Union	603	0%	0	603	5	0.8%
Calhoun	570	0%	1	571	9	1.6%
Franklin	545	0%	4	549	3	0.6%
Jefferson	494	0%	8	502	6	1.2%
Gilchrist	468	0%	0	468	10	2.1%
Glades	458	0%	0	458	3	0.7%
Liberty	436	0%	0	436	7	1.6%
Total	624,116		6,924	631,040	11,374	1.8%

Data through Aug 31, 2020 verified as of Sep 1, 2020 at 09:25 AM

Data in this report are provisional and subject to change.

City and county	Cases
Miami, Dade	93,590
Orlando, Orange	27,004
Jacksonville, Duval	24,632
Hialeah, Dade	22,753
Tampa, Hillsborough	22,324
Fort Lauderdale, Broward	15,761
Hollywood, Broward	13,678
Homestead, Dade	10,586
West Palm Beach, Palm Beach	10,573
Kissimmee, Osceola	8,969 8,629
Naples, Collier Pompano Beach, Broward	8,300
Pensacola, Escambia	8,228
Saint Petersburg, Pinellas	8,110
Fort Myers, Lee	7,662
Bradenton, Manatee	7,105
Ocala, Marion	6,763
Tallahassee, Leon	6,111
Boca Raton, Palm Beach	5,850
Lake Worth, Palm Beach	5,825
Lakeland, Polk	5,514
Sarasota, Sarasota	5,190
Miramar, Broward	4,622
Cape Coral, Lee	4,342
Port Saint Lucie, St. Lucie	4,178
Gainesville, Alachua	4,173
Miami Gardens, Dade	4,020
Clearwater, Pinellas	3,967
Boynton Beach, Palm Beach	3,770
Lehigh Acres, Lee	3,693
Miami Beach, Dade	3,559
Panama City, Bay	3,451
Winter Haven, Polk	3,312
Coral Springs, Broward	3,202
Lake City, Columbia	3,190
Delray Beach, Palm Beach	2,894
Sunrise, Broward	2,655
Davie, Broward	2,628
Fort Pierce, St. Lucie	2,548
Milton, Santa Rosa	2,546
Missing, Broward	2,466
Brandon, Hillsborough	2,428
Opa Locka, Dade	2,416
Plant City, Hillsborough	2,399
Riverview, Hillsborough	2,397
Saint Augustine, St. Johns	2,323
Doral, Dade	2,315
Apopka, Orange	2,287
Immokalee, Collier	2,259
Melbourne, Brevard	2,175
Stuart, Martin	2,127
Largo, Pinellas	2,102
Daytona Beach, Volusia	2,092
North Miami Beach, Dade Live Oak, Suwannee	2,088
,	2,055
Plantation, Broward	2,036
Vero Beach, Indian River Sanford, Seminole	2,013 2,000
Deerfield Beach, Broward	2,000 1,974
Decinera Deach, Droward	1,914

Data through Aug 31, 2020 verified as of Sep 1, 2020 at 09:25 AM

Data in this report are provisional and subject to change.

City and county	Cases
Tamarac, Broward	1,967
Miami Lakes, Dade	1,922
Saint Cloud, Osceola	1,864
Jupiter, Palm Beach	1,858
Orange Park, Clay	1,837
New Port Richey, Pasco	1,783
Deltona, Volusia	1,723
Coral Gables, Dade	1,693
Weston, Broward	1,666
Clermont, Lake	1,647
Margate, Broward	1,604
Palm Bay, Brevard	1,588
Lake Worth Beach, Palm Beach	1,547
Palmetto, Manatee	1,537
Deland, Volusia	1,478
Missing, Dade	1,474
Fort Walton Beach, Okaloosa	1,469
Spring Hill, Hernando	1,428
Coconut Creek, Broward	1,407
North Lauderdale, Broward	1,395
Port Charlotte, Charlotte	1,387
Cutler Ridge, Dade	1,367
Hallandale, Broward	1,364
Palm Beach Gardens, Palm Beach	1,357
Haines City, Polk	1,336
Davenport, Polk	1,334
Altamonte Springs, Seminole	1,320
Arcadia, Desoto	1,317
Winter Garden, Orange	1,309
Winter Park, Orange	1,288
Ocoee, Orange	1,285
Oviedo, Seminole	1,246
Bonita Springs, Lee	1,213
Okeechobee, Okeechobee	1,186
Mayo, Lafayette	1,173
Quincy, Gadsden	1,159
North Miami, Dade	1,149
Wesley Chapel, Pasco	1,135
Wellington, Palm Beach	1,135
Land O Lakes, Pasco	1,131
Royal Palm Beach, Palm Beach	1,129
Palm Harbor, Pinellas	1,117
Oakland Park, Broward	1,103
Perry, Taylor	1,097
Ruskin, Hillsborough	1,073
Leesburg, Lake	1,065
Clewiston, Hendry	1,031
Punta Gorda, Charlotte	1,028
Valrico, Hillsborough	1,028
Pinellas Park, Pinellas	1,021
Lutz, Hillsborough	1,003
Palm Coast, Flagler	996
Pembroke Pines, Broward	978
Indiantown, Martin	955
Longwood, Seminole	954
Seminole, Pinellas	941
Missing, Palm Beach	940
Middleburg, Clay	938
Belle Glade, Palm Beach	920
20.10 diado, i dilli bodoli	520

Data through Aug 31, 2020 verified as of Sep 1, 2020 at 09:25 AM

Data in this report are provisional and subject to change.

City and county	Cases
Century, Escambia	917
Brooksville, Hernando	911
Wimauma, Hillsborough	880
North Port, Sarasota	865
Florida City, Dade	854
Palatka, Putnam	851
Crestview, Okaloosa	845
Ormond Beach, Volusia	828
Lynn Haven, Bay	826
Casselberry, Seminole	822
Windermere, Orange	816
Bartow, Polk	815
Carol City, Dade	797
Key West, Monroe	791
Cantonment, Escambia	791
Cocoa, Brevard	788
Kissimmee, Polk	779
Sebring, Highlands	776
Chipley, Washington	771
Auburndale, Polk	770 764
Jacksonville Beach, Duval	764
Graceville, Jackson	742
Lake Mary, Seminole Crawfordville, Wakulla	731
North Fort Myers, Lee	708
Dade City, Pasco	703
Tavares, Lake	701
Crossings, Dade	702
Zephyrhills, Pasco	688
Port Orange, Volusia	687
Hudson, Pasco	685
Gulf Breeze, Santa Rosa	682
Lake Wales, Polk	682
Panama City Beach, Bay	671
Aventura, Dade	669
Port Richey, Pasco	652
Sanderson, Baker	638
Labelle, Hendry	635
Marianna, Jackson	627
Winter Springs, Seminole	624
Loxahatchee, Palm Beach	623
Venice, Sarasota	614
Fernandina Beach, Nassau	604
Tarpon Springs, Pinellas	604
Riviera Beach, Palm Beach	593
Seffner, Hillsborough	587
Navarre, Santa Rosa	583
Mulberry, Polk	583
Cooper City, Broward	577 571
Merritt Island, Brevard Starke, Bradford	571 569
Sarasota, Manatee	562
Saint Johns, St. Johns	560
Avon Park, Highlands	555
Fleming Island, Clay	555
Maitland, Orange	554
Destin, Okaloosa	552
Orange City, Volusia	549
Palm City, Martin	538
2.3,	300

Data through Aug 31, 2020 verified as of Sep 1, 2020 at 09:25 AM

Data in this report are provisional and subject to change.

City and county	Cases
Holiday, Pasco	538
Eustis, Lake	535
Green Cove Springs, Clay	535
Everglades National Park, Dade	533
Ponte Vedra Beach, St. Johns	528
Defuniak Springs, Walton	522
South Bay, Palm Beach	520
Missing, Collier	519
Niceville, Okaloosa	514
Madison, Madison	514
Santa Rosa Beach, Walton	513
Inverness, Citrus	512
The Villages, Sumter	505
Wauchula, Hardee	496
Dunedin, Pinellas	494
Dover, Hillsborough	493
Titusville, Brevard	484
Dania, Broward	484
Mount Dora, Lake	477
New Smyrna Beach, Volusia	475
Key Biscayne, Dade	475
Missing, Hillsborough	471
Jasper, Hamilton	469
Bonifay, Holmes	466
Coconut Grove, Dade	465
Gibsonton, Hillsborough	464
Wewahitchka, Gulf	461
Havana, Gadsden	458
Parrish, Manatee	458
Lake Butler, Union	458
Groveland, Lake	456
Rockledge, Brevard	455
Lantana, Palm Beach	448
Parkland, Broward	447
Pahokee, Palm Beach	444
Cross City, Dixie	441
Estero, Lee	440
Monticello, Jefferson	439
Missing, Orange	435
Missing, Duval	432
Hobe Sound, Martin	430
Biscayne Park, Dade	430
El Portal, Dade	427
Moore Haven, Glades	423
Odessa, Hillsborough	410
South Miami, Dade	403
Fellsmere, Indian River	395
Lauderdale Lakes, Broward	389
Pinecrest, Dade	388
Crescent City, Putnam	380
Pace, Santa Rosa	369
Palm Springs, Palm Beach	365
Blountstown, Calhoun	365
Sun City Center, Hillsborough	362
Debary, Volusia	360
Carrabelle, Franklin	359
Lithia, Hillsborough	354
Oldsmar, Pinellas	
Missing, St. Lucie	352 352
ivilooilig, ot. Lucie	302

Data through Aug 31, 2020 verified as of Sep 1, 2020 at 09:25 AM

Data in this report are provisional and subject to change.

, ,	
City and county	Cases
Bristol, Liberty	352
Atlantic Beach, Duval	352
Polk City, Polk	351
Wildwood, Sumter	350
Missing, Pasco	349
Coral, Dade	345
Chattahoochee, Gadsden	342
Summerfield, Marion	341
Lauderhill, Broward	340
Missing, Polk	336
Missing, Santa Rosa	335
Alachua, Alachua	334
North Palm Beach, Palm Beach	333
Yulee, Nassau	322
Frostproof, Polk	320
Macclenny, Baker	318
Apollo Beach, Hillsborough	318
Belleview, Marion	317
Missing, St. Johns	314
South Miami Heights, Dade	310
Uleta, Dade	309
Williston, Levy	299
Crystal River, Citrus	298
Lake Placid, Highlands	296
Ellenton, Manatee	291
Coleman, Sumter	291
Fort Meade, Polk	282
Dunnellon, Marion	278
Callahan, Nassau	278
Wilton Manors, Broward	277
Sebastian, Indian River	277
Trenton, Gilchrist	274
Bowling Green, Hardee	273
Bushnell, Sumter	272
Safety Harbor, Pinellas	271
Ponte Vedra, St. Johns	270
Missing, Hendry	267
Homosassa, Citrus	267
Jensen Beach, Martin	248
Port Saint Joe, Gulf	247
Sneads, Jackson	247
Lady Lake, Lake	245
Chiefland, Levy	245
Key Largo, Monroe	244
Old Town, Dixie	243
Missing, Citrus	237
Newberry, Alachua	237
Malone, Jackson	232
Missing, Volusia	232
Hilliard, Nassau	228
Kendall, Dade	219
Mary Esther, Okaloosa	219
Missing, Hernando	215
Mascotte, Lake	214
Palmetto Bay, Dade	212
Missing, Marion	211
Edgewater, Volusia	210
Olympia Heights, Dade	209
Shalimar, Okaloosa	205

Data through Aug 31, 2020 verified as of Sep 1, 2020 at 09:25 AM

Data in this report are provisional and subject to change.

City and county	Cases
Missing, Osceola	203
Southwest Ranches, Broward	
Lecanto, Citrus	202 202
Freeport, Walton Lake Alfred, Polk	198
Missing, Brevard	194
<u> </u>	194
Thonotosassa, Hillsborough	194
Missing, Hardee Missing, Madison	194
Beverly Hills, Citrus	185
Sweetwater, Dade	185
Missing, Highlands	185
Marathon, Monroe	183
Missing, Seminole	182
Minneola, Lake	181
Bronson, Levy	177
Marco Island, Collier	176
Jacksonville, St. Johns	174
Spring Hill, Pasco	173
Satellite Beach, Brevard	168
West Melbourne, Brevard	163
Citra, Marion	162
Missing, Martin	160
Missing, Monroe	158
Fisher Island, Dade	158
Pierson, Volusia	157
Cocoa Beach, Brevard	157
Myakka City, Manatee	156
Belle Isle, Orange	156
Neptune Beach, Duval	154
Fort White, Columbia	153
Keystone Heights, Clay	153
Sorrento, Lake	153
Missing, Sarasota	152
Dunnellon, Citrus	152
Nokomis, Sarasota	151
Midway, Gadsden	151
Missing, Desoto	147
Missing, Nassau	145
Clearwater Beach, Pinellas	145
Oakland, Orange	144
Lake Park, Palm Beach	144
Bell, Gilchrist	140
Missing, Indian River	140
Jennings, Hamilton	139
De Leon Springs, Volusia	138
Umatilla, Lake	138
Englewood, Charlotte	138
Missing, Pinellas	136
Gulfport, Pinellas	136
Medley, Dade	136
High Springs, Alachua	135
Cottondale, Jackson	135
Miramar Beach, Walton	133
Jay, Santa Rosa	133
Fruitland Park, Lake	132
Glen Saint Mary, Baker	132
Molino, Escambia	130
Holly Hill, Volusia	129
•	-

Data through Aug 31, 2020 verified as of Sep 1, 2020 at 09:25 AM

Data in this report are provisional and subject to change.

City and county	Cases
Missing, Lake	129
Tavernier, Monroe	128
Missing, Unknown	127
Hernando, Citrus	126
Indialantic, Brevard	125
Palm Beach, Palm Beach	123
Missing, Okaloosa	122
Kenneth City, Pinellas	120
Zolfo Springs, Hardee	118
Bunnell, Flagler	118
Golden Beach, Dade	118
Silver Springs, Marion	116
Branford, Suwannee	116
Alva, Lee	115
Missing, Clay	112
Gretna, Gadsden	110
Englewood, Sarasota	110
Youngstown, Bay	109
Oxford, Sumter	109
East Palatka, Putnam	108
Edgewood, Orange	107
Missing, Gulf	106
Trinity, Pasco	104
Missing, Leon	103
South Daytona, Volusia	103
Tequesta, Palm Beach	103
Missing, Gadsden	101
Montverde, Lake	101
Missing, Wakulla	100
Weeki Wachee, Hernando	100
Missing, Levy	99
Missing, Flagler	97
Missing, Jackson	97
Flagler Beach, Flagler	96
South Pasadena, Pinellas	93
Raiford, Union	93
Eagle Lake, Polk	92
Ocklawaha, Marion	92
Altha, Calhoun	91
Archer, Alachua	91
Greenwood, Jackson	91
Haverhill, Palm Beach	88
Hawthorne, Alachua	88
Rotunda West, Charlotte	88
Baker, Okaloosa	87
Apalachicola, Franklin	87
Gotha, Orange	87
Missing, Washington	86
White Springs, Hamilton	86
Interlachen, Putnam	85
O Brien, Suwannee	84
Chuluota, Seminole	84
Fort Myers Beach, Lee	83
Mims, Brevard	83
Dundee, Polk	83
Webster, Sumter	81
Cape Canaveral, Brevard	81
Floral City, Citrus	80
Geneva, Seminole	80

Data through Aug 31, 2020 verified as of Sep 1, 2020 at 09:25 AM

Data in this report are provisional and subject to change.

,	
City and county	Cases
Lawtey, Bradford	79
Missing, Manatee	79
Osprey, Sarasota	78
Zellwood, Orange	78
Satsuma, Putnam	78
Lake Panasoffkee, Sumter	76
Vernon, Washington	76
Southport, Bay	76
Melbourne Beach, Brevard	75
Missing, Calhoun	75
Missing, Baker	75
Hastings, St. Johns	74
Greenville, Madison	74
Pomona Park, Putnam	73
Ave Maria, Collier	70
Missing, Sumter	70
Missing, Escambia	69
Grand Island, Lake	68
Hiawassee, Orange	68
Avon Park, Polk	66
Reddick, Marion	66
Florida State University, Leon	65
Bay Harbor Islands, Dade	65
Grand Ridge, Jackson	64 63
Azalea Park, Orange Mcdavid, Escambia	63
Indian Rocks Beach, Pinellas	62
Lee, Madison	62
Melrose, Putnam	62
Eastpoint, Franklin	62
Missing, Walton	62
West Miami, Dade	62
Alford, Jackson	61
Fountain, Bay	61
Indian Harbour Beach, Brevard	61
Wellborn, Suwannee	60
San Antonio, Pasco	59
Missing, Bradford	58
Missing, Taylor	57
Morriston, Levy	56
Missing, Holmes	56
Missing, Okeechobee	55
Missing, Lee	55
Mcalpin, Suwannee	55
Surfside, Dade	55
Islamorada, Monroe	55
Bal Harbour, Dade	54
Mangonia Park, Palm Beach	54
Greenacres, Palm Beach	54
Westville, Holmes	52
Elkton, St. Johns	52
Anthony, Marion	51
Lakewood Ranch, Manatee	51
Missing, Suwannee	51
Ponce De Leon, Holmes	51
Missing, Gilchrist	50
Atlantis, Palm Beach	50
Seville, Volusia	50
Astatula, Lake	50

Data through Aug 31, 2020 verified as of Sep 1, 2020 at 09:25 AM

Data in this report are provisional and subject to change.

City and county	Cases
Viera, Brevard	49
Stock Island, Monroe	49
Weirsdale, Marion	49
Center Hill, Sumter	47
Caryville, Washington	47
Poinciana, Polk	47
Lockhart, Orange	46
Citrus Springs, Citrus	45
Bokeelia, Lee	45
Missing, Bay	45
Celebration, Osceola	44
Bay Lake, Orange	44
Lake Hamilton, Polk	43
Valparaiso, Okaloosa	43
Micanopy, Alachua	43
Sanibel, Lee	42
Babson Park, Polk	42
Missing, Liberty	41 40
Inlet Beach, Walton	40
Christmas, Orange Hosford, Liberty	40
Bryceville, Nassau	39
Eglin Air Force Base, Okaloosa	39
Juno Beach, Palm Beach	39
Lake Helen, Volusia	39
Howey-In-The-Hills, Lake	39
Princeton, Dade	39
Steinhatchee, Taylor	39
Fern Park, Seminole	38
Cutler Bay, Dade	38
Laurel Hill, Okaloosa	38
Malabar, Brevard	37
Summerland Key, Monroe	37
Missing, Dixie	37
Cloud Lake, Palm Beach	37
Hallandale Beach, Broward	37
Missing, Jefferson	36
Welaka, Putnam	36
Sumterville, Sumter	36
Lauderdale By The Sea, Broward	35
Fort Mccoy, Marion	35
Lady Lake, Sumter	35
Osteen, Volusia	34
Flemington, Marion	33
Missing, Franklin	33
Big Pine Key, Monroe Belleair, Pinellas	33
Madeira Beach, Pinellas	32
Canal Point, Palm Beach	32
San Mateo, Putnam	32
Greensboro, Gadsden	31
Singer Island, Palm Beach	31
Centerville, Leon	31
Yalaha, Lake	30
The Villages, Lake	30
Eatonville, Orange	29
Destin, Walton	29
Hypoluxo, Palm Beach	29
Felda, Hendry	29

Data through Aug 31, 2020 verified as of Sep 1, 2020 at 09:25 AM

Data in this report are provisional and subject to change.

that only is not always received as part of the initial	Tiodifioa
City and county	Cases
Missing, Union	29
Astor, Lake	28
Holt, Okaloosa	28
Bradenton Beach, Manatee	27
Saint James City, Lee	27
Missing, Charlotte	27
Brooker, Bradford	26
Naranja, Dade	26
Paisley, Lake	25
Odessa, Pasco	25
Altoona, Lake	25
Air Mail Facility, Dade	25
Clarksville, Calhoun	25
Belleair Beach, Pinellas	25
Sopchoppy, Wakulla	25
Panacea, Wakulla	25
Patrick Air Force Base, Brevard	25
Oak Hill, Volusia	24
Ochopee, Collier	24
Jupiter, Martin	23
Unknown, Orange	23
Sunny Isles Beach, Dade	23
Grant-Valkaria, Brevard	23
Bascom, Jackson	23
Campbellton, Jackson	23
Baldwin, Duval	22
Missing, Lafayette	22
Kindred, Osceola	22
Florahome, Putnam	22
Florida Dept Of Corrections, Union	22
Ponce Inlet, Volusia	22
Holmes Beach, Manatee	21
Placida, Charlotte	21
Lehigh, Lee	21
Longboat Key, Manatee	21
Village Of Wellington, Palm Beach	20
Crystal Beach, Pinellas	20 20
Temple Terrace, Hillsborough Inglis, Levy	20
Waldo, Alachua	20
Callaway, Bay	20
Fruit Cove, St. Johns	20
Dinsmore, Duval	19
Matlacha, Lee	19
Miami Springs, Dade	19
Lamont, Jefferson	19
Pinetta, Madison	19
Georgetown, Putnam	19
Alafaya, Orange	18
West Panama City Beach, Bay	18
Kissimmee, Orange	17
Tierra Verde, Pinellas	17
Highland Beach, Palm Beach	17
Hialeah Gardens, Dade	17
Tice, Lee	17
Waverly, Polk	17
Hampton, Bradford	17
Okahumpka, Lake	16
Palm Beach Shores, Palm Beach	16

Data through Aug 31, 2020 verified as of Sep 1, 2020 at 09:25 AM

Data in this report are provisional and subject to change.

	110011100
City and county	Cases
Manalapan, Palm Beach	16
Harmony, Osceola	16
Missing, Alachua	16
Walnut Hill, Escambia	16
Hollister, Putnam	16
Ona, Hardee	16
Fort Denaud, Hendry	15
Eaton Park, Polk	15
North Bay Village, Dade	15
Winter Park, Seminole	15
Pensacola Beach, Santa Rosa	14
Carrollwood, Hillsborough	14
Saint Pete Beach, Pinellas	14
Miami Shores, Dade	14
Bay Pines, Pinellas	14
Lighthouse Point, Broward	14
Balm, Hillsborough	14
Missing, Putnam	14
Terra Ceia, Manatee	14
Santa Fe, Alachua	14
Dania Beach, Broward	14
Nocatee, Desoto	13
Ocean Ridge, Palm Beach	13
West Park, Broward	13
University Of Central Florida, Orange	13
Miami, Unknown	13
Missing, Glades	13
Barefoot Bay, Brevard	13
Missing, Columbia	13
Sydney, Hillsborough	12
Tyndall Air Force Base, Bay	12 12
Palm Shores, Brevard Sewalls Point, Martin	12
North Redington Beach, Pinellas	12
Intercession City, Osceola	12
Tioga, Alachua	12
Sun City, Hillsborough	12
Village Of Palmetto Bay, Dade	12
Goulds, Dade	12
Kenansville, Osceola	11
Orange Lake, Marion	11
Kinard, Calhoun	11
Sebastian, Brevard	11
Bellview, Escambia	11
Labelle, Glades	11
Palmdale, Glades	11
Unknown, Dade	10
Mexico Beach, Bay	10
La Crosse, Alachua	10
Treasure Island, Pinellas	10
Bayonet Point, Pasco	10
Lake Suzy, Desoto	10
University Of Miami, Dade	10
Heathrow, Seminole	10
Lorida, Highlands	10
Highland City, Polk	9
Dowling Park, Suwannee	9
Branford, Lafayette	9
Homosassa Springs, Citrus	9

Data through Aug 31, 2020 verified as of Sep 1, 2020 at 09:25 AM

Data in this report are provisional and subject to change.

	nounca
City and county	Cases
Enterprise, Volusia	9
Key Colony Beach, Monroe	9
Bagdad, Santa Rosa	9
Kathleen, Polk	9
Reunion, Osceola	9
Paxton, Walton	8
Lutz, Pasco	8
Bradley, Polk	8
Tangerine, Orange	8
Lacoochee, Pasco	8
Hernando Beach, Hernando	8
Wabasso, Indian River	8
Cedar Key, Levy	8
Buena Ventura Lakes, Osceola	7
South Palm Beach, Palm Beach	7
Wahneta, Polk	7
Venus, Highlands	7
Pasadena, Pinellas	7
Eloise, Polk	7
Gonzalez, Escambia	7
Aloma, Orange	7
Tallevast, Manatee	7
North Venice, Sarasota	7
Sparr, Marion	7
Plymouth, Orange	7
Lake City, Suwannee	7
Loughman, Polk	7
Palma Sola, Manatee	6
Maitland, Seminole	6
Horseshoe Beach, Dixie	6
Hialeah, Unknown	6
Jacksonville, Unknown	6
Quail Heights, Dade	6
Steinhatchee, Dixie	6
Saint Marks, Wakulla	6
Psl, Unknown	6
Poinciana, Osceola West Delroy Reach Polm Reach	6
West Delray Beach, Palm Beach Mcintosh, Marion	6
	6
Goodland, Collier Altamonte Springs, Orange	6
Perdido Key, Escambia	6
Nichols, Polk	6
Northdale, Hillsborough	5
Perrine, Dade	5
Gulf Breeze, Escambia	5
Indian Lake Estates, Polk	5
Lulu, Columbia	5
Rubonia, Manatee	5
F M, Lee	5
Ridge Manor, Pasco	5
None, Dade	5
Micco, Brevard	5
Ferndale, Lake	5
Lowell, Marion	5
Lake Como, Putnam	5
Lake Monroe, Seminole	5
Mango, Hillsborough	5
Parker, Bay	5

Data through Aug 31, 2020 verified as of Sep 1, 2020 at 09:25 AM

Data in this report are provisional and subject to change.

that only is not always received as part of the initia	THOUTION
City and county	Cases
Shady Grove, Taylor	5
Boca Grande, Lee	5
Hallandle Beach, Broward	5
Crystal Springs, Pasco	5
Long Key, Monroe	5
South Fort Myers, Lee	5
Ponce De Leon, Walton	5
Trilby, Pasco	5
Penney Farms, Clay	5
Murdock, Charlotte	5
Woodville, Leon	5
Yankeetown, Levy	5
Long Boat Key, Manatee	5
Bonifay, Washington	5
Ebro, Washington	5
Alturas, Polk	4
Missing, Hamilton	4
Cudjoe Key, Monroe	4
Anna Maria, Manatee	4
Homeland, Polk	4
Hurlburt Field, Okaloosa	4
Buckingham, Lee	4
Pembroke Park, Broward	4
Mayport, Duval	4
Laud-By-The-Sea, Broward	4
Little Torch Key, Monroe	4
Hawthorne, Putnam	4
Fairfield, Marion	4
Apopka, Seminole	4
Saint Lucie West, St. Lucie	4
Siesta Key, Sarasota	4
Maxville, Duval	4
Gulf Hammock, Levy	4
Ft Pierce, St. Lucie	4
Salt Springs, Marion	4
Ybor City, Hillsborough	4
Nobleton, Hernando	4
Durant, Hillsborough	4
Leisure City, Dade	4
Miromar Lakes, Lee	4
New Smyrna, Volusia	4
Oneco, Manatee	4
City Of Sunrise, Broward Hollywood, Unknown	4
	4
Gulf Stream, Palm Beach Indian River Shores, Indian River	3
International Service Center, Dade	3
Mayport Naval Housing, Duval	3
Evinston, Alachua	3
Fanning Springs, Gilchrist	3
Elfers, Pasco	3
Fpo, Duval	3
Cinco Bayou, Okaloosa	3
Braden River, Manatee	3
Salem, Taylor	3
Vernon, Bay	3
Virginia Gardens, Dade	3
Mount Plymouth, Lake	3
Westchase, Hillsborough	3
,	J

Data through Aug 31, 2020 verified as of Sep 1, 2020 at 09:25 AM

Data in this report are provisional and subject to change.

City and county	Cases
Lauderhill, Unknown	3
Celebration, Orange	3
El Jobean, Charlotte	3
Florida International University, Dade	3
Orlando, Osceola	3
Point Washington, Walton	3
Port Saint John, Brevard	3
Roseland, Indian River	3
Saint Leo, Pasco	3
West Palm Beach, Unknown	3
White Springs, Columbia	3
Sugarloaf, Monroe	3
Pine Castle, Orange	3
Ozona, Pinellas	3
Clarcona, Orange	3
Indian Creek Village, Dade	3
Lakeshore, Polk	3
Miami Gardens, Unknown	3
Miramar, Dade	3
The Villages, Marion	3
University Park, Manatee	3
Orlando, Unknown	3
Belleair Bluffs, Pinellas	3
Captiva, Lee	3
Fort Lauderdale, Unknown	3
Indian Shores, Pinellas	3
Lynbrook, Broward	3
Pine Hills, Orange	3
Candler, Marion	3
Cortez, Manatee	3
Graceville, Holmes	3
Grove City, Charlotte	3
Fort Charlotte, Charlotte	3
Everglades City, Collier	3
Bayshore Gardens, Manatee	3
Cottondale, Washington	3
Duette, Manatee	3
East Lake, Marion	3
Port Salerno, Martin	3
Redington Shores, Pinellas	3
Margate, Unknown	3
Davenport, Osceola	3
Champions Gate, Polk	3
Forest City, Orange	3
Fort Ogden, Desoto	3
Green Acres, Palm Beach	3
Wausau, Washington	3
Telogia, Liberty	3
Saint George Island, Franklin	3
_	
Orlando, Brevard	2
Scottsmoor, Brevard	2
Westlake, Palm Beach	2
Goldenrod, Seminole	2
Lake Harbor, Palm Beach	2
Chokoloskee, Collier	2
Lealman, Pinellas	2
Madison, Unknown	2
Redington Beach, Pinellas	2
Destin, Unknown	2

Data through Aug 31, 2020 verified as of Sep 1, 2020 at 09:25 AM

Data in this report are provisional and subject to change.

	modified
City and county	Cases
Daytona Beach Shores, Volusia	2
Deer Island, Lake	2
Gibsonia, Polk	2
Hialeah, Broward	2
Town N Country, Hillsborough	2
Wewahitchka, Calhoun	2
Grandin, Putnam	2
Hollywood, Dade	2
Inlet Beach, Bay	2
Jacksonville, Clay	2
Doctors Inlet, Clay	2
Laurel, Sarasota	2
Oklawaha, Marion	2
Orlando, Seminole	2
University Of FI, Alachua	2
Tampa, Pinellas	2
Sunny Hills, Washington	2
Switzerland, St. Johns	2
Watersound, Walton	2
White City, Gulf	2
Loxahatchee Groves, Palm Beach	2
Jensen Beach, St. Lucie	2
Hallandale Beach, Unknown	2
Archer, Levy	2
Ponte Vedra, Duval Port Charlotte, Unknown	2
Valkaria, Brevard	2
Trenton, Levy	2
West Bradenton, Manatee	2
Ramrod Key, Monroe	2
River Ranch, Polk	2
Mesa, Unknown	2
Longboat Key, Sarasota	2
Jacksonville Naval Hospital, Duval	2
Ormond Beach, Flagler	2
Morriston, Marion	2
Pompano Beach, Unknown	2
San Carlos Park, Lee	2
Shady Hills, Pasco	2
Sorrento, Orange	2
Earleton, Alachua	2
Bayou George, Bay	2
Champions Gate, Osceola	2
Clewiston, Palm Beach	2
Cypress, Jackson	2
Deerfield Beach, Unknown	2
Glenwood, Volusia	2
Miccosukee, Leon	2
Milligan, Okaloosa	2
Homeless, Pinellas	2
Lamont, Taylor	2
Nalcrest, Polk	2
Pensacola, Unknown	2
Rocky Point, Hillsborough	2
Unknown, Seminole	2
Venice, Manatee	2
Sand Lake, Orange	2
Sugarloaf Key, Monroe	2
Mount Dora, Orange	2

Data through Aug 31, 2020 verified as of Sep 1, 2020 at 09:25 AM

Data in this report are provisional and subject to change.

	Tiodifiod
City and county	Cases
Na, Dade	2
Miami, Martin	2
Miramar, Unknown	2
Fort Lauderdale, Dade	2
Dade City, Hernando	2
Basinger, Okeechobee	2
Jonesville, Alachua	2
Lake Butler, Bradford	2
Union Park, Orange	2
Palma Ceia, Hillsborough	2
Orange Springs, Marion	2
Oakland Park, Unknown	2
Wakulla Springs, Wakulla	2
Samoset, Manatee	2
Graham, Bradford	2
Miami, Broward	2
Holder, Citrus	2
Lauderdale Lakes, Unknown	1
Island Grove, Alachua	1
Jacksonville, Marion	1
Jupiter Inlet, Palm Beach	1
Miamksaohes, Dade	1
Metter, Manatee	1
Mexico Beach, Gulf	1
Miami Dade, Unknown	1
Indian Rock Beach, Pinellas	1
Hillsboro Beach, Broward	1
Greenville, Taylor	1
Fellsmere, Brevard	1
Fernandina, Nassau	1
Cross Key, Monroe Cypress Gardens, Polk	
Dade City, Unknown	1
San Fernando, Unknown	1
Sarasota, Unknown	1
Seacrest, Walton	1
Pooler, Broward	1
Panomo City, Bay	1
Pensacola, Dade	1
Unknown, Manatee	1
Twentynine Palms, Broward	1
St Cloud, Orange	1
Sunrise, Unknown	1
Suwannee, Dixie	1
Syracuse, Unknown	1
Okeechobee, Martin	1
Okeechobi, Unknown	1
Orlando, Manatee	1
North Lauderdale, Unknown	1
Notrealville, Polk	1
North Miami, Palm Beach	1
North Port, Manatee	1
Xifamk, Dade	1
Windermere, Unknown	1
Julington Creek, St. Johns	1
Jena, Taylor	1
Homeless, Okaloosa	1
Haines City, Orange	1
Lake Worth, Unknown	1

Data through Aug 31, 2020 verified as of Sep 1, 2020 at 09:25 AM

Data in this report are provisional and subject to change.

City and county	Cases
Litchfield Park, Unknown	1
Laurel Hill, Walton	1
Mayport Naval Station, Duval	1
Marathon Shores, Monroe	1
Apo, Collier	1
•	1
Boys Ranch, Suwannee Big Torch Key, Monroe	1
Bonifay, Unknown	1
Arcadia, Unknown	1
Astor, Volusia	1
At Large, Broward	1
Austin, Dade	1
Citrus Hills, Citrus	1
East Rockland Key, Monroe	1
New Port Richey, Hillsborough	1
Okeechobee, Highlands	1
Orange Park, Duval	1
Port St Luice, Unknown	1
Rices Landing, Dade	1
Palh Harbor, Pasco	1
Palatka, Marion	1
Pensacola Naval Hospital, Escambia	1
Seacrest, Bay	1
Stiamk, Dade	1
Tavares, Unknown	1
Unknown, Duval	1
West Hollywood, Broward	1
Weston, Unknown	1
Winter Springs, Orange	1
Westville, Walton	1
Venetian Islands, Dade	1
Tamarac, Dade	1
Unkn, Duval	1
Rosemary Beach, Walton	1
Saint Johns, Duval	1
Stetson University, Volusia	1
Northport, Sarasota	1
Orl, Osceola	1
Other, Dade	1
Pass-A-Grille Beach, Pinellas	1
Pensacola Beach, Escambia	1
Layton, Monroe	1
Lakeland, Unknown	1
Hutchinson Island, St. Lucie	1
Jacksonville, Orange	1
Los Angeles, Dade	1
Mckinney, Broward	1
Miamc, Dade	1
Franklin, Unknown	1
Hallandale, Unknown	1
Homeless, Hillsborough	1
Hoclywsod, Dade	1
Coconut Ck, Unknown	1
Carl Fisher, Dade	1
Brooklyn, Lee	1
Apollo Beach, Manatee	1
Alpharetta, Broward	1
Cape Haze, Charlotte	1
Duck Key, Monroe	1

Data through Aug 31, 2020 verified as of Sep 1, 2020 at 09:25 AM

Data in this report are provisional and subject to change.

City and county	Cases
Davie, Unknown	1
Babcock Ranch, Charlotte	1
Alva, Escambia	1
Branford, Gilchrist	1
Interlachen, Duval	1
Jacksonville Naval Air Station, Duval	1
Jacksonville, Nassau	1
Hialeahgardens, Dade	1
Homossa, Orange	1
Hosford, Calhoun	1
Sunrtise, Dade	1
Uknown, Unknown	1
Vero Beach, Unknown	1
University Of South Florida, Hillsborough	1
University Of Tampa, Hillsborough	1
Unk, Alachua	1
Unknown, Charlotte	1
Sharpes, Brevard	1
Sanford, Orange	1
Perth Amboy, Hillsborough	1
Punta Gorda, Unknown	1
North Fort Myers, Charlotte	1
North Laud, Unknown	1
Monroe, Hillsborough	1
Oldsrav, Manatee	1
Panama City, Unknown	1
Lucedale, St. Lucie	1
Watersound, Bay	1
Wtixrat, Dade	1
Yeehaw, Okeechobee	1
Saint Augustine Beach, St. Johns	
Saint Augustine Beach, St. Johns Palm City, St. Lucie	1
	1
Port Saint Lucie, Martin Port St. Lucie, Martin	1
Seven Springs, Pasco	1
West Villages, Sarasota	1
Washington, Unknown	1
Unkown, Seminole	1
Upper Key Largo, Monroe	1
Tallahassee, Unknown	1
South Miami, Unknown	1
Port Everglades, Broward	1
Orlando, Lake	1
Newark, Broward	1
Niceville, Walton	1
Middlesburg, Duval	1
Miami, Palm Beach	1
Mount Pleasant, Gadsden	1
Boca Raton, Orange	1
Bonita Beach, Lee	1
Brooksville, Pasco	1
Coconut Creek, Unknown	1
Fort Myers, Unknown	1
Fort Pierce, Unknown	1
Davenport, Orange	1
Harrison, Pinellas	1
Hailandale, Unknown	1
Immokalee, Lee	1

Data through Aug 31, 2020 verified as of Sep 1, 2020 at 09:25 AM

Data in this report are provisional and subject to change.

City and county Jupiter, Duval Lake Geneva, Clay Wintergarden, Orange Wesley Chapel, Alachua	1 1 1 1 1
Lake Geneva, Clay Wintergarden, Orange Wesley Chapel, Alachua	1 1 1
Wintergarden, Orange Wesley Chapel, Alachua	1 1 1
Wesley Chapel, Alachua	1
•	1
Western Beste	
Weston, Dade	1
Worthington Springs, Union	_
Tampa Palms, Hillsborough	1
South Daytona Beach, Volusia	1
Unknown, Columbia	1
Tarpon Springs, Pasco	1
Tewksbury, Orange	1
Olustee, Baker	1
Opalocka, Dade	1
Okeechobee, St. Lucie	1
Riverview, Unknown	1
San Antonio, Unknown	1
Lecanto, Marion	1
Ludlam, Dade	1
Miamf, Dade	1
Pine Ridge, Citrus	1
Pineland, Lee Gainsville, Alachua	1
Florence Villa, Polk	1
Fort Pierce, Martin	1
Estero, Collier	1
FI, Dade	1
Fellsmele, Brevard	1
Hispanic, St. Lucie	1
Kissimmee, Brevard	1
Clermont, Orange	1
Clermont, Polk	1
Dade City, Hillsborough	1
Dallas, Lee	1
Deland, Lake	1
Celeste, Broward	1
99, Unknown	1
Clair-Mel City, Hillsborough	1
Beverly Beach, Flagler	1
Aollywoss, Dade	1
Winterpark, Unknown	1
Hallandate Ben, Unknown	1
Homeless, Dade	1
Hickory, Lee	1
Jacksonville, Dade	1
Greenacres, Unknown	1
Florida Power & Light Co, Dade	1
Fortlauderdale, Unknown	1
Ft Pierce, Unknown Garland, Orange	1
Doral, Broward	1
Eustic, Unknown	1
Everett, Dade	1
Apopka, Unknown	1
Alligator Point, Wakulla	1
Amelia City, Nassau	1
Bonita Springs, Collier	1
Tampa, Orange	1
University Of Central FI, Orange	1
Unknown Out Of Area, Duval	1

Data through Aug 31, 2020 verified as of Sep 1, 2020 at 09:25 AM

Data in this report are provisional and subject to change.

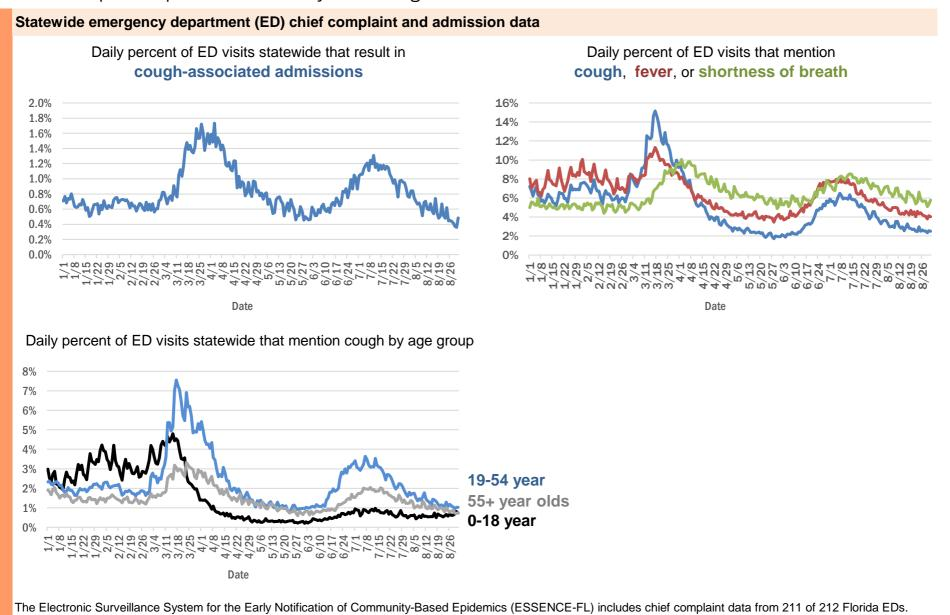
City and county	Cases
Valrico, Orange	1
Pt St Lucie, St. Lucie	1
Palm City, Unknown	1
Olrando, Orange	1
Ocala, Unknown	1
Ocean Breeze, Martin	1
Miamt, Dade	1
Mid Florida, Seminole	1
N/A, Duval	1
Lauderdale Hill, Unknown	1
Mc Dade, Broward	1
Longwood, Orange	1
Live Oak, Columbia	1
Cosselberry, Orange	1
Crestview, Dade	1
Dania, Unknown	1
Darien, Pasco	1
Bostwick, Putnam	1
Brewton, Escambia	1
Bartow, Unknown	1
Boca Rotan, Unknown	1
Caryville, Holmes	1
Cassadaga, Volusia	1
Fort Myers, Seminole	1
Fwb, Unknown	1
Gastonia, Polk	1
Deltona , Volusia	1
Lanark Village, Franklin	1
Grand Island, Unknown	1
Green, Clay	1
Hialean, Unknown	1
Holt, Unknown	1
Los Angeles, Polk	1
Miami Granders, Dade	1
Wimauma, Manatee	1
Sea Ranch Lakes, Broward	1
Seminole, Orange	1
Tampa, Dade	1
Opa Locka, Unknown	1
Orange, Orange	1
Saint Petersburg, Dade	1
San Pedro Sula, Dade	1
Rosemary Beach, Bay	1
Saint Cloud, Orange	1
Port Charlotte FI, Unknown	1
Palm Coast, Orange	1
Total	624,116

COVID-19: additional surveillance information

Data through Aug 31, 2020 verified as of Sep 1, 2020 at 09:25 AM

Data in this report are provisional and subject to change.

Data are transmitted electronically to ESSENCE-FL daily or hourly.



COVID-19: All Florida residents with test results reported

Data through Aug 31, 2020 verified as of Sep 1, 2020 at 09:25 AM

Data in this report are provisional and subject to change.

The table below includes persons with laboratory results that the Department of Health has received electronically or by mail/fax for Florida residents.

Dade 471 1,991 661,364 157,843 19% 821,198 Broward 104 883 437,738 71,673 14% 510,294 Palm Beach 281 641 284,897 42,021 13% 327,559 Hillsborough 238 538 242,754 37,293 13% 280,585 Orange 390 297 276,258 35,984 12% 312,539 Dwal 225 219 221,360 26,404 11% 237,953 Ilvelias 8 137 175,813 19,878 10% 195,828 Lee 38 82 110,623 18,516 14% 129,221 Polk 68 109 98,506 17,101 15% 115,716 Collier 30 77 75,9238 11,1931 16% 71,006 Scombial 12 128 63,229 11,172 15% 74,589 Manatee 15 <th< th=""><th>County</th><th>Awaiting testing</th><th>Inconclusive</th><th>Negative</th><th>Positive</th><th>Percent positive</th><th>Total tested</th></th<>	County	Awaiting testing	Inconclusive	Negative	Positive	Percent positive	Total tested
Palm Beach 281 641 284.897 42.021 13% 327,559 Hillsborough 238 538 242,754 37,293 13% 280,585 240,756 35,984 12% 312,539 Duval 225 219 211,360 26,404 11% 237,983 Pinellas 8 137 175,813 19,878 10% 195,828 Lee 38 82 110,623 18,516 14% 129,221 Polk 68 109 98,506 17,101 15% 115,716 Collier 30 77 59,238 11,691 16% 71,006 Osceola 172 128 63,289 11,172 15% 74,589 Manatee 15 73 85,615 10,381 11% 96,089 Scambilla 4 57 69,178 10,247 13% 79,482 Volusia 85 115 76,274 9,352 11% 85,741 Marion 13 114 54,377 8,569 14% 63,060 Seminole 71 69 68,847 8,141 11% 77,057 Pasco 145 56 70,970 8,083 10% 79,109 Erevard 16 57 87,083 7,356 8% 94,496 Sarasota 15 57 77,062 7,177 9% 84,296 Sarasota 15 57 77,062 7,177 9% 84,296 Lake 176 99 69,761 6,498 9% 76,358 Lucie 255 59 45,103 7,094 14% 52,256 Lake 176 99 69,761 6,498 9% 76,358 Lucie 20 129 66,674 6,317 9% 73,120 Bay 13 62 25,469 5,315 17% 30,846 Alachua 20 32 79,727 5,186 6% 84,945 Santa Rosa 25 39 27,727 5,186 6% 84,945 Santa Ro	Dade		1,991	661,364	157,843		821,198
Hillsborough 238 538 242.754 37.293 13% 280,585 Orange 390 297 276,258 35,984 12% 312,539 Duval 225 219 211,360 26,404 11% 237,983 Pinellas 8 137 175,813 19,978 10% 195,828 Lee 38 82 110,623 18,516 14% 129,221 Polk 68 109 98,506 17,101 15% 115,716 Collier 30 77 59,238 11,691 16% 71,006 Oscoola 172 128 63,289 11,172 15% 74,558 Manatee 15 73 85,615 10,381 11% 96,069 Escambia 4 57 69,178 10,247 13% 79,482 Volusia 85 115 76,274 9,352 11% 85,741 Marion 13 114 54,377 8,569 14% 63,060 Seminole 71 69 68,847 8,141 11% 77,057 Pasco 145 56 70,970 8,083 10% 79,109 Brevard 16 57 87,083 7,356 8% 94,496 Sarasota 15 57 77,062 7,177 9% 84,296 St. Lucie 255 59 45,103 7,094 14% 52,256 Lake 176 99 69,761 6,498 9% 76,358 Leon 20 129 66,674 6,317 9% 73,120 Bay 13 62 25,469 5,315 17% 30,846 Alachua 20 32 79,727 5,186 6% 84,945 Santa Rosa 25 39 27,898 4,671 14% 32,608 Martin 55 60 26,574 4,503 14% 31,137 St. Johns 45 31 42,845 4,320 9% 47,196 Colabosa 45 47 28,689 4,171 13% 32,907 Clay 21 41 37,206 4,141 10% 32,608 Martin 55 55 12,109 3,366 22% 15,530 Indian River 50 13 28,225 2,839 9% 31,077 Charlotte 8 8 37 27,246 4,141 10% 41,388 Columbia 5 55 12,109 3,366 22% 15,530 Indian River 50 13 28,225 2,839 9% 31,077 Charlotte 8 8 37 27,246 4,141 10% 41,388 Columbia 5 12,209 9,2117 10% 22,185 Hendry 19 7,315 1,977 21% 9,311 Summer 22 19 18,921 1,872 9% 20,812 Highlands 11 10 16,738 1,830 10% 18,578 Plutam 3 14 13,141 1,786 12% Hendry 19 7,315 1,977 21% 9,311 Summer 22 19 18,921 1,872 9% 20,812 Highlands 11 10 16,6738 1,830 10% 18,578 Plutam 3 14 13,141 1,786 12% 14,954 Monroe 53 12 14,401 1,714 11% 16,127 Nassau 35 19 16,626 1,619 9% 17,900 Walton 35 9,660 1,524 14% 11,219 Doscoto 6 6 6 8,838 1,490 1,444 13% 9,908 Heldon 6 5 26 15 8,649 1,244 13% 9,908	Broward	104	883	437,738	71,673	14%	510,294
Orange 390 297 276,258 35,984 12% 312,539 Duval 225 219 211,360 26,404 11% 237,983 Pinelias 8 137 175,813 19,878 10% 195,828 Lee 38 82 110,623 18,516 14% 129,221 Polik 68 109 98,506 17,101 15% 115,716 Collier 30 77 59,238 11,691 16% 71,006 Osceola 172 128 63,289 11,172 15% 74,589 Manatee 15 73 85,615 10,381 11% 96,082 Escambia 4 57 69,178 10,247 13% 79,482 Volusia 85 115 76,274 9,352 11% 85,741 Marion 13 114 54,377 8,569 14% 63,060 Seminole 71 69 68,	Palm Beach	281	641	284,897	42,021	13%	327,559
Duval 225 219 211,360 26,404 11% 237,983 Pinellas 8 137 175,813 19,878 10% 195,828 Lee 38 82 111,623 18,516 14% 129,221 Polk 68 109 98,506 17,101 15% 115,716 Collier 30 77 59,238 11,691 16% 71,006 Osceola 172 128 63,289 11,172 15% 74,589 Manatee 15 73 85,615 10,381 11% 96,069 Escambia 4 57 89,178 10,47 13% 79,482 Volusia 85 115 76,274 9,352 11% 85,748 Warion 13 114 54,377 8,569 14% 63,060 Seminole 71 69 68,847 8,141 11% 77,057 Pasco 145 56 70,970 <td>Hillsborough</td> <td>238</td> <td>538</td> <td>242,754</td> <td>37,293</td> <td>13%</td> <td>280,585</td>	Hillsborough	238	538	242,754	37,293	13%	280,585
Pinellas 8 137 175,813 19,878 10% 195,828 Lee 38 82 110,623 18,516 14% 129,221 Polk 68 109 98,506 17,101 15% 11,57,16 Collier 30 77 59,238 11,691 16% 71,006 Osceola 172 128 63,289 11,172 15% 74,589 Manatee 15 73 85,615 10,381 11% 96,069 Escambia 4 57 69,178 10,247 13% 79,482 Volusia 85 115 76,274 9,352 11% 85,741 Marion 13 114 54,377 8,569 14% 63,060 Seminole 71 69 68,847 8,141 11% 77,052 Pasco 145 56 70,970 8,083 10% 79,109 Brevard 16 57 87,083	Orange	390	297	276,258	35,984	12%	312,539
Lee 38 82 110,623 18,516 14% 129,221 Polk 68 109 98,506 17,101 15% 115,716 Collier 30 77 59,238 11,691 16% 71,006 Osceola 172 128 63,289 11,172 15% 74,589 Manatee 15 73 85,615 10,381 11% 96,069 Escambia 4 57 69,178 10,247 13% 79,482 Volusia 85 115 76,274 9,352 11% 85,741 Marion 13 114 54,377 8,569 14% 63,060 Seminole 71 69 68,847 8,141 11% 77,057 Pasco 145 56 70,970 8,083 10% 79,109 Brevard 16 57 87,083 7,356 8% 94,496 Sarsasota 15 57 77,062	Duval	225	219	211,360	26,404	11%	237,983
Polik 68 109 98,506 17,101 15% 115,716 Collier 30 77 59,238 11,691 16% 71,006 Osceola 172 128 63,289 11,172 15% 74,589 Mariane 15 73 85,615 10,381 11% 96,069 Escambia 4 57 69,178 10,247 13% 79,482 Volusia 85 115 76,274 9,352 11% 85,741 Marion 13 114 54,377 8,569 14% 63,060 Seminole 71 69 68,847 8,141 11% 77,057 Passo 145 56 70,970 8,083 10% 79,109 Brevard 16 57 87,083 7,356 8% 94,496 St. Lucie 255 59 45,103 7,094 14% 52,256 Leva 176 99 69,761	Pinellas	8	137	175,813	19,878	10%	195,828
Collier 30 77 59,238 11,691 16% 71,006 Oscoola 172 128 63,289 11,172 15% 74,589 Manatec 15 73 85,615 10,381 11% 96,069 Escambia 4 57 69,178 10,247 13% 79,482 Volusia 85 115 76,274 9,352 11% 85,741 Marion 13 114 54,377 8,569 14% 63,060 Seminole 71 69 68,847 8,141 11% 77,057 Pasco 145 56 70,970 8,083 10% 79,109 Brevard 16 57 87,083 7,356 8% 94,496 St. Lucie 255 59 45,103 7,094 14% 52,256 Lake 176 99 69,761 6,498 9% 76,358 Bay 13 62 25,469 5,315 17% 30,846 Bay 13 62 25,469 5,315 17% 30,846 Martin 55 60 26,574 4,503 14% 31,137 St. Johns 45 31 42,845 4,320 9% 47,196 Okaloosa 45 47 28,689 4,171 13% 32,907 Charlotte 8 37 27,246 2,707 9% 29,990 Hernando 5 23 21,123 2,668 11% 23,814 Jackson 8 13 12,891 2,363 15% 15,267 Gadsden 5 41 12,560 2,353 16% 14,954 Dintage 18,140 1,714 11% 12,19 Belakon 3 14 13,141 1,788 12% 14,943 Monroe 53 12 14,401 1,714 11% 16,127 Nassau 35 19 16,262 1,619 9% 17,900 Walton 35 9,660 1,524 14% 11,219 Nassau 35 19 16,262 1,619 9% 17,910 Walton 5 5 53 12,09 3,360 1,524 14% 11,219 Nassau 35 19 16,262 1,619 9% 17,900 Walton 35 9,660 1,524 14% 11,219 Nassau 35 19 16,262 1,619 9% 17,900 Walton 5 53 12 14,401 1,714 11% 16,127 Nassau 36 16 16,185 1,310 7% 17,511 Okeechobee 2 15 8,649 1,244 13% 9,908	Lee	38	82	110,623	18,516	14%	129,221
Osceola 172 128 63,289 11,172 15% 74,589 Manatee 15 73 85,615 10,381 11% 96,069 Escambia 4 57 69,178 10,247 13% 79,482 Volusia 85 115 76,274 9,352 11% 85,741 Marion 13 114 54,377 8,569 14% 63,080 Seminole 71 69 68,847 8,141 11% 77,057 Pasco 145 56 70,970 8,083 10% 79,109 Brevard 16 57 87,083 7,356 8% 94,496 Sarasota 15 57 77,062 7,177 9% 84,296 St. Lucie 255 59 45,103 7,094 14% 52,256 Lake 176 99 69,761 6,498 9% 76,358 Lake 176 99 69,761	Polk	68	109	98,506	17,101	15%	115,716
Manatee 15 73 85.615 10.381 11% 96,069 Escambia 4 57 69,178 10.247 13% 79,482 Volusia 85 115 76,274 9,352 11% 85,741 Marion 13 114 54,377 8,569 14% 63,060 Seminole 71 69 68,847 8,141 11% 77,057 Pasco 145 56 70,970 8,083 10% 79,109 Brevard 16 57 87,083 7,356 8% 94,496 Sarasota 15 57 77,062 7,177 9% 84,296 St. Lucie 255 59 45,103 7,094 14% 52,256 Leon 20 129 66,674 6,317 9% 76,358 Leon 20 129 66,674 6,317 9% 73,120 Bay 13 62 25,469 5,3	Collier	30	77	59,238	11,691	16%	71,006
Escambia 4 57 69,178 10,247 13% 79,482 Volusia 85 115 76,274 9,352 11% 85,741 Marion 13 114 54,377 8,569 14% 63,060 Seminole 71 69 68,847 8,141 11% 77,057 Pasco 145 56 70,970 8,083 10% 79,109 Breward 16 57 87,083 7,356 8% 94,496 Sarasota 15 57 77,062 7,177 9% 84,296 St. Lucie 255 59 45,103 7,094 14% 52,256 Lake 176 99 69,761 6,498 9% 76,358 Bay 13 62 25,469 5,315 17% 30,846 Alachua 20 32 79,727 5,186 6% 84,945 Santa Rosa 25 39 27,898 4,671 14% 32,608 Martin 55 60 26,574 4,503 14% 31,137 St. Johns 45 31 42,845 4,320 9% 47,196 Okaloosa 45 47 28,689 4,171 13% 32,907 Clay 21 41 37,206 4,141 10% 41,388 Columbia 5 55 12,109 3,366 22% 15,530 Indian River 50 13 28,225 2,839 9% 31,077 Charlotte 8 37 27,246 2,707 9% 29,990 Hernando 5 23 21,123 2,668 11% 23,814 Suwannee 1 49 7,701 2,438 24% 10,188 Jackson 8 13 12,891 2,363 15% 15,267 Gadsden 5 41 12,560 2,353 16% 14,954 Hendry 19 7,315 1,977 21% 93,311 Sumter 22 19 18,921 1,872 9% 20,812 Highlands 11 10 16,738 1,830 10% 18,578 Putnam 3 14 13,141 1,788 12% 14,943 Monroe 53 12 14,401 1,714 11% 16,127 Nassau 35 19 16,662 1,619 9% 17,900 Desoto 6 6 6 8,838 1,490 144 11,219 Desoto 6 6 6 8,838 1,490 144 10,334 Flagler 8 16 16,185 1,310 7% 17,511 Okeechobee 2 15 8,649 1,244 13% 9,908	Osceola	172	128	63,289	11,172	15%	74,589
Volusia 85 115 76,274 9,352 11% 85,741 Marion 13 114 54,377 8,569 14% 63,060 Seminole 71 69 68,847 8,141 11% 77,057 Pasco 145 56 70,970 8,083 10% 79,109 Brevard 16 57 87,083 7,356 8% 94,496 St. Lucie 255 59 45,103 7,094 14% 52,256 Leke 176 99 69,761 6,498 9% 76,358 Leon 20 129 66,674 6,317 9% 73,120 Bay 13 62 25,469 5,315 17% 30,846 Alachua 20 32 79,727 5,186 6% 84,945 Santa Rosa 25 39 27,898 4,671 14% 32,608 Martin 55 60 26,574 4,50	Manatee	15	73	85,615	10,381	11%	96,069
Marion 13 114 54,377 8,569 14% 63,060 Seminole 71 69 68,847 8,141 11% 77,057 Pasco 145 56 70,970 8,083 10% 79,109 Brevard 16 57 87,083 7,356 8% 94,496 Sarasota 15 57 77,062 7,177 9% 84,296 Sarasota 15 57 77,062 7,177 9% 84,295 Leke 176 99 69,761 6,498 9% 76,358 Leon 20 129 66,674 6,317 9% 73,120 Bay 13 62 25,469 5,315 17% 30,846 Alachua 20 32 79,727 5,186 6% 84,945 Santa Rosa 25 39 27,898 4,671 14% 32,608 Martin 55 60 26,574 4,503 <td>Escambia</td> <td>4</td> <td>57</td> <td>69,178</td> <td>10,247</td> <td>13%</td> <td>79,482</td>	Escambia	4	57	69,178	10,247	13%	79,482
Seminole 71 69 68.847 8,141 11% 77,057 Pasco 145 56 70,970 8,083 10% 79,109 Brevard 16 57 87,083 7,356 8% 94,496 Sarasota 15 57 77,062 7,177 9% 84,296 St. Lucie 255 59 45,103 7,094 14% 52,256 Lake 176 99 69,761 6,498 9% 76,358 Leon 20 129 66,674 6,317 9% 73,120 Bay 13 62 25,469 5,315 17% 30,846 Alachua 20 32 79,727 5,186 6% 84,945 Santa Rosa 25 39 27,898 4,671 14% 32,668 Martin 55 60 26,574 4,503 14% 31,137 St. Johns 45 31 42,845 4,3	Volusia	85	115	76,274	9,352	11%	85,741
Pasco 145 56 70,970 8,083 10% 79,109 Brevard 16 57 87,083 7,356 8% 94,496 Sarasota 15 57 77,062 7,177 9% 84,296 St. Lucie 255 59 45,103 7,094 14% 52,256 Lake 176 99 69,761 6,498 9% 76,358 Leon 20 129 66,674 6,317 9% 73,120 Bay 13 62 25,469 5,315 17% 30,846 Alachua 20 32 79,727 5,186 6% 84,945 Santa Rosa 25 39 27,898 4,671 14% 32,608 Martin 55 60 26,574 4,503 14% 31,137 St. Johns 45 31 42,845 4,320 9% 47,196 Okalosa 45 47 28,689 4,171	Marion	13	114	54,377	8,569	14%	63,060
Brevard 16 57 87,083 7,356 8% 94,496 Sarasota 15 57 77,062 7,177 9% 84,296 St. Lucie 255 59 45,103 7,094 14% 52,256 Lake 176 99 69,761 6,498 9% 76,358 Leon 20 129 66,674 6,317 9% 73,120 Bay 13 62 25,469 5,315 17% 30,846 Alachua 20 32 79,727 5,186 6% 84,945 Santa Rosa 25 39 27,898 4,671 14% 32,608 Martin 55 60 26,574 4,503 14% 31,137 St. Johns 45 31 42,845 4,320 9% 47,196 Okaloosa 45 47 28,689 4,171 13% 32,907 Clay 21 41 37,206 4,141<	Seminole	71	69	68,847	8,141	11%	77,057
Sarasota 15 57 77,062 7,177 9% 84,296 St. Lucie 255 59 45,103 7,094 14% 52,256 Lake 176 99 69,761 6,498 9% 76,358 Leon 20 129 66,674 6,317 9% 73,120 Bay 13 62 25,469 5,315 17% 30,846 Alachua 20 32 79,727 5,186 6% 84,945 Santa Rosa 25 39 27,898 4,671 14% 32,608 Martin 55 60 26,574 4,503 14% 31,137 St. Johns 45 31 42,845 4,320 9% 47,196 Okaloosa 45 47 28,689 4,171 13% 32,907 Clay 21 41 37,206 4,141 10% 41,388 Columbia 5 55 12,109 3,366	Pasco	145	56	70,970	8,083	10%	79,109
St. Lucie 255 59 45,103 7,094 14% 52,256 Lake 176 99 69,761 6,498 9% 76,358 Leon 20 129 66,674 6,317 9% 73,120 Bay 13 62 25,469 5,315 17% 30,846 Alachua 20 32 79,727 5,186 6% 84,945 Santa Rosa 25 39 27,898 4,671 14% 32,608 Martin 55 60 26,574 4,503 14% 31,137 St. Johns 45 31 42,845 4,320 9% 47,196 Okaloosa 45 47 28,689 4,171 13% 32,907 Clay 21 41 37,206 4,141 10% 41,388 Columbia 5 55 12,109 3,366 22% 15,530 Indidian River 50 13 28,225 <t< td=""><td>Brevard</td><td>16</td><td>57</td><td>87,083</td><td>7,356</td><td>8%</td><td>94,496</td></t<>	Brevard	16	57	87,083	7,356	8%	94,496
Lake 176 99 69,761 6,498 9% 76,358 Leon 20 129 66,674 6,317 9% 73,120 Bay 13 62 25,469 5,315 17% 30,846 Alachua 20 32 79,727 5,186 6% 84,945 Santa Rosa 25 39 27,898 4,671 14% 32,608 Martin 55 60 26,574 4,503 14% 31,137 St. Johns 45 31 42,845 4,320 9% 47,196 Okaloosa 45 47 28,689 4,171 13% 32,907 Clay 21 41 37,206 4,141 10% 41,388 Coltumbia 5 55 12,109 3,366 22% 15,530 Indian River 50 13 28,225 2,839 9% 31,077 Chariotte 8 37 27,246 2,	Sarasota	15	57	77,062	7,177	9%	84,296
Leon 20 129 66,674 6,317 9% 73,120 Bay 13 62 25,469 5,315 17% 30,846 Alachua 20 32 79,727 5,186 6% 84,945 Santa Rosa 25 39 27,898 4,671 14% 32,608 Martin 55 60 26,574 4,503 14% 31,137 St. Johns 45 31 42,845 4,320 9% 47,196 Okaloosa 45 47 28,689 4,171 13% 32,907 Clay 21 41 37,206 4,141 10% 41,388 Columbia 5 55 12,109 3,366 22% 15,530 Indian River 50 13 28,225 2,839 9% 31,077 Charlotte 8 37 27,246 2,707 9% 29,990 Hernando 5 23 21,123 2	St. Lucie	255	59	45,103	7,094	14%	52,256
Bay 13 62 25,469 5,315 17% 30,846 Alachua 20 32 79,727 5,186 6% 84,945 Santa Rosa 25 39 27,898 4,671 14% 32,608 Martin 55 60 26,574 4,503 14% 31,137 St. Johns 45 31 42,845 4,320 9% 47,196 Okaloosa 45 47 28,689 4,171 13% 32,907 Clay 21 41 37,206 4,141 10% 41,388 Columbia 5 55 12,109 3,366 22% 15,530 Indian River 50 13 28,225 2,839 9% 31,077 Charlotte 8 37 27,246 2,707 9% 29,990 Hernando 5 23 21,123 2,668 11% 23,814 Suwannee 1 49 7,701 <td< td=""><td>Lake</td><td>176</td><td>99</td><td>69,761</td><td>6,498</td><td>9%</td><td>76,358</td></td<>	Lake	176	99	69,761	6,498	9%	76,358
Bay 13 62 25,469 5,315 17% 30,846 Alachua 20 32 79,727 5,186 6% 84,945 Santa Rosa 25 39 27,898 4,671 14% 32,608 Martin 55 60 26,574 4,503 14% 31,137 St. Johns 45 31 42,845 4,320 9% 47,196 Okaloosa 45 47 28,689 4,171 13% 32,907 Clay 21 41 37,206 4,141 10% 41,388 Columbia 5 55 12,109 3,366 22% 15,530 Indian River 50 13 28,225 2,839 9% 31,077 Charlotte 8 37 27,246 2,707 9% 29,990 Hernando 5 23 21,123 2,668 11% 23,814 Suwannee 1 49 7,701 <td< td=""><td>Leon</td><td>20</td><td>129</td><td>66,674</td><td>6,317</td><td>9%</td><td>73,120</td></td<>	Leon	20	129	66,674	6,317	9%	73,120
Alachua 20 32 79,727 5,186 6% 84,945 Santa Rosa 25 39 27,898 4,671 14% 32,608 Martin 55 60 26,574 4,503 14% 31,137 St. Johns 45 31 42,845 4,320 9% 47,196 Okaloosa 45 47 28,689 4,171 13% 32,907 Clay 21 41 37,206 4,141 10% 41,388 Columbia 5 55 12,109 3,366 22% 15,530 Indian River 50 13 28,225 2,839 9% 31,077 Charlotte 8 37 27,246 2,707 9% 29,990 Hernando 5 23 21,123 2,668 11% 23,814 Suwannee 1 49 7,701 2,438 24% 10,188 Jackson 8 13 12,891 2,363 15% 15,267 Gadsden 5 41 12,560 2,353 16% 14,954 Citrus 62 9 20,059 2,117 10% 22,185 Citrus 62 9 20,059 2,117 10% 22,185 Hendry 19 7,315 1,977 21% 9,311 Sumter 22 19 18,921 1,872 9% 20,812 Highlands 11 10 16,738 1,830 10% 18,578 Putnam 3 14 13,141 1,788 12% 14,943 Monroe 53 12 14,401 1,714 11% 16,127 Nassau 35 19 16,262 1,619 9% 17,900 Walton 35 9,660 1,524 14% 11,219 Desoto 6 6 6 8,838 1,490 14% 10,334 Flagler 8 16 16,185 1,310 7% 17,511 Okeechobee 2 15 8,649 1,244 13% 9,908	Bay	13	62	25,469	5,315	17%	30,846
Martin 55 60 26,574 4,503 14% 31,137 St. Johns 45 31 42,845 4,320 9% 47,196 Okaloosa 45 47 28,689 4,171 13% 32,907 Clay 21 41 37,206 4,141 10% 41,388 Columbia 5 55 12,109 3,366 22% 15,530 Indian River 50 13 28,225 2,839 9% 31,077 Charlotte 8 37 27,246 2,707 9% 29,990 Hernando 5 23 21,123 2,668 11% 23,814 Suwannee 1 49 7,701 2,438 24% 10,188 Jackson 8 13 12,891 2,363 15% 15,267 Gadsden 5 41 12,560 2,353 16% 14,954 Citrus 62 9 20,059 2	Alachua	20	32	79,727	5,186	6%	84,945
St. Johns 45 31 42,845 4,320 9% 47,196 Okaloosa 45 47 28,689 4,171 13% 32,907 Clay 21 41 37,206 4,141 10% 41,388 Columbia 5 55 12,109 3,366 22% 15,530 Indian River 50 13 28,225 2,839 9% 31,077 Charlotte 8 37 27,246 2,707 9% 29,990 Hernando 5 23 21,123 2,668 11% 23,814 Suwannee 1 49 7,701 2,438 24% 10,188 Jackson 8 13 12,891 2,363 15% 15,267 Gadsden 5 41 12,560 2,353 16% 14,954 Citrus 62 9 20,059 2,117 10% 22,185 Hendry 19 7,315 1,977 21% 9,311 Sumter 22 19 18,921 1,872	Santa Rosa	25	39	27,898	4,671	14%	32,608
Okaloosa 45 47 28,689 4,171 13% 32,907 Clay 21 41 37,206 4,141 10% 41,388 Columbia 5 55 12,109 3,366 22% 15,530 Indian River 50 13 28,225 2,839 9% 31,077 Charlotte 8 37 27,246 2,707 9% 29,990 Hernando 5 23 21,123 2,668 11% 23,814 Suwannee 1 49 7,701 2,438 24% 10,188 Jackson 8 13 12,891 2,363 15% 15,267 Gadsden 5 41 12,560 2,353 16% 14,954 Citrus 62 9 20,059 2,117 10% 22,185 Hendry 19 7,315 1,977 21% 9,311 Sumter 22 19 18,921 1,872 9% 20,812 Highlands 11 10 16,738 1,830	Martin	55	60	26,574	4,503	14%	31,137
Okaloosa 45 47 28,689 4,171 13% 32,907 Clay 21 41 37,206 4,141 10% 41,388 Columbia 5 55 12,109 3,366 22% 15,530 Indian River 50 13 28,225 2,839 9% 31,077 Charlotte 8 37 27,246 2,707 9% 29,990 Hernando 5 23 21,123 2,668 11% 23,814 Suwannee 1 49 7,701 2,438 24% 10,188 Jackson 8 13 12,891 2,363 15% 15,267 Gadsden 5 41 12,560 2,353 16% 14,954 Citrus 62 9 20,059 2,117 10% 22,185 Hendry 19 7,315 1,977 21% 9,311 Sumter 22 19 18,921 1,872 9% 20,812 Highlands 11 10 16,738 1,830	St. Johns	45	31	42,845	4,320	9%	47,196
Columbia 5 55 12,109 3,366 22% 15,530 Indian River 50 13 28,225 2,839 9% 31,077 Charlotte 8 37 27,246 2,707 9% 29,990 Hernando 5 23 21,123 2,668 11% 23,814 Suwannee 1 49 7,701 2,438 24% 10,188 Jackson 8 13 12,891 2,363 15% 15,267 Gadsden 5 41 12,560 2,353 16% 14,954 Citrus 62 9 20,059 2,117 10% 22,185 Hendry 19 7,315 1,977 21% 9,311 Sumter 22 19 18,921 1,872 9% 20,812 Highlands 11 10 16,738 1,830 10% 18,578 Putnam 3 14 13,141 1,788 1	Okaloosa	45	47	28,689	4,171	13%	32,907
Indian River 50 13 28,225 2,839 9% 31,077 Charlotte 8 37 27,246 2,707 9% 29,990 Hernando 5 23 21,123 2,668 11% 23,814 Suwannee 1 49 7,701 2,438 24% 10,188 Jackson 8 13 12,891 2,363 15% 15,267 Gadsden 5 41 12,560 2,353 16% 14,954 Citrus 62 9 20,059 2,117 10% 22,185 Hendry 19 7,315 1,977 21% 9,311 Sumter 22 19 18,921 1,872 9% 20,812 Highlands 11 10 16,738 1,830 10% 18,578 Putnam 3 14 13,141 1,788 12% 14,943 Monroe 53 12 14,401 1,714 11	Clay	21	41	37,206	4,141	10%	41,388
Charlotte 8 37 27,246 2,707 9% 29,990 Hernando 5 23 21,123 2,668 11% 23,814 Suwannee 1 49 7,701 2,438 24% 10,188 Jackson 8 13 12,891 2,363 15% 15,267 Gadsden 5 41 12,560 2,353 16% 14,954 Citrus 62 9 20,059 2,117 10% 22,185 Hendry 19 7,315 1,977 21% 9,311 Sumter 22 19 18,921 1,872 9% 20,812 Highlands 11 10 16,738 1,830 10% 18,578 Putnam 3 14 13,141 1,788 12% 14,943 Monroe 53 12 14,401 1,714 11% 16,127 Nassau 35 19 16,262 1,619 9% 17,900 Walton 35 9,660 1,524 14% 1	Columbia	5	55	12,109	3,366	22%	15,530
Hernando 5 23 21,123 2,668 11% 23,814 Suwannee 1 49 7,701 2,438 24% 10,188 Jackson 8 13 12,891 2,363 15% 15,267 Gadsden 5 41 12,560 2,353 16% 14,954 Citrus 62 9 20,059 2,117 10% 22,185 Hendry 19 7,315 1,977 21% 9,311 Sumter 22 19 18,921 1,872 9% 20,812 Highlands 11 10 16,738 1,830 10% 18,578 Putnam 3 14 13,141 1,788 12% 14,943 Monroe 53 12 14,401 1,714 11% 16,127 Nassau 35 19 16,262 1,619 9% 17,900 Walton 35 9,660 1,524 14% 11,219 Desoto 6 6 8,838 1,490 14% 10,33	Indian River	50	13	28,225	2,839	9%	31,077
Suwannee 1 49 7,701 2,438 24% 10,188 Jackson 8 13 12,891 2,363 15% 15,267 Gadsden 5 41 12,560 2,353 16% 14,954 Citrus 62 9 20,059 2,117 10% 22,185 Hendry 19 7,315 1,977 21% 9,311 Sumter 22 19 18,921 1,872 9% 20,812 Highlands 11 10 16,738 1,830 10% 18,578 Putnam 3 14 13,141 1,788 12% 14,943 Monroe 53 12 14,401 1,714 11% 16,127 Nassau 35 19 16,262 1,619 9% 17,900 Walton 35 9,660 1,524 14% 11,219 Desoto 6 6 8,838 1,490 14% 10,334 Flagler 8 16 16,185 1,310 7% 17,511<	Charlotte	8	37	27,246	2,707	9%	29,990
Jackson 8 13 12,891 2,363 15% 15,267 Gadsden 5 41 12,560 2,353 16% 14,954 Citrus 62 9 20,059 2,117 10% 22,185 Hendry 19 7,315 1,977 21% 9,311 Sumter 22 19 18,921 1,872 9% 20,812 Highlands 11 10 16,738 1,830 10% 18,578 Putnam 3 14 13,141 1,788 12% 14,943 Monroe 53 12 14,401 1,714 11% 16,127 Nassau 35 19 16,262 1,619 9% 17,900 Walton 35 9,660 1,524 14% 11,219 Desoto 6 6 8,838 1,490 14% 10,334 Flagler 8 16 16,185 1,310 7% 17,511 Okeechobee 2 15 8,649 1,244 13% 9,908	Hernando	5	23	21,123	2,668	11%	23,814
Gadsden 5 41 12,560 2,353 16% 14,954 Citrus 62 9 20,059 2,117 10% 22,185 Hendry 19 7,315 1,977 21% 9,311 Sumter 22 19 18,921 1,872 9% 20,812 Highlands 11 10 16,738 1,830 10% 18,578 Putnam 3 14 13,141 1,788 12% 14,943 Monroe 53 12 14,401 1,714 11% 16,127 Nassau 35 19 16,262 1,619 9% 17,900 Walton 35 9,660 1,524 14% 11,219 Desoto 6 6 8,838 1,490 14% 10,334 Flagler 8 16 16,185 1,310 7% 17,511 Okeechobee 2 15 8,649 1,244 13% 9,908	Suwannee	1	49	7,701	2,438	24%	10,188
Citrus 62 9 20,059 2,117 10% 22,185 Hendry 19 7,315 1,977 21% 9,311 Sumter 22 19 18,921 1,872 9% 20,812 Highlands 11 10 16,738 1,830 10% 18,578 Putnam 3 14 13,141 1,788 12% 14,943 Monroe 53 12 14,401 1,714 11% 16,127 Nassau 35 19 16,262 1,619 9% 17,900 Walton 35 9,660 1,524 14% 11,219 Desoto 6 6 8,838 1,490 14% 10,334 Flagler 8 16 16,185 1,310 7% 17,511 Okeechobee 2 15 8,649 1,244 13% 9,908	Jackson	8	13	12,891	2,363	15%	15,267
Hendry 19 7,315 1,977 21% 9,311 Sumter 22 19 18,921 1,872 9% 20,812 Highlands 11 10 16,738 1,830 10% 18,578 Putnam 3 14 13,141 1,788 12% 14,943 Monroe 53 12 14,401 1,714 11% 16,127 Nassau 35 19 16,262 1,619 9% 17,900 Walton 35 9,660 1,524 14% 11,219 Desoto 6 6 8,838 1,490 14% 10,334 Flagler 8 16 16,185 1,310 7% 17,511 Okeechobee 2 15 8,649 1,244 13% 9,908	Gadsden	5	41	12,560	2,353	16%	14,954
Sumter 22 19 18,921 1,872 9% 20,812 Highlands 11 10 16,738 1,830 10% 18,578 Putnam 3 14 13,141 1,788 12% 14,943 Monroe 53 12 14,401 1,714 11% 16,127 Nassau 35 19 16,262 1,619 9% 17,900 Walton 35 9,660 1,524 14% 11,219 Desoto 6 6 8,838 1,490 14% 10,334 Flagler 8 16 16,185 1,310 7% 17,511 Okeechobee 2 15 8,649 1,244 13% 9,908	Citrus	62	9	20,059	2,117	10%	22,185
Highlands 11 10 16,738 1,830 10% 18,578 Putnam 3 14 13,141 1,788 12% 14,943 Monroe 53 12 14,401 1,714 11% 16,127 Nassau 35 19 16,262 1,619 9% 17,900 Walton 35 9,660 1,524 14% 11,219 Desoto 6 6 8,838 1,490 14% 10,334 Flagler 8 16 16,185 1,310 7% 17,511 Okeechobee 2 15 8,649 1,244 13% 9,908	Hendry		19	7,315	1,977	21%	9,311
Putnam 3 14 13,141 1,788 12% 14,943 Monroe 53 12 14,401 1,714 11% 16,127 Nassau 35 19 16,262 1,619 9% 17,900 Walton 35 9,660 1,524 14% 11,219 Desoto 6 6 8,838 1,490 14% 10,334 Flagler 8 16 16,185 1,310 7% 17,511 Okeechobee 2 15 8,649 1,244 13% 9,908	Sumter	22	19	18,921	1,872	9%	20,812
Putnam 3 14 13,141 1,788 12% 14,943 Monroe 53 12 14,401 1,714 11% 16,127 Nassau 35 19 16,262 1,619 9% 17,900 Walton 35 9,660 1,524 14% 11,219 Desoto 6 6 8,838 1,490 14% 10,334 Flagler 8 16 16,185 1,310 7% 17,511 Okeechobee 2 15 8,649 1,244 13% 9,908	Highlands	11	10	16,738	1,830	10%	18,578
Monroe 53 12 14,401 1,714 11% 16,127 Nassau 35 19 16,262 1,619 9% 17,900 Walton 35 9,660 1,524 14% 11,219 Desoto 6 6 8,838 1,490 14% 10,334 Flagler 8 16 16,185 1,310 7% 17,511 Okeechobee 2 15 8,649 1,244 13% 9,908	Putnam	3	14	13,141	1,788	12%	14,943
Nassau 35 19 16,262 1,619 9% 17,900 Walton 35 9,660 1,524 14% 11,219 Desoto 6 6 8,838 1,490 14% 10,334 Flagler 8 16 16,185 1,310 7% 17,511 Okeechobee 2 15 8,649 1,244 13% 9,908	Monroe	53	12	14,401		11%	16,127
Walton 35 9,660 1,524 14% 11,219 Desoto 6 6 8,838 1,490 14% 10,334 Flagler 8 16 16,185 1,310 7% 17,511 Okeechobee 2 15 8,649 1,244 13% 9,908	Nassau	35	19	16,262		9%	17,900
Desoto 6 6 8,838 1,490 14% 10,334 Flagler 8 16 16,185 1,310 7% 17,511 Okeechobee 2 15 8,649 1,244 13% 9,908	Walton						
Flagler 8 16 16,185 1,310 7% 17,511 Okeechobee 2 15 8,649 1,244 13% 9,908	Desoto	6					
Okeechobee 2 15 8,649 1,244 13% 9,908		8	16			7%	
	Okeechobee		15				·
	Taylor	6	29			20%	6,068

COVID-19: All Florida residents with test results reported

Data through Aug 31, 2020 verified as of Sep 1, 2020 at 09:25 AM

Data in this report are provisional and subject to change.

The table below includes persons with laboratory results that the Department of Health has received electronically or by mail/fax for Florida residents.

County	Awaiting testing	Inconclusive	Negative	Positive	Percent positive	Total tested
Lafayette	4	12	1,374	1,204	46%	2,590
Baker	37	26	5,645	1,164	17%	6,835
Hardee	4	9	5,917	1,097	16%	7,023
Washington	12	21	5,737	998	15%	6,756
Levy	1	8	6,528	917	12%	7,453
Wakulla	3	36	8,071	890	10%	8,997
Madison	1	11	4,651	863	16%	5,525
Gulf	2	5	4,584	817	15%	5,406
Bradford	1	20	5,091	753	13%	5,864
Dixie	1	12	4,097	734	15%	4,843
Hamilton	1	2	4,565	698	13%	5,265
Holmes	2	9	4,328	629	13%	4,966
Union		16	8,149	603	7%	8,768
Calhoun	1	10	4,007	570	12%	4,587
Franklin	3	5	4,059	545	12%	4,609
Jefferson		15	2,918	494	14%	3,427
Gilchrist	1	9	3,754	468	11%	4,231
Glades		1	813	458	36%	1,272
Liberty			2,849	436	13%	3,285
Unknown	2	35	7,004	256	4%	7,295
Total	3,430	6,995	4,032,191	624,116	13%	4,663,302

Data through Aug 31, 2020 verified as of Sep 1, 2020 at 09:25 AM

Data in this report are provisional and subject to change.

Reporting lab	Inconclusive	Negative	Positive	Percent positive	Total
LABORATORY CORPORATION OF AMERICA	1,398	809,195	111,154	12%	921,747
QUEST DIAGNOSTICS - TAMPA	6,776	772,706	112,753	13%	892,235
BIO REFERENCE LABORATORIES, INC	6,910	526,234	103,249	16%	636,393
GENETWORX	662	390,623	32,867	8%	424,152
CURATIVE LABS	4,777	299,406	30,989	9%	335,172
REALTOX LABS LLC	3,045	241,619	42,285	15%	286,949
NORTHWEST LABORATORY	232	117,658	6,210	5%	124,100
ADVENT HEALTH LAB	112	101,309	14,137	12%	115,558
ELABNETWORK	849	100,527	8,781	8%	110,157
MEDICAL DIAGNOSTIC LABORATORIES	852	88,551	12,641	12%	102,044
KORVALABS, INC	1,183	86,978	4,404	5%	92,565
MAKO GENOMICS	4,674	72,069	13,300	15%	90,043
MAYO CLINIC LABORATORIES	198	68,422	7,190	9%	75,810
BIOCOLLECTIONS WORLDWIDE, INC	410	63,601	10,047	14%	74,058
MEMORIAL REGIONAL HOSPITAL SOUTH	20	53,935	13,306	20%	67,261
QUEST DIAGNOSTICS NICHOLS INSTITUTE, INC.	287	58,087	7,756	12%	66,130
BAYCARE LABORATORIES LLC	354	59,360	5,835	9%	65,549
BPHL-JACKSONVILLE	15	52,875	9,622	15%	62,512
SACRED HEART HOSPITAL LABORATORY	2	50,900	6,514	11%	57,416
ORLANDO REG MED CENTER CLINICAL LAB	495	47,371	5,855	11%	53,721
DIATHERIX LABORATORIES		41,525	6,020	13%	47,545
TAMPA GENERAL HOSPITAL	4	43,302	3,381	7%	46,687
UF PATHLABS	33	43,536	1,994	4%	45,563
BPHL-MIAMI	216	36,358	8,057	18%	44,631
TESTING MATTERS INC		38,573	5,131	12%	43,704
RCA LABORATORY SERVICES, LLC		39,707	1,709	4%	41,416
Florida_Hospital	50	35,572	4,567	11%	40,189
ARUP LABORATORIES		37,336	2,518	6%	39,854
VIRACOR-EUROFINS LABORATORIES		28,782	8,848	24%	37,630
JACKSON MEMORIAL HOSPITAL CLINICAL LAB	79	29,194	7,007	19%	36,280
BPHL-TAMPA (SPECTRUM BLVD)	45	29,408	5,046	15%	34,499
SUNPATH MEDICAL DIAGNOSTICS LABORATORY	212	27,841	4,775	15%	32,828
SHANDS AT THE UNIVERSITY OF FLORIDA	197	28,740	1,667	5%	30,604
AIT LABORATORIES		26,387	3,092	10%	29,479
LAKELAND REGIONAL MEDICAL CENTER	83	24,518	2,993	11%	27,594
ST VINCENT'S MEDICAL CENTER - RIVERSIDE	1	23,928	2,789	10%	26,718
CAPE CORAL HOSPITAL CLINICAL LABORATORY	1	17,622	3,120	15%	20,743
WALGREENS	11	17,609	3,003	15%	20,623
IMPACT HEALTH BIOMETRIC TESTING, INC	213	17,624	2,480	12%	20,317
AMERICAN HEALTH ASSOCIATES	8	17,819	2,383	12%	20,210
AKESOGEN		16,505	2,553	13%	19,058
BROWARD GENERAL MEDICAL CENTER-CLINICAL LAB	2	15,852	2,103	12%	17,957
BAPTIST MEDICAL CENTER JACKSONVILLE	1	15,768	1,039	6%	16,808
NIZNIK LAB CORP	348	11,262	5,046	30%	16,656
SHANDS JACKSONVILLE MEDICAL CENTER INC	31	14,783	1,400	9%	16,214
BAPTIST HOSPITAL OF MIAMI CLINICAL LABORATORY	33	13,129	2,840	18%	16,002
TALLAHASSEE MEMORIAL HOSPITAL	79	14,123	1,098	7%	15,300
	10	,	2,300	. 70	10,000

Data through Aug 31, 2020 verified as of Sep 1, 2020 at 09:25 AM

Data in this report are provisional and subject to change.

Reporting lab	Inconclusive	Negative	Positive	Percent positive	Total
ADVENTHEALTH DAYTONA BEACH	27	13,599	1,049	7%	14,675
STATLAB_MOBILE	1	12,772	1,150	8%	13,923
FLORIDA HOSPITAL - TAMPA	5	12,571	1,264	9%	13,840
APPLIED INGENUITY DIAGNOSTICS LLC		12,800	820	6%	13,620
SARASOTA MEMORIAL HOSPITAL MAIN LAB	12	12,316	1,064	8%	13,392
ACCESS DX LABORATORY	138	11,593	1,552	12%	13,283
NAPLES COMMUNITY HOSPITAL	26	11,302	1,331	11%	12,659
PALMETTO GENERAL HOSPITAL LAB	3	9,718	2,905	23%	12,626
CLEVELAND CLINIC HOSPITAL LAB	4	11,132	1,185	10%	12,321
ST JOSEPHS HOSPITAL LABORATORY	11	10,659	1,620	13%	12,290
MOUNT SINAI MEDICAL CENTER	6	10,596	1,260	11%	11,862
MILLENNIUM PHYSICIAN GROUP		9,873	1,919	16%	11,792
NICKLAUS CHILDREN'S HOSPITAL	39	9,186	2,175	19%	11,400
UNIVERSITY OF MIAMI HOSPITAL	9	9,639	1,710	15%	11,358
NORTH FLORIDA REGIONAL MEDICAL CENTER		9,922	1,147	10%	11,069
ECCO LAB GROUP CO	279	7,722	2,573	24%	10,574
JFK MEDICAL CENTER LAB	1	8,571	1,584	16%	10,156
INTEGRATED REGIONAL LABORATORIES LLP		8,272	1,581	16%	9,853
BRANDON REGIONAL HOSPITAL		8,238	1,475	15%	9,713
SAINT MARY'S MEDICAL CENTER	13	8,375	1,322	14%	9,710
SOUTH MIAMI HOSPITAL LAB	12	8,304	1,217	13%	9,533
JUPITER MEDICAL CENTER LAB	41	8,391	1,074	11%	9,506
QUEST NEW ENGLAND	35	8,100	1,000	11%	9,135
ABL MEDICAL CARE LLC		8,334	682	8%	9,016
MORTON PLANT HOSPITAL-ADLER INSTITUTE	8	8,322	663	7%	8,993
LARKIN COMMUNITY HOSPITAL INC DBA CARDIOTROPIC		5,111	3,443	40%	8,554
WELLINGTON REGIONAL MED CTR LAB	3	7,349	1,167	14%	8,519
FLORIDA HOSPITAL WATERMAN LABORATORY	17	7,822	665	8%	8,504
LABCORP BURLINGTON (LPP)	3	8,082	406	5%	8,491
INDIAN RIVER MEDICAL CENTER LAB	J. Company	7,745	516	6%	8,261
PANCARE OF FLORIDA INC		7,378	570	7%	7,948
BIOCERNA LABS	295	6,371	1,168	15%	7,834
MEMORIAL REGIONAL HOSPITAL CLINICAL LABORATORY	293	7,057	546	7%	7,611
QUEST DIAGNOSTICS INFECTIOUS DISEASE INC					
	49	5,663	1,532	21%	7,244
LARKIN COMMUNITY HOSPITAL	10	6,041	1,131	16%	7,182
LEESBURG REGIONAL MEDICAL CENTER	40	6,409	771	11%	7,180
HOMESTEAD HOSPITAL CLINICAL LABORATORY	13	5,533	1,615	23%	7,161
REAL DIAGNOSTICS	77	6,554	471	7%	7,102
ARNOLD PALMER MEDICAL CENTER CLINICAL LAB		6,844	249	4%	7,093
DRS CLACK SPENCER WHITE & MCCORMACK PA D/B/A		6,332	742	10%	7,074
DELRAY MEDICAL CENTER	2	6,108	753	11%	6,863
BAPTIST HOSPITAL OF MIAMI MOLECULAR DIAGNOSTICS	58	5,811	846	13%	6,715
AEGIS SCIENCES CORPORATION	27	6,022	558	8%	6,607
OSCEOLA REGIONAL MEDICAL CENTER	1	5,540	1,047	16%	6,588

Data through Aug 31, 2020 verified as of Sep 1, 2020 at 09:25 AM

Data in this report are provisional and subject to change.

Reporting lab	Inconclusive	Negative	Positive	Percent positive	Total
Lee Memorial Hospital		5,093	1,464	22%	6,557
MEMORIAL HOSPITAL JACKSONVILLE	8	5,175	1,345	21%	6,528
WEST KENDALL BAPTIST HOSPITAL LABORATORY	4	5,139	1,383	21%	6,526
ST ANTHONY'S HOSPITAL LAB	11	5,598	740	12%	6,349
WINTER HAVEN HOSPITAL CLINICAL LABORATORY	1	5,237	992	16%	6,230
LAWNWOOD REGIONAL MEDICAL CENTER	1	5,158	952	16%	6,111
QUEST DIAGNOSTICS - WEST HILLS	21	5,728	218	4%	5,967
BOSTON HEART DIAGNOSTICS CORP		5,083	852	14%	5,935
GOOD SAMARITAN MEDICAL CENTER LAB	1	4,892	922	16%	5,815
BAPTIST MEDICAL CENTER SOUTH		5,394	395	7%	5,789
ST JOSEPHS HOSPITAL	7	4,936	724	13%	5,667
MEASE COUNTRYSIDE LAB	1	5,019	538	10%	5,558
ORANGE PARK MEDICAL CENTER	9	4,392	1,152	21%	5,553
GULF COAST MEDICAL CENTER MICROLAB		4,060	1,336	25%	5,396
BETHESDA HOSPITAL EAST		4,571	590	11%	5,161
HALIFAX MEDICAL CENTER LAB	22	4,403	713	14%	5,138
BAPTIST HOSPITAL LABORATORY	4	4,302	816	16%	5,122
MARTIN HOSPITAL SOUTH LAB	•	4,763	279	6%	5,042
WEST FLORIDA HOSPITAL LAB		3,949	1,058	21%	5,007
FLORIDA HOSPITAL HEARTLAND MED CTR CLINICAL LAB	1	4,470	510	10%	4,981
QUEST DIAGNOSTICS NICHOLS INSTITUTE - SJC (ELR)	26	4,177	675	14%	4,878
WEST BOCA MEDICAL CENTER LAB	20	4,361	486	10%	4,847
MANATEE MEMORIAL HOSPITAL			486		
	2	4,358		10%	4,844
WESTSIDE REGIONAL MED CTR	2	3,870	932	19%	4,804
CORAL GABLES HOSPITAL CLINICAL LABORATORY	4	3,657	1,073	23%	4,730
ADVENTHEALTH WESLEY CHAPEL	1	4,329	386	8%	4,716
RUTGERS CLINICAL GENOMICS LABORATORY	10	4,479	190	4%	4,679
LARGO MEDICAL CENTER		3,984	582	13%	4,566
PALM BEACH GARDENS MEDICAL CTR LAB		4,110	428	9%	4,538
OAK HILL HOSPITAL	4	3,991	525	12%	4,516
NORTHWEST MEDICAL CENTER	1	3,511	1,004	22%	4,516
NCH NORTH NAPLES HOSPITAL LAB	5	3,881	623	14%	4,509
PATIENTS FIRST LAKE ELLA MEDICAL CENTER PA THE VILLAGES REGIONAL HOSPITAL		3,449 4,129	1,054 328	23% 7%	4,503 4,457
DOCTORS HOSPITAL	2	3,550	891	20%	4,443
MERCY HOSPITAL A CAMPUS OF PLANTATION GEN HOSP LAB	1	3,304	1,134	26%	4,439
HEALTH PARK MEDICAL CENTER CLINICAL LAB	-	3,559	850	19%	4,409
AVENTURA HOSPITAL LAB		3,265	1,109	25%	4,374
QUEST DIAGNOSTICS	4	3,871	373	9%	4,248
Capital Regional Medical Ctr		3,373	840	20%	4,213
MEMORIAL HOSPITAL WEST LABORATORY SERVICES	13	3,755	432	10%	4,200
CORAL SPRINGS MED CTR		3,664	445	11%	4,109
BROWARD HEALTH NORTH CLINICAL LABORATORY		3,517	581	14%	4,098
PALMS WEST HOSPITAL LAB	2	3,231	860	21%	4,093
NORTH SHORE MEDICAL CENTER		3,178	889	22%	4,067

Data through Aug 31, 2020 verified as of Sep 1, 2020 at 09:25 AM

Data in this report are provisional and subject to change.

Reporting lab	Inconclusive	Negative	Positive	Percent positive	Total
FLORIDA HOSPITAL ZEPHYRHILLS		3,750	303	7%	4,053
BLAKE MEDICAL CENTER		3,340	699	17%	4,039
EXACT SCIENCES LABORATORIES		3,678	345	9%	4,023
FLORIDA HOSPITAL FLAGLER	2	3,745	263	7%	4,010
FLORIDA MEDICAL CENTER - A CAMPUS OF NORTH SHORE	2	3,374	604	15%	3,980
FLORIDA HOSPITAL DELAND	8	3,166	622	16%	3,796
MOFFITT CANCER CENTER	5	3,654	74	2%	3,733
INFORM DIAGNOSTICS, INC		3,491	201	5%	3,692
REGIONAL MEDCIAL CENTER BAYONET POINT	2	3,386	298	8%	3,686
FLORIDA HOSPITAL OF CARROLLWOOD		3,172	500	14%	3,672
PLANTATION GENERAL HOSPITAL		2,777	889	24%	3,666
CLEVELAND CLINIC MARTIN SOUTH HOSPITAL		3,265	330	9%	3,595
BAYFRONT MEDICAL CENTER	12	2,676	892	25%	3,580
NEMOURS CHILDRENS HOSPITAL		3,457	90	3%	3,547
CARDIOTROPIC LABS	81	2,716	710	20%	3,507
MEDICAL CENTER OF TRINITY CLINICAL LABORATORY		3,000	487	14%	3,487
NORTHSIDE HOSPITAL AND HEART INSTITUTE		2,987	457	13%	3,444
INGENIOUS PERSONALIZED MEDICINE	25	2,423	953	28%	3,401
NEW YORK STATE ELR - SUNRISE MEDICAL LABORATORIES		3,288	77	2%	3,365
LAKE CITY MEDICAL CENTER		2,522	797	24%	3,319
OCALA REGIONAL MEDICAL CENTER		2,840	425	13%	3,265
DR. P. PHILLIPS HOSPITAL		3,101	137	4%	3,238
BAPTIST MEDICAL CENTER - BEACHES		2,987	205	6%	3,192
FULGENT DIAGNOSTICS	80	2,848	188	6%	3,116
CENTRAL FLORIDA REGIONAL HOSPITAL		2,677	402	13%	3,079
MORTON PLANT-MEASE	1	2,823	216	7%	3,040
LEON MEDICAL CENTERS LLC		2,430	604	20%	3,034
GULF COAST MEDICAL CENTER LAB		2,356	666	22%	3,022
ST JOSEPHS NORTH HOSPITAL LAB		2,666	338	11%	3,004
IMPERIAL POINT MEDICAL CENTER		2,679	282	10%	2,961
LAKEWOOD RANCH MEDICAL CENTER		2,684	264	9%	2,948
NIGHT LITE PEDIATRICS	1	2,233	712	24%	2,946
ALL CHILDREN'S HOSPITAL LAB		2,628	187	7%	2,815
SOUTH LAKE HOSPITAL		2,637	130	5%	2,767
ST LUCIE MEDICAL CENTER		2,191	552	20%	2,743
UHEALTH CORAL GABLES/LENNAR MED CTR		2,589	131	5%	2,720
SOUTH FLORIDA BAPTIST HOSPITAL MICRO	1	2,277	407	15%	2,685
POINCIANA MEDICAL CENTER		1,940	716	27%	2,656
PHYSICIANS REGIONAL MEDICAL CENTER - PINE RIDGE RD		2,130	486	19%	2,616
WEST MARION COMMUINITY HOSPTIAL LAB		2,221	336	13%	2,557
BAPTIST MEDICAL CENTER - NASSAU		2,424	130	5%	2,554
WESTCHESTER HOSPITAL	21	1,984	434	18%	2,439
SOUTH SEMINOLE HOSPITAL LABORATORY		2,318	100	4%	2,418
UNIVERSITY HOSPITAL AND MEDICAL CENTER		1,791	617	26%	2,408
MEDCOMP SCIENCES LLC	28	1,296	1,049	44%	2,373
	5	2,197	168	7%	2,370
FLORIDA HOSPITAL NORTH PINELLAS	0			1 /0	2.010

Data through Aug 31, 2020 verified as of Sep 1, 2020 at 09:25 AM

Data in this report are provisional and subject to change.

Reporting lab	Inconclusive	Negative	Positive	Percent positive	Total
ACCESS MEDICAL LABORATORIES		1,312	1,035	44%	2,347
FLORIDA HOSPITAL FISH MEMORIAL	1	2,000	345	15%	2,346
WEST PALM HOSPITAL LAB		2,002	333	14%	2,335
QUEST DIAGNOSTICS - ATLANTA	4	2,031	258	11%	2,293
WALGREEN CO	2	2,026	264	12%	2,292
MEMORIAL HOSPITAL MICRO		1,915	219	10%	2,134
ANNE BATES LEACH EYE HOSPITAL/ ABLEH MICROBIOLOGY LABORATORY		2,045	48	2%	2,093
ST PETERSBURG GENERAL HOSPITAL		1,570	492	24%	2,062
HEALTHQUEST ESOTERICS		1,289	766	37%	2,055
HIALEAH HOSPITAL	4	1,561	473	23%	2,038
MEMORIAL HOSPITAL- MIRAMAR	10	1,809	157	8%	1,976
QUEST DIAGNOSTICS LENEXA	17	1,771	163	8%	1,951
FORT WALTON BEACH MEDICAL CENTER		1,648	303	16%	1,951
ADVENTHEALTH OCALA LABORATORY		1,647	303	16%	1,950
BAPTIST NORTH EMERGENCY CENTER		1,436	502	26%	1,938
MEASE DUNEDIN HOSPITAL	4	1,747	186	10%	1,937
CITRUS MEMORIAL HOSPITAL LABORATORY		1,774	135	7%	1,909
NONA SCIENTIFIC	3	1,483	367	20%	1,853
CLEVELAND CLINIC TRADITION HOSPITAL		1,640	197	11%	1,837
OVIEDO MEDICAL CENTER		1,531	281	16%	1,812
LEE HEALTH COCONUT POINT CLINICAL LAB	1	1,400	341	20%	1,742
DOCTORS HOSPITAL OF SARASOTA CLINICAL LABORATORY		1,559	182	10%	1,741
WALGREENS OAKLAND PARK	3	1,527	194	11%	1,724
RAULERSON HOSPITAL		1,402	289	17%	1,691
MEMORIAL HOSPITAL PEMBROKE	3	1,478	209	12%	1,690
CLEVELAND CLINIC MARTIN NORTH HOSPITAL		1,420	208	13%	1,628
PALMS OF PASADENA HOSPITAL		1,380	227	14%	1,607
OPTEO LABORATORY		1,506	29	2%	1,535
P4 CLINICAL, LLC	24	1,309	187	12%	1,520
AVERO DIAGNOSTICS - IRVING		1,383	133	9%	1,516
AVECINA MEDICAL OAKLEAF		1,047	466	31%	1,513
PUTNAM COMMUNITY MEDICAL CENTER		1,302	208	14%	1,510
SOUTH BAY HOSPITAL MICRO		1,246	245	16%	1,491
BETHESDA HOSPITAL WEST		1,292	152	11%	1,444
PHYSICIANS REGIONAL MEDICAL CENTER - COLLIER BLVD	1	1,106	331	23%	1,438
LOWER KEYS MEDICAL CENTER		1,291	133	9%	1,424
TWIN CITIES HOSPITAL		1,262	136	10%	1,398
PWN HEALTH	7	929	454	33%	1,390
BARTOW REGIONAL MEDICAL CENTER	1	1,161	197	14%	1,359
	6	359	994	73%	
QUEST DIAGNOSTICS - MIRAMAR ST VINCENT'S MEDICAL CENTER - SOUTHSIDE	0				1,359
	7	1,307	27	2%	1,334
SYNERGY LABORATORIES PMCT Molecular Diagnostics Subsection	7	1,194	115	9%	1,316
BMCT Molecular Diagnostics Subsection		1,013	233	19%	1,246
HOLIDAY CVS LLC		1,227	6	0%	1,233
LAKESIDE MEDICAL CENTER		868	358	29%	1,226
SACRED HEART-EMERALD COAST		1,035	185	15%	1,220
CLINICORE		1,112	91	8%	1,203

Data through Aug 31, 2020 verified as of Sep 1, 2020 at 09:25 AM

Data in this report are provisional and subject to change.

Reporting lab	Inconclusive	Negative	Positive	Percent positive	Total
QUEST DIAGNOSTICS WOOD DALE	3	1,092	81	7%	1,176
GULF BREEZE HOSPITAL LAB	1	1,004	148	13%	1,153
HIGHLANDS REGIONAL MEDICAL CENTER		957	191	17%	1,148
UNIVERSITY OF MIAMI HOSPITAL & CLINICS	2	1,023	58	5%	1,083
PATIENTS CHOICE LABORATORIES		586	473	45%	1,059
UHEALTH DEERFIELD BEACH/UMSYLVESTER DEERFIELD BEACH LABORATORY	3	1,001	42	4%	1,046
VIKOR SCIENTIFIC	2	608	435	42%	1,045
AVECINA MEDICAL		752	262	26%	1,014
ORLANDO VA MEDICAL CENTER		858	151	15%	1,009
LMHS		901	76	8%	977
ENGLEWOOD COMMUNITY HOSPITAL		886	78	8%	964
BAPTIST EMERGENCY CENTER OAKLEAF		773	162	17%	935
MARINERS HOSPITAL		816	98	11%	914
GENE BY GENE, GENOMICS RESEARCH CENTER LAB	31	801	65	7%	897
AVENTUS BIOLABS	1	382	497	56%	880
BAPTIST HEALTH EMERGENCY CENTER COUNTRY WALK		704	155	18%	859
FLORIDA HOSPITAL ORLANDO		745	74	9%	819
CLARITY LAB SOLUTIONS		681	129	16%	810
BAPTIST EMERGENCY CENTER CLAY		701	103	13%	804
PATHNOSTICS		84	718	90%	802
ST VINCENTS CLAY COUNTY		775	26	3%	801
LABCORP	1	428	334	44%	763
CAPSTONE HEALTHCARE		473	255	35%	728
JACKSON HOSPITAL CLINICAL LABORATORY		642	85	12%	727
MINUTECLINIC LLC #3703		650	72	10%	722
FLORIDA LABORATORY ANALYSIS		478	244	34%	722
DESOTO MEMORIAL HOSPITAL CLINICAL LABORATORY	3	581	132	18%	716
Assurance Scientific Laboratories		547	152	22%	699
LABCORP RTP	3	93	587	86%	683
NIGHT LITE PEDIATRICS URGENT CARE		608	60	9%	668
ADVANCE MEDICAL OF NAPLES			664	100%	664
PHYSICIANS STAT LAB		138	508	79%	646
TAMPA COMMUNITY HOSPITAL		456	177	28%	633
FLOWERS HOSPITAL		579	47	8%	626
LAB24 INC	1	28	590	95%	619
BARDMOOR LABORATORY	1	545	72	12%	618
VAMC ORLANDO		303	305	50%	608
NONE		281	325	54%	606
EGLIN AIRFORCE BASE LAB		478	127	21%	605
PATIENTS FIRST - MAHAN DRIVE		164	429	72%	593
QUEST	4	146	441	75%	591
NCH NORTHEAST	3	373	193	34%	569
LEE MEMORIAL HOSPITAL LAB			563	100%	563
NCH HEALTHCARE SYSTEM MICROBIOLOGY LAB		1	562	100%	563
		350	209	37%	559
SANTA ROSA MEDICAL CENTER		000	_00	3170	000
SANTA ROSA MEDICAL CENTER WALGREENS ORLANDO		509	49	9%	558

Data through Aug 31, 2020 verified as of Sep 1, 2020 at 09:25 AM

Data in this report are provisional and subject to change.

Reporting lab	Inconclusive	Negative	Positive	Percent positive	Total
UNITED CLINICAL LABORATORY LLC		4	533	99%	537
QUEST DIAGNOSTICS - IRVING	10	347	178	33%	535
HOLY CROSS HOSPITAL LABORATORY			514	100%	514
HISTOPATHOLOGY SERVICES, LLC		437	65	13%	502
ASSOCIATED PATHOLOGISTS, LLC		411	88	18%	499
SOUTHEAST ALABAMA MEDICAL CENT		451	44	9%	495
MAVERICK LABS		347	140	29%	487
LUMINUS DIAGNOSTICS		337	149	31%	486
ARCPOINT LABS - FORT MYERS	2	367	109	23%	478
DYNIX DIAGNOSTICS	1	264	188	42%	453
ATLANTIS URGENT CARE		312	138	31%	450
PANCARE OF FLORIDA, INC			443	100%	443
MARTIN MEMORIAL LABORATORY AT ST LUCIE WEST		371	50	12%	421
AVECINA MEDICAL JULINGTON	1	206	202	49%	409
ORLANDO VETERANS AFFAIRS MEDICAL CENTER		112	296	73%	408
HOLIDAY CVS LLC DBA CVSPHARMACY #5155		402	4	1%	406
MEDARBOR DIAGNOSTICS		1	401	100%	402
LAB CORP	1	165	230	58%	396
UAB HIGHLANDS LABORATORY		387	3	1%	390
NEW YORK STATE ELR - NORTH SHORE LONG ISLAND JEWISH HEALTH		364	23	6%	387
NORTH FLORIDA PEDIATRICS-TALLAHASSEE		355	29	8%	384
QUEST DIAGNOSTICS NICHOLS INSTITUTE	5	353	17	5%	375
CLARITY LABS		313	49	14%	362
NEW YORK STATE ELR - NYU HOSPITALS CENTER CLINICAL LABORATORIES		350	12	3%	362
MEMORIAL PEMBROKE 24/7 CARE CENTER		268	93	26%	361
INFORM DIAGNOSTICS		349	3	1%	352
ECCOLAB GROUP	1	79	264	77%	344
NEW YORK STATE ELR - LENCO MEDICAL LABORATORY		322	13	4%	335
JAY HOSPITAL CLINICAL LABORATORY		248	86	26%	334
WATSON CLINIC LLP MAIN		216	103	32%	319
DAVITA LABS		292	26	8%	318
ADVENT HEALTH CENTRA CARE: WATERFORD LAKES		248	65	21%	313
NCF DIAGNOSTICS & DNA TECHNOLOGIES	10	57	242	78%	309
CENTRA CARE - WATERFORD LAKES		238	69	22%	307
NEW YORK STATE ELR - DEPARTMENT OF CLINICAL LABS		301	5	2%	306
CORE DIAGNOSTIC LABORATORIES LLC		219	75	26%	294
NITE LITE PEDIATRICS		177	114	39%	291
TENNESSEE DOH - NASHVILLE	2	255	32	11%	289
STEWARD REFERENCE LABORATORY		140	149	52%	289
SUNRISE MEDICAL LABORATORIES		223	62	22%	285
TALLAHASSEE PRIMARY CARE ASSOCIATES		274	9	3%	283
BAPTIST MD ANDERSON CANCER CENTER		279	2	1%	281
TEMPUS CLINICAL LABORATORY	1	253	24	9%	278
VETERANS AFFAIRS MEDICAL CENTER LAB	_	9	267	97%	276
LABCORP TAMPA	1	31	244	88%	276
BAYA URGENT CARE	-	3	262	99%	265
		150	115	43%	265

Data through Aug 31, 2020 verified as of Sep 1, 2020 at 09:25 AM

Data in this report are provisional and subject to change.

Reporting lab	Inconclusive	Negative	Positive	Percent positive	Total
FLAGLER HOSPITAL	5	18	241	91%	264
FULGENT DIAGNOSTICS LABORATORY	4	248	8	3%	260
FLO-MEDILAB SERVICES		82	177	68%	259
SANFORD REFERENCE LAB		248	10	4%	258
UNKNOWN		16	240	94%	256
GENESIS REFERENCE LABORATORIES		1	254	100%	255
EXPRESS GENE MOLECULAR DIAGNOSTIC LABORATORY		2	246	99%	248
LABTECH DIAGNOSTIC		121	127	51%	248
HOLMES REGIONAL MEDICAL CENTER		3	241	99%	244
AMELIA URGENT CARE		95	149	61%	244
EUROFINS NTD, LLC		213	28	12%	241
SMA SPECIALITY MEDICAL LAB		63	172	73%	235
JAMES A. HALEY VETERANS MICRO LAB			229	100%	229
ASCEND CLINICAL		224	4	2%	228
HENDRY REGIONAL MEDICAL CENTER		9	218	96%	227
ST CLOUD REGIONAL MEDICAL CENTER		126	99	44%	225
CENTRA CARE		35	182	84%	217
BIOCERNA LLC	8	156	53	24%	217
MEDSCAN LABORATORY INC		136	80	37%	216
TOM LEE COMMUNITY HEALTH CENTER		6	207	97%	213
MINI ER ADULT AND PEDIATRIC URGENT CARE		201	11	5%	212
FLORIDA WOMAN CARE LABORATORY LLC		189	23	11%	212
MOLECULAR INFECTIOUS DISEASES		205	5	2%	210
ARCPOINT LABS OF TAMPA		118	90	43%	208
GESSLER CLINIC		1	206	100%	207
ADVENTHEALTH LAB			203	100%	203
MARTIN MEMORIAL MEDICAL CENTER LAB		100	103	51%	203
VAMC WEST PALM LAB		5	196	98%	201
AUBURN UNIVERSITY MEDICAL CLINIC		155	43	22%	198
BAY PINES VAMC CLINICAL LABORATORY		4	193	98%	197
PREMIER MEDICAL LABORATORY SERVICES		1	195	99%	196
ARCPOINT LABS OF WEST PALM BEACH			195	100%	195
ADVENT HEALTH -TAMPA		74	116	61%	190
THE CENTER FOR URGENT CARE		137	53	28%	190
NCH HEALTHCARE BONITA		128	62	33%	190
MIDWAY SPECIALTY CARE CENTER	1	101	86	46%	188
QUALITOX LABORATORIES		96	91	49%	187
GENESIS MEDICAL LABORATORY MIAMI FL.		78	108	58%	186
PATHGROUP LABS LLC		90	96	52%	186
C.W. BILL YOUNG VA MEDICAL CENTER		5	175	97%	180
BIOREFERENCE LABORATORIES	1	73	106	59%	180
FLORIDA HOSPITAL WAUCHULA	_	103	74	42%	177
HOLIDAY CVS LLC DBA CVS PHARMACY #5154		171	5	3%	176
NEW YORK STATE ELR - NEW YORK PRESBYTERIAN HOSPITAL CUMC CLINICAL		162	13	7%	175
EMERGENCY PHYSICIANS MEDICAL CENTER		v_	173	100%	173
MICROGEN DX		37	134	78%	171
SEBASTIAN RIVER MEDICAL CENTER		131	39	23%	170
		101	- 33	20,0	110

Data through Aug 31, 2020 verified as of Sep 1, 2020 at 09:25 AM

Data in this report are provisional and subject to change.

Reporting lab	Inconclusive	Negative	Positive	Percent positive	Total
UAB UNIVERSITY OF ALABAMA HOSPITAL LAB		162	7	4%	169
SCIONLAB SERVICES LLC		157	12	7%	169
BOCA BIOLISTICS REFERENCE LABORATORY		138	31	18%	169
BAYCARE HEALTH SYSTEM		2	167	99%	169
ASAP LAB LLC		95	71	43%	166
NEW YORK STATE ELR - MOUNT SINAI LABORATORY		154	8	5%	162
BUREAU OF CLINICAL LABORATORIES		132	28	18%	160
NEW YORK STATE ELR - NEW YORK HOSPITAL LABORATORIES	1	152	6	4%	159
WUESTHOFF REF LABORATORY			158	100%	158
SACRED HEART HOSPITAL ON THE GULF		97	60	38%	157
LABSTAT		2	152	99%	154
US BIOTEK LABORATORIES	1	65	86	57%	152
ACUTIS DIAGNOSTICS	1	107	44	29%	152
NEO GENOMICS - FORT MYERS	1	141	4	3%	146
GULF COAST MOLECULAR LABORATORIES	8	95	42	29%	145
FLORIDA HOSPITAL HEARTLAND MED CTR LAKE PLACID		97	46	32%	143
FAST TRACK URGENT CARE CENTER		1	142	99%	143
ST JUDE CHILDREN'S RESEARCH HOSPITAL		131	11	8%	142
INDIAN RIVER PATHOLOGY LLC		135	4	3%	139
ADVENT HEALTH CENTRA CARE		42	96	70%	138
MACDILL AFB HOSPITAL		117	19	14%	136
VAMC GAINESVILLE		2	134	99%	136
NXGEN MDX LLC	2	105	29	21%	136
IRL MARKET LAB ALACHUA		103	31	23%	134
COASTAL MED URGENT CARE			133	100%	133
CLINICAL REFERENCE LABORATORY		126	6	5%	132
INTEGRATED REGIONAL LABORATORIES		119	12	9%	131
URGENT CARE CURE		89	42	32%	131
FAST TRACK URGENT CARE CENTER - CARROLLWOOD			131	100%	131
MEMPHIS PATHOLOGY LABORATORY	1	124	5	4%	130
AMERICAN PATHOLOGY PARTNERS		128	1	1%	129
BMHSI-AEL MICROBIOLOGY LABORATORY	2	102	24	19%	128
LEHIGH REGIONAL MEDICAL CENTER LAB		107	20	16%	127
UNIVERSITY OF ALABAMA		120	2	2%	122
AMELIA EXPRESS CARE		38	84	69%	122
HEALTH FIRST-HOLMES REGIONAL			121	100%	121
VAMC BAY PINES		1	120	99%	121
NEW YORK STATE ELR - ENZO CLINICAL LABS INC		117	1	1%	118
ROSEN MEDICAL CENTER		104	13	11%	117
PALM BEACH COUNTY HEALTH DEPT LAB		113	2	2%	115
SPARROW HEALTHCARE	2	1	111	97%	114
PRIVA PATH LABS	_	_	113	100%	113
ALLIED HEALTH FORT PIERCE		112			112
MID-FLORIDA PATHOLOGY		75	37	33%	112
LEON MEDICAL CENTER		7	104	94%	111
NEW PLANT CITY FAMILY CARE	1	25	85	77%	111
MEDICAL DIAGNOSTICS LABORATORIES,INC	-	18	91	83%	109

Data through Aug 31, 2020 verified as of Sep 1, 2020 at 09:25 AM

Data in this report are provisional and subject to change.

Reporting lab	Inconclusive	Negative	Positive	Percent positive	Total
UR MEDICINE LABS- CENTRAL LABORATORY		106	2	2%	108
FLORIDA CLINICAL LABORATORY-BIOREFERENCE LABORATORIES		44	63	59%	107
MILLENNIUM LAB SERVICES			107	100%	107
VAMC LAKE CITY		51	55	52%	106
BAYFRONT HEALTH BROOKSVILLE			103	100%	103
BAPTIST HEALTH SOUTH FLORIDA		4	97	96%	101
SOLARIS DIAGNOSTICS		8	91	92%	99
FLORIDA MEDICAL CLINIC		54	43	44%	97
NAVAL HOSPITAL - JACKSONVILLE		1	95	99%	96
SHORELINE PHYSICIAN GROUP			96	100%	96
USAFSAM/PHE		23	73	76%	96
FULGENT GENETICS	2	68	25	26%	95
CENTRACARE		5	89	95%	94
DIAGNOSTIC SOLUTIONS		3	91	97%	94
FLORIDA COMMUNITY HEALTH CENTERS INC			93	100%	93
STAGEZERO LIFE SCIENCES INC		81	11	12%	92
GENETWORKX		15	75	83%	90
AVELLINO LAB USA, INC		87	2	2%	89
ANGEL KIDS PEDIATRICS		71	18	20%	89
ADVENTHEALTH CENTRA CARE OVIEDO		29	59	67%	88
BAY VIEW HEALTHCARE		69	19	22%	88
FISHERMENS HOSPITAL CLINICAL LAB		83	5	6%	88
PACIFIC ANALYTICS			86	100%	86
COASTAL LABORATORIES		47	38	45%	85
MINUTECLINIC, LLC DBA MINUTECLINIC #4717		80	3	4%	83
AURORA DIAGNOSTICS BERNHARDT LABORATORIES PATHOLOGY SERVICE		72	10	12%	82
GARCIA CLINICAL LABORATORY		1	81	99%	82
ADVENT HEALTH CENTRA CARE LONGWOOD		9	72	89%	81
CENTRAL FLORIDA HEALTH CARE		46	34	43%	80
USA HEALTH UNIVERSITY HOSPITAL CLINICAL LABORATORY		79	1	1%	80
HEALTHLINK DIAGNOSTIC LABORATORIES		1	79	99%	80
AVERO DIAGNOSTICS		53	24	31%	77
DYNAMIC MEDICAL USA			73	100%	73
ACCU REFERENCE MEDICAL LAB			73	100%	73
HOLY CROSS HOSPITAL		1	71	99%	72
AMERICAN RESEARCH LABS		4	68	94%	72
MAYO CLINIC LABS - ROCHESTER MAIN CAMPUS		71	1	1%	72
ADVENTHEALTH CENTRA CARE		20	51	72%	71
Highlands Regional Hospital		63	6	9%	69
SELECT LABORATORIES MARION COUNTY, LLC.			69	100%	69
NORTH OKALOOSA MEDICAL CENTER		36	33	48%	69
AMMON LABS		58	10	15%	68
MORTON PLANT HOSPITAL			68	100%	68
QPS, LLC		67	1	1%	68
Quest Diag Unspecifd		36	31	46%	67
AEL- MEMPHIS		17	50	75%	67
				/ -	<u> </u>

Data through Aug 31, 2020 verified as of Sep 1, 2020 at 09:25 AM

Data in this report are provisional and subject to change.

BORATORY CORP OF AMERICA SPITAL FOR SPECIAL SURGERY TEGRITY LABORATORIES, LLC LANDO HEALTH EMERGENCY DEPARTMENT KNOWN - BAD FACILITY CODE CTOR'S MEMORIAL HOSPITAL VITA LABORATORY SERVICES RAPATH DIAGNOSTICS SIRTH FLORIDA/SOUTH GEORGA VETERANS HEALTH SYSTEM MG-FLORIDA HOSPITAL MEDICAL GROUP NE BY GENE LSOUTH URGENT CARE ACT SCIENCES LABORATORIES, LLC	2	26 65 5 60 17 7 49	38 1 61 5 48 56 14	58% 2% 92% 8% 74% 89%	66 66 66 65
TEGRITY LABORATORIES, LLC LANDO HEALTH EMERGENCY DEPARTMENT KNOWN - BAD FACILITY CODE CTOR'S MEMORIAL HOSPITAL VITA LABORATORY SERVICES RAPATH DIAGNOSTICS RTH FLORIDA/SOUTH GEORGA VETERANS HEALTH SYSTEM MG-FLORIDA HOSPITAL MEDICAL GROUP NE BY GENE LSOUTH URGENT CARE		5 60 17 7	61 5 48 56	92% 8% 74%	66 65
LANDO HEALTH EMERGENCY DEPARTMENT KNOWN - BAD FACILITY CODE CTOR'S MEMORIAL HOSPITAL VITA LABORATORY SERVICES RAPATH DIAGNOSTICS RTH FLORIDA/SOUTH GEORGA VETERANS HEALTH SYSTEM MG-FLORIDA HOSPITAL MEDICAL GROUP NE BY GENE LSOUTH URGENT CARE		60 17 7	5 48 56	8% 74%	65
KNOWN - BAD FACILITY CODE CTOR'S MEMORIAL HOSPITAL VITA LABORATORY SERVICES RAPATH DIAGNOSTICS ORTH FLORIDA/SOUTH GEORGA VETERANS HEALTH SYSTEM MG-FLORIDA HOSPITAL MEDICAL GROUP NE BY GENE LSOUTH URGENT CARE		17 7	48 56	74%	
CTOR'S MEMORIAL HOSPITAL VITA LABORATORY SERVICES RAPATH DIAGNOSTICS PRITH FLORIDA/SOUTH GEORGA VETERANS HEALTH SYSTEM MG-FLORIDA HOSPITAL MEDICAL GROUP NE BY GENE LSOUTH URGENT CARE		7	56		65
VITA LABORATORY SERVICES RAPATH DIAGNOSTICS RTH FLORIDA/SOUTH GEORGA VETERANS HEALTH SYSTEM MG-FLORIDA HOSPITAL MEDICAL GROUP NE BY GENE LSOUTH URGENT CARE				89%	00
RAPATH DIAGNOSTICS ORTH FLORIDA/SOUTH GEORGA VETERANS HEALTH SYSTEM MG-FLORIDA HOSPITAL MEDICAL GROUP NE BY GENE LSOUTH URGENT CARE		49	14		63
RTH FLORIDA/SOUTH GEORGA VETERANS HEALTH SYSTEM MG-FLORIDA HOSPITAL MEDICAL GROUP NE BY GENE LSOUTH URGENT CARE				22%	63
MG-FLORIDA HOSPITAL MEDICAL GROUP NE BY GENE LSOUTH URGENT CARE			62	100%	62
NE BY GENE LSOUTH URGENT CARE			62	100%	62
LSOUTH URGENT CARE		55	7	11%	62
			61	100%	61
ACT SCIENCES LABORATORIES LLC			61	100%	61
to: Golding Endown College		15	45	75%	60
DRTON PLANT HOSPITAL/LAB		1	59	98%	60
BORATORY SPECIALISTS OF MICHIGAN		1	59	98%	60
FUAH HEALTH CENTER LABORATORY		59			59
ILAY CLINICAL LABORATORY		24	35	59%	59
OTEUS MOLECULAR AND CLINICAL LAB		44	15	25%	59
VENTHEALTH CENTRA CARE CARROLLWOOD			58	100%	58
OVIDENCE HOSPITAL LABORATORY		55	2	4%	57
EBRITE	1	5	51	89%	57
VY HOSPITAL			57	100%	57
VENTHEALTH CENTRA CARE WESLEY CHAPEL			56	100%	56
RLBURT FIELD CLINIC		23	33	59%	56
OCK, NATION, CHASE, AND SMOLEN FAMILY MEDICINE		36	20	36%	56
BCORP BIRMINGHAM	1	5	50	89%	56
MEDICAL CENTER		7	48	87%	55
W YORK STATE ELR - WADSWORTH HEALTH CENTER		52	3	5%	55
RTH FLORIDA PEDIATRICS-LAKE CITY			54	100%	54
OWARD HEALTH MEDICAL CENTER		1	53	98%	54
Y MEDICAL CENTER SACRED HEART HEALTH SYSTEM		17	35	67%	52
YCARE LAB		1	51	98%	52
RASOTA CO. HEALTH DEPT # 58		40	11	22%	51
FERY WEINZWEIG		1	50	98%	51
TUM LABS LLC		5	46	90%	51
W YORK STATE ELR - EMPIRECITY LABORATORIES		42	8	16%	50
SKIN HEALTH CENTER		⊤ ∠	50	100%	50
DBILE INFIRMARY MED CENTER PATH LAB		42	8	16%	50
THREX MEDICAL CENTER		28	22	44%	50
C SMILEY'S URGENT CARE		11	39	78%	50
WCETT MEMORIAL HOSPITAL-LAB		1	49	98%	50
5TH MEDICAL GROUP		±	49	100%	49
DIAGNOSTIX LABORATORY NETWORK		1	49	98%	49
		Τ			
LLENIUM PHYSICIANS GROUP			49	100%	49
AMI VA HEALTHCARE SYSTEM	4	40	49	100%	49
EST INFECTIOUS DISEASE LDWIN PEDIATRICS	1	43 39	9	8% 19%	48 48

Data through Aug 31, 2020 verified as of Sep 1, 2020 at 09:25 AM

Data in this report are provisional and subject to change.

Reporting lab	Inconclusive	Negative	Positive	Percent positive	Total
VHA PUBLIC HEALTH REFERENCE LABORATORY- PALO ALTO		27	20	43%	47
H LEE MOFFITT CANCER CENTER MICRO		46			46
QUEST TAMPA (NEW YORK ELR)		34	11	24%	45
LAB CORP TAMPA			45	100%	45
NXGEN MDX		18	27	60%	45
EAST MANATEE FAMILY	1		44	98%	45
BAYFRONT HEALTH ER PINELLAS PARK		19	26	58%	45
TRADITION MEDICAL CENTER LABORATORY		21	23	52%	44
SMA SPECIALTY MEDICAL LAB		1	43	98%	44
APP-UNIPATH, LLC		42	1	2%	43
GENESIS DIAGNOSTICS			43	100%	43
QUEST DIAGNOSTICS-N ST PETERSBURG-5TH			43	100%	43
CBS LABORATORY		1	42	98%	43
LAB CORP RTP	1	2	39	93%	42
MY CLINICAL LAB			42	100%	42
BAYFRONT HEALTH SEVEN RIVERS		41			41
NEW YORK STATE ELR - MONTEFIORE MEDICAL CENTER LABORATORIES - MOSES		34	7	17%	41
AMERICAN FAMILY PACE		10	31	76%	41
FLORIDA HOSPITAL NEW SMYRNA		4	37	90%	41
CITRUS MEMORIAL HEALTH SYSTEM LAB		2	39	95%	41
EGLIN REGIONAL MEDICAL CENTER		4	36	90%	40
CAPE CANAVERAL HOSPITAL			40	100%	40
RCA LABORATORY SERVICES NEW YORK ELR		10	30	75%	40
NEW YORK STATE ELR - KALEIDA HEALTH CENTER FOR LABORATORY		35	4	10%	39
GRAVITY DIAGNOSTICS, LLC		12	27	69%	39
DEVANSH LAB WERKS INC		30	8	21%	38
UNIVERSITY HEALTH SYSTEM INC		34	4	11%	38
GENESIS LABORATORY MANAGEMENT		5	33	87%	38
BAYFRONT		21	17	45%	38
ST VINCENT'S BIRMINGHAM LABORATORY		37	1	3%	38
HEALTH FIRST-PALM BAY		1	37	97%	38
GENPATH			37	100%	37
ALLIANCE PEDIATRICS		24	13	35%	37
PALM BAY HOSPITAL		1	36	97%	37
MEDICAL DIAGNOSTIC LAB		2	35	95%	37
CAREMOUNT MEDICAL - PATHOLOGY		36			36
HUNTSVILLE HOSPITAL LABORATORY		27	9	25%	36
PENSACOLA PEDIATRICS		20	16	44%	36
LAB PLUS, LLC AT SAINT THOMAS WEST HOSPITAL		26	9	26%	35
ADVENTHEALTH CENTRA CARE SANFORD		11	24	69%	35
ST. CLOUD MEDICAL GROUP		35			35
CLINICAL RESEARCH SEQUENCING PLATFORM		4	31	89%	35
IRL		4	31	89%	35
CAPITAL REGIONAL MEDICAL CENTER		2	33	94%	35
VENICE REGIONAL MEDICAL LAB SERVICES			35	100%	35
ALLIANCE OF PHYSICIANS AGAINST COVID-19			34	100%	34
CVS PHARMACY NO 7881		33	1	3%	34

Data through Aug 31, 2020 verified as of Sep 1, 2020 at 09:25 AM

Data in this report are provisional and subject to change.

Reporting lab	Inconclusive	Negative	Positive	Percent positive	Total
SANFORD LABORATORIES		27	7	21%	34
NEW YORK STATE ELR - QUEST DIAGNOSTICS NICHOLS		32	2	6%	34
EXPERTUS LABORATORIES INC		13	21	62%	34
DESOTO MEMORIAL HOSPITAL LAB			33	100%	33
BAYFRONT HEALTH PORT CHARLOTTE			33	100%	33
CHILDREN'S HOSPITAL OF ALABAMA		33			33
GRAVITY DIAGNOSTICS		17	15	47%	32
LABFIRST - DEPARTMENT OF PATHOLOGY		31	1	3%	32
QUEST DIAGNOSTICS NICHOLS INSTITUTE- LPP		3	29	91%	32
ASSOCIATED CLINICAL LABORATORIES		31	1	3%	32
NEW YORK STATE ELR - WHITE PLAINS HOSPTIAL CENTER LAB		31			31
ST. MARYS MEDICAL CENTER		1	30	97%	31
QUEST DIAGNOSTICS-VERO BEACH-37TH ST		31			31
VA		15	16	52%	31
FINLAY CLINICAL LABORATORY INC		26	4	13%	30
NEXT MOLECULAR ANALYTICS		1	29	97%	30
KENDALL REGIONAL MEDICAL CENTER LAB	3		27	90%	30
LABCORP OF AMERICA		15	15	50%	30
DIAGNOSTIC LABORATORY OF OKLAHOMA		26	3	10%	29
SMA LAB		4	25	86%	29
QUEST DIAGNOSTICS INC.		•	29	100%	29
QDX PATHOLOGY SERVICES		19	10	34%	29
QUEST DIAGNOSTIC INC	1	3	25	86%	29
DICKERT	_	26	3	10%	29
NEW YORK STATE ELR - NEWYORK-PRESBYTERIAN/QUEENS DIAGNOSTIC		28	1	3%	29
P4CLINICAL	3	2	24	83%	29
RDX BIOSCIENCE,	· ·	_	29	100%	29
NORTH FLORIDA PEDIATRICS		1	28	97%	29
INTERLAB		1	27	96%	28
VAMC			28	100%	28
DOH-WEST PALM BEACH BRANCH LABORATORY			28	100%	28
VIERA HOSPITAL			27	100%	27
LAB			27	100%	27
ADVENTHEALTH PALM COAST			27	100%	27
WUESTHOFF MEMORIAL HOSPITAL			27	100%	27
		0.4			
INTERNAL LAB		24	3	11%	27
ADVENT HEALTH CENTRA CARE PALM COAST			27	100%	27
SUNCOAST LABS		00	27	100%	27
MINUTECLINIC DIAGNOSTIC OF RHODE ISLAND, LLC #729		26	1	4%	27
JAMES A. HALEY VETERANS' HOSPITAL			27	100%	27
FHMG_CTR FOR SENIOR HEALTH		22	5	19%	27
NEIGHBORHOOD MEDICAL CENTER		25	2	7%	27
CDC		17	9	35%	26
SOFT CELL LABORATORIES		24	2	8%	26
MINUTECLINIC DIAGNOSTIC OF MICHIGAN, PC #8029		25			25
ST. ANTHONY'S HOSPITAL			25	100%	25
CENTRA CARE CONWAY			25	100%	25

Data through Aug 31, 2020 verified as of Sep 1, 2020 at 09:25 AM

Data in this report are provisional and subject to change.

ELLEMTON UNGENT CARE 24 100% 2 DOPPORAR HEALTHCARE PLLC 1 10 13 54% 2 BENTON DEDIATRICS INC 16 8 33% 2 HEALTH FIRST CAPE CANAVERRAL HOSPITAL 24 100% 2 NEW YORK STATE ELR - CATHOLIC HEALTH SYSTEM DEPT LABORATORY 21 3 10% 2 NEW YORK STATE ELR - STONY BROOK UNIVERSITY MEDICAL CENTER 23 100% 2 PREST CHOILE LIRGENT CARE 23 10% 2 VERY STONE MANUEL 23 1 1% 2 VERY STONE MANUEL 20 3 15% 2 VERY STONE MANUEL 1 22 96% 2 VERY STONE MANUEL 1 1 22 96% 2 VERY STONE MANUEL 1 1 1 22 96% 2 VERY STONE MANUEL 1 1 1 1 2 1 2 READ BARD MANUEL 1 1 1 1 2<	Reporting lab	Inconclusive	Negative	Positive	Percent positive	Total
POPLAR HEALTHCARE PLLC	PPD	2	19	3	13%	24
BENTON PEDATRICS NIC 16 8 33% 2 16 10% 33% 2 16 10% 22 100% 2 16 10% 32 100% 2 16 10% 3 13% 2 16 10% 3 13% 2 16 10% 3 13% 2 16 10% 3 13% 2 16 10% 3 13% 2 16 10% 3 13% 3 13% 3 16 10% 3 13% 3 13% 3 16 10% 3 13% 3 13% 3 16 10% 3 13% 3 13% 3 13% 3 16 10% 3 13%	ELLENTON URGENT CARE			24	100%	24
HEALTH FIRST CAPE CANAVERAL HOSPITAL. NEW YORK STATE ELFSTOMM BROOK INVERSITY MEDICAL CENTER 12 1 00% 22 1 00% 23 100% 23 100% 24 1 00% 25 1 00% 26 1 00% 27 1 00% 28 1 00% 29 1 00% 29 1 00% 20 1 00%	POPLAR HEALTHCARE PLLC	1	10	13	54%	24
NEW YORK STATE ELR - CATHOLIC HEALTH SYSTEM DEPT LABORATORY NEW YORK STATE ELR - STONY BROOK UNIVERSITY MEDICAL CENTER 12 3 10% 22 10% 12 3 10% 23 10% 24 2 2 10% 25 10% 25 10% 26 11 22 10% 27 10% 28 11 22 10% 29 10% 29 10% 20 13 13% 20 10% 20 13 13% 20 10% 20 13 13% 20 10% 20 13 13% 20 10% 20 10 10% 20 10 10% 20 10 10% 20 1	BENTON PEDIATRICS INC		16	8	33%	24
NEW YORK STATE ELR - STONY BROOK UNIVERSITY MEDICAL CENTER 2 3 10% 22 10% 22 10% 22 10% 22 10% 22 10% 22 12% 22 100% 22 12% 22% 2	HEALTH FIRST CAPE CANAVERAL HOSPITAL			24	100%	24
FIRST CHOICE LIRGENT CARE AVENTIS BIO SERVICES OT 1 AVENTIS BIO SERVICES OT 1 AVENTIS BIO SERVICES OT 1 AVENTIS BIO SERVICES OT 3 AUSTRALIA BIO SERVICES OT	NEW YORK STATE ELR - CATHOLIC HEALTH SYSTEM DEPT LABORATORY		24			24
AMERITS BIO-SERVICES CTL 120 ABORATORY DYNAMICS 20 3 13% 22 1480 ARTORY DYNAMICS 11 22 96% 22 158 ARTORY DYNAMICS 20 3 13% 22 158 ARTORY DYNAMICS 20 3 14% 22 158 ARTORY DYNAMICS 21 95% 22 158 ARTORY DEPTOR HEALTH SPRING HILL 21 95% 22 158 ARTORY DEPTOR HEALTH 22 100% 22 158 ARTORY DEPTOR HEALTH 23 10% 22 158 ARTORY DEPTOR HEALTH 24 100% 22 158 ARTORY DEPTOR HEALTH 25 100% 22 158 ARTORY DEPTOR HEALTH 26 100% 22 158 ARTORY DEPTOR HEALTH 27 100% 22 158 ARTORY DEPTOR DYNAMICS 28 100% 22 158 ARTORY DEPTOR DYNAMICS 29 100% 22 158 ARTORY DEPTOR DYNAMICS 20 100% 22 158 ARTORY DEPTOR DYNAMICS 20 100% 22 158 ARTORY DEPTOR DYNAMICS 21 100% 22 158 ARTORY DEPTOR DYNAMICS 22 100% 22 158 ARTORY DEPTOR DYNAMICS 23 100% 22 158 ARTORY DEPTOR DYNAMICS 24 100% 22 158 ARTORY DEPTOR DYNAMICS 25 100% 22 158 ARTORY DEPTOR DYNAMICS 26 100% 22 158 ARTORY DEPTOR DYNAMICS 27 100% 22 158 ARTORY DEPTOR DYNAMICS 28 100% 22 158 ARTORY DEPTOR DYNAMICS 29 100% 22 158 ARTORY DEPTOR DYNAMICS 29 100% 22 158 ARTORY DEPTOR DYNAMICS 20 100% 22 158 ARTORY DEPTOR DYNAMICS 20 100% 22 158 ARTORY DEPTOR DYNAMICS 21 100% 22 158 ARTORY DEPTOR DYNAMICS 22 100% 22 158 ARTORY DEPTOR DYNAMICS 23 100% 22 158 ARTORY DEPTOR DYNAMICS 24 100% 22 158 ARTORY DEPTOR DYNAMICS 25 100% 22 158 ARTORY DEPTOR DYNAMICS 26 100% 22 158 ARTORY DEPTOR DYNAMICS 27 100% 22 158 ARTORY DYNAMICS 28 100% 22 158 ARTORY DYNAMICS 29 100% 22 158 ARTORY	NEW YORK STATE ELR - STONY BROOK UNIVERSITY MEDICAL CENTER		21	3	13%	24
LABORATORY DYNAMICS 20 3 13% 22 MOLECULAR DIAGNOSTICS 1 22 96% 22 BAYFRONT HEALTH SPRING HILL 1 22 96% 22 BAYFRONT HEALTH SPRING HILL 1 22 96% 22 CAYLOA MEDICAL CENTER AT ITHACA 19 3 14% 22 ELG LENETIC DIAGNOSTICS 1 21 195% 22 PENNSYLYANIA DEPT OF HEALTH 19 3 14% 22 AHSE ROP 22 100% 22 100% 22 IPSUM DIAGNOSTICS 2 100% 22 <t< td=""><td>FIRST CHOICE URGENT CARE</td><td></td><td></td><td>23</td><td>100%</td><td>23</td></t<>	FIRST CHOICE URGENT CARE			23	100%	23
MOLECULAR DIAGNOSTICS 1 22 96% 23 PRIDE DIAGNOSTICS 20 3 13% 23 BAYFRONT HEALTH SPRING HILL 1 22 96% 22 CAYUGA MEDICAL CENTER AT ITHACA 19 3 14% 22 EGL CENTER DIAGNOSTICS 1 21 95% 22 PRINSYLVANIA DEPT OF HEALTH 19 3 14% 22 AMELIA MEDICAL CARE 12 100% 22 MELIA MEDICAL CARE 22 100% 22 IPSUM DIAGNOSTICS 22 100% 22 ST. JOSEPH'S HOSPITAL NORTH 2 100 22 IT RUGENX 2 100 22 IT RUGENX 2 100 2 INCHALL LAR FORCE BASE 1 2 100 2 PARTICKA SUR FORCE BASE 1 2 100% 2 MEMAID HEALTH SCHITZER LAGE BRANDON 2 1 100 2 MERCH LAGE SERIA LEGENTER LAGE BRANDON 2	AVENTIS BIO-SERVICES CTL		23			23
PRIDE DIAGNOSTICS 20 3 13% 23 BANFRONT HEALTH SPRING HILL 1 22 96% 23 CAVUAGA MEDICAL CENTER AT ITHACA 19 3 14% 22 EGL GENETIC DIAGNOSTICS 1 21 196% 22 PENNSYLVANIA DEPT OF HEALTH 19 3 14% 22 AMELIA MEDICAL CARE 22 100% 22 IPSUM DIAGNOSTICS 22 100% 22 IPSUM DIAGNOSTICS 22 100% 22 ST. JOSEPH'S HOSPITAL NORTH 22 100% 22 INGH'LITE PEDIATRICK WINTER GARDEN 10 11 52% 22 MIDWAY SPECIALTY CARE CENTER DIAGNOSTICS 22 100% 22 100% 22 NIGHT LITE PEDIATRICK WINTER GARDEN 10 11 52% 22 PRECISION HEALTH SOLUTIONS LAB 1 10 4 22 MAMI BEACH COMMUNITY HEALTH OCHTER 21 100% 22 PRECISION HEALTH SOLUTIONS LAB 17 4 </td <td>LABORATORY DYNAMICS</td> <td></td> <td>20</td> <td>3</td> <td>13%</td> <td>23</td>	LABORATORY DYNAMICS		20	3	13%	23
BAYFRONT HEALTH SPRING HILL 1 22 96% 2.2 CAYUGA MEDICAL CENTER AT ITHACA 19 3 14% 22 GEL GENETIC DIGNOSOSTICS 1 21 19% 22 PENNSYLVANIA DEPT OF HEALTH 19 3 14% 22 AHSE ROP 22 100% 22 SIPSUM DIAGNOSTICS 22 100% 22 ST. JOSEPH'S HOSPITAL NORTH 22 100% 22 TIUGENX 22 100% 22 MIDWAY SPECIALTY CARE CENTER DIAGNOSTICS 22 100% 22 NGHT LITE PEDIATRICS WINTER GARDEN 10 1 5 22 NGHT LITE PEDIATRICS WINTER GARDEN 10 1 5 22 NGHT LITE PEDIATRICS WINTER GARDEN 10 1 5 22 NGHT LITE PEDIATRICS WINTER GARDEN 1 1 10% 22 NGHT LITE PEDIATRICS WINTER GARDEN 1 1 1 2 1 10% 22 NGHEGLIA LITE PEDIATRICA WINTER GARDEN	MOLECULAR DIAGNOSTICS		1	22	96%	23
CAYUGA MEDICAL CENTER AT ITHACA 19 3 14% 22 EGL GENETIC DIAGNOSTICS 1 21 95% 22 PENINSYLVANIA DEPT OF HEALTH 19 3 14% 22 AHSE ROP 22 100% 22 AMELIA MEDICAL CARE 2 100% 22 IPSUM DIAGNOSTICS 2 100% 22 ST, JOSEPHIS HOSPITAL NORTH 2 100% 22 TRUGENX 2 100% 22 MIDWAY SPECIALTY CARE CENTER DIAGNOSTICS 22 100% 22 MIDWAY SPECIALTY CARE CENTER DIAGNOSTICS 22 100% 22 PATRICK AIR FORCE BASE 10 1 52% 22 PRECISION HEALTH SOLUTIONS LAB 1 20 95% 22 MEMI BEACH COMMUNITY HEALTH CENTER 21 100% 22 LECONTE MEDICAL CENTER LAB 17 4 19% 2 DEVENTHEALTH GENTER CHEBOURNE 21 100% 2 NUESTHOFF MEDICAL CENTER-MELBOURNE 21<	PRIDE DIAGNOSTICS		20	3	13%	23
EGI GENETIC DIAGNOSTICS 1 21 95% 22 PENNSYLVANIA DEPT OF HEALTH 19 3 14% 22 AMSE ROP 22 100% 22 AMELIA MEDICAL CARE 22 100% 22 IPSUM DIAGNOSTICS 22 100% 22 ST. JOSEPH'S HOSPITAL NORTH 22 100% 22 TRUGENX 22 100% 22 MIDWAY SPECIALTY CARE CENTER DIAGNOSTICS 22 100% 22 NIGHT LITE PEDIATRICS WINTER GARDEN 10 11 52% 22 NIGHT LITE PEDIATRICS WINTER GARDEN 10 11 52% 22 PRECISION HEALTH SOLUTIONS LAB 1 20 95% 22 PRECISION HEALTH CENTER 1 10% 22 ADVENT HEALTH CENTER LAB 17 4 10% 22 BROWARD HEALTH CORAL SPRINGS EPIDEMIOLOGY DEPT 21 100% 22 WUESTHOFF MEDICAL CENTER-MELBOURNE 21 100% 22 SEY FRANCIS LOSPITAL <	BAYFRONT HEALTH SPRING HILL		1	22	96%	23
PENNSYLVANIA DEPT OF HEALTH 19 3 14% 22 AHSE ROP 22 100% 22 AMELIA MEDICAL CARE 22 100% 22 IPSUM DIAGNOSTIGS 22 100% 22 ST. JOSEPH'S HOSPITAL NORTH 22 100% 22 TRUGENX 22 100% 22 INDIVISION STATE CONTRET DIAGNOSTICS 22 100% 22 NIGHT LITE PEDIATRICS WINTER GARDEN 10 11 52% 22 PATRICK AIR FORCE BASE 1 20 95% 22 PRECISION HEALTH SOLUTIONS LAB 21 100% 22 MIAMI BEACH COMMUNITY HEALTH CENTER 21 100% 22 LECONTE MEDICAL CENTER LAB 17 4 19% 22 BROWARD HEALTH CORAL SPRINGS EPIDEMIOLOGY DEPT 21 100% 22 WUESTHOFF MEDICAL CENTER MELBOURNE 21 100% 22 ST FRANCIS HOSPITAL 14 6 30% 22 ST FRANCIS HOSPITAL 20 10	CAYUGA MEDICAL CENTER AT ITHACA		19	3	14%	22
AMELIA MEDICAL CARE AMELIA SPECIAL TY CARE CENTER DIAGNOSTICS CE TRUGENX MIDWAY SPECIALTY CARE CENTER DIAGNOSTICS CE AMINIBAT LITE PEDIATRICS WINTER GARDEN MIDHAY SPECIAL TY CARE CENTER DIAGNOSTICS CE PRECISION HEALTH SOLUTIONS LAB MIDHAY SPECIAL TY CARE BASE PRECISION HEALTH SOLUTIONS LAB MIDHAY SPECIAL CENTER CARE BRANDON CE LECONTE MEDICAL CENTER LAB MIDHAY SE BROWARD HEALTH CORAL SPRINGS EPIDEMIOLOGY DEPT WUESTHOFF MEDICAL CENTER LAB MUESTHOFF MEDICAL CENTER MELBOURNE TO SE ST FRANCIS HOSPITAL MANUBERITAL HISH MEMORIAL AMERICA FAMILY CARE ST FRANCIS HOSPITAL MANUBERITAL STONY BROOK SOUTHAMPTON MIDHAY STATE ST FRANCIS HOSPITAL MANUBERITAL STONY BROOK SOUTHAMPTON MIDHAY STATE MIDHAY SPECIAL STATE MIDHAY SPECIAL STATE MIDHAY STATE MIDHAY SPECIAL STATE MIDHAY SPECIAL STATE MIDHAY STATE MIDHAY SPECIAL STATE MIDHAY	EGL GENETIC DIAGNOSTICS		1	21	95%	22
AMELIA MEDICAL CARE 19SUM DIAGNOSTICS 122 100% 22 19SUM DIAGNOSTICS 122 100% 22 19SUM DIAGNOSTICS 123 100% 22 19SUM DIAGNOSTICS 124 100% 22 19SUM DIAGNOSTICS 125 100% 22 19SUM DIAGNOSTICS 126 100% 22 19SUM DIAGNOSTICS 127 100% 22 19SUM DIAGNOSTICS 128 100% 22 19SUM DIAGNOSTICS 129 100% 22 19SUM DIAGNOSTICS 120 11 52% 22 100% 22 1	PENNSYLVANIA DEPT OF HEALTH		19	3	14%	22
PSUM DIAGNOSTICS 22 100% 22 25 25 25 25 25 25 2	AHSE ROP		22			22
ST. JOSEPH'S HOSPITAL NORTH 22 100% 22 TRUGENX 22 100% 22 MIDWAY SPECIALTY CARE CENTER DIAGNOSTICS 22 100% 22 MIGHT LITE PEDIATRICS WINTER GARDEN 10 15% 22 PATRICK AIR FORCE BASE 1 20 95% 22 PRECISION HEALTH SOLUTIONS LAB 1 10 95% 22 MAMI BEACH COMMUNITY HEALTH CENTER 21 100% 22 ADVENTHEALTH CENTER CARE BRANDON 21 100% 22 BEOWARD HEALTH CORAL SPRINGS EPIDEMIOLOGY DEPT 21 100% 22 WUSESTHOFF MEDICAL CENTER-MELBOURNE 21 100% 22 NEW YORK STATE ELR - UNIVERSITY HOSPITAL, STONY BROOK SOUTHAMPTON 21 100% 22 STE FRANCIS HOSPITAL 14 6 30% 22 STE FRANCIS HOSPITAL 16 30 22 STE FRANCIS HOSPITAL 16 30 22 STE FRANCIS HOSPITAL 16 30 22 STE FRANCIS HOSPITAL 10 30 22 SULD HOSPITAL 10	AMELIA MEDICAL CARE			22	100%	22
TRUGENX 22 100% 22 MIDWAY SPECIALTY CARE CENTER DIAGNOSTICS 22	IPSUM DIAGNOSTICS			22	100%	22
MIDWAY SPECIALTY CARE CENTER DIAGNOSTICS 22 22 NIGHT LITE PEDIATRICS WINTER GARDEN 10 11 52% 22 PATRICK AIR FORCE BASE 1 20 95% 22 PRECISION HEALTH SOLUTIONS LAB 1 20 95% 22 MIAMI BEACH COMMUNITY HEALTH CENTER 21 100% 22 ADVENTHEALTH CENTRA CARE BRANDON 21 100% 22 LECONTE MEDICAL CENTER LAB 17 4 19% 22 BROWARD HEALTH CORAL SPRINGS EPIDEMIOLOGY DEPT 21 100% 22 WUESTHOFF MEDICAL CENTER MELBOURNE 21 100% 22 NEW YORK STATE ELR - UNIVERSITY HOSPITAL, STONY BROOK SOUTHAMPTON 21 5 2 ADVENT HEALTH FISH MEMORIAL 2 19 90% 2 ST FRANCIS HOSPITAL 20 19 90% 2 ST CLOUD HOSPITAL 20 19 90% 2 ST CLOUD HOSPITAL 20 10 2 SUNQUEST 26 30 2	ST. JOSEPH'S HOSPITAL NORTH			22	100%	22
NIGHT LITE PEDIATRICS WINTER GARDEN 10 11 52% 22 PATRICK AIR FORCE BASE 1 20 95% 22 PRECISION HEALTH SOLUTIONS LAB 21 100% 22 MIAMI BEACH COMMUNITY HEALTH CENTER 21 100% 22 ADVENTHEALTH CENTRA CARE BRANDON 21 100% 22 LECONTE MEDICAL CENTER LAB 17 4 19% 22 BROWARD HEALTH CORAL SPRINGS EPIDEMIOLOGY DEPT 21 100% 22 WUESTHOFF MEDICAL CENTER-MELBOURNE 21 100% 22 NEW YORK STATE ELR - UNIVERSITY HOSPITAL, STONY BROOK SOUTHAMPTON 21 10 22 ADVENT HEALTH FISH MEMORIAL 2 19 90% 22 ST FRANCIS HOSPITAL 14 6 30% 22 AMERICA FAMILY CARE 20 1 26 ST, CLOUD HOSPITAL 20 2 1 20 OUT OF STATE 16 4 20 26 ASSOCIATED PATHOLOGISTS 16 4 20 <t< td=""><td>TRUGENX</td><td></td><td></td><td>22</td><td>100%</td><td>22</td></t<>	TRUGENX			22	100%	22
PATRICK AIR FORCE BASE 1 20 95% 2 PRECISION HEALTH SOLUTIONS LAB 21 100% 2 MIAMI BEACH COMMUNITY HEALTH CENTER 21 100% 2 ADVENTHEALTH CENTRA CARE BRANDON 21 100% 2 ECCONTE MEDICAL CENTER LAB 17 4 190% 2 BROWARD HEALTH CORAL SPRINGS EPIDEMIOLOGY DEPT 21 100% 2 WUESTHOFF MEDICAL CENTER-MELBOURNE 21 100% 2 NEW YORK STATE ELR - UNIVERSITY HOSPITAL, STONY BROOK SOUTHAMPTON 21 19 90% 2 SET FRANCIS HOSPITAL 14 6 30% 2 MARERICA FAMILY CARE 9 11 55% 2 ST. CLOUD HOSPITAL 10 4 6 30% 2 VICTOR STATE 14 6 30% 2 SNOQUEST 16 4 20 2 ASSOCIATED PATHOLOGISTS 16 4 20 2 MOLECULAR TESTING LABS 1 5 1	MIDWAY SPECIALTY CARE CENTER DIAGNOSTICS		22			22
PRECISION HEALTH SOLUTIONS LAB 21 100% 21 MIAMI BEACH COMMUNITY HEALTH CENTER 21 100% 22 ADVENTHEALTH CENTRA CARE BRANDON 21 100% 22 LECONTE MEDICAL CENTER LAB 17 4 19% 22 BROWARD HEALTH CORAL SPRINGS EPIDEMIOLOGY DEPT 21 100% 22 WUESTHOFF MEDICAL CENTER-MELBOURNE 21 100% 22 NEW YORK STATE ELR - UNIVERSITY HOSPITAL, STONY BROOK SOUTHAMPTON 21 19 90% 22 SET FRANCIS HOSPITAL 2 19 90% 22 ST FRANCIS HOSPITAL 2 18 90% 22 ST CLOUD HOSPITAL 2 18 90% 22 SSOCIATED PATHOLOGISTS 16 4 20% 22 MED HEALTH SERVICES 18 1	NIGHT LITE PEDIATRICS WINTER GARDEN		10	11	52%	21
MIAMI BEACH COMMUNITY HEALTH CENTER 21 100% 2 ADVENTHEALTH CENTRA CARE BRANDON 21 100% 2 LECONTE MEDICAL CENTER LAB 17 4 19% 2 BROWARD HEALTH CORAL SPRINGS EPIDEMIOLOGY DEPT 21 100% 2 WUESTHOFF MEDICAL CENTER-MELBOURNE 21 100% 2 NEW YORK STATE ELR - UNIVERSITY HOSPITAL, STONY BROOK SOUTHAMPTON 21 19 90% 2 ADVENT HEALTH FISH MEMORIAL 21 9 90 2 ST FRANCIS HOSPITAL 14 6 30% 2 AMERICA FAMILY CARE 9 11 55% 2 ST. CLOUD HOSPITAL 20 1 50 2 SUNQUEST 14 6 30% 2 SSCIATED PATHOLOGISTS 16 4 20% 2 MED HEALTH SERVICES 18 1 50 2 MED HEALTH SERVICES 18 1 5 2 MINI ER AND URGENT CARE 1 1 8 5 1 CENTRA CARE - SOUTH ORANGE 6 13	PATRICK AIR FORCE BASE		1	20	95%	21
ADVENTHEALTH CENTRA CARE BRANDON LECONTE MEDICAL CENTER LAB BROWARD HEALTH CORAL SPRINGS EPIDEMIOLOGY DEPT WUESTHOFF MEDICAL CENTER-MELBOURNE NEW YORK STATE ELR - UNIVERSITY HOSPITAL, STONY BROOK SOUTHAMPTON ADVENT HEALTH FISH MEMORIAL ST FRANCIS HOSPITAL ADVENT HEALTH FISH MEMORIAL AMERICA FAMILY CARE ST. CLOUD HOSPITAL OUT OF STATE ASSOCIATED PATHOLOGISTS ASSOCIATED PATHOLOGISTS ASSOCIATED PATHOLOGISTS ASSOCIATED PATHOLOGISTS MINI ER AND URGENT CARE MINI MINI CARL MINI MINI MINI CARL MINI MINI MINI MINI MINI MINI MINI MIN	PRECISION HEALTH SOLUTIONS LAB			21	100%	21
LECONTE MEDICAL CENTER LAB 17 4 19% 2 BROWARD HEALTH CORAL SPRINGS EPIDEMIOLOGY DEPT 21 100% 2 WUESTHOFF MEDICAL CENTER-MELBOURNE 21 100% 2 NEW YORK STATE ELR - UNIVERSITY HOSPITAL, STONY BROOK SOUTHAMPTON 21 19 90% 2 ST FRANCIS HOSPITAL 14 6 30% 2 AMERICA FAMILY CARE 9 11 55% 2 ST. CLOUD HOSPITAL 20 2 18 30% 2 SULVQUEST 14 6 30% 2 2 ASSOCIATED PATHOLOGISTS 16 4 20% 2 MOLECULAR TESTING LABS 20 10 2 MED HEALTH SERVICES 18 9 9 2 MED HEALTH SERVICES 18 1 5% 1 MINI ER AND URGENT CARE 1 18 95% 1 CENTRA CARE - SOUTH ORANGE 6 13 68% 1 INTEGRATED REGIONAL LABORATORIES - LARGO 19 100% 1 HEALTH FIRST-VIERA HOSPITAL 19	MIAMI BEACH COMMUNITY HEALTH CENTER			21	100%	21
BROWARD HEALTH CORAL SPRINGS EPIDEMIOLOGY DEPT 21 100% 22 WUESTHOFF MEDICAL CENTER-MELBOURNE 21 100% 22 NEW YORK STATE ELR - UNIVERSITY HOSPITAL, STONY BROOK SOUTHAMPTON 21 2 19 90% 22 ADVENT HEALTH FISH MEMORIAL 2 19 90% 22 ST FRANCIS HOSPITAL 14 6 30% 20 AMERICA FAMILY CARE 9 11 55% 20 ST. CLOUD HOSPITAL 20 2 18 90% 20 ST. CLOUD HOSPITAL 20 14 6 30% 20 SUNQUEST 14 6 30% 20 ASSOCIATED PATHOLOGISTS 16 4 20% 20 MOLECULAR TESTING LABS 20 100% 20 PARRISH MEDICAL CENTER 1 19 95% 20 MED HEALTH SERVICES 18 1 5% 11 MED HEALTH SERVICES 18 1 5% 11 CENTRA CARE - SOUTH ORANGE 6 13 68% 11 CENTRA CARE - SOUTH O	ADVENTHEALTH CENTRA CARE BRANDON			21	100%	21
WUESTHOFF MEDICAL CENTER-MELBOURNE 21 100% 21 NEW YORK STATE ELR - UNIVERSITY HOSPITAL, STONY BROOK SOUTHAMPTON 21 2 ADVENT HEALTH FISH MEMORIAL 2 19 90% 2 ST FRANCIS HOSPITAL 14 6 30% 20 MERICA FAMILY CARE 9 11 55% 20 ST. CLOUD HOSPITAL 20 2 2 OUT OF STATE 14 6 30% 20 SUNQUEST 2 18 90% 20 ASSOCIATED PATHOLOGISTS 16 4 20% 20 MOLECULAR TESTING LABS 20 100% 20 PARRISH MEDICAL CENTER 1 19 95% 20 MED HEALTH SERVICES 18 1 5% 11 MED HEALTH SERVICES 18 1 5% 11 MINI ER AND URGENT CARE 6 13 68% 11 CENTRA CARE - SOUTH ORANGE 6 13 68% 11 INTEGRATED REGI	LECONTE MEDICAL CENTER LAB		17	4	19%	21
WUESTHOFF MEDICAL CENTER-MELBOURNE 21 100% 21 NEW YORK STATE ELR - UNIVERSITY HOSPITAL, STONY BROOK SOUTHAMPTON 21 2 ADVENT HEALTH FISH MEMORIAL 2 19 90% 2 ST FRANCIS HOSPITAL 14 6 30% 20 MERICA FAMILY CARE 9 11 55% 20 ST. CLOUD HOSPITAL 20 2 2 OUT OF STATE 14 6 30% 20 SUNQUEST 2 18 90% 20 ASSOCIATED PATHOLOGISTS 16 4 20% 20 MOLECULAR TESTING LABS 20 100% 20 PARRISH MEDICAL CENTER 1 19 95% 20 MED HEALTH SERVICES 18 1 5% 11 MED HEALTH SERVICES 18 1 5% 11 MINI ER AND URGENT CARE 6 13 68% 11 CENTRA CARE - SOUTH ORANGE 6 13 68% 11 INTEGRATED REGI	BROWARD HEALTH CORAL SPRINGS EPIDEMIOLOGY DEPT			21	100%	21
ADVENT HEALTH FISH MEMORIAL 2 19 90% 2: ST FRANCIS HOSPITAL 14 6 30% 20	WUESTHOFF MEDICAL CENTER-MELBOURNE			21	100%	21
ADVENT HEALTH FISH MEMORIAL 2 19 90% 2: ST FRANCIS HOSPITAL 14 6 30% 20	NEW YORK STATE ELR - UNIVERSITY HOSPITAL, STONY BROOK SOUTHAMPTON		21			21
AMERICA FAMILY CARE ST. CLOUD HOSPITAL 20 CUT OF STATE 14 6 30% 20 SUNQUEST 21 8 90% 20 ASSOCIATED PATHOLOGISTS 21 8 90% 20 ASSOCIATED PATHOLOGISTS 300 MOLECULAR TESTING LABS 300 M	ADVENT HEALTH FISH MEMORIAL		2	19	90%	21
ST. CLOUD HOSPITAL 20 20 OUT OF STATE 14 6 30% 20 SUNQUEST 2 18 90% 20 ASSOCIATED PATHOLOGISTS 16 4 20% 20 MOLECULAR TESTING LABS 20 100% 20 PARRISH MEDICAL CENTER 1 19 95% 20 MED HEALTH SERVICES 18 1 5% 19 MINI ER AND URGENT CARE 1 18 95% 19 CENTRA CARE - SOUTH ORANGE 6 13 68% 19 INTEGRATED REGIONAL LABORATORIES - LARGO 19 100% 19 HEALTH FIRST-VIERA HOSPITAL 19 100% 19 MAYO CLINIC LABS - ROCHESTER SUPERIOR DRIVE 2 17 89% 19	ST FRANCIS HOSPITAL		14	6	30%	20
OUT OF STATE 14 6 30% 20 SUNQUEST 2 18 90% 20 ASSOCIATED PATHOLOGISTS 16 4 20% 20 MOLECULAR TESTING LABS 20 100% 20 PARRISH MEDICAL CENTER 1 19 95% 20 MED HEALTH SERVICES 18 1 5% 15 MINI ER AND URGENT CARE 1 18 95% 15 CENTRA CARE - SOUTH ORANGE 6 13 68% 15 INTEGRATED REGIONAL LABORATORIES - LARGO 19 100% 15 HEALTH FIRST-VIERA HOSPITAL 19 100% 15 MAYO CLINIC LABS - ROCHESTER SUPERIOR DRIVE 2 17 89% 15	AMERICA FAMILY CARE		9	11	55%	20
OUT OF STATE 14 6 30% 20 SUNQUEST 2 18 90% 20 ASSOCIATED PATHOLOGISTS 16 4 20% 20 MOLECULAR TESTING LABS 20 100% 20 PARRISH MEDICAL CENTER 1 19 95% 20 MED HEALTH SERVICES 18 1 5% 15 MINI ER AND URGENT CARE 1 18 95% 15 CENTRA CARE - SOUTH ORANGE 6 13 68% 15 INTEGRATED REGIONAL LABORATORIES - LARGO 19 100% 15 HEALTH FIRST-VIERA HOSPITAL 19 100% 15 MAYO CLINIC LABS - ROCHESTER SUPERIOR DRIVE 2 17 89% 15	ST. CLOUD HOSPITAL		20			20
ASSOCIATED PATHOLOGISTS MOLECULAR TESTING LABS PARRISH MEDICAL CENTER 1 19 95% 20 MED HEALTH SERVICES 18 1 5% 19 MINI ER AND URGENT CARE 1 18 95% 19 CENTRA CARE - SOUTH ORANGE 10 13 68% 11 18 MAYO CLINIC LABS - ROCHESTER SUPERIOR DRIVE 10 100% 11 18 11 100% 11 18 11 100% 11 18 11 100% 11 18 11 100% 11 18 11 100% 11 18 11 100% 11 18 11 100% 11 18 11 100% 11 18 11 100% 11 18 11 100% 11 18 11 18 11 100% 11 18 11 18 11 100% 11 18 11 18 11 100% 11 18 11 1	OUT OF STATE		14	6	30%	20
ASSOCIATED PATHOLOGISTS MOLECULAR TESTING LABS PARRISH MEDICAL CENTER 1 19 95% 20 MED HEALTH SERVICES 18 1 5% 19 MINI ER AND URGENT CARE 1 18 95% 19 CENTRA CARE - SOUTH ORANGE 10 13 68% 11 18 MAYO CLINIC LABS - ROCHESTER SUPERIOR DRIVE 10 100% 11 18 11 100% 11 18 11 100% 11 18 11 100% 11 18 11 100% 11 18 11 100% 11 18 11 100% 11 18 11 100% 11 18 11 100% 11 18 11 100% 11 18 11 100% 11 18 11 18 11 100% 11 18 11 18 11 100% 11 18 11 18 11 100% 11 18 11 1	SUNQUEST		2	18	90%	20
MOLECULAR TESTING LABS 20 100% 20 PARRISH MEDICAL CENTER 1 19 95% 20 MED HEALTH SERVICES 18 1 5% 19 MINI ER AND URGENT CARE 1 18 95% 19 CENTRA CARE - SOUTH ORANGE 6 13 68% 19 INTEGRATED REGIONAL LABORATORIES - LARGO 19 100% 19 HEALTH FIRST-VIERA HOSPITAL 19 100% 19 MAYO CLINIC LABS - ROCHESTER SUPERIOR DRIVE 2 17 89% 19	ASSOCIATED PATHOLOGISTS		16	4	20%	20
PARRISH MEDICAL CENTER 1 19 95% 20 MED HEALTH SERVICES 18 1 5% 19 MINI ER AND URGENT CARE 1 18 95% 19 CENTRA CARE - SOUTH ORANGE 6 13 68% 19 INTEGRATED REGIONAL LABORATORIES - LARGO 19 100% 19 HEALTH FIRST-VIERA HOSPITAL 19 100% 19 MAYO CLINIC LABS - ROCHESTER SUPERIOR DRIVE 2 17 89% 19	MOLECULAR TESTING LABS			20	100%	20
MED HEALTH SERVICES 18 1 5% 19 MINI ER AND URGENT CARE 1 18 95% 19 CENTRA CARE - SOUTH ORANGE 6 13 68% 19 INTEGRATED REGIONAL LABORATORIES - LARGO 19 100% 19 HEALTH FIRST-VIERA HOSPITAL 19 100% 19 MAYO CLINIC LABS - ROCHESTER SUPERIOR DRIVE 2 17 89% 19	PARRISH MEDICAL CENTER		1	19	95%	20
MINI ER AND URGENT CARE 1 18 95% 19 CENTRA CARE - SOUTH ORANGE 6 13 68% 19 INTEGRATED REGIONAL LABORATORIES - LARGO 19 100% 19 HEALTH FIRST-VIERA HOSPITAL 19 100% 19 MAYO CLINIC LABS - ROCHESTER SUPERIOR DRIVE 2 17 89% 19	MED HEALTH SERVICES		18	1	5%	19
CENTRA CARE - SOUTH ORANGE 6 13 68% 19 INTEGRATED REGIONAL LABORATORIES - LARGO 19 100% 19 HEALTH FIRST-VIERA HOSPITAL 19 100% 19 MAYO CLINIC LABS - ROCHESTER SUPERIOR DRIVE 2 17 89% 19	MINI ER AND URGENT CARE					19
INTEGRATED REGIONAL LABORATORIES - LARGO HEALTH FIRST-VIERA HOSPITAL MAYO CLINIC LABS - ROCHESTER SUPERIOR DRIVE 19 100% 19 100% 19 100% 19 100% 19 100% 19 100% 19 100% 19 100% 19 100% 19 100% 19 100% 19 100% 19 100%	CENTRA CARE - SOUTH ORANGE			13	68%	19
HEALTH FIRST-VIERA HOSPITAL MAYO CLINIC LABS - ROCHESTER SUPERIOR DRIVE 19 100% 19 100% 19 100% 19 100% 19 100% 19 100%	INTEGRATED REGIONAL LABORATORIES - LARGO					19
MAYO CLINIC LABS - ROCHESTER SUPERIOR DRIVE 2 17 89% 19	HEALTH FIRST-VIERA HOSPITAL					19
	MAYO CLINIC LABS - ROCHESTER SUPERIOR DRIVE		2			19
	INTERCOASTAL MEDICAL GROUP			18	100%	18

Data through Aug 31, 2020 verified as of Sep 1, 2020 at 09:25 AM

Data in this report are provisional and subject to change.

Reporting lab	Inconclusive	Negative	Positive	Percent positive	Tota
TPCA CLINICAL LABORATORIES		15	3	17%	18
UNIVERSITY ALABAMA		18			18
NEW YORK STATE ELR - WESTCHESTER MEDICAL CENTER		18			18
XPRESS WELLNESS URGENT CARE			18	100%	18
MAGNOLIA DIAGNOSTIC			18	100%	18
EAST ALABAMA MEDICAL CENTER LABORATORY		12	6	33%	18
FAST TRACK URGENT CARE CENTER - WESTCHASE			18	100%	18
NEW YORK STATE ELR - WILSON MEMORIAL REGIONAL MEDICAL CENTER		17	1	6%	18
JACKSON HEALTH SYSTEM			18	100%	18
PALO ALTO VA MEDICAL CENTER		1	17	94%	18
DOCTORS MEMORIAL HOSPITAL		8	10	56%	18
SUNTREE INTERNAL MEDICINE		18			18
STONE WASH CLINICAL LABORATORIES		2	16	89%	18
MADISON CORE LABORATORIES		17	1	6%	18
WATSON CLINIC LLP SOUTH			17	100%	17
GENEDX		11	6	35%	17
CLEVELAND CLINIC FOUNDATION		9	8	47%	17
MOBILE DIVISION LABORATORY		3	14	82%	17
NEW YORK STATE ELR - QUEST DIAGNOSTICS INCORPORATED		14	3	18%	17
FHMG LAKE MARY PEDS		16	1	6%	17
FAST TRACK URGENT CARE CENTER - WESLEY CHAPEL			17	100%	17
NEW YORK STATE ELR - BROOKDALE UNIVERSITY HOSPITAL		16	1	6%	17
TIDE LABORATORIES		5	12	71%	17
AMERICAN HEALTH ASSOCIATES OF TAMPA		2	15	88%	17
SEVEN RIVERS REGIONAL MEDICAL CENTER		4	13	76%	17
FAST TRACK URGENT CARE CENTER - SOUTH TAMPA			16	100%	16
BOND CLINIC		1	15	94%	16
TGH		1	15	94%	16
LABCORP - CLEARWATER		3	13	81%	16
FAST TRACK URGENT CARE CENTER - BRANDON			16	100%	16
CENTRA CARE- WINTER GARDEN			16	100%	16
QUEST DIAGNOSTICS NICHOLS INSTITUTE - SJC (LPP)		11	5	31%	16
BRANCH MEDICAL CLINIC			16	100%	16
NADAL PEDIATRICS - VICTORIA STREET (3385)		3	13	81%	16
LABCORP INC		3	13	81%	16
PARK WEST MEDICAL CENTER		15	1	6%	16
CONSOLIDATED LAB SERVICES		8	8	50%	16
PATHGROUP			16	100%	16
CONNECTICUT DEPARTMENT OF HEALTH		14	2	13%	16
INTERLACHEN PEDIATRICS		12	4	25%	16
FLORIDA DEPARTMENT OF HEALTH		10	5	33%	15
QUESTDIAGNOSTICS INCORPORATED		1	14	93%	15
REDITUS LABORATORIES			15	100%	15
ADVENTHEALTH MEDICAL GROUP		13	2	13%	15
QUEST DIAGNOSTICS INCORPORATED			15	100%	15
LABORATORY OF FLORIDA			15	100%	15
NORTH SHORE UNIVERSITY HOSPITAL LABORATORY		14	1	7%	15

Data through Aug 31, 2020 verified as of Sep 1, 2020 at 09:25 AM

Data in this report are provisional and subject to change.

Reporting lab	Inconclusive	Negative	Positive	Percent positive	Tota
NEW YORK STATE ELR - LENOX HILL HOSPITAL		13	2	13%	15
MINUTECLINIC DIAGNOSTIC OF RHODE ISLAND, LLC #1544		15			15
CLINICAL PATHOLOGY LABS		1	14	93%	15
Diatherix Laboratories, LLC		5	10	67%	15
NEW YORK STATE ELR - ROCHESTER GENERAL HOSPITAL LABORATORY		14	1	7%	15
DOCTORS MEMORIAL FAMILY MEDICINE			15	100%	15
DIATHERIX		13	2	13%	15
DOCTOR'S IN HOUSE LABORATORY			15	100%	15
WHITE WILSON MEDICAL CENTER CLINIC			14	100%	14
POARCH BANC CREEK INDIANS TRIBAL HEALTH DEPARTMENT			14	100%	14
HEALTH CENTRAL HOSPITAL			14	100%	14
FAST TRACK URGENT CARE CENTER - RIVERVIEW			14	100%	14
SEMINOLE COUNTY HEALTH DEPARTMENT		13	1	7%	14
MILLENNIUM PHYSICIAN GROUP LCC			14	100%	14
LABCORP - MIAMI		4	10	71%	14
GOLDEN GATE FAMILY CLINIC			14	100%	14
MEDCOMP SCIENCES			14	100%	14
JACKSON NORTH MEDICAL CENTER		1	13	93%	14
DEPARTMENT OF VETERANS AFFAIRS MEDICAL CENTER			13	100%	13
UVMMC MICROBIOLOGY		12	1	8%	13
HIGHLANDS MEDICAL CENTER		13			13
TREE HOUSE PEDIATRICS		12	1	8%	13
XERA MED RESEARCH			13	100%	13
ADVENT HEALTH CENTRA CARE- KID'S CARE		12	1	8%	13
SOUTHEAST FAMILY HEALTHCARE CENTER			13	100%	13
ORLANDO HEALTH		2	11	85%	13
NEW YORK STATE ELR - BRONX LEBANON HOSPITAL-MEDICAL CENTER		12	1	8%	13
NEW YORK STATE ELR - ERIE COUNTY MEDICAL CTR CLINICAL LABS		13			13
ADVANCED URGENT CARE		11	2	15%	13
BAPTIST SOUTH MEDICAL CENTER		2	11	85%	13
EMPIRE CITY LABORATORIES INC		1	12	92%	13
TYNDALL AFB			13	100%	13
TALLAHASSEE PRIMARY CARE ASSOC, PA		12	1	8%	13
FLORIDA STATE HOSPITAL			12	100%	12
Point of Care Testing			12	100%	12
TEN HEALTHCARE		2	10	83%	12
TOTAL RENAL LABORATORIES INC		7	5	42%	12
BROWARD DIALYSIS			12	100%	12
LEON CHD		12			12
ST VINCENTS MEDICAL CENTER RIVERSIDE NURSING		1	11	92%	12
NEW YORK STATE ELR - SARATOGA HOSPITAL LABORATORY		11	1	8%	12
WESTPAC LABS		1	11	92%	12
CVS PHARMACY, INC DBA CVS/PHARMACY #5685		12			12
LAKE CITY VETERANS HOSPITAL			12	100%	12
ADVENTHEALTH ZEPHYRHILLS			12	100%	12
FLORIDA DEPT OF HEALTH		4	8	67%	12

Data through Aug 31, 2020 verified as of Sep 1, 2020 at 09:25 AM

Data in this report are provisional and subject to change.

Reporting lab	Inconclusive	Negative	Positive	Percent positive	Total
DOH		1	11	92%	12
INDIAN RIVER MEDICAL CENTER		11			11
PALM BEACH PATHOLOGY		9	2	18%	11
SUNCOAST COMMUNITY HEALTH CENTERS PEDIATRICS		6	5	45%	11
MINUTE CLINIC INCORPORATE		10	1	9%	11
LAB INTERMARKET FACILITY LAB			11	100%	11
ACHS		2	9	82%	11
UPMC CHAUTAUQUA AT WCA LABORATORY		11			11
SHELBY COUNTY HEALTH CARE CORPORATION		8	3	27%	11
SELECT REFERENCE LABORATORIES, LLC			11	100%	11
CENTRA CARE – SAND LAKE			11	100%	11
BAYCARE OUTREACH LABORATORY SERVICES		1	10	91%	11
FUNGAL REFERENCE LABORATORY		11			11
ESCAMBIA COMMUNITY CLINIC			11	100%	11
FLORIDA COMMUNITY HEALTH CENTER OF ST. LUCIE			11	100%	11
COMMUNITY HEALTH CENTERS OF PINELLAS, INC.			11	100%	11
ADVENTHEALTH CENTRA CARE TEMPLE TERRACE			11	100%	11
AMERICAN ESOTERIC LABORATORIES			11	100%	11
DELRAY MEDICAL CENTER LAB			11	100%	11
LEE MEMORIAL HEALTH PARK LAB			11	100%	11
MINUTE CLINIC LLC #2216		11			11
THE TERRACE OF JACKSONVILLE			10	100%	10
EMERALD COAST URGENT CARE		3	7	70%	10
VENICE REGIONAL MEDICAL CENTER			10	100%	10
PERSONALIZED GENETIC TESTING			10	100%	10
PHYSICIANS STAT			10	100%	10
PROMEDICA LABORITORIES		9	1	10%	10
NEW JERSEY DEPARTMENT OF HEALTH COMMUNICABLE DISEASE SERVICE		3	7	70%	10
ADVENT HEALTH SEBRING			10	100%	10
SANTA ROSA MEDICAL CENTER CLINICAL LAB		2	8	80%	10
PARKWEST MEDICAL CENTER		9	1	10%	10
CORE LABORATORY		1	9	90%	10
LAKE BALDWIN CBOC		9	1	10%	10
DYNAMIC DNA LAB		1	9	90%	10
KEY PRIMARY CASE			10	100%	10
GATEWAY/ADVENT CENTRA CARE			10	100%	10
MEDICAL LABORATORY DIAGNOSTICS			10	100%	10
BROWARD HEALTH CARE			10	100%	10
NEW YORK STATE ELR - CATHOLIC HEALTH SERVICES REGIONAL LABORATORY		8	2	20%	10
BioReference Laboratories, Inc			10	100%	10
ACADIAN DIAGNOSTIC LABORATORIES		8	2	20%	10
NEW YORK STATE ELR - NEW YORK CITY DEPARTMENT OF HEALTH & MENTAL		9	1	10%	10
AFC URGENT CARE			9	100%	9
ARCPOINT LABS - BIRMINGHAM		9			9
TROY REGIONAL MEDICAL CENTER		6	3	33%	9
HUNTINGTON HOSPITAL LABORATORY		8	1	11%	9
HEART OF FLORIDA HMA			9	100%	9

Data through Aug 31, 2020 verified as of Sep 1, 2020 at 09:25 AM

Data in this report are provisional and subject to change.

Reporting lab	Inconclusive	Negative	Positive	Percent positive	Tota
BAY CARE OCCUPATIONAL CLINIC			9	100%	S
KEYS MEDICAL GROUP			9	100%	9
NEW YORK STATE ELR - LOURDES HOSPITAL INC		9			9
NEW YORK STATE ELR - GOOD SAMARITAN HOSPITAL LABORATORY		9			S
MICHIGAN DEPARTMENT OF HEALTH AND HUMAN SERVICES			9	100%	S
NEW YORK STATE ELR - VASSAR BROTHERS MEDICAL CENTER LABORATORY		9			S
FLORIDA HOSPITAL LABS			9	100%	g
BAY PINES VA		1	8	89%	S
UMHC/SYLVESTER AT KENDALL		1	7	88%	8
ST VINCENT'S EAST LABORATORY		7	1	13%	8
PRATTVILLE BAPTIST HOSPITAL		7	1	13%	8
SYLVESTER AT PLANTATION LABORATORY		7	1	13%	8
ADVENTHEALTH CENTRA CARE LAKE MARY		2	6	75%	8
X-GENE MOLECULAR LABS		1	7	88%	8
NEW YORK STATE ELR - NORTH CENTRAL BRONX HOSP		7	1	13%	8
LEE MEMORIAL LAB GULF COAST	2		6	75%	8
NOAH CLINICAL LABORATORY			8	100%	8
CENTURY HEALTH AND REHABILITATION CENTER			8	100%	8
MHHS All Lab Subsection		8			8
NEW YORK STATE ELR - JAMES J PETERS VA MEDICAL CENTER		6	2	25%	8
NORTH CAROLINA DEPARTMENT OF HEALTH & HUMAN SERVICES			8	100%	8
CENTRA CARE-LBV			8	100%	8
STATE LAB		1	7	88%	8
ST. JOSEPH HOSPITAL AND HEALTH CARE INC.			8	100%	8
GENEUS DIAGNOSTICS			8	100%	8
MASSACHUSETTS GENERAL HOSPITAL		1	7	88%	8
WOLFSON (USE BAPTIST)			8	100%	8
DOCTOR'S IN HOUSE LAB			8	100%	8
POINT WASHINGTON MEDICAL CLINIC			8	100%	8
COMMUNITY HEALTH CENTER		2	6	75%	8
SPORTS DRUG TESTING LABORATORY			8	100%	8
THE COMMONWEALTH OF MASSACHUSETTS			8	100%	8
BAYONET POINT MEDICAL CENTER			8	100%	8
BAYCARE LABORATORIES			8	100%	8
NEW YORK STATE ELR - ST PETER'S BENDER LABORATORY		8			8
NORTHWELL HEALTH PLAINVIEW HOSPITAL LABORATORY		5	2	29%	7
ST CATHERINE OF SIENA HOSPITAL		7			7
CLEVELAND CLINIC			7	100%	7
AIM LABORATORIES			7	100%	7
ROCKLEDGE			7	100%	7
NEW YORK STATE ELR - HUDSON VALLEY HOSPITAL CENTER LABORATORY		6	1	14%	7
CANTON-POTSDAM HOSPITAL LABORATORY		7			7
FLORIDA HOSPITAL KISSIMMEE		4	3	43%	7
MINUTECLINIC DIAGNOSTIC OF RHODE ISLAND, LLC #212		7			7
HEALTHMARK REGIONAL HOSPITAL LAB		3	4	57%	7
LEE COUNTY HEALTH DEPARTMENT		4	3	43%	7
ABBOTT			7	100%	7

Data through Aug 31, 2020 verified as of Sep 1, 2020 at 09:25 AM

Data in this report are provisional and subject to change.

Reporting lab	Inconclusive	Negative	Positive	Percent positive	Total
NEW YORK STATE ELR - LABORATORY ALLIANCE OF CENTRAL NEW		7			7
NO NAME		5	2	29%	7
FLORIDA DEPARTMENT OF HEALTH IN LAKE COUNTY		3	4	57%	7
CREATIVE TESTING SOLUTIONS		1	6	86%	7
PHOSPHORUS DIAGNOSTICS		5	2	29%	7
FLORIDA DEPARTMENT OF HEALTH IN HILLSBOROUGH COUNTY			7	100%	7
LONGWOOD FAMILY PRACTICE		7			7
HEALTHQUEST LABORATORIES		1	6	86%	7
CVS PHARMACY # 10423		6	1	14%	7
NORTH BAY HOSPITAL			7	100%	7
PECONIC BAY MEDICAL CENTER LABORATORY		6	1	14%	7
NEW YORK PRESBYTERIAN - ALLEN HOSPITAL		7			7
SPECIALITY LABORATORIES,INC		6	1	14%	7
UNIPATH			7	100%	7
BIOFIRE			7	100%	7
SOUTHEAST ALABAMA MEDICAL CENTER			7	100%	7
GCPM MANUAL MICROBIOLOGY		1	6	86%	7
ORMOND BEACH CENTRA CARE			7	100%	7
UNIVERSITY HOSPITAL - STONY BROOK EASTERN		7			7
INTERMOUNTAIN CENTRAL LAB		1	6	86%	7
ARCHBOLD MEMORIAL HOSPITAL/LAB		3	4	57%	7
BOZEMAN HEALTH DEACONESS HOSPITAL		4	3	43%	7
PARAMOUNT URGENT CARE - OVIEDO		2	5	71%	7
LONGLEAF DIAGNOSTIC LABORATORIES		2	5	71%	7
COMMUNITY HEALTH NORTHWEST FLORIDA			7	100%	7
FLORIDA CLINICAL LAB			7	100%	7
BAPTIST PRIMARY CARE		3	4	57%	7
NORTHWEST FLORIDA COMMUNITY HOSPITAL		1	6	86%	7
MONTEFIORE NEW ROCHELLE HOSPITAL		6	_	2 2 7 2	6
FLORIDA WOMAN CARE LABORATORY			6	100%	6
ACH			6	100%	6
TAMIAMI LAB MILLENIUM			6	100%	6
Maury Regional Hospital		4	2	33%	6
BIOCEPT		·	6	100%	6
CENTRA CARE – APOPKA			6	100%	6
BIO-REFERENCE LABORATORIES			6	100%	6
LABCORP BURLINGTON CYTO		5	1	17%	6
MICHIGAN DEPARTMENT OF COMMUNITY HEALTH		1	5	83%	6
NEW YORK STATE ELR - JAMAICA HOSPITAL MEDICAL CENTER		6	J	3370	6
AMEERAH LABS			6	100%	6
HEALTH CARE LABORATORY SERVICES			6	100%	6
BAYCARE MEDICAL GROUP INC			6	100%	6
STATEN ISLAND UNIVERSITY HOSPITAL-POUCH		6	U	100/0	6
ADVENTHEALTH CENTRA CARE ORMOND BEACH		U	6	100%	6
ST JOSEPH HOSPITAL		5	1	17%	6
COVANCE CENTRAL LABORATORY		ວ	6	100%	6
		6	U	100/0	6
ST ELIZABETH MEDICAL CENTER LABORATORY		6			

Data through Aug 31, 2020 verified as of Sep 1, 2020 at 09:25 AM

Data in this report are provisional and subject to change.

CENTRA CARE HUNTER'S CREEK ADVENTHEALTH PEDIATRICS/LAKE MARY PEDS LAB CORP OF AMERICA BOCA RATON REGIONAL HOSPITAL LAB PALMETTO HEALTH ALLIANCE BROOKWOOD BAPTIST MEDICAL CENTER GENE STREET LABORATORIES, LLC QUOTIENT SCIENCES LABCORP NEW PORT RICHEY TRUE HEALTH DIAGNOSTICS TOTAL ACCESS URGENT CARE PATHOGENIUS LABORATORIES LAKELAND REGIONAL HEALTH THE VILLAGES CLINICAL LAB UPMC HEALTH SYSTEM DCH REGIONAL MEDICAL CENTER LABORATORY BEAUMONT LABORATORY CHEMISYS LABORATORIES ST VINCENT'S CHILTON ADVENTHEALTH CENTRA CARE DAYTONA BEACH	1 5 2 3 6 6 6	5 1 4 6 3 6 6 5 6 4 5 1	83% 17% 67% 100% 50% 100% 100% 83% 100% 67% 100%	6 6 6 6 6 6 6 6 6
LAB CORP OF AMERICA BOCA RATON REGIONAL HOSPITAL LAB PALMETTO HEALTH ALLIANCE BROOKWOOD BAPTIST MEDICAL CENTER GENE STREET LABORATORIES, LLC QUOTIENT SCIENCES LABCORP NEW PORT RICHEY TRUE HEALTH DIAGNOSTICS TOTAL ACCESS URGENT CARE PATHOGENIUS LABORATORIES LAKELAND REGIONAL HEALTH THE VILLAGES CLINICAL LAB UPMC HEALTH SYSTEM DCH REGIONAL MEDICAL CENTER LABORATORY BEAUMONT LABORATORY CHEMISYS LABORATORIES ST VINCENT'S CHILTON ADVENTHEALTH CENTRA CARE DAYTONA BEACH	2 3 6 6 1 2 4 4	4 6 3 6 6 5 6 4 5 1	67% 100% 50% 100% 100% 83% 100% 67% 100%	6 6 6 6 6 6 6
BOCA RATON REGIONAL HOSPITAL LAB PALMETTO HEALTH ALLIANCE BROOKWOOD BAPTIST MEDICAL CENTER GENE STREET LABORATORIES, LLC QUOTIENT SCIENCES LABCORP NEW PORT RICHEY TRUE HEALTH DIAGNOSTICS TOTAL ACCESS URGENT CARE PATHOGENIUS LABORATORIES LAKELAND REGIONAL HEALTH THE VILLAGES CLINICAL LAB UPMC HEALTH SYSTEM DCH REGIONAL MEDICAL CENTER LABORATORY BEAUMONT LABORATORY CHEMISYS LABORATORIES ST VINCENT'S CHILTON ADVENTHEALTH CENTRA CARE DAYTONA BEACH	3 6 6 1 2 4 4	6 3 6 6 5 6 4 5 1	100% 50% 100% 100% 83% 100% 67% 100%	6 6 6 6 6 6
PALMETTO HEALTH ALLIANCE BROOKWOOD BAPTIST MEDICAL CENTER GENE STREET LABORATORIES, LLC QUOTIENT SCIENCES LABCORP NEW PORT RICHEY TRUE HEALTH DIAGNOSTICS TOTAL ACCESS URGENT CARE PATHOGENIUS LABORATORIES LAKELAND REGIONAL HEALTH THE VILLAGES CLINICAL LAB UPMC HEALTH SYSTEM DCH REGIONAL MEDICAL CENTER LABORATORY BEAUMONT LABORATORY CHEMISYS LABORATORIES ST VINCENT'S CHILTON ADVENTHEALTH CENTRA CARE DAYTONA BEACH	6 6 1 2 4 4	3 6 6 5 6 4 5 1	50% 100% 100% 83% 100% 67% 100%	6 6 6 6 6
BROOKWOOD BAPTIST MEDICAL CENTER GENE STREET LABORATORIES, LLC QUOTIENT SCIENCES LABCORP NEW PORT RICHEY TRUE HEALTH DIAGNOSTICS TOTAL ACCESS URGENT CARE PATHOGENIUS LABORATORIES LAKELAND REGIONAL HEALTH THE VILLAGES CLINICAL LAB UPMC HEALTH SYSTEM DCH REGIONAL MEDICAL CENTER LABORATORY BEAUMONT LABORATORY CHEMISYS LABORATORIES ST VINCENT'S CHILTON ADVENTHEALTH CENTRA CARE DAYTONA BEACH	6 6 1 2 4 4	6 6 5 6 4 5	100% 100% 83% 100% 67% 100%	6 6 6 6 6
GENE STREET LABORATORIES, LLC QUOTIENT SCIENCES LABCORP NEW PORT RICHEY TRUE HEALTH DIAGNOSTICS TOTAL ACCESS URGENT CARE PATHOGENIUS LABORATORIES LAKELAND REGIONAL HEALTH THE VILLAGES CLINICAL LAB UPMC HEALTH SYSTEM DCH REGIONAL MEDICAL CENTER LABORATORY BEAUMONT LABORATORY CHEMISYS LABORATORIES ST VINCENT'S CHILTON ADVENTHEALTH CENTRA CARE DAYTONA BEACH	1 2 4 4	6 5 6 4 5	100% 83% 100% 67% 100%	6 6 6 6
QUOTIENT SCIENCES LABCORP NEW PORT RICHEY TRUE HEALTH DIAGNOSTICS TOTAL ACCESS URGENT CARE PATHOGENIUS LABORATORIES LAKELAND REGIONAL HEALTH THE VILLAGES CLINICAL LAB UPMC HEALTH SYSTEM DCH REGIONAL MEDICAL CENTER LABORATORY BEAUMONT LABORATORY CHEMISYS LABORATORIES ST VINCENT'S CHILTON ADVENTHEALTH CENTRA CARE DAYTONA BEACH	1 2 4 4	6 5 6 4 5	100% 83% 100% 67% 100%	6 6 6 6
LABCORP NEW PORT RICHEY TRUE HEALTH DIAGNOSTICS TOTAL ACCESS URGENT CARE PATHOGENIUS LABORATORIES LAKELAND REGIONAL HEALTH THE VILLAGES CLINICAL LAB UPMC HEALTH SYSTEM DCH REGIONAL MEDICAL CENTER LABORATORY BEAUMONT LABORATORY CHEMISYS LABORATORIES ST VINCENT'S CHILTON ADVENTHEALTH CENTRA CARE DAYTONA BEACH	2 4 4	6 5 6 4 5	100% 83% 100% 67% 100%	6 6 6
TRUE HEALTH DIAGNOSTICS TOTAL ACCESS URGENT CARE PATHOGENIUS LABORATORIES LAKELAND REGIONAL HEALTH THE VILLAGES CLINICAL LAB UPMC HEALTH SYSTEM DCH REGIONAL MEDICAL CENTER LABORATORY BEAUMONT LABORATORY CHEMISYS LABORATORIES ST VINCENT'S CHILTON ADVENTHEALTH CENTRA CARE DAYTONA BEACH	2 4 4	5 6 4 5 1	83% 100% 67% 100%	6 6
TOTAL ACCESS URGENT CARE PATHOGENIUS LABORATORIES LAKELAND REGIONAL HEALTH THE VILLAGES CLINICAL LAB UPMC HEALTH SYSTEM DCH REGIONAL MEDICAL CENTER LABORATORY BEAUMONT LABORATORY CHEMISYS LABORATORIES ST VINCENT'S CHILTON ADVENTHEALTH CENTRA CARE DAYTONA BEACH	2 4 4	6 4 5 1	100% 67% 100%	6
PATHOGENIUS LABORATORIES LAKELAND REGIONAL HEALTH THE VILLAGES CLINICAL LAB UPMC HEALTH SYSTEM DCH REGIONAL MEDICAL CENTER LABORATORY BEAUMONT LABORATORY CHEMISYS LABORATORIES ST VINCENT'S CHILTON ADVENTHEALTH CENTRA CARE DAYTONA BEACH	4 4	4 5 1	67% 100%	6
LAKELAND REGIONAL HEALTH THE VILLAGES CLINICAL LAB UPMC HEALTH SYSTEM DCH REGIONAL MEDICAL CENTER LABORATORY BEAUMONT LABORATORY CHEMISYS LABORATORIES ST VINCENT'S CHILTON ADVENTHEALTH CENTRA CARE DAYTONA BEACH	4 4	5 1	100%	
THE VILLAGES CLINICAL LAB UPMC HEALTH SYSTEM DCH REGIONAL MEDICAL CENTER LABORATORY BEAUMONT LABORATORY CHEMISYS LABORATORIES ST VINCENT'S CHILTON ADVENTHEALTH CENTRA CARE DAYTONA BEACH	4	1		5
UPMC HEALTH SYSTEM DCH REGIONAL MEDICAL CENTER LABORATORY BEAUMONT LABORATORY CHEMISYS LABORATORIES ST VINCENT'S CHILTON ADVENTHEALTH CENTRA CARE DAYTONA BEACH	4			3
DCH REGIONAL MEDICAL CENTER LABORATORY BEAUMONT LABORATORY CHEMISYS LABORATORIES ST VINCENT'S CHILTON ADVENTHEALTH CENTRA CARE DAYTONA BEACH		4	20%	5
BEAUMONT LABORATORY CHEMISYS LABORATORIES ST VINCENT'S CHILTON ADVENTHEALTH CENTRA CARE DAYTONA BEACH	5	1	20%	5
CHEMISYS LABORATORIES ST VINCENT'S CHILTON ADVENTHEALTH CENTRA CARE DAYTONA BEACH				5
ST VINCENT'S CHILTON ADVENTHEALTH CENTRA CARE DAYTONA BEACH		5	100%	5
ADVENTHEALTH CENTRA CARE DAYTONA BEACH		5	100%	5
	4	1	20%	5
INDIAN DIVER OUR VERO REACH		5	100%	5
INDIAN RIVER CHD VERO BEACH	4	1	20%	5
LAWTON CHILES HEALTH CENTER		5	100%	5
AEL KNOXVILLE		5	100%	5
NEW YORK STATE ELR - SOUTHSIDE HOSPITAL NORTHWELL HEALTH LABORATORY	4	1	20%	5
LEHIGH VALLEY HOSPITAL	3	2	40%	5
CAPITAL HEALTH PLAN LABORATORIES		5	100%	5
Cleveland Clinic Laboratories	1	4	80%	5
BIOTECH		5	100%	5
CHILDREN'S HOSPITAL OF PHILADELPHIA	5			5
BROWARD COUNTY HEALTH DEPT.		5	100%	5
ASCENSION ST. VINCENT'S PRIMARY CARE		5	100%	5
WALGREENS #03413	3	2	40%	5
ST ANTHONY NORTH		5	100%	5
MANATEE PEDIATRICS		5	100%	5
UNKNOWN LAB		5	100%	5
DOH JACKSONVILLE CENTRAL LABORATORY	3	2	40%	5
JFK MEDICAL CENTER NORTH LAB		5	100%	5
NICHOLS INSTITUTE QUEST DIAGNOSTICS	2	3	60%	5
THOMAS JEFFERSON UNIVERSITY HOSPITAL	4	1	20%	5
XRL SXF REF LAB	5			5
SAINT PETER'S UNIVERSITY HOSPITAL	5			5
ADVENT HEALTH NEW SMYRNA BEACH		5	100%	5
COLORADO DEPARTMENT OF PUBLIC HEALTH AND ENVIRONMENT		5	100%	5
FRANCES WARDE MEDICAL LABORATORY	2	3	60%	5
DALE MEDICAL CENTER	2	3	60%	5
ARNOT OGDEN MEDICAL CENTER LABORATORY	5			5
SHELBY BAPTIST MEDICAL CENTER	2	3	60%	

Data through Aug 31, 2020 verified as of Sep 1, 2020 at 09:25 AM

Data in this report are provisional and subject to change.

Reporting lab	Inconclusive	Negative	Positive	Percent positive	Tota
LABCORP - NAPLES			5	100%	5
COMMUNITY HEALTH OF SOUTH FLORIDA			5	100%	5
LABCORP DIAGNOSTICS-MIAMI		2	3	60%	5
FLORIDA GULF COAST UNIVERSITY			5	100%	5
TMH PHYSICIAN PARTNERS - MONTICELLO		5			5
MALABAR/ADVENT CENTRA CARE			5	100%	5
PRECISION LABS LLC		1	3	75%	4
WALGREENS NO 09204		4			4
ILLINOIS DEPT OF PUBLIC HEALTH LAB - SPRINGFIELD			4	100%	4
GENUS3		1	3	75%	4
MAINSTREET FAMILY CARE		1	3	75%	4
DAVITA LABORATORY		4			4
FISHERMEN'S HOSPITAL			4	100%	4
LINCOLN MEDICAL AND MENTAL HEALTH CENTER		4			4
MISSOURI DEPARTMENT OF HEALTH AND SENIOR SERVICES			4	100%	4
DTR LABS		3	1	25%	4
UAB		3	1	25%	4
OKLAHOMA STATE UNIVERSITY DIAGNOSTIC LAB			4	100%	4
OMNICARE PHARMACY OFTEXAS 1, LP DBA OMNICARE		4			4
VA GULF COAST VETERANS HEALTH CARE SYSTEM			4	100%	4
INTERMARKET FACILITY			4	100%	4
FLORIDA HOSPITAL		1	3	75%	4
SENIOR HEALTH OF WINTER PARK DUNDEE		4			4
METROPOLITAN HOSPITAL CENTER		4			4
STATEN ISLAND UNIVERSITY HOSPITAL SEGUINE AVE		4			4
NEWYORK-PRESBYTERIAN/ LAWRENCE HOSPITAL LABORATORY		4			4
FINLAY C. LABORATORY		3	1	25%	4
WEST PACIFIC MEDICAL LABORATORY			4	100%	4
QUEST DIAGNOSTIC INC TECHINICAL			4	100%	4
SUNCOAST URGENT CARE			4	100%	4
SOUTHWESTERN REGIONAL MEDICAL CENTER - TULSA		4			4
BAY CARE			4	100%	4
CONNECTDX			4	100%	4
METRO KNOXVILLE HMA		4			4
DORAL URGENT CARE			4	100%	4
EXPRESS TESTING-ONE			4	100%	4
COVENIENT CARE MEDICAL CLINIC			4	100%	4
RIVERSIDE MEDICAL GROUP		3	1	25%	4
STATEN ISLAND UNIVERSITY HOSPITAL		4			4
IU HEALTH PATHOLOGY			4	100%	4
PALM BAY URGENT CARE			4	100%	4
QUEST DIAGNOSTICS- MELBOURNE			4	100%	4
MEDLOGIC, LLC		1	3	75%	4
SOUTH GEORGIA MEDICAL CENTER		_	4	100%	4
BAPTIST MEDICAL CENTER EAST		2	2	50%	4
MD LABS		2	2	50%	4
MINUTECLINIC DIAGNOSTIC OF TEXAS, LLC		4	_		4

Data through Aug 31, 2020 verified as of Sep 1, 2020 at 09:25 AM

Data in this report are provisional and subject to change.

Reporting lab	Inconclusive	Negative	Positive	Percent positive	Total
MAKO MEDICAL LABORATORIES		1	3	75%	4
NEW YORK STATE ELR - SAMARITAN HOSPITAL LABORATORY		4			4
IRL MARKET LAB			4	100%	4
GENUS DIAGNOSTICS			4	100%	4
NORTHSHORE UNIVERSITY HEALTHSYSTEM EVANSTON HOSPITAL LAB			4	100%	4
PEDIATRIC HEALTH CARE ALLIANCE			4	100%	4
METHODIST MEDICAL CENTER		3	1	25%	4
CAPE COD HOSPITAL			4	100%	4
NEW YORK STATE ELR - BROOKLYN HOSPITAL CENTER DOWNTOWN CAMPUS		4			4
EMERGENCY MEDICAL CENTER			4	100%	4
BAPTIST MEDICAL PLAZA AT DORAL URGENT CARE CENTER		4			4
QUEST DIAGNOSTIC			4	100%	4
AURORA DIAGNOSTICS			4	100%	4
GULF COAST MEDICAL GROUP			4	100%	4
WALGREENS #6637		4			4
TA LABCORP TAMPA			4	100%	4
NEW HAMPSHIRE DEPARTMENT OF HEALTH AND HUMAN SERVICES		3	1	25%	4
SSM HEALTH ST LOUIS MICROBIOLOGY LABORATORY		1	2	67%	3
CORAL GABLES HOSPITAL			3	100%	3
NOVANT HEALTH INPATIENT CARE			3	100%	3
UCLA HEALTHCARE CLINICAL LABS			3	100%	3
NAPHCARE, INC.			3	100%	3
MONTANA PUBLIC HEALTH LAB			3	100%	3
AMERICAN FAMILY CARE- ORANGE BEACH			3	100%	3
NORTH BROWARD HOSPITAL DISTRICT HEALTHCARE FOR THE HOMELESS			3	100%	3
NEW YORK STATE ELR - LONG ISLAND JEWISH MED CTR		3			3
BAYCARE OUTREACH LABORATORY HOSPITAL			3	100%	3
BAY CARE LAB SERVICES/ST. ANTHONY'S HOSPITAL			3	100%	3
ST LUKES HOSPITAL LABORATORY		2	1	33%	3
FLORIDA CLINICAL LABORATORY - BIOREFERENCE LABORATORIES		2	1	33%	3
SONIC REFERENCE LABORATORY			3	100%	3
BEEBE MEDICAL CENTER LABORATORY		3			3
TANNER MEDICAL CENTER EAST AL		3			3
NORTH FLORIDA PEDIATRICS JASPER			3	100%	3
BARONESS ERLANGER HOSPITAL		3			3
UNIVERSITY OF CHICAGO MEDICAL CENTER LAB			3	100%	3
MINUTECLINIC DIAGNOSTIC OF RHODE ISLAND, LLC #590		3			3
IOWA DEPARTMENT OF PUBLIC HEALTH			3	100%	3
CENTRAL FLORIDA HEALTH CARE INC			3	100%	3
PCB CLINIC			3	100%	3
PRIMARY CARE OF THE TREASURE COAST			3	100%	3
NEW YORK STATE ELR - JACOBI MEDICAL CENTER		3			3
PRECISION GENETICS			3	100%	3
COUNTY OF LOS ANGELES			3	100%	3
LAKE WALES MEDICAL CENTER INC			3	100%	3
LABCORP RARITAN		3			3
DOCTORS URGENT CARE			3	100%	3

Data through Aug 31, 2020 verified as of Sep 1, 2020 at 09:25 AM

Data in this report are provisional and subject to change.

Reporting lab	Inconclusive	Negative	Positive	Percent positive	Total
DEACONESS HOSPITAL			3	100%	3
KEY WEST URGENT CARE, INC		3			3
ROCKLEDGE FAMILY HEALTH			3	100%	3
SCIENTIFIC LABORATORY DIVISION			3	100%	3
JOHNS HOPKINS MEDICAL LABORATORIES		1	2	67%	3
AMERICAN FAMILY CARE			3	100%	3
WIMAUMA COMMUNITY HEALTH CENTER		1	2	67%	3
TIMBER RIDGE LABORATORY			3	100%	3
JACKSON SOUTH COMMUNITY HOSPITAL LAB			3	100%	3
WOODHULL MEDICAL AND MENTAL HEALTH CTR		3			3
VIRTUA VOORHEES HOSPITAL		3			3
QUEST ELR		2	1	33%	3
QUATRACOR PLLC		3			3
ACCESS HEALTH CARE		2	1	33%	3
MARSHALL MEDICAL CENTER SOUTH LAB		2	1	33%	3
RIVERVIEW REGIONAL MEDICAL CENTER		3			3
WALGREENS #11293		3			3
JOE DIMAGGIO CHILDREN'S HOSPITAL		1	2	67%	3
CELAL GUROL ERBAY, MD			3	100%	3
UNIVERSITY OF WEST FLORIDA STUDENT HEALTH SERVICES			3	100%	3
BREVARD HEALTH ALLIANCE			3	100%	3
VIRGINIA DIVISION OF CONSOLIDATED LABORATORIES			3	100%	3
DOCTOR'S IN-HOUSE LAB/COMMUNITY HEALTH CENTERS OF PINELLAS - PINELLAS P			3	100%	3
NEW YORK STATE ELR - ORANGE REGIONAL MEDICAL CENTER LABORATORY		3			3
FAMILY HEALTH CENTERS OF SWF LABS			3	100%	3
NORTHERN DUTCHESS HOSPITAL LABORATORY		3			3
WESLEY CHAPEL INTERNAL MEDICINE AND PEDIATRICS			3	100%	3
WALGREENS #19348		3			3
FAMILY AND INTERNAL MEDICINE AT AVALON PARK		3			3
MONTEFIORE ST LUKE'S CORNWALL HOSPITAL		2	1	33%	3
EXOSOME DIAGNOSTICS		3			3
NITE LITE PEDIATRICS - PORT ST. LUCIE		2	1	33%	3
SANFORD MOBILE LAB		1	2	67%	3
TELEVISIT MALABAR PEDIATRICS			3	100%	3
MIAMI CANCER INSTITUTE			3	100%	3
ALACHUA COUNTY HEALTH DEPARTMENT			3	100%	3
LAKE MARY KIDS CENTRA CARE			3	100%	3
MAYO		1	2	67%	3
VA OUTPATIENT			3	100%	3
AARK LABORATORY		3			3
CENTRA CARE – LAKE NONA		1	2	67%	3
CAPTAIN JAMES A. LOVELL FEDERAL HEALTHCARE CENTER			3	100%	3
FLORIDA PEDIATRICS			3	100%	3
MI2297090CV HOLLAND-23D2189684		3			3
NORTH NAPLES HOSPITAL RESPIRATORY THERAPY DEPARTMENT			3	100%	3
ADVANCED LAB			3	100%	3
WAKEMED		1	2	67%	3

Data through Aug 31, 2020 verified as of Sep 1, 2020 at 09:25 AM

Data in this report are provisional and subject to change.

Reporting lab	Inconclusive	Negative	Positive	Percent positive	Total
SIGNATURE CARE PFLUGERVILLE			3	100%	3
WATAUGA MEDICAL CENTER		1	2	67%	3
CAREWELL 301 - WARWICK			3	100%	3
WALGREENS #5317		3			3
PUBLIC HEALTH LAB		3			3
CALHOUN LIBERTY HOSPITAL			3	100%	3
PINELLAS COUNTY HEALTH DEPARTMENT		2	1	33%	3
DELAWARE CVS PHARMACY, LLC		3			3
PROMEDICA LABORATORIES		3			3
BIODESIX, INC.		3			3
VIRACOR		2	1	33%	3
ST JOSEPH WOMENS HOSPITAL			3	100%	3
ILLINOIS DEPARTMENT OF PUBLIC HEALTH			3	100%	3
PENNSYLVANIA DEPARTMENT OF HEALTH BUREAU OF LABORATORIES			3	100%	3
WALGREENS #10775		3			3
WALGREENS #17132		3			3
BAYFRONT HEALTH PUNTA GORDA			3	100%	3
WALGREENS #04834		3			3
PALMS WEST HOSPITAL			3	100%	3
SAMARITAN MEDICAL CENTER		3			3
PALM BEACH COUNTY HEALTH DEPARTMENT LABORATORY			3	100%	3
EISENHOWER ARMY MEDICAL CENTER			3	100%	3
PATIENT FIRST - ALLENTOWN			3	100%	3
DOH-TAMPA BRANCH LABORATORY (MLK BLVD)			3	100%	3
MOUNT DORA PEDIATRICS		3			3
BLOUNT MEMORIAL HOSPITAL		2			2
ABSOLUTE HEALTH INTERNAL MED & PEDIATRICS		1	1	50%	2
PIEDMONT HOSPITAL LAB			2	100%	2
OHIO DEPARTMENT OF HEALTH LABORATORY		2			2
ADVANCED URGENT CARE CENTER OF THE UPPER KEYS			2	100%	2
AMERICAN MEDICAL LABORATORIES			2	100%	2
PHYSICIANS LABORATORY SERVICES			2	100%	2
TUFTS MEDICAL CENTER			2	100%	2
CLINICAL LABORATORY SERVICES			2	100%	2
CORE BIO LABS			2	100%	2
UK HEALTHCARE			2	100%	2
NOT INDICATED			2	100%	2
SHARP MEMORIAL HOSPITAL MICROBIOLOGY DEPT			2	100%	2
HELIX DIAGNOSTICS			2	100%	2
BROAD INSTITUTE CLINICAL SEQUENCING RESEARCH PLATFORM		1	1	50%	2
CVS/PHARMACY #10373		2	_		2
BFT LAB		_	2	100%	2
INDIANA STATE DEPARTMENT OF HEALTH			2	100%	2
BAYLOR ESOTERIC AND MOLECULAR LAB			2	100%	2
NOVANT HEALTH GOHEALTH URGENT CARE-HARRISBURG			2	100%	2
TO WITH HEALTH GOLD LETT GROUND GROUN				10070	
OKLAHOMA STATE DEPARTMENT OF HEALTH-PUBLIC HEALTH LABORATORY			2	100%	2

Data through Aug 31, 2020 verified as of Sep 1, 2020 at 09:25 AM

Data in this report are provisional and subject to change.

Reporting lab	Inconclusive	Negative	Positive	Percent positive	Total
BIRMINGHAM VAMC		1	1	50%	2
NEW YORK STATE ELR - ERIE COUNTY PUBLIC HEALTH CLINICAL		2			2
LABCORP - LEESBURG			2	100%	2
NOVADX		2			2
JOHNSON CITY MEDICAL CENTER		1	1	50%	2
GRAND ST PAUL CVS		2			2
ANGEL KIDS PEDIATRICS-BARTRAM PARK		2			2
RICHMOND UNIVERSITY MEDICAL CENTER		1	1	50%	2
SCDHEC BUREAU OF LABORATORIES			2	100%	2
ERIE COUNTY MEDICAL CTR CLINICAL LABS		2			2
EVERLYWELL		2			2
CELERION			2	100%	2
SARASOTA MEMORIAL MEDICAL URGENT CARE CENTER			2	100%	2
SARNO EXTENDED HOURS			2	100%	2
FCHC (OB)-DARWIN SQUARE CTR.			2	100%	2
DEKALB MEDICAL CENTER LABORATORY			2	100%	2
ENGLEWOOD HOSPITAL AND MEDICAL CENTER			2	100%	2
SOUTHEAST GEORGIA HEALTH SYSTEM			2	100%	2
DYNACARE LABORATORIES			2	100%	2
PRMG - EAST NAPLES			2	100%	2
PHYSICIANS IMMEDIATE CARE AURORA			2	100%	2
BAYFRONT MEDICAL			2	100%	2
VIRTUA MEMORIAL HOSPITAL BURLINGTON COUNTY			2	100%	2
CARL R DARNALL ARMY MEDICAL CENTER			2	100%	2
TREASURE COAST COMMUNITY HEALTH			2	100%	2
TITUSVILLE/ADVENT CENTRA CARE			2	100%	2
UNIVERSITY HOSPITAL OF BROOKLYN		2	-	10070	2
VRL EUROFINS		_	2	100%	2
COLLIER COUNTY HEALTH DEPT.			2	100%	2
QUEST DIAGNOSTICS-OCALA-SW HIGHWAY 200		2		100%	2
FLORIDA CLINICAL LABORATORY INC		2	2	100%	2
ALTRU DIAGNOSTICS INC			2	100%	
SPARROW CENTRAL LAB			2	100%	2
Cleveland Clinic Weston			2	100%	2
GEORGIA DEPARTMENT OF PUBLIC HEALTH			2	100%	2
VISITING PHYSICIANS ASSOCIATION LABORATORY		2	2	100%	
LABCORP - BRANDON		2			2
WALGREENS #07388		2			2
WALGREENS # 03852		2	0	100%	2
UNIVERSITY HOSPITAL LABORATORY		0	2	100%	2
ST CHARLES HOSPITAL LABORATORY		2			2
LINCOLN DIAGNOSTIC LAB		2	^	4000/	2
ACL LABORATORIES INDUSTRIAL TOXICOLOGY			2	100%	2
MAILBOX DIAGNOSTICS		1	1	50%	2
BIO-TECH CLINICAL LABORATORIES			2	100%	2
FLORIDA HEALTH CARE PLANS			2	100%	2
ST PETERSBURG PEDIATRICS-EAST BAY			2	100%	2

Data through Aug 31, 2020 verified as of Sep 1, 2020 at 09:25 AM

Data in this report are provisional and subject to change.

Reporting lab	Inconclusive	Negative	Positive	Percent positive	Tota
EGL GENETICS DIAGNOSTICS			2	100%	2
TALLAHASSEE MEMORIAL HEALTHCARE FAMILY MED RESIDENCY			2	100%	2
CONEMAUGH MEMORIAL MEDICAL CENTER		2			2
QUEENS HOSPITAL CENTER		2			2
QUEST DIAGNOSITCS INCORPORATED			2	100%	2
EMORY UNIVERSITY HOSPITAL			2	100%	2
DMH STEINHATCHEE FAMILY MEDICINE			2	100%	2
ROCKEFELLER UNIVERSITY CLINICAL GENOMICS LABORATOR		2			2
VIGILINT HEALTHCARE		1	1	50%	2
WALGREENS #09353		2			2
VAVA PARTNERS LLC		2			2
COMPUNET CLINICAL LAB			2	100%	2
COLORADO DEPARTMENT OF HEALTH LABORATORY SERVICES DIVISION			2	100%	2
NORTHERN LIGHT LABORATORY			2	100%	2
NORTHWESTERN MEMORIAL HOSPITAL			2	100%	2
NORTH DAKOTA DEPT OF HEALTH MICROBIOLOGY			2	100%	2
MEMORIAL HERMANN CONSOLIDATED LABORATORY SERVICES			2	100%	2
MONROE COUNTY HOSPITAL		2			2
OHIO STATE UNIVERSITY MEDICAL CENTER			2	100%	2
MINUTECLINIC DIAGNOSTIC		1	1	50%	2
UT SOUTHWESTERN MEDICAL CENTER			2	100%	2
YORK HOSPITAL - LABORATORY			2	100%	2
MOLECULAR PATHOLOGY LABORATORY			2	100%	2
LABCORP - ORLANDO		1	1	50%	2
FLORIDA MEDICAL CLINIC PA		2			2
MINUTECLINIC DIAGNOSTIC OF ILLINOIS		2			2
NEW YORK STATE ELR - NEW YORK PRESBYTERIAN-LOWER MANHATTAN		2			2
NLC LABS			2	100%	2
LABCORP PHOENIX			2	100%	2
NEW YORK STATE ELR - LONG ISLAND JEWISH VALLEY STREAM		2			2
DEPARTMENT OF VETERANS AFFAIRS ORLANDO MEDICAL CENTER			2	100%	2
PREMIER MEDICAL LABORATORY			2	100%	2
EXECUTIVE MEDICAL SERVICES		2			2
LABCORP - PALM BEACH GARDENS			2	100%	2
QUEST DIAGNOSTICS-OCALA-SE 3RD		2			2
MEDICAL CENTER AT OCEAN REEF		1	1	50%	2
MADISON COUNTY MEMORIAL HOSP		1	1	50%	2
CONSOLIDATED LABORATORY SERVICES			2	100%	2
FORT SANDERS REGIONAL LABORATORY		2			2
ALABAMA DEPARTMENT OF PUBLIC HEALTH			2	100%	2
OMNI			2	100%	2
PATHLINE			2	100%	2
UNIVERSITY OF MARYLAND MEDICAL CENTER			2	100%	2
JAMES A HALEY VETERAN'S HOSPITAL			2	100%	2
SOUTHEASTERN PEDIATRIC ASSOCIATES			2	100%	2
STEWARD ST ELIZABETH MEDICAL CENTER			2	100%	2
GALEN BAYLOR EXTENSION		2			2

Data through Aug 31, 2020 verified as of Sep 1, 2020 at 09:25 AM

Data in this report are provisional and subject to change.

Reporting lab	Inconclusive	Negative	Positive	Percent positive	Total
NEBRASKA MEDICAL CENTER			2	100%	2
ST. JOSEPH REGIONAL MEDICAL CENTER			2	100%	2
NEW YORK STATE ELR - AUBURN COMMUNITY HOSPITAL		2			2
NEW YORK STATE DEPARTMENT OF HEALTH		1	1	50%	2
OMNICARE PHARMACY OF TEXAS 1		2			2
HEALTH FIRST IBM-UX			2	100%	2
NATIONWIDE LABORATORY SERVICES		1	1	50%	2
JOHN D. ARCHBOLD MEM. HOSPITAL			2	100%	2
NEW YORK STATE ELR - BELLEVUE HOSPITAL CENTER DEPARTMENT		2			2
PTC LABORATORIES			2	100%	2
MEDRITE			2	100%	2
ONSLOW MEMORIAL HOSPITAL LABORATORY		2			2
PREMIER LABORATORY SERVICES, LLC			2	100%	2
MIDMICHIGAN MEDICAL CENTER			2	100%	2
NEW YORK STATE ELR - GLENS FALLS HOSPITAL DEPARTMENT OF PATHOLOGY		2			2
LAB CORP PHOENIX			2	100%	2
RUSH UNIVERSITY MEDICAL CENTER LABORATORY			2	100%	2
CVS PHARMACY, INC DBA CVS/PHARMACY #10581		2			2
INTERNAL MEDICINE ASSOCIATES-DUNELLON			2	100%	2
JRS LABORATORY			2	100%	2
HOLY NAME MEDICAL CENTER		2			2
GEISINGER MEDICAL CENTER		2			2
MEMORIAL SLOAN KETTERING CANCER CENTER		1	1	50%	2
HOME ACCESS HEALTH			2	100%	2
COASTAL MEDICAL LAB			2	100%	2
KETTERING HEALTH			2	100%	2
LEEESBURG REGIONAL MEDICAL CENTER		1	1	50%	2
UNIVERSITY OF WASHINGTON MEDICAL CENTER		_	2	100%	2
LOWELL GENERAL HOSPITAL			2	100%	2
UC CORAL GABLES			2	100%	2
VA HOSPITAL			2	100%	2
VERMONT DEPARTMENT OF HEALTH LABORATORY		1	1	50%	2
JACKSON LABORATORY OF GENOMIC MEDICINE		2	_	3370	2
LABCORP - OHIO			2	100%	2
ARNOLD PALMER HOSPITAL LABORATORY			2	100%	2
NEW YORK STATE ELR - COLUMBIA MEMORIAL HOSPITAL LABORATORY		2	_	100%	2
THE UNIVERSITY OF VERMONT MEDICAL CENTER		2			2
UT MEMPHIS UNIVERSITY HEALTH SERVICES			2	100%	2
GUTHRIE MEDICAL GROUP LABORATORIES		2		10070	2
UNIVERSITY OF MIAMI			2	100%	2
BETH ISRAEL DEACONESS MEDICAL CENTER			2	100%	2
THOMAS LANGLEY			2	100%	
LABCORP SOUTH CHARLESTON			2	100%	2
			2		
LARCORD STUART		4		100%	2
LABCORP - STUART		1	1	50%	2
WALGREENS # 05818		2	_	4000/	2
VIDANT MEDICAL CENTER			2	100%	

Data through Aug 31, 2020 verified as of Sep 1, 2020 at 09:25 AM

Data in this report are provisional and subject to change.

Reporting lab	Inconclusive	Negative	Positive	Percent positive	Total
WHOLE CHILD PEDIATRICS			2	100%	2
SANFORD REGIONAL HOSPITAL WORTHINGTON		2			2
URGENT CARE TCMA			2	100%	2
ADVANCED MEDICAL CARE			2	100%	2
ALVERNO CLINICAL LABORATORIES			2	100%	2
SANFORD SOUTH UNIVERSITY		2			2
ALLIANCE LABS @LRMC			2	100%	2
UNIVERSITY OF KANSAS MEDICAL CENTER			2	100%	2
LAHEY CLINIC MEDICAL CENTER			1	100%	1
STEPHENS COUNTY HOSPITAL			1	100%	1
APPALACHIAN REGIONAL HEALTHCARE SYSTEM		1			1
CENTRAL FLORIDA PEDIATRICS			1	100%	1
INTERMOUNTAIN MEDICAL CENTER			1	100%	1
CHATSWORTH ASSISTED LIVING COMMUNITY AT PGA NATIONAL			1	100%	1
UNC HOSPITAL/MCLENDON CLINICAL LABORATORIES			1	100%	1
MAGNOLIA PEDIATRICS			1	100%	1
MARYLAND STATE DEPT OF HEALTH			1	100%	1
ST. MARY MEDICAL CENTER		1			1
PEACHEALTH LABORATORIES		1			1
LARGO MEDICAL CENTER INDIAN ROCKS			1	100%	1
POINT OF CARE			1	100%	1
SEA LEVEL LABS			1	100%	1
SYNERGENE LABORATORY			1	100%	1
INDIAN RIVER CLINICAL LABORATORY, INC.		1			1
MEDLABS DIAGNOSTICS		1			1
BRANDON OUTREACH CLINIC			1	100%	1
MCH PHYSICIANS GROUP			1	100%	1
BAYONET POINT HOSPITAL LAB			1	100%	1
SCIENTIA DIAGNOSTICS			1	100%	1
HEALTH NETWORK LABORATORIES		1			1
ALABAMA REFERENCE LAB			1	100%	1
BAPTIST HEALTH URGENT CARE AT UNIVERSITY CENTRE			1	100%	1
UNK			1	100%	1
BOSTON MEDICAL CENTER			1	100%	1
Lourdes Hospital			1	100%	1
UMASS MEMORIAL/MARLBORO HOSPITAL			1	100%	1
BRISTOL REGINAL MEDICAL CENTER			1	100%	1
LABCORP-CRYSTAL RIVER			1	100%	1
QUEST DIAGNOSTICS INC		1			1
UF KANAPAHA LAB BEAKER		1			1
RIVERSIDE METHODIST HOSPITAL LAB			1	100%	1
BIODORON LABORATORIES			1	100%	1
BARDMOOR LABORATORY			1	100%	1
UNIVERSITY OF FLORIDA			1	100%	1
REFERENCE LABORATORY			1	100%	1
WEST			1	100%	1
WARD MEMORIAL HOSPITAL		1			1

Data through Aug 31, 2020 verified as of Sep 1, 2020 at 09:25 AM

Data in this report are provisional and subject to change.

Reporting lab	Inconclusive	Negative	Positive	Percent positive	Tota
MONROE COUNTY HEALTH DEPARTMENT			1	100%	1
MEYER PEDIATRICS			1	100%	1
NEW YORK CITY DEPARTMENT OF HEALTH			1	100%	1
MIAMI BEACH URGENT CARE			1	100%	1
WALGREENS #10125		1			1
NORTH CAROLINA STATE LABORATORY OF PUBLIC HEALTH, SPECTRUM LAB NETWORK			1	100%	1
SJH			1	100%	1
NORTH RIVER FAMILY HEALTH CENTER			1	100%	1
FIT4LIFE MEDICAL CENTER			1	100%	1
EXPRESS LAB LIVINGSTON			1	100%	1
AFFILIATED LABORATORIES INC			1	100%	1
ORMC-ARDEN/EOI			1	100%	1
MAGNOLIA ADULT, LLC			1	100%	1
MINUTECLINIC, LLC #08366		1			1
UNKNOWN - MI			1	100%	1
LUMICO LIFE INSURANCE COMPANY		1			1
AFFINITY URGENT CARE			1	100%	1
BAYCARE ALLIANT HOSPITAL			1	100%	1
MARCO ISLAND HOSPITAL INC D/B/A			1	100%	1
SOFTLAB			1	100%	1
ADVENTIST HINSDALE HOSPITAL LABORATORY			1	100%	1
NORTON HEALTHCARE			1	100%	1
ST.ELIZABETH HEALTH CENTER	1				1
MORTON PLANT			1	100%	1
NORTHERN WESTCHESTER HOSPITAL LABORATORY		1			1
DOCTOR'S WALK-IN CLINIC / QUEST DIAGNOSTICS			1	100%	1
DEPARTMENT OF PATHOLOGY ROME MEMORIAL		1			1
DOCTOR'S IN-HOUSE LAB/COMMUNITY HEALTH CENTERS OF PINELLAS – JOHNNIE R			1	100%	1
MINUTECLINIC DIAGNOSTIC OF TEXAS		1			1
NORTH BROWARD MEDICAL CENTER			1	100%	1
MID FLORIDA CLINICAL LABORATORY			1	100%	1
UNIVERSITY OF BALTIMORE WASHINGTON MEDICAL CENTER			1	100%	1
MERCY HEALTH LAB			1	100%	1
PALM SPRINGS GENERAL HOSPITAL			1	100%	1
DALLAS MEDICAL CENTER			1	100%	1
NOT GIVEN			1	100%	1
MERITER LABORATORIES			1	100%	1
NOVANT HEALTH PRESBYTERIAN			1	100%	1
NDX-CORE LAB			1	100%	1
ORANGE COUNTY HEALTH DEPT			1	100%	1
VA OUT PATIENT CENTER			1	100%	1
NEW GEN LABS			1	100%	1
ALLIANCE LABORATORY SERVICES			1	100%	1
ETHOS LABORATORIES		1			1
PERDIDO URGENT CARE			1	100%	1
MISSION HOSPITAL			1	100%	
WYOMING PUBLIC HEALTH LAB			1	100%	1

Data through Aug 31, 2020 verified as of Sep 1, 2020 at 09:25 AM

Data in this report are provisional and subject to change.

Reporting lab	Inconclusive	Negative	Positive	Percent positive	Tota
UNIVERSITY OF MIAMI HEPATOLOGY DIAGNOSTIC LABORATORY			1	100%	1
NAVAL BRANCH MEDICAL CLINIC			1	100%	1
PEDIATRIC HEALTHCARE ALLIANCE			1	100%	1
SUNY AT STONY BROOK			1	100%	1
PENINSULA REGIONAL MED CTR LAB			1	100%	1
BAPTIST ER TOWN CTR			1	100%	1
ST. LUKE'S HOSPITAL - BETHLEHEM CAMPUS		1			1
PEDIATRIC ASSOCIATES - JACKSONVILLE			1	100%	1
BAYSHORE LABORATORY			1	100%	1
WALGREENS # 19866		1			1
PHELPS HOSPITAL LABORATORY		1			1
AZALEA HEALTH			1	100%	1
CQUENTIA NGS, LLC			1	100%	1
SPRING HILL REGIONAL HOSPITAL			1	100%	1
TMH EC NORTHEAST LABORATORY			1	100%	1
ST. LUCIE COUNTY HEALTH DEPARTMENT		1			1
SCRIPPS CLINIC MEDICAL			1	100%	1
SIGNATURE CARE MIDLAND			1	100%	1
CEDARS-SINAI MEDICAL CENTER			1	100%	1
SACRED HEART MEDICAL GROUP			1	100%	1
SAINT JOSEPHS HOSPITAL OF ATLANTA			1	100%	1
CGH MEDICAL CENTER			1	100%	1
ST. VINCENT HOSPITAL			1	100%	1
ST LUKES HOSPITAL			1	100%	1
CARENOW URGENT CARE - LAKE MARY			1	100%	1
CBC LAB			1	100%	1
CAROLINAS HEALTHCARE SYSTEM LAB			1	100%	1
SOUTHERN OCEAN MEDICAL CENTER		1			1
PINNACLE DIALYSIS		1			1
WALGREENS #04417		1			1
WALGREENS #05398			1	100%	1
REMISE OCCUPATIONAL HEALTH SOLUTIONS INC			1	100%	1
PROPATH			1	100%	1
PRISMA HEALTH TUOMEY LABORATORY			1	100%	1
EXCEL URGENT CARE OF NJ			1	100%	1
WILMINGTON VA MEDICAL CENTER			1	100%	1
REGIONAL MEDICAL LABORATORY			1	100%	1
WASHINGTON STATE DEPARTMENT OF HEALTH PUBLIC HEALTH LABORATORIES			1	100%	1
WELLINGTON WEST 100176			1	100%	1
RAPID CITY RUGENT CARE			1	100%	1
DOCS URGENT CARE			1	100%	1
PRACTITIONERS IN MOTION			1	100%	1
US LABORATORIES			1	100%	1
UW MEDICINE VIROLOGY LAB			1	100%	1
SMITH KLINE			1	100%	1
QUEST - HOUSTON LAB			1	100%	1
POMONA VALLEY COMMUNITY HOSPITAL			1	100%	1

Data through Aug 31, 2020 verified as of Sep 1, 2020 at 09:25 AM

Data in this report are provisional and subject to change.

Reporting lab	Inconclusive	Negative	Positive	Percent positive	Total
SHARON REGIONAL MEDICAL CENTER			1	100%	1
WALGREENS #05362		1			1
VIRGINIA DEPT OF HEALTH OFFICE OF EPIDEMIOLOGY			1	100%	1
VA COMMUNITY CLINIC			1	100%	1
WALGREENS #03136		1			1
ADVENTHEALTH CENTRA CARE - KID'S CARE			1	100%	1
NORTHSIDE HOSPITAL DULUTH			1	100%	1
FHCP-ORANGE CITY			1	100%	1
WILLIAM A HINTON STATE LABORATORY INSTITUTE			1	100%	1
WALGREENS #02798		1			1
VALLEY HOSPITAL MEDICAL CENTER		1			1
WALGREENS #10275		1			1
CENTRA CARE – AZALEA PARK			1	100%	1
UW HOSPITAL AND CLINICS			1	100%	1
OHIO DEPARTMENT OF HEALTH			1	100%	1
NORTHWELL HEALTH			1	100%	1
Northwell Lab			1	100%	1
VELOCITY CARE			1	100%	1
Walker BaptistMedCtr			1	100%	1
HARLEM HOSPITAL CENTER		1			1
GREENTREE MEDICAL CENTER			1	100%	1
SPECTRUM LABORATORY			1	100%	1
ADVANCED MEDICAL LABORATORIES (AML)			1	100%	1
MHS LAB		1			1
BROOKSVILLE REGIONAL HOSPITAL			1	100%	1
VETERANS OUTPATIENT CLINIC			1	100%	1
SOUTH LAKE FAMILY HEALTH CENTER			1	100%	1
VA OUTPATIENT CLINIC			1	100%	1
FLORIDA HOSPITAL WINTER GARDEN			1	100%	1
NEW YORK STATE ELR - MONTEFIORE MEDICAL CENTER LABORATORIES - WEILER			1	100%	1
SOUTHWEST REGIONAL PCR LABORATORY			1	100%	1
DOTHAN PEDIATRIC CLINIC			1	100%	1
Viracor Eurofins			1	100%	1
UNIVERSITY OF IOWA HOSPITALS & CLINICS			1	100%	1
PORT ST LUCIE REHABILITATION AND HEALTHCARE			1	100%	1
POUDRE VALLEY HOSPITAL			1	100%	1
ONEIDA HEALTHCARE CENTER		1	_	20070	1
PRACTICE MANAGEMENT OF AMERICA, INC.			1	100%	1
PRIMEX CLINICAL LABORATORIES INC			1	100%	1
SUNY UPSTATE MEDICAL UNIVERSITY			1	100%	1
VITAE DIAGNOSTICS			1	100%	1
THE CHILDREN'S HOSPITAL OF PHILADELPHIA		1		10070	1
PATHOLOGY REFERENCE LAB LLC		Τ.	1	100%	1
PORT SAINT JOHN FAMILY PRACTICE			1	100%	
EDGAR PRICE FAMILY & CHILDREN HEALTHCARE CENTER			1	100%	1
UT PATH			1	100%	1
		1	Т	100/0	1
RHEA MEDICAL CENTER		1			

Data through Aug 31, 2020 verified as of Sep 1, 2020 at 09:25 AM

Data in this report are provisional and subject to change.

Reporting lab	Inconclusive	Negative	Positive	Percent positive	Tota
OMNICARE PHARMACY OF TEXAS 1, LP		1			1
SANTA MONICA CA-UCLA MC			1	100%	1
RIDGEWOOD DIAGNOSTIC LABORATORY			1	100%	1
PATIENTS FIRST LAKE ELLA MEDICAL CENTER		1			1
PENN MEDICINE PRINCETON MEDICAL CENTER		1			1
DSI LABORATORIES-NAPLES-7TH			1	100%	1
EDEN SPRINGS NURSING AND REHAB CENTER			1	100%	1
PARKWAY REGIONAL MEDICAL CENTER LAB			1	100%	1
RENOWN REGIONAL MEDICAL CENTER			1	100%	1
MEDSTAR HEALTH URGENT CARE			1	100%	1
DERMDX, DIV OF AURORA DIAGNOSTICS/BERNHARDT LAB		1			1
JEFFERSON COUNTY HEALTH DEPARTMENT-MONTICELLO		1			1
ISLAND COAST PEDIATRICS		1			1
DOCTORS CLINICAL LABORATORY, INC			1	100%	1
PARADIGM LABORATORIES			1	100%	1
EAST TENNESSEE STATE UNIVERSITY		1			1
PARROTT MEDICAL CLINIC			1	100%	1
HANCOCK REGIONAL HOSPITAL		1			1
GEORGETOWN URGENT CARE			1	100%	1
GWINNETT MEDICAL CENTER			1	100%	1
PINELLAS PARK HEALTH CENTER - PINELLAS CHD			1	100%	1
DACH MAIN LAB			1	100%	1
INNOVATIVE HEALTH DIAGNOSTIC OF CALIFORNIA			1	100%	1
PHYSICIANS IMMEDIATE CARE ELGIN			1	100%	1
ELMHURST MEMORIAL HOSPITAL			1	100%	1
NEW YORK PRESBYTERIAN HOSPITAL			1	100%	1
LEGACY ER & URGENT CARE - FRISCO WEST			1	100%	1
DEPARTMENT OF HEALTH AND HUMAN SERVICES DIVISION OF BEHAVIORAL HEALTH		1			1
GRAND VIEW HOSPITAL			1	100%	1
MPG JACKSONVILLE ATLANTIC BLVD		1			1
Mt Sinai Aventura			1	100%	1
HEALTH ALLIANCE			1	100%	1
KETTERING MEDICAL CENTER			1	100%	1
EXPRESS GENE MOLECULAR DIAGNOSTICS LABORATORY			1	100%	1
KENTUCKY CABINET FOR HEALTH AND FAMILY SERVICES			1	100%	1
FLORIDA HOSPITAL ALTAMONTE			1	100%	1
FLORIDA HOSPITAL APOPKA			1	100%	1
NORDX			1	100%	1
LABCORP - LADY LAKE			1	100%	1
PROGENESIS INC			1	100%	1
BEAUMONT HOSPITAL, GROSSE POINTE			1	100%	1
BEAUFORT MEMORIAL			1	100%	1
NEW YORK STATE ELR - MERCY MEDICAL CENTER		1			1
NEW YORK STATE ELR - ST BARNABAS HOSPITAL		1			1
			1	100%	1
SMITH NORTHVIEW HOSPITAL LAB					_
SMITH NORTHVIEW HOSPITAL LAB APS-SUMMIT CARE PHARMACY, LLC DBA OMNICARE		1			1

Data through Aug 31, 2020 verified as of Sep 1, 2020 at 09:25 AM

Data in this report are provisional and subject to change.

Reporting lab	Inconclusive	Negative	Positive	Percent positive	Tota
SUNRISE DIAGNOSTIC LABORATORY			1	100%	1
BASCOM PALMER-MICRO LAB			1	100%	1
BARBARA O'REILLY MD PA		1			1
MONTEFIORE NYACK HOSPITAL AFFILIATED LABORATORY		1			1
STARR COUNTY MEMORIAL HOSPITAL			1	100%	1
NAVAL MEDICAL CENTER			1	100%	1
MUNSON MEDICAL CENTER			1	100%	1
SKIPPACK MEDICAL LAB			1	100%	1
GAMMA HEALTHCARE, INC		1			1
CLIFTON-FINE HOSPITAL LABORATORY		1			1
RHODE ISLAND DEPARTMENT OF HEALTH			1	100%	1
HARDIN MEMORIAL HOSPITAL - HEARTLAND PATHOLOGY CONSULTANTS			1	100%	1
GSM OCED Subsection			1	100%	1
GEORGE SAFRAN MD PC		1			1
COMMONWEALTH OF MASSACHUSETTS			1	100%	1
ACCESSLAB		1			1
SHANDS AT LAKE SHORE LAB			1	100%	1
OSWEGO HOSPITAL LABORATORY		1			1
SCIENCE CARE			1	100%	1
GALVESTON COUNTY HEALTH DISTRICT			1	100%	1
CHARLOTTE CHD PORT CHARLOTTE		1			1
SANFORD MOBILE LAB PGA TOUR		1			1
MONTANA DEPARTMENT OF PUBLIC HEALTH & HUMAN SERVICES			1	100%	1
CATHOLIC HEALTH SYSTEM DEPT LABORATORY		1			1
LABCORP - HOLLYWOOD			1	100%	1
LABCORP - DAYTONA BEACH			1	100%	1
CHIEFLAND MEDICAL CENTER			1	100%	1
CONEY ISLAND HOSPITAL		1			1
LABCORP LAFAYETTE		1			1
CITRUS PARK			1	100%	1
ADVANCED LABORATORY SERVICES			1	100%	1
HARMONY CLINIC			1	100%	1
HAWAII DEPARTMENT OF HEALTH LAB			1	100%	1
BLOOD SYSTEMS LABORATORIES			1	100%	1
CAH ACQUISITION COMPANY 11 LLC			1	100%	1
NORTH SHORE HEMATOLOGY-ONCOLOGY ASSOCIATES, PC		1			1
NORTHWEST FLORIDA CLINICAL LAB			1	100%	1
GIFFORD MEMORIAL HOSPITAL		1			1
MERCY HEALTH—MUSKEGON		1			1
MARYLAND DEPARTMENT OF HEALTH AND MENTAL HYGIENE			1	100%	1
FLORIDA HOSPITAL LAB			1	100%	1
MERCY – NORTH IOWA			1	100%	1
FLORIDA DEPARTMENT OF HEALTH PALM BEACH COUNTY			1	100%	1
MDS PHARMA SERVICES		1			1
MD NOW URGENT CARE CENTER INC.			1	100%	1
MISSOURI DEPARTMENT OF HEALTH AND SENIOR SERVICES - STATE PH LAB		1	_		1
		_			-

Data through Aug 31, 2020 verified as of Sep 1, 2020 at 09:25 AM

Data in this report are provisional and subject to change.

Reporting lab	Inconclusive	Negative	Positive	Percent positive	Tota
GENOVA DIAGNOSTICS LABORATORY			1	100%	1
LUCID DIAGNOSTICS LABS			1	100%	1
MARINA DEL REY HOSPITAL LAB			1	100%	1
MILFORD REGIONAL HOSPITAL			1	100%	1
DELAWARE DIAGNOSTICS LABS			1	100%	1
INSPIRIT SENIOR LIVING			1	100%	1
MARSHFIELD LABORATORIES			1	100%	1
CANDLER HOSPITAL			1	100%	1
MEDICAL ARTS LABORATORY			1	100%	1
CALIFORNIA PUBLIC HEALTH LABORATORY			1	100%	1
LEESBURG FAMILY MEDICINE		1			1
BIOMERIEUX			1	100%	1
LOYOLA UNIVERSITY MEDICAL CENTER LABORATORY			1	100%	1
MID FLORIDA COMMUNITY SERVICES			1	100%	1
ACCESS HEALTH CARE PHYSICIANS			1	100%	1
COCOA BEACH/ADVENT CENTRA		1			1
CFCH - FROSTPROOF			1	100%	1
CELEBRATION HOSPITAL			1	100%	1
AFC PATRIOT URGENT CARE			1	100%	1
CENTRA CARE KIDS WINTER PARK			1	100%	1
LABCORP HOUSTON			1	100%	1
BAYFRONT HEALTH DADE CITY			1	100%	1
BAYCARE OUTREACH LAB			1	100%	1
AUSTIN REGIONAL CLINIC MICROBIOLOGY LAB			1	100%	1
BAYLOR COLLEGE OF MEDICINE			1	100%	1
ILLINOIS DEPT OF PUBLIC HEALTH LABS			1	100%	1
HORIZON MEDICAL CENTER			1	100%	1
ARKANSAS DEPARTMENT OF HEALTH			1	100%	1
KANA MEDICAL			1	100%	1
BAPTIST HEALTH EXPRESS CARE AT KEY BISCAYNE			1	100%	1
BAYCARE MEDICAL GROUP			1	100%	1
JS HEALTHCARE			1	100%	1
HARTFORD HOSPITAL ANCILLARY LAB		1			1
IVAN, MAYA			1	100%	1
AVERA ST. MARY'S HOSPITAL			1	100%	1
DHEC - S.C PUBLIC HEALTH LAB			1	100%	1
JOHN D. ARCHBOLD MEMORIAL HOSPITAL			1	100%	1
DE TAR HOSPITAL			1	100%	1
VAIL VALLEY MEDICAL CENTER			1	100%	1
TIMPANOGOS REGIONAL HOSPITAL			1	100%	1
URGENT CARE WEST CLINIC			1	100%	1
VA HOSPITAL PATH & LAB			1	100%	1
CVS UT2297068CV SALT LAKE CITY		1			1
CRUC CMCH-COVID-19		1			1
CLEVELAND CLINIC OHIO LABORATORIES			1	100%	1
TAMPA		1			1

Data through Aug 31, 2020 verified as of Sep 1, 2020 at 09:25 AM

Data in this report are provisional and subject to change.

Reporting lab	Inconclusive	Negative	Positive	Percent positive	Total
TENNOVA HEALTHCARE - CLEVELAND			1	100%	1
VIVEX/UMTB BIOMEDICAL			1	100%	1
UPMC NORTHWEST HOSPITAL			1	100%	1
UNIVERSITY LAB			1	100%	1
TENNESSEE DOH - KNOXVILLE			1	100%	1
TEXAS DEPARTMENT OF STATE HEALTH SERVICES			1	100%	1
DUKE HEALTH REGIONAL HOSPITAL			1	100%	1
ELITE CARE			1	100%	1
SUMMIT LABORATORY			1	100%	1
SV MOBILE HEALTH			1	100%	1
UNITED CLINICAL LABORATORIES			1	100%	1
UNITED LABORATORY SERVICE			1	100%	1
UNITED MEMORIAL MEDICAL CENTER			1	100%	1
TRUMAN MEDICAL CENTER - HOSPITAL HILL			1	100%	1
THE HEART HOSPITAL BAYLOR PLANO			1	100%	1
TIEHH BIOTERRORISM RESPONSE LAB			1	100%	1
TITUSVILLE FAMILY PRACTICE			1	100%	1
CHP COVID-19 (TX)			1	100%	1
BAPTIST HEALTH URGENT CARE AT KENDALL LAKES			1	100%	1
MADISON COUNTY HEALTH DEPARTMENT		1			1
MARION COUNTY HEALTH DEPARTMENT			1	100%	1
LABCORP-PORT ST.LUCIE		1			1
LAKEWOOD RANCH ER 24/7			1	100%	1
BERKSHIRE MEDICAL CENTER			1	100%	1
BAYSTATE MEDICAL CENTER			1	100%	1
AMD			1	100%	1
PLANT CITY PEDIATRICS		1			1
MEDONE URGENT CARE			1	100%	1
MEDICAL CENTER ENTERPRISE			1	100%	1
ASCENSION ST. MICHAEL'S HOSPITAL LAB			1	100%	1
MC DIAGNOSTIC OF CONNECTICUT PC #459		1			1
LATE HOURS URGENT CARE			1	100%	1
SANFORD PGA CH BUFFALO RIDGE SPRINGS		1			1
SPRINGS MEDICAL LAB			1	100%	1
SOUTHWEST FLORIDA DIVISION LAB			1	100%	1
SONORA QUEST LABORATORIES			1	100%	1
IGENEX INC		1			1
SUNCOAST PATHOLOGY ASSOCIATES			1	100%	1
STANLY REGIONAL MEDICAL CENTER			1	100%	1
KANSAS DEPARTMENT OF HEALTH			1	100%	1
BLUEWATER TOXICOLOGY			1	100%	1
LABORATORY CORPORTATION OF AMERICA			1	100%	1
MEMORIAL HEALTH UNIVERSITY MEDICAL CENTER			1	100%	1
LabCorp L#09258090 M#09258105			1	100%	1
BMC/JACSONVILLE		1			1
SENTARA NORFOLK GENERAL HOSPITAL CENTRAL LAB			1	100%	1
LABCORP - JACKSONVILLE			1	100%	1

Data through Aug 31, 2020 verified as of Sep 1, 2020 at 09:25 AM

Data in this report are provisional and subject to change.

Reporting lab	Inconclusive	Negative	Positive	Percent positive	Total
State Lab Unspecifd			1	100%	1
MEDICAL CLINIC OF HOUSTON			1	100%	1
WALGREENS # 7308		1			1
MEDCOMP SCIENCES, LLC			1	100%	1
MEDSTAR HARBOR HOSPITAL			1	100%	1
BELLIN HEALTH LAB			1	100%	1
VAULT HEALTH			1	100%	1
VAULT MEDICAL SERVICES			1	100%	1
LABCORP KANSAS CITY			1	100%	1
WELLNOW URGENT CARE		1			1
PATHGROUP LABS, LLC			1	100%	1
LAKEVIEW REGIONAL HOSPITAL			1	100%	1
MD 365 MEDICAL CARE PLLC		1			1
MARYLAND DEPARTMENT OF HEALTH AND MENTAL HYGIENE-LABORATORIES			1	100%	1
LIBERTY HEALTH CENTER			1	100%	1
ATHENS LIMESTONE HOSPITAL		1			1
BAPTIST HEALTH MEDICAL CENTER			1	100%	1
UNITED HEALTHCARE			1	100%	1
MINUTE CLINIC DIAGNOSTIC OF VIRGINIA		1			1
TRINITAS REGIONAL MEDICAL CENTER			1	100%	1
TAMPA GENERAL MEDICAL GROUP LABORATORY HEALTHPARK			1	100%	1
MINUTECLINIC DIAGNOSTICS MEDICAL GROUP		1			1
MINUTECLINIC DIAGNOSTIC OF TEXAS, LLC #2580		1			1
UPSON REGIONAL MEDICAL CENTER			1	100%	1
URGENT CARE NEW SMYRNA BEACH			1	100%	1
UTMB PATHOLOGY CLINICAL SERVICES LABORATORY			1	100%	1
UNIVERSITY OF MISSOURI HEALTH CARE			1	100%	1
BEAUMONT REFERENCE LABORATORY			1	100%	1
UNIVERSITY HOSPITALS OF CLEVELAND			1	100%	1
UNIVERSITY OF FLORIDA LAB-OUTPATIENT			1	100%	1
BRANDON REGIONAL EMERGENCY CTR			1	100%	1
WALGREENS #06961		1			1
SHAMRA MEDICAL LABORATORY			1	100%	1
SKY RIDGE MEDICAL CENTER - MICRO			1	100%	1
FIRST CARE - MIDDLESBORO			1	100%	1
ESOTERIC LAB			1	100%	1
WEST VIRGINIA UNIVERSITY HOSPITALS			1	100%	1
WEST KENDALL HOSPITAL			1	100%	1
ST VINCENT'S ST CLAIR HOSPITAL LABORATORY		1			1
URGENT CARE CLINIC OF LINCOLN			1	100%	1
HIGHLANDS CLINICAL LABORATORY			1	100%	1
UT AUSTIN UNIVERSITY HEALTH SERVICES			1	100%	1
FALMOUTH BY THE SEA			1	100%	1
VA GREATER LOS ANGELES HEALTH CARE SYSTEM			1	100%	1
SPECTOR SCIENTIFIC LAB			1	100%	1
ECLRS			1	100%	1

Data through Aug 31, 2020 verified as of Sep 1, 2020 at 09:25 AM

Data in this report are provisional and subject to change.

Reporting lab	Inconclusive	Negative	Positive	Percent positive	Total
GENETIC ASSAYS INC			1	100%	1
FLORIDA DEPARTMENT OF HEALTH IN MIAMI DADE COUNTY			1	100%	1
ADVANCED URGENT CARE OF MARATHON			1	100%	1
ADVENT HEALTH PRIMARY CARE AT OWASA			1	100%	1
CAREWELL JW - WORCESTER LNC			1	100%	1
PRORENATA LABS			1	100%	1
RIVIERA BEACH HEALTH CENTER LAB			1	100%	1
ROBERT WOOD JOHNSON HOSPITAL			1	100%	1
DUKE UNIVERSITY POINT OF CARE TESTING PROGRAM			1	100%	1
HOUSTON HEALTH DEPARTMENT - BUREAU OF LABORATORY SERVICES			1	100%	1
CAROMONT HEALTH			1	100%	1
QUEST DIAGNOSTICS-WEST HILLS		1			1
HYDE PARK MEDICAL CENTER		1			1
Total	36,816	5,579,764	812,402	13%	6,428,982