#### COVID-19: summary of persons monitored, persons tested, and cases

Data through Aug 23, 2020 verified as of Aug 24, 2020 at 09:25 AM

Data in this report are provisional and subject to change.

Monitored persons: people the Florida Department of Health was notified of for possible monitoring because they are a contact of a case, traveled from China, or were identified by the Centers for Disease Control and Prevention (CDC) as a part of a airline/ship contact investigation

Total reports	190,960
Total persons of high, medium, or unknown risk	187,299
High/medium/unknown risk still being monitored	12,190

Persons tested: includes PCR and antigen test results received by the Department of Health from the state public health laboratory (BPHL), as well as commercial and hospital laboratories

	Florida residents	Non-Florida residents
Total tested	4,435,085	18,844
Positive	596,511	6,318
Negative	3,831,823	12,504
Inconclusive	6,751	22
Awaiting testing	3,533	28
Percent positivity (based on positive and negative results)	13.47%	33.57%

Cases: people with positive PCR or antigen test result

Total cases	602,829
Florida residents	596,511
Non-Florida residents	6,318
Type of testing	
Florida residents	596,511
Positive by BPHL/CDC	21,418
Positive by commercial/hospital lab	575,093
PCR positive	589,591
Antigen positive	6,920
Non-Florida residents	6,318
Positive by BPHL/CDC	220
Positive by commercial/hospital lab	6,098
PCR positive	6,064
Antigen positive	254
Characteristics	
Florida residents hospitalized	36,596
Florida resident deaths	10,397
Non-Florida resident deaths	137

Hospitalized counts include anyone who was hospitalized at some point during their illness. It does not reflect the number of people currently hospitalized.

More information on deaths identified through death certificate data is available on the National Center for Health Statistics website at www.cdc.gov/nchs/nvss/vsrr/COVID19/index.htm.

#### Risk factors for Florida residents

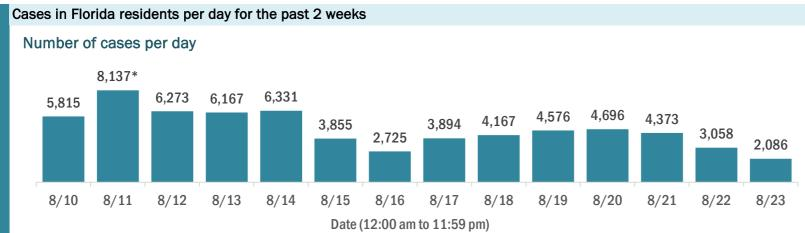
Traveled	4,515
Contact with a known case	192,923
Traveled and contact with a known case	4,753
Neither	394,320
No travel and no contact	69,212
Travel is unknown	245,894
Contact is unknown	136,841
Contact is pending	172,574

Travel can be unknown and contact can be unknown or pending for the same case, these numbers will sum to more than the "neither" total.

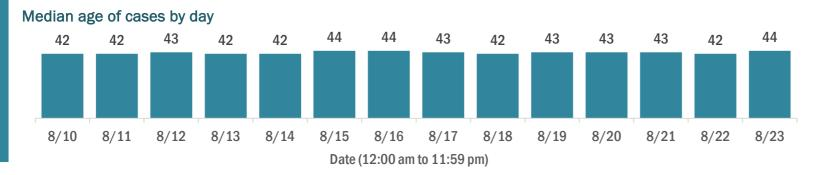
#### **COVID-19: cases and laboratory testing over time**

Data through Aug 23, 2020 verified as of Aug 24, 2020 at 09:25 AM

Data in this report are provisional and subject to change.



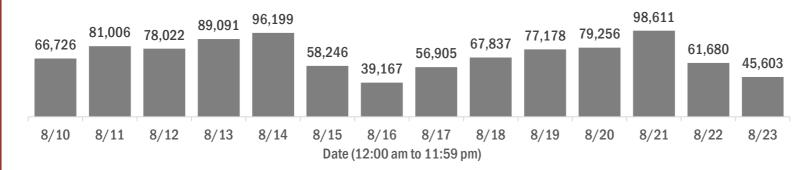
\* Includes a one-time historical data submission from a laboratory newly enrolled in the Department's electronic laboratory reporting (ELR) process. The number of new cases on 8/11 excluding the historical data submission was 5,218.



#### Laboratory testing for Florida residents over the past 2 weeks

#### Number of Florida residents tested per day

These counts include the number of people for whom the Department received PCR or antigen laboratory results by day. People tested on multiple days will be included for each day a new result was received. A person is only counted once for each day they are tested, regardless of whether multiple specimens are tested or multiple results are received.



#### Number and percent of Florida residents with positive test results

#### The percent of positive results ranged from 7.07% to 16.43% over the past 2 weeks and was 8.28% yesterday.

These counts include the number of people for whom the Department received PCR or antigen laboratory results by day. People tested on multiple days will be included for each day a new result was received. A person is only counted once for each day they are tested, regardless of whether multiple specimens are tested or multiple results are received. If a person has a positive specimen and a negative specimen in the same day, only the positive result is counted.

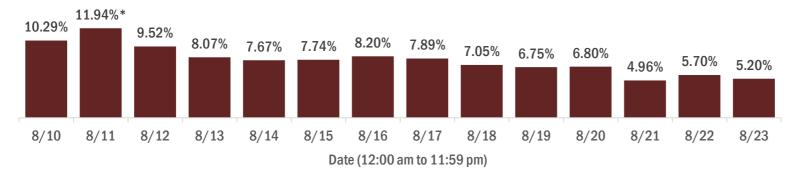
100% 80%	56,994	67,693	67,266	79,545	85,622	51,873	34,423	50,570	60,892	69,472	71,512	91,635	56,372	41,827	Number of negatives
60% 40%	14.59%	16.43%	13.79%	10.71%	10.99%	10.94%	1 <b>2</b> .11%	11.13%	10.24%	9.98%	9.77%	7.07%	8.61%	8.28%	Percent positive
40% 20%	9,732	13,313	10,756	9,546	10,577	6,373	4,744	6,335	6,945	7,706	7,744	6,976	5,308	3,776	Number of positives

8/10 8/11 8/12 8/13 8/14 8/15 8/16 8/17 8/18 8/19 8/20 8/21 8/22 8/23 Date (12:00 am to 11:59 pm)

#### Percent positivity for new cases in Florida residents

The percent of positive results ranged from 4.96% to 11.94% over the past 2 weeks and was 5.20% yesterday.

This percent is the number of people who test PCR- or antigen-positive for the first time divided by all the people tested that day, excluding people who have previously tested positive.



\* Includes a one-time historical data submission from a laboratory newly enrolled in the Department's electronic laboratory reporting (ELR) process. The percent positivity on 8/11 excluding the historical data submission was 9.35%.

0%

Data through Aug 23, 2020 verified as of Aug 24, 2020 at 09:25 AM

Data in this report are provisional and subject to change.

Age group	Cases		Hospitaliz	ations	Dea	aths
0-4 years	10,174	2%	233	1%	0	0%
5-14 years	24,429	4%	204	1%	4	0%
15-24 years	88,803	15%	932	3%	27	0%
25-34 years	113,001	19%	2,125	6%	69	1%
35-44 years	98,166	16%	3,209	9%	205	2%
45-54 years	95,739	16%	4,702	13%	438	4%
55-64 years	78,042	13%	6,519	18%	1,115	11%
65-74 years	45,235	8%	7,117	19%	2,175	21%
75-84 years	26,009	4%	6,645	18%	3,009	29%
85+ years	15,180	3%	4,905	13%	3,355	32%
Unknown	1,733	0%	5	0%	0	0%
Total	596,511		36,596		10,397	

Gender	Cases	
Female	304,494	51%
Male	287,815	48%
Unknown	4,202	1%
Total	596,511	

Ethnicity	Cases		Hospitaliz	ations	Death	าร
Hispanic	168,815	28%	11,137	30%	2,559	25%
Non-Hispanic	221,435	37%	23,035	63%	6,791	65%
Unknown	206,261	35%	2,424	7%	1,047	10%
Total	596,511		36,596		10,397	

Race and ethnicity	Cases		Hospitali	zations	Dea	aths
White	248,585	42%	21,863	60%	6,923	67%
Hispanic	110,808	19%	7,854	21%	1,971	19%
Non-Hispanic	117,495	20%	13,139	36%	4,510	43%
Unknown	20,282	3%	870	2%	442	4%
Black	92,486	16%	8,881	24%	2,069	20%
Hispanic	4,285	1%	385	1%	66	1%
Non-Hispanic	78,483	13%	8,200	22%	1,906	18%
Unknown	9,718	2%	296	1%	97	1%
Other race	75,308	13%	4,411	12%	870	8%
Hispanic	38,278	6%	2,575	7%	433	4%
Non-Hispanic	22,019	4%	1,570	4%	338	3%
Unknown	15,011	3%	266	1%	99	1%
Unknown race	180,132	30%	1,441	4%	535	5%
Hispanic	15,444	3%	323	1%	89	1%
Non-Hispanic	3,438	1%	126	0%	37	0%
Unknown	161,250	27%	992	3%	409	4%
Total	596,511		36,596		10,397	

**Hospitalization** counts include anyone who was hospitalized at some point during their illness. It does not reflect the number of people currently hospitalized. **Other race** includes any person with a race of American Indian/Alaskan native, Asian, native Hawaiian/Pacific Islander, or other.

# COVID-19: deaths in Florida residents and staff of long-term care facilities

Data through Aug 23, 2020 verified as of Aug 24, 2020 at 09:25 AM

Data in this report are provisional and subject to change.

For current cases in residents or staff of long-term	care facilities, please visit: https://floridahealthcovid19.gov/
Tor carrent cables in residente or starr or long term	

County	Deaths		County	Deaths		County	Deaths	
Dade	674	15%	Clay	42	1%	Calhoun	6	0%
Palm Beach	448	10%	Osceola	41	1%	Gilchrist	6	0%
Pinellas	423	10%	Indian River	40	1%	Okeechobee	5	0%
Broward	341	8%	Suwannee	37	1%	Jefferson	4	0%
Hillsborough	254	6%	Okaloosa	36	1%	Baker	3	0%
Polk	217	5%	Lake	35	1%	Nassau	3	0%
Lee	216	5%	Hernando	30	1%	Bradford	2	0%
Brevard	117	3%	St. Johns	24	1%	Hardee	2	0%
Manatee	117	3%	Hendry	19	0%	Holmes	2	0%
Seminole	113	3%	Citrus	16	0%	Desoto	1	0%
Sarasota	110	3%	Bay	15	0%	Flagler	1	0%
St. Lucie	110	3%	Alachua	14	0%	Lafayette	1	0%
Duval	100	2%	Walton	13	0%	Levy	1	0%
Volusia	97	2%	Highlands	12	0%	Monroe	1	0%
Escambia	84	2%	Putnam	12	0%	Taylor	1	0%
Orange	79	2%	Sumter	12	0%	Total	4,384	
Collier	77	2%	Washington	12	0%			
Pasco	77	2%	Leon	11	0%			
Martin	69	2%	Columbia	10	0%			
Marion	60	1%	Santa Rosa	9	0%			
Charlotte	55	1%	Gadsden	8	0%			
Jackson	52	1%	Madison	7	0%			

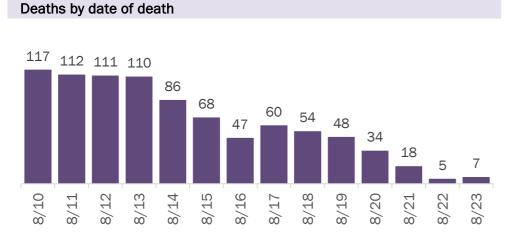
Note: cases are summarized by the county of usual residence. Residents and staff may be cases associated with facilities that are not in their county of usual residence, resulting in cases being included below for counties that do not have facilities with known cases.

#### **COVID-19: cases in Florida residents who have died**

Data through Aug 23, 2020 verified as of Aug 24, 2020 at 09:25 AM

Data in this report are provisional and subject to change.

Demographics for all identified COVID-19 deaths: 10,397

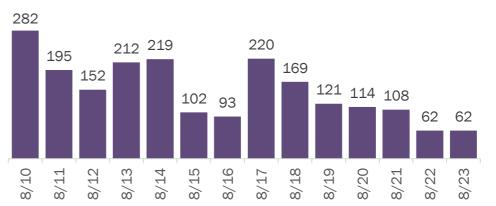


Modian ago: 79 years

Median age:	79 years
-------------	----------

Age group	Deaths	Cases	Case fatality rate	Mortality rate per 100,000 population
0-4 years	0	10,174	0.0%	0.0
5-14 years	4	24,429	0.0%	0.2
15-24 years	27	88,803	0.0%	1.1
25-34 years	69	113,001	0.1%	2.4
35-44 years	205	98,166	0.2%	7.9
45-54 years	438	95,739	0.5%	15.7
55-64 years	1,115	78,042	1.4%	38.6
65-74 years	2,175	45,235	4.8%	89.6
75-84 years	3,009	26,009	11.6%	214.3
85+ years	3,355	15,180	22.1%	580.9
Unknown	0	1,733	0.0%	
Total	10,397	596,511	1.7%	48.1

Deaths by	date reported	I to the Depa	rtment



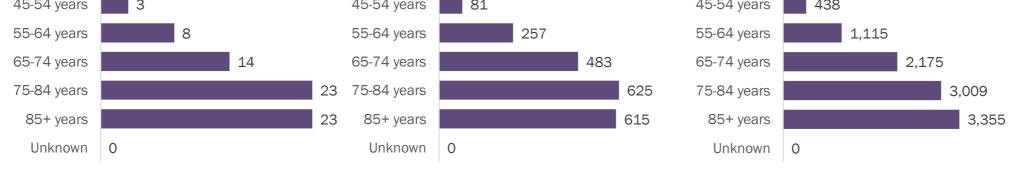
				Mortality rate per
			Case fatality	100,000
Race	Deaths	Cases	rate	population
White	6,923	248,585	2.8%	41.5
Black	2,069	92,486	2.2%	56.6
Other	870	75,308	1.2%	69.9
Unknown	535	180,132	0.3%	
Total	10,397	596,511	1.7%	48.1

Gender	Deaths	Cases	Case fatality rate	Mortality rate per 100,000 population
Female	4,638	304,494	1.5%	42.0
Male	5,747	287,815	2.0%	54.4
Unknown	12	4,202	0.3%	
Total	10,397	596,511	1.7%	48.1

Ethnicity	Deaths	Cases	Case fatality rate	Mortality rate per 100,000 population
Hispanic	2,559	168,815	1.5%	45.1
Non-Hispanic	6,791	221,435	3.1%	42.7
Unknown	1,047	206,261	0.5%	
Total	10,397	596,511	1.7%	48.1

Age group distribution for deaths reported since previous report, previous 2 weeks, and cumulatively

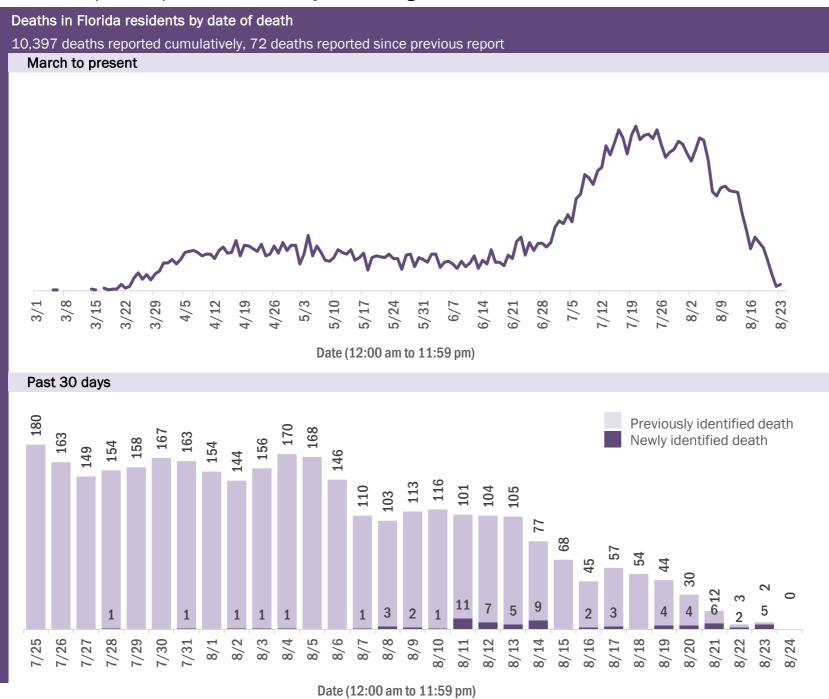
72 deaths reported since previous report		2,111 dea	ths reported from Aug 10 - Aug 23	10,397 deaths reported cumulatively		
0-4 years	0	0-4 years	0	0-4 years	0	
5-14 years	0	5-14 years	1	5-14 years	4	
15-24 years	0	15-24 years	7	15-24 years	27	
25-34 years	0	25-34 years	13	25-34 years	69	
35-44 years	1	35-44 years	29	35-44 years	205	
45-54 vears	3	45-54 vears	81	45-54 vears	438	



#### **COVID-19: cases in Florida residents who have died**

Data through Aug 23, 2020 verified as of Aug 24, 2020 at 09:25 AM

Data in this report are provisional and subject to change.



### **COVID-19: characteristics of 602,829 cases**

Data through Aug 23, 2020 verified as of Aug 24, 2020 at 09:25 AM

Data in this report are provisional and subject to change.

#### Tables below include cases in Florida residents and non-Florida residents.

All 67 Florida counties have cases:

County	FL resident	cases	Non-FL resident cases	Total cases	FL resident deaths	FL death rate	County	FL resident	cases	Non-FL resident cases	Total cases	FL resident deaths	FL death rate
Dade	151,678	25%	934	152,612	2,253	1.5%	Gadsden	2,186	0%	8	2,194	29	1.3%
Broward	68,827	12%	556	69,383	1,132	1.6%	Citrus	1,965	0%	5	1,970	48	2.4%
Palm Beach	40,361	7%	385	40,746	1,061	2.6%	Hendry	1,936	0%	2	1,938	39	2.0%
Hillsborough	35,660	6%	154	35,814	530	1.5%	Highlands	1,734	0%	6	1,740	53	3.1%
Orange	34,368	6%	413	34,781	361	1.1%	Putnam	1,723	0%	2	1,725	35	2.0%
Duval	25,389	4%	269	25,658	235	0.9%	Sumter	1,709	0%	9	1,718	46	2.7%
Pinellas	19,334	3%	144	19,478	612	3.2%	Monroe	1,664	0%	30	1,694	14	0.8%
Lee	17,768	3%	296	18,064	402	2.3%	Walton	1,450	0%	130	1,580	20	1.4%
Polk	16,266	3%	56	16,322	407	2.5%	Nassau	1,419	0%	93	1,512	15	1.1%
Collier	11,141	2%	127	11,268	163	1.5%	Desoto	1,447	0%	3	1,450	21	1.5%
Escambia	9,865	2%	967	10,832	171	1.7%	Flagler	1,244	0%	13	1,257	15	1.2%
Osceola	10,687	2%	85	10,772	127	1.2%	Okeechobee	1,198	0%	4	1,202	13	1.1%
Manatee	10,100	2%	109	10,209	248	2.5%	Lafayette	1,165	0%	0	1,165	4	0.3%
Volusia	8,890	1%	62	8,952	177	2.0%	Taylor	1,155	0%	3	1,158	5	0.4%
Marion	8,031	1%	15	8,046	143	1.8%	Baker	1,118	0%	0	1,118	4	0.4%
Seminole	7,749	1%	29	7,778	163	2.1%	Hardee	1,057	0%	7	1,064	8	0.8%
Pasco	7,727	1%	50	7,777	157	2.0%	Washington	967	0%	11	978	14	1.4%
Sarasota	6,956	1%	60	7,016	181	2.6%	Wakulla	853	0%	6	859	6	0.7%
Brevard	6,925	1%	21	6,946	195	2.8%	Levy	854	0%	4	858	5	0.6%
St. Lucie	6,625	1%	26	6,651	218	3.3%	Unknown	242	0%	609	851	0	0.0%
Lake	6,053	1%	36	6,089	93	1.5%	Madison	818	0%	14	832	12	1.5%
Leon	5,778	1%	130	5,908	29	0.5%	Gulf	790	0%	10	800	8	1.0%
Bay	5,101	1%	80	5,181	71	1.4%	Hamilton	668	0%	5	673	4	0.6%
Alachua	4,921	1%	60	4,981	31	0.6%	Bradford	660	0%	0	660	4	0.6%
Santa Rosa	4,423	1%	39	4,462	54	1.2%	Dixie	659	0%	1	660	4	0.6%
St. Johns	4,101	1%	59	4,160	53	1.3%	Holmes	578	0%	11	589	4	0.7%
Martin	4,063	1%	28	4,091	112	2.8%	Calhoun	538	0%	0	538	8	1.5%
Okaloosa	3,937	1%	28	3,965	71	1.8%	Union	533	0%	0	533	5	0.9%
Clay	3,677	1%	13	3,690	71	1.9%	Franklin	514	0%	5	519	3	0.6%
Columbia	3,212	1%	14	3,226	31	1.0%	Jefferson	483	0%	8	491	5	1.0%
Indian River	2,739	0%	17	2,756	80	2.9%	Glades	444	0%	0	444	3	0.7%
Charlotte	2,532	0%	6	2,538	107	4.2%	Gilchrist	441	0%	0	441	9	2.0%
Hernando	2,432	0%	17	2,449	70	2.9%	Liberty	424	0%	0	424	7	1.7%
Suwannee	2,340	0%	17	2,357	53	2.3%	Total	596,511		6,318	602,829	10,397	1.7%
Jackson	2,219	0%	17	2,236	65	2.9%		-				•	

Data through Aug 23, 2020 verified as of Aug 24, 2020 at 09:25 AM

Data in this report are provisional and subject to change.

City and county	Cases
Miami, Dade	90,315
Orlando, Orange	25,973
Jacksonville, Duval	23,700
Hialeah, Dade	21,792
Tampa, Hillsborough	21,435
Fort Lauderdale, Broward	15,265
Hollywood, Broward	13,133
Homestead, Dade	10,242
West Palm Beach, Palm Beach	10,111
Kissimmee, Osceola	8,611
Naples, Collier	8,168
Pompano Beach, Broward	8,035
Pensacola, Escambia	7,920
Saint Petersburg, Pinellas	7,919
Fort Myers, Lee	7,328
Bradenton, Manatee	6,898
Ocala, Marion	6,348
Tallahassee, Leon	5,610
Lake Worth, Palm Beach	5,592
Boca Raton, Palm Beach	5,554
Lakeland, Polk	5,181
Sarasota, Sarasota	5,036
Miramar, Broward	4,406
Cape Coral, Lee	4,169
Gainesville, Alachua	3,965
Port Saint Lucie, St. Lucie	3,893
Miami Gardens, Dade	3,861
Clearwater, Pinellas	3,845 3,643
Boynton Beach, Palm Beach Lehigh Acres, Lee	3,595
Miami Beach, Dade	3,549
Panama City, Bay	3,312
Winter Haven, Polk	3,182
Coral Springs, Broward	3,079
Lake City, Columbia	3,054
Delray Beach, Palm Beach	2,773
Sunrise, Broward	2,522
Davie, Broward	2,500
Milton, Santa Rosa	2,440
Fort Pierce, St. Lucie	2,410
Opa Locka, Dade	2,358
Brandon, Hillsborough	2,346
Riverview, Hillsborough	2,291
Plant City, Hillsborough	2,267
Doral, Dade	2,254
Missing, Broward	2,248
Immokalee, Collier	2,224
Saint Augustine, St. Johns	2,200
Apopka, Orange	2,195
Largo, Pinellas	2,058
Melbourne, Brevard	2,056
North Miami Beach, Dade	2,010
Daytona Beach, Volusia	1,998
Live Oak, Suwannee	1,990
Stuart, Martin	1,951
Vero Beach, Indian River	1,939
Plantation, Broward	1,922
Tamarac, Broward Sanford, Seminole	1,913 1,907
Samora, Semmole	1,907

Data through Aug 23, 2020 verified as of Aug 24, 2020 at 09:25 AM

Data in this report are provisional and subject to change.

City and county	Cases
Deerfield Beach, Broward	1,907
Jupiter, Palm Beach	1,809
Saint Cloud, Osceola	1,767
Miami Lakes, Dade	1,758
New Port Richey, Pasco	1,727
Orange Park, Clay	1,712
Deltona, Volusia	1,647
Clermont, Lake	1,564
Margate, Broward	1,564
Coral Gables, Dade	1,550
Weston, Broward	1,550
Palmetto, Manatee	1,505
Lake Worth Beach, Palm Beach	1,504
Palm Bay, Brevard	1,474
Deland, Volusia	1,429
Fort Walton Beach, Okaloosa	1,407
North Lauderdale, Broward	1,376
Coconut Creek, Broward	1,351
Hallandale, Broward	1,315
Spring Hill, Hernando	1,305
Palm Beach Gardens, Palm Beach	1,300
Haines City, Polk	1,299
Port Charlotte, Charlotte	1,289
Missing, Dade	1,286
Altamonte Springs, Seminole	1,282
Arcadia, Desoto	1,275
Davenport, Polk	1,272
Winter Garden, Orange	1,268
Winter Park, Orange	1,232
Ocoee, Orange	1,220
Cutler Ridge, Dade	1,202
Oviedo, Seminole	1,192
Bonita Springs, Lee	1,176
Mayo, Lafayette	1,137
Okeechobee, Okeechobee	1,130
North Miami, Dade	1,121
Royal Palm Beach, Palm Beach	1,109
Quincy, Gadsden	1,108
Wellington, Palm Beach	1,089
Land O Lakes, Pasco	1,084
Palm Harbor, Pinellas	1,079
Wesley Chapel, Pasco	1,078
Oakland Park, Broward	1,070
Perry, Taylor	1,061
Ruskin, Hillsborough	1,023
Clewiston, Hendry	1,014
Pinellas Park, Pinellas	1,004
Valrico, Hillsborough	972
Punta Gorda, Charlotte	968
Lutz, Hillsborough	957
Palm Coast, Flagler	941
Leesburg, Lake	939
Indiantown, Martin	937
Pembroke Pines, Broward	932
Longwood, Seminole	922
Belle Glade, Palm Beach	906
Seminole, Pinellas	902
Century, Escambia	899
Missing, Palm Beach	883

Data through Aug 23, 2020 verified as of Aug 24, 2020 at 09:25 AM

Data in this report are provisional and subject to change.

City and county	Cases
Florida City, Dade	849
Wimauma, Hillsborough	848
North Port, Sarasota	839
Brooksville, Hernando	832
Palatka, Putnam	825
Crestview, Okaloosa	811
Middleburg, Clay	806
Casselberry, Seminole	795
Lynn Haven, Bay	794
Ormond Beach, Volusia	791
Windermere, Orange	775
Key West, Monroe	773
Bartow, Polk	773
Cocoa, Brevard	755
Chipley, Washington	753
Cantonment, Escambia	750
Kissimmee, Polk	745
Jacksonville Beach, Duval	741
Graceville, Jackson	739
Sebring, Highlands	739
Auburndale, Polk	737
Carol City, Dade	734
Crawfordville, Wakulla	701
Lake Mary, Seminole	685
North Fort Myers, Lee	681
Dade City, Pasco	675
Tavares, Lake	675
Zephyrhills, Pasco	669
Aventura, Dade	657
Hudson, Pasco	654
Panama City Beach, Bay	648
Gulf Breeze, Santa Rosa	647
Crossings, Dade	646
Lake Wales, Polk	638
Port Orange, Volusia	636
Sanderson, Baker	629
Port Richey, Pasco	622
Labelle, Hendry	618
Loxahatchee, Palm Beach	613
Venice, Sarasota	592
Tarpon Springs, Pinellas	591
Marianna, Jackson	589
Riviera Beach, Palm Beach	576
Winter Springs, Seminole	573
Mulberry, Polk	562
Seffner, Hillsborough	560
Cooper City, Broward	549
Navarre, Santa Rosa	547
Sarasota, Manatee	545
Maitland, Orange	544
Avon Park, Highlands	534
South Bay, Palm Beach	534
Orange City, Volusia	530
Saint Johns, St. Johns	530
Fernandina Beach, Nassau	530
Destin, Okaloosa	525
Merritt Island, Brevard	512
Holiday, Pasco	511
Starke, Bradford	511

Data through Aug 23, 2020 verified as of Aug 24, 2020 at 09:25 AM

Data in this report are provisional and subject to change.

City and county	Cases
Eustis, Lake	510
Ponte Vedra Beach, St. Johns	510
Defuniak Springs, Walton	498
Santa Rosa Beach, Walton	498
Everglades National Park, Dade	493
Madison, Madison	487
	483
Green Cove Springs, Clay	483
Missing, Collier	
Wauchula, Hardee	481
The Villages, Sumter	480
Dunedin, Pinellas	475
Titusville, Brevard	472 468
Inverness, Citrus	
Dania, Broward	463 462
Niceville, Okaloosa	-
Dover, Hillsborough	455
Wewahitchka, Gulf	452
Parrish, Manatee	452
Jasper, Hamilton	448
Key Biscayne, Dade	444
Mount Dora, Lake	442
Gibsonton, Hillsborough	440
Fleming Island, Clay	439
New Smyrna Beach, Volusia	438
Havana, Gadsden	437
Bonifay, Holmes	436
Groveland, Lake	432
Pahokee, Palm Beach	430
Monticello, Jefferson	428
Rockledge, Brevard	426
Lantana, Palm Beach	426
Estero, Lee	425
Palm City, Martin	423
Moore Haven, Glades	412
Lake Butler, Union	411
Parkland, Broward	409
Missing, Hillsborough	408
Coconut Grove, Dade	404
South Miami, Dade	399
Cross City, Dixie	396
Odessa, Hillsborough	394
El Portal, Dade	391
Missing, Duval	385
Fellsmere, Indian River	385
Biscayne Park, Dade	380
Pinecrest, Dade	379
Lauderdale Lakes, Broward	375
Crescent City, Putnam	370
Blountstown, Calhoun	357
Carrabelle, Franklin	354
Missing, Orange	350
Atlantic Beach, Duval	346
Bristol, Liberty	344
Debary, Volusia	342
Hobe Sound, Martin	341
Sun City Center, Hillsborough	341
Pace, Santa Rosa	340
Polk City, Polk	337
Oldsmar, Pinellas	336

Data through Aug 23, 2020 verified as of Aug 24, 2020 at 09:25 AM

Data in this report are provisional and subject to change.

City and county	Cases
Palm Springs, Palm Beach	333
Lauderhill, Broward	333
Lithia, Hillsborough	328
Wildwood, Sumter	328
North Palm Beach, Palm Beach	323
Alachua, Alachua	318
Summerfield, Marion	313
Missing, Pasco	316
Coral, Dade	315
South Miami Heights, Dade	310
Missing, Santa Rosa	309
Frostproof, Polk	308
Apollo Beach, Hillsborough	306
Missing, St. Lucie	306
Missing, Polk	304
Macclenny, Baker	299
Belleview, Marion	293
Yulee, Nassau	291
Missing, St. Johns	287
Williston, Levy	285
Crystal River, Citrus	284
Ellenton, Manatee	284
Uleta, Dade	281
Chattahoochee, Gadsden	276
Wilton Manors, Broward	273
Lake Placid, Highlands	272
Sebastian, Indian River	270
Safety Harbor, Pinellas	266
Fort Meade, Polk	263
Missing, Hendry	262
Bushnell, Sumter	262
Trenton, Gilchrist	262
Ponte Vedra, St. Johns	260
Bowling Green, Hardee	259
Dunnellon, Marion	257
Homosassa, Citrus	248
Callahan, Nassau	246
Sneads, Jackson	238
Port Saint Joe, Gulf	237
Lady Lake, Lake	231
Key Largo, Monroe	230
Jensen Beach, Martin	229
Chiefland, Levy	229
Missing, Citrus	224
Malone, Jackson	223
Kendall, Dade	221
Old Town, Dixie	221
Coleman, Sumter	219
Newberry, Alachua	219
Mary Esther, Okaloosa	210
Palmetto Bay, Dade	208
Edgewater, Volusia	204
Missing, Marion	201
Missing, Volusia	199
Mascotte, Lake	196
Shalimar, Okaloosa	193
Missing, Hernando	193
Southwest Ranches, Broward	191
Hilliard, Nassau	189

Data through Aug 23, 2020 verified as of Aug 24, 2020 at 09:25 AM

Data in this report are provisional and subject to change.

City and county	Cases
Missing, Hardee	189
Lake Alfred, Polk	187
Missing, Osceola	186
Thonotosassa, Hillsborough	185
Freeport, Walton	185
Missing, Madison	184
Lecanto, Citrus	182
Missing, Brevard	182
Beverly Hills, Citrus	176
Minneola, Lake	174
Missing, Highlands	174
Olympia Heights, Dade	172
Marathon, Monroe	171
Jacksonville, St. Johns	169
Bronson, Levy	165
-	166
Sweetwater, Dade	163
Spring Hill, Pasco	
Missing, Monroe	160
Marco Island, Collier	159 157
West Melbourne, Brevard	
Missing, Seminole	156
Citra, Marion	156
Satellite Beach, Brevard	155
Myakka City, Manatee	153
Pierson, Volusia	151
Neptune Beach, Duval	151
Cocoa Beach, Brevard	150
Fisher Island, Dade	148
Missing, Sarasota	148
Missing, Desoto	147
Missing, Martin	146
Nokomis, Sarasota	146
Midway, Gadsden	145
Sorrento, Lake	144
Fort White, Columbia	144
Clearwater Beach, Pinellas	142
Lake Park, Palm Beach	140
Jennings, Hamilton	137
Dunnellon, Citrus	137
Gulfport, Pinellas	132
Missing, Indian River	132
Englewood, Charlotte	132
Missing, Pinellas	132
Medley, Dade	131
Bell, Gilchrist	128
De Leon Springs, Volusia	127
Fruitland Park, Lake	127
Keystone Heights, Clay	127
Tavernier, Monroe	125
Umatilla, Lake	125
Miramar Beach, Walton	125
Missing, Nassau	123
High Springs, Alachua	123
Missing, Unknown	123
Holly Hill, Volusia	122
Molino, Escambia	121
Jay, Santa Rosa	121
Oakland, Orange	119
Golden Beach, Dade	117

Data through Aug 23, 2020 verified as of Aug 24, 2020 at 09:25 AM

Data in this report are provisional and subject to change.

City and county	Cases
Glen Saint Mary, Baker	117
Bunnell, Flagler	116
Indialantic, Brevard	116
Hernando, Citrus	116
Palm Beach, Palm Beach	113
Kenneth City, Pinellas	113
Belle Isle, Orange	112
Zolfo Springs, Hardee	111
Alva, Lee	111
Cottondale, Jackson	108
Silver Springs, Marion	107
Branford, Suwannee	106
Gretna, Gadsden	106
Oxford, Sumter	105
East Palatka, Putnam	104
Missing, Okaloosa	103
Englewood, Sarasota	103
Youngstown, Bay	100
Missing, Clay	99
Trinity, Pasco	99
Missing, Lake	99
Missing, Gulf	98
Missing, Wakulla	95
Montverde, Lake	93
Flagler Beach, Flagler	92
Missing, Flagler	92
Tequesta, Palm Beach	92
Eagle Lake, Polk	91
Missing, Jackson	91
South Daytona, Volusia	89
Hawthorne, Alachua	88
Weeki Wachee, Hernando	88
Gotha, Orange	87
Missing, Leon	87
Ocklawaha, Marion	85
Haverhill, Palm Beach	85
Archer, Alachua	85
Greenwood, Jackson	84
Altha, Calhoun	83
Missing, Gadsden	83
Missing, Levy	83 82
Interlachen, Putnam Dundee, Polk	82
Rotunda West, Charlotte	82
Chuluota, Seminole	81
Missing, Washington	81
Cape Canaveral, Brevard	80
Fort Myers Beach, Lee	80
South Pasadena, Pinellas	80
Baker, Okaloosa	79
White Springs, Hamilton	79
Mims, Brevard	78
0 Brien, Suwannee	78
Apalachicola, Franklin	77
Raiford, Union	76
Geneva, Seminole	76
Webster, Sumter	75
Osprey, Sarasota	75
Lake Panasoffkee, Sumter	74

Data through Aug 23, 2020 verified as of Aug 24, 2020 at 09:25 AM

Data in this report are provisional and subject to change.

City and county	Cases
Vernon, Washington	74
Satsuma, Putnam	74
Zellwood, Orange	74
Missing, Manatee	74
Floral City, Citrus	73
Southport, Bay	73
Pomona Park, Putnam	73
Missing, Baker	72
Hastings, St. Johns	71
Greenville, Madison	71
Edgewood, Orange	70
Ave Maria, Collier	68
Reddick, Marion	68
Melbourne Beach, Brevard	68
Missing, Escambia	66
Avon Park, Polk	66
Missing, Okeechobee	65
Lawtey, Bradford	65
Grand Island, Lake	64
West Miami, Dade	63
Bay Harbor Islands, Dade	62
Mcdavid, Escambia	62
Missing, Calhoun	61
Missing, Sumter	60
Indian Rocks Beach, Pinellas	60
Lee, Madison	59
Missing, Walton	59
Indian Harbour Beach, Brevard	58
Fountain, Bay	58
Melrose, Putnam	56
San Antonio, Pasco	55
Grand Ridge, Jackson	55
Islamorada, Monroe	54
Wellborn, Suwannee	54
Mangonia Park, Palm Beach	54
Hiawassee, Orange	53
Mcalpin, Suwannee	53
Surfside, Dade	52
Eastpoint, Franklin	52
Lakewood Ranch, Manatee	51
Elkton, St. Johns	51
Seville, Volusia	50
Bal Harbour, Dade	50
Morriston, Levy	50
Missing, Holmes	50
Stock Island, Monroe	49
Greenacres, Palm Beach	49
Alford, Jackson	49
Atlantis, Palm Beach	48
Viera, Brevard	48
Weirsdale, Marion	48
Missing, Gilchrist	47
Astatula, Lake	47
Missing, Taylor	47
Florida State University, Leon	47
•	46
Azalea Park, Orange	46
Anthony, Marion	
Center Hill, Sumter Westville, Holmes	46 45
westville, 110111185	40

Data through Aug 23, 2020 verified as of Aug 24, 2020 at 09:25 AM

Data in this report are provisional and subject to change.

City and county	Cases
Poinciana, Polk	45
Citrus Springs, Citrus	44
Bokeelia, Lee	44
Missing, Suwannee	43
Missing, Bradford	43
Ponce De Leon, Holmes	43
Lake Hamilton, Polk	43
Caryville, Washington	43
Micanopy, Alachua	42
Valparaiso, Okaloosa	41
Missing, Bay	41
Sanibel, Lee	41
Celebration, Osceola	40
Babson Park, Polk	40
Christmas, Orange	39
Hosford, Liberty	39
Laurel Hill, Okaloosa	38
Howey-In-The-Hills, Lake	38
Inlet Beach, Walton	37
Lake Helen, Volusia	37
Missing, Liberty	37
Steinhatchee, Taylor	37
Malabar, Brevard	37
Bryceville, Nassau	37
Juno Beach, Palm Beach	37
Hallandale Beach, Broward	36
Welaka, Putnam	36
Missing, Jefferson	36
Princeton, Dade	35
Cloud Lake, Palm Beach	35
Summerland Key, Monroe	35
Fern Park, Seminole	34
Belleair, Pinellas	34
Cutler Bay, Dade	34
Lauderdale By The Sea, Broward	34
Osteen, Volusia	33
Lady Lake, Sumter	32
San Mateo, Putnam	32
Fort Mccoy, Marion	32
Canal Point, Palm Beach	32
Eglin Air Force Base, Okaloosa	32
Big Pine Key, Monroe	32
Sumterville, Sumter	31
Madeira Beach, Pinellas	31
Singer Island, Palm Beach	31
Greensboro, Gadsden	30
Hypoluxo, Palm Beach	29
Missing, Dixie	29
Destin, Walton	28
Centerville, Leon	28
Yalaha, Lake	28
Holt, Okaloosa	28
Felda, Hendry	28
Lockhart, Orange	28
Bay Lake, Orange	28
Flemington, Marion	27
Bradenton Beach, Manatee	27
Saint James City, Lee	27
The Villages, Lake	26

Data through Aug 23, 2020 verified as of Aug 24, 2020 at 09:25 AM

Data in this report are provisional and subject to change.

Other and accurate	0
City and county	Cases
Naranja, Dade	26
Missing, Franklin	26
Missing, Charlotte	26
Panacea, Wakulla	25
Patrick Air Force Base, Brevard	25
Brooker, Bradford	25
Paisley, Lake	25
Astor, Lake	25
Belleair Beach, Pinellas	24
Ochopee, Collier	24
Oak Hill, Volusia	24
Sopchoppy, Wakulla	23
Clarksville, Calhoun	23
Air Mail Facility, Dade	23
Jupiter, Martin	23
Missing, Union	23
Grant-Valkaria, Brevard	23
Odessa, Pasco	23
Sunny Isles Beach, Dade	23
Altoona, Lake	23
Campbellton, Jackson	22
Florida Dept Of Corrections, Union	22
Unknown, Orange	22
Ponce Inlet, Volusia	21
Longboat Key, Manatee	21
Kindred, Osceola	21
Eatonville, Orange	20
Waldo, Alachua	20
Missing, Lafayette	20
Fruit Cove, St. Johns	20
Florahome, Putnam	19
Dinsmore, Duval	19
Lamont, Jefferson	19
Pinetta, Madison	19
Baldwin, Duval	19
Bascom, Jackson	19
Village Of Wellington, Palm Beach	19
Crystal Beach, Pinellas	19
Inglis, Levy	19
Temple Terrace, Hillsborough	19
Callaway, Bay	19
Holmes Beach, Manatee	19
Placida, Charlotte	19
Missing, Lee	18
Georgetown, Putnam	18
Hialeah Gardens, Dade	18
Miami Springs, Dade	18
West Panama City Beach, Bay	18
Kissimmee, Orange	18
Alafaya, Orange	18
Highland Beach, Palm Beach	17
Tierra Verde, Pinellas	17
Waverly, Polk	17
Matlacha, Lee	17
Ona, Hardee	17
Okahumpka, Lake	16
Tice, Lee	16
Palm Beach Shores, Palm Beach	16
Manalapan, Palm Beach	16

Data through Aug 23, 2020 verified as of Aug 24, 2020 at 09:25 AM

Data in this report are provisional and subject to change.

City and county	Cases
North Bay Village, Dade	15
Walnut Hill, Escambia	15
Lehigh, Lee	14
Hollister, Putnam	14
Fort Denaud, Hendry	14
Terra Ceia, Manatee	14
Santa Fe, Alachua	14
Miami Shores, Dade	14
Carrollwood, Hillsborough	14
Winter Park, Seminole	14
Hampton, Bradford	13
Saint Pete Beach, Pinellas	13
Bay Pines, Pinellas	13
Lighthouse Point, Broward	13
Barefoot Bay, Brevard	13
Eaton Park, Polk	13
Balm, Hillsborough	13
West Park, Broward	13
Village Of Palmetto Bay, Dade	13
Missing, Alachua	13
Dania Beach, Broward	13
Nocatee, Desoto	12
Harmony, Osceola	12
Missing, Glades	12
Palm Shores, Brevard	12
Intercession City, Osceola	12
Miami, Unknown	12
Sebastian, Brevard	12
Sydney, Hillsborough	12
Tyndall Air Force Base, Bay	11
Mexico Beach, Bay	11
Bellview, Escambia	11
Unknown, Dade	11
North Redington Beach, Pinellas	11
Kinard, Calhoun	11
Ocean Ridge, Palm Beach	11
Tioga, Alachua	11
Sun City, Hillsborough	11
Goulds, Dade	11
Lake Suzy, Desoto	10
Missing, Putnam	10
Heathrow, Seminole	10
Bayonet Point, Pasco	10
Orange Lake, Marion	10
Treasure Island, Pinellas	10
La Crosse, Alachua	10
Palmdale, Glades	10
Pensacola Beach, Santa Rosa	10
Labelle, Glades	10
Kathleen, Polk	9
Bagdad, Santa Rosa	9
Homosassa Springs, Citrus	9
Key Colony Beach, Monroe	9
Lorida, Highlands	9
University Of Miami, Dade	9
Highland City, Polk	9
Dowling Park, Suwannee	9
Cedar Key, Levy	8
Kenansville, Osceola	8
,	Ū

Data through Aug 23, 2020 verified as of Aug 24, 2020 at 09:25 AM

Data in this report are provisional and subject to change.

City and county	Cases
Lacoochee, Pasco	8
Enterprise, Volusia	8
Hernando Beach, Hernando	8
Wabasso, Indian River	8
Branford, Lafayette	8
Bradley, Polk	8
Lutz, Pasco	8
Paxton, Walton	8
Reunion, Osceola	8
Plymouth, Orange	7
Sparr, Marion	7
North Venice, Sarasota	7
Tangerine, Orange	7
Aloma, Orange	7
Gonzalez, Escambia	7
Eloise, Polk	7
	7
Buena Ventura Lakes, Osceola Wahneta, Polk	7
	7
Venus, Highlands	6
Pasadena, Pinellas	
Mcintosh, Marion	6
Goodland, Collier	6
Altamonte Springs, Orange	6
Perdido Key, Escambia	6
Tallevast, Manatee	6
Steinhatchee, Dixie	6
Saint Marks, Wakulla	6
Psl, Unknown	6
Jacksonville, Unknown	6
Quail Heights, Dade	6
Maitland, Seminole	6
Palma Sola, Manatee	6
Lake City, Suwannee	6
Loughman, Polk	6
Missing, Columbia	6
Long Boat Key, Manatee	5
Ebro, Washington	5
Penney Farms, Clay	5
Woodville, Leon	5
Yankeetown, Levy	5
Long Key, Monroe	5
Ponce De Leon, Walton	5
Hialeah, Unknown	5
Homeland, Polk	5
Horseshoe Beach, Dixie	5
Crystal Springs, Pasco	5
Saint Lucie West, St. Lucie	5
Micco, Brevard	5
Ferndale, Lake	5
Lowell, Marion	5
Hallandle Beach, Broward	5
Boca Grande, Lee	5
Shady Grove, Taylor	5
Parker, Bay	5
Mango, Hillsborough	5
Rubonia, Manatee	5
Indian Lake Estates, Polk	5
Poinciana, Osceola	5
South Palm Beach, Palm Beach	5

Data through Aug 23, 2020 verified as of Aug 24, 2020 at 09:25 AM

Data in this report are provisional and subject to change.

City and county	Cases
Nichols, Polk	5
Perrine, Dade	5
West Delray Beach, Palm Beach	5
Orlando, Osceola	4
Nobleton, Hernando	4
Northdale, Hillsborough	4
Celebration, Orange	4
Durant, Hillsborough	4
Leisure City, Dade	4
New Smyrna, Volusia	4
Oneco, Manatee	4
City Of Sunrise, Broward	4
Hollywood, Unknown	4
Gulf Stream, Palm Beach	4
Ybor City, Hillsborough	4
Maxville, Duval	4
Lulu, Columbia	4
Ft Pierce, St. Lucie	4
Gulf Breeze, Escambia	4
Gulf Hammock, Levy	4
Mayport, Duval	4
Pembroke Park, Broward	4
Sewalls Point, Martin	4
Buckingham, Lee	4
Little Torch Key, Monroe	4
Laud-By-The-Sea, Broward	4
-	4
Lake Como, Putnam Lake Monroe, Seminole	4
	-
Fort Lauderdale, Unknown	4
Ridge Manor, Pasco	
Siesta Key, Sarasota	4
Cudjoe Key, Monroe	4
South Fort Myers, Lee	4
Trilby, Pasco	4
Missing, Hamilton	4
Murdock, Charlotte	4
Bonifay, Washington	4
Davenport, Osceola	4
Alturas, Polk	3
Champions Gate, Polk	3
Forest City, Orange	3
Fort Ogden, Desoto	3
Green Acres, Palm Beach	3
Saint George Island, Franklin	3
Telogia, Liberty	3
Port Salerno, Martin	3
Cottondale, Washington	3
Duette, Manatee	3
East Lake, Marion	3
Bayshore Gardens, Manatee	3
Anna Maria, Manatee	3
Hurlburt Field, Okaloosa	3
Grove City, Charlotte	3
Everglades City, Collier	3
University Park, Manatee	3
Orlando, Unknown	3
Fairfield, Marion	3
Captiva, Lee	3
Belleair Bluffs, Pinellas	3

Data through Aug 23, 2020 verified as of Aug 24, 2020 at 09:25 AM

Data in this report are provisional and subject to change.

City and county	Cases
Apopka, Seminole	3
Lynbrook, Broward	3
Indian Shores, Pinellas	3
Hawthorne, Putnam	3
Candler, Marion	3
Cortez, Manatee	3
Graceville, Holmes	3
Pine Hills, Orange	3
Clarcona, Orange	3
Sugarloaf, Monroe	3
Pine Castle, Orange	3
Ozona, Pinellas	3
Lakeshore, Polk	3
Miami Gardens, Unknown	3
F M, Lee	3
Indian Creek Village, Dade	3
Indian River Shores, Indian River	3
International Service Center, Dade	3
Mayport Naval Housing, Duval	3
Miromar Lakes, Lee	3
Miami, Broward	3
Elfers, Pasco	3
Evinston, Alachua	3
Fanning Springs, Gilchrist	3
Fpo, Duval	3
Cinco Bayou, Okaloosa	3
Braden River, Manatee	3
Mount Plymouth, Lake	3
Westchase, Hillsborough	3
Vernon, Bay	3
Virginia Gardens, Dade	3
Lauderhill, Unknown	3
Florida International University, Dade	3
El Jobean, Charlotte	3
Point Washington, Walton	3
Port Saint John, Brevard	3
Saint Leo, Pasco	3
West Palm Beach, Unknown	3
University Of Central Florida, Orange	3
Sand Lake, Orange	2
Roseland, Indian River	2
Mount Dora, Orange	2
Fort Lauderdale, Dade	2
Basinger, Okeechobee	2
Dade City, Hernando	2
At Large, Broward	2
Miami, Martin	2
Miramar, Unknown	2
Jonesville, Alachua	2
Lake Butler, Bradford	2
Wakulla Springs, Wakulla	2
Union Park, Orange	2
Suwannee, Dixie	2
Samoset, Manatee	2
Orange Springs, Marion	2
Palma Ceia, Hillsborough	2
Oakland Park, Unknown	2
Holder, Citrus	2
Jacksonville Naval Hospital, Duval	2
· · ·	

Data through Aug 23, 2020 verified as of Aug 24, 2020 at 09:25 AM

Data in this report are provisional and subject to change.

City and county	Cases
Earleton, Alachua	2
Bayou George, Bay	2
Clewiston, Palm Beach	2
Miramar, Dade	2
Mesa, Unknown	2
Longboat Key, Sarasota	2
Ormond Beach, Flagler	2
Morriston, Marion	2
San Carlos Park, Lee	2
Shady Hills, Pasco	2
Pompano Beach, Unknown	2
Sorrento, Orange	2
University Of Tampa, Hillsborough	2
Nalcrest, Polk	2
Rocky Point, Hillsborough	2
Unknown, Seminole	2
White Springs, Columbia	2
Venice, Manatee	2
Cypress, Jackson	2
Deerfield Beach, Unknown	2
Glenwood, Volusia	2
Lamont, Taylor	2
Miccosukee, Leon	2
Milligan, Okaloosa	2
Homeless, Pinellas	2
Orlando, Seminole	2
Oklawaha, Marion	2
Laurel, Sarasota	2
Tampa, Pinellas	2
Sunny Hills, Washington	2
Switzerland, St. Johns	2
White City, Gulf	2
University Of FI, Alachua	2
Unknown, Palm Beach	2
Watersound, Walton	2
Grandin, Putnam	2
Hollywood, Dade	2
Inlet Beach, Bay	2
Jacksonville, Clay	2
Doctors Inlet, Clay	2
Jensen Beach, St. Lucie	2
Loxahatchee Groves, Palm Beach	2
Archer, Levy	2
Hallandale Beach, Unknown	2
Ponte Vedra, Duval	2
Port Charlotte, Unknown	2
The Villages, Marion	2
Valkaria, Brevard	2
West Bradenton, Manatee	2
River Ranch, Polk	2
Ramrod Key, Monroe	2
Trenton, Levy	2
Fort Charlotte, Charlotte	2
Gibsonia, Polk	2
Destin, Unknown	2
Daytona Beach Shores, Volusia	2
Redington Beach, Pinellas	2
Redington Shores, Pinellas	2
Town N Country, Hillsborough	2
	2

Data through Aug 23, 2020 verified as of Aug 24, 2020 at 09:25 AM

Data in this report are provisional and subject to change.

City and county	Cases
Lealman, Pinellas	2
Margate, Unknown	2
Madison, Unknown	2
Wewahitchka, Calhoun	2
Wausau, Washington	2
Scottsmoor, Brevard	2
Westlake, Palm Beach	2
Orlando, Brevard	2
Lake Harbor, Palm Beach	2
Lanark Village, Franklin	2
Goldenrod, Seminole	2
Chokoloskee, Collier	2
Cosselberry, Orange	1
Crestview, Dade	1
Dania, Unknown	1
Darien, Pasco	1
Bostwick, Putnam	1
Brewton, Escambia	1
Bartow, Unknown	1
Boca Rotan, Unknown	1
Caryville, Holmes	1
Cassadaga, Volusia	1
Grand Island, Unknown	1
Fort Myers, Seminole	1
Fwb, Unknown	1
Gastonia, Polk	1
	1
Deltona, Volusia	
Green, Clay	1
Hialean, Unknown	1
Holt, Unknown	1
Jacksonville, Palm Beach	1
Los Angeles, Polk	1
Miami Granders, Dade	1
Opa Locka, Unknown	1
Orange, Orange	1
Saint Petersburg, Dade	1
San Pedro Sula, Dade	1
Rosemary Beach, Bay	1
Saint Cloud, Orange	1
Port Charlotte FI, Unknown	1
Palm Coast, Orange	1
Wimauma, Manatee	1
Sea Ranch Lakes, Broward	1
Seminole, Orange	1
Sumatra, Liberty	1
Tampa, Dade	1
Winterpark, Unknown	1
Mc Dade, Broward	1
Longwood, Orange	1
Live Oak, Columbia	1
Miamt, Dade	1
Mid Florida, Seminole	1
Ocala, Unknown	1
Ocean Breeze, Martin	1
N/A, Duval	1
University Of Central FI, Orange	1
Unknown Out Of Area, Duval	1
Valrico, Orange	1
Tampa, Orange	1
	-

Data through Aug 23, 2020 verified as of Aug 24, 2020 at 09:25 AM

Data in this report are provisional and subject to change.

City and county	Cases
Olrando, Orange	1
Palm City, Unknown	1
Deer Island, Lake	1
Eustic, Unknown	1
Everett, Dade	1
Apopka, Unknown	1
Alligator Point, Wakulla	1
Amelia City, Nassau	1
Bonita Springs, Collier	1
Greenacres, Unknown	1
Florida Power & Light Co, Dade	1
Fortlauderdale, Unknown	1
Ft Pierce, Unknown	1
Garland, Orange	1
Homeless, Dade	1
	1
Hallandate Ben, Unknown	
Jacksonville, Dade	1
Tallahassee, Unknown	1
South Miami, Unknown	1
Saint Augusaintine Beach, St. Johns	1
Seven Springs, Pasco	1
West Villages, Sarasota	1
Wintergarden, Orange	1
Washington, Unknown	1
Unkown, Seminole	1
Upper Key Largo, Monroe	1
Port Everglades, Broward	1
Palm City, St. Lucie	1
Port Saint Lucie, Martin	1
Orlando, Lake	1
Middlesburg, Duval	1
Newark, Broward	1
Niceville, Walton	1
Mount Pleasant, Gadsden	1
Harrison, Pinellas	1
Fort Pierce, Unknown	1
Davenport, Orange	1
Boca Raton, Orange	1
Bonita Beach, Lee	1
Brooksville, Pasco	1
Miami, Palm Beach	1
Lake Geneva, Clay	1
Jupiter, Duval	1
Jacksonville Beach, Collier	1
Immokalee, Lee	1
Dade City, Hillsborough	1
Celeste, Broward	1
Clermont, Orange	1
Clermont, Polk	1
Beverly Beach, Flagler	1
Aollywoss, Dade	1
At Larged, Broward	1
Hispanic, St. Lucie	1
	1
Kissimmee, Brevard	
Gainsville, Alachua	1
Fort Pierce, Martin	1
99, Unknown	1
Florence Villa, Polk	1
FI, Dade	1

Data through Aug 23, 2020 verified as of Aug 24, 2020 at 09:25 AM

Data in this report are provisional and subject to change.

City and county	Cases
Estero, Collier	1
Fellsmele, Brevard	1
Tewksbury, Orange	1
Unknown, Columbia	1
Wesley Chapel, Alachua	1
Weston, Dade	1
Tampa Palms, Hillsborough	1
Tarpon Springs, Pasco	1
South Daytona Beach, Volusia	1
Riverview, Unknown	1
San Antonio, Unknown	1
Ludlam, Dade	1
Miamf, Dade	1
Olustee, Baker	1
Opalocka, Dade	1
Okeechobee, St. Lucie	1
Pine Ridge, Citrus	1
Worthington Springs, Union	1
Hutchinson Island, St. Lucie	1
Jacksonville, Orange	1
Lakeland, Unknown	1
Layton, Monroe	1
Los Angeles, Dade	1
Mckinney, Broward	1
Miamc, Dade	1
Hallandale, Unknown	1
Homeless, Hillsborough	1
Hoclywsod, Dade	1
Deerfield, Broward	1
Coconut Ck, Unknown	1
Carl Fisher, Dade	1
Apollo Beach, Manatee	1
Alpharetta, Broward	1
Westville, Walton	1
Unknown, Volusia	1
Venetian Islands, Dade	1
Tamarac, Dade	1
Rosemary Beach, Walton	1
Saint Johns, Duval	1
	1
Salt Springs, Marion Stetson University, Volusia	1
Northport, Sarasota	1
Orl, Osceola	1
Other, Dade	1
Pass-A-Grille Beach, Pinellas	1
	1
Pensacola Beach, Escambia	1
Pensacola, Unknown	1
Unk, Alachua	1
Unknown, Charlotte	
Uknown, Unknown	1
Sunrtise, Dade	1
Punta Gorda, Unknown	1
Panama City, Unknown	1
Perth Amboy, Hillsborough	1
Sharpes, Brevard	1
Sanford, Orange	1
North Fort Myers, Charlotte	1
North Laud, Unknown	1
Oldsrav, Manatee	1

Data through Aug 23, 2020 verified as of Aug 24, 2020 at 09:25 AM

Data in this report are provisional and subject to change.

City and county	Cases
Monroe, Hillsborough	1
Lucedale, St. Lucie	1
Champions Gate, Osceola	1
Brentwood, Citrus	1
Cape Haze, Charlotte	1
Davie, Unknown	1
Babcock Ranch, Charlotte	1
Alva, Escambia	1
Branford, Gilchrist	1
Duck Key, Monroe	1
Interlachen, Duval	1
Jacksonville Naval Air Station, Duval	1
Jacksonville, Nassau	1
Homossa, Orange	1
Hosford, Calhoun	1
Hialeahgardens, Dade	1
Watersound, Bay	1
Wtixrat, Dade	1
Yeehaw, Okeechobee	1
Jupiter Inlet, Palm Beach	1
Lauderdale Lakes, Unknown	1
Miamksaohes, Dade	1
Matter, Manatee	1
Mexico Beach, Gulf	1
Miami Dade, Unknown	1
	1
Island Grove, Alachua	1
Indian Rock Beach, Pinellas	
Hillsboro Beach, Broward	1
Greenville, Taylor	1
Cross Key, Monroe	
Cypress Gardens, Polk	1 1
Graham, Bradford	1
Fellsmere, Brevard	1
Fernandina, Nassau	1
Okeechobee, Martin	
Okeechobi, Unknown	1
North Miami, Palm Beach	1
North Port, Manatee	1
Panomo City, Bay	1
Pensacola, Dade	1
Orlando, Manatee	1
North Lauderdale, Unknown	1
San Fernando, Unknown	1
Sarasota, Unknown	1
Seacrest, Walton	1
Pooler, Broward	1
Salem, Taylor	1
Syracuse, Unknown	1
Twentynine Palms, Broward	1
St Cloud, Orange	1
Sunrise, Unknown	1
Unknown, Manatee	1
Windermere, Unknown	1
Xifamk, Dade	1
Lake Worth, Unknown	1
Jena, Taylor	1
Haines City, Orange	1
Marathon Shores, Monroe	1
Mayport Naval Station, Duval	1

Data through Aug 23, 2020 verified as of Aug 24, 2020 at 09:25 AM

Data in this report are provisional and subject to change.

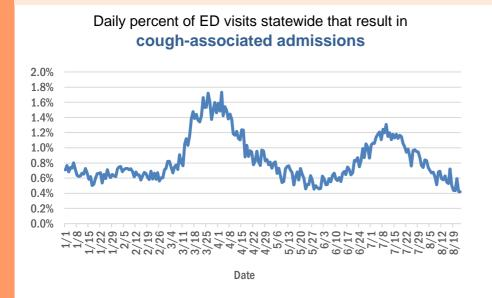
City and county	Cases
Laurel Hill, Walton	1
Litchfield Park, Unknown	1
Austin, Dade	1
Boys Ranch, Suwannee	1
Clearwater, Hillsborough	1
Apo, Collier	1
Arcadia, Unknown	1
Astor, Volusia	1
Big Torch Key, Monroe	1
Bonifay, Unknown	1
East Rockland Key, Monroe	1
Franklin, Orange	1
New Port Richey, Hillsborough	1
Okeechobee, Highlands	1
Orange Park, Duval	1
Port St Luice, Unknown	1
Rices Landing, Dade	1
Pensacola Naval Hospital, Escambia	1
Unknown, Duval	1
Tavares, Unknown	1
Seacrest, Bay	1
Stiamk, Dade	1
Sugarloaf Key, Monroe	1
West Hollywood, Broward	1
Weston, Unknown	1
Winter Springs, Orange	1
Total	596,511

#### **COVID-19: additional surveillance information**

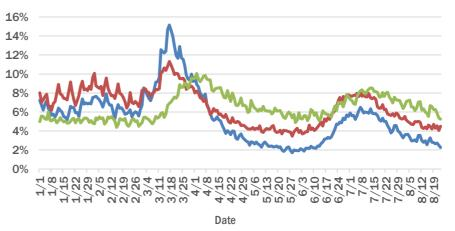
Data through Aug 23, 2020 verified as of Aug 24, 2020 at 09:25 AM

Data in this report are provisional and subject to change.

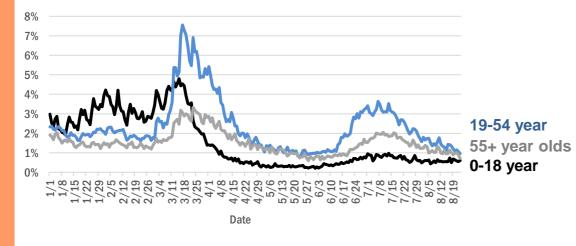
#### Statewide emergency department (ED) chief complaint and admission data



Daily percent of ED visits that mention **cough**, **fever**, or **shortness of breath** 



Daily percent of ED visits statewide that mention cough by age group



The Electronic Surveillance System for the Early Notification of Community-Based Epidemics (ESSENCE-FL) includes chief complaint data from 211 of 212 Florida EDs. Data are transmitted electronically to ESSENCE-FL daily or hourly.

### **COVID-19: All Florida residents with test results reported**

Data through Aug 23, 2020 verified as of Aug 24, 2020 at 09:25 AM

Data in this report are provisional and subject to change.

The table below includes persons with laboratory results that the Department of Health has received electronically or by mail/fax for Florida residents.

County	Awaiting testing	Inconclusive	Negative	Positive	Percent positive	Total tested
Dade	457	1,941	627,372	151,678	19%	780,991
Broward	124	863	414,052	68,827	14%	483,742
Palm Beach	266	601	267,694	40,361	13%	308,656
Hillsborough	215	523	231,571	35,660	13%	267,754
Orange	420	293	262,908	34,368	12%	297,569
Duval	210	218	203,292	25,389	11%	228,899
Pinellas	13	134	168,627	19,334	10%	188,095
Lee	35	71	106,822	17,768	14%	124,661
Polk	65	109	93,391	16,266	15%	109,766
Collier	181	74	56,873	11,141	16%	68,088
Osceola	165	129	59,852	10,687	15%	70,668
Manatee	15	73	82,355	10,100	11%	92,528
Escambia	4	55	66,077	9,865	13%	75,997
Volusia	80	113	72,747	8,890	11%	81,750
Marion	26	112	51,415	8,031	13%	59,558
Seminole	57	65	65,833	7,749	11%	73,647
Pasco	135	54	67,135	7,727	10%	74,916
Sarasota	14	55	73,936	6,956	9%	80,947
Brevard	13	58	83,632	6,925	8%	90,615
St. Lucie	275	48	41,366	6,625	14%	48,039
Lake	185	85	66,308	6,053	8%	72,446
Leon	17	123	63,870	5,778	8%	69,771
Bay	15	57	24,540	5,101	17%	29,698
Alachua	14	32	75,443	4,921	6%	80,396
Santa Rosa	22	39	26,790	4,423	14%	31,252
St. Johns	49	29	40,819	4,101	9%	44,949
Martin	50	40	23,468	4,063	15%	27,571
Okaloosa	47	45	27,532	3,937	12%	31,514
Clay	22	21	34,181	3,677	10%	37,879
Columbia	4	55	11,598	3,212	22%	14,865
Indian River	49	13	26,969	2,739	9%	29,721
Charlotte	12	33	26,107	2,532	9%	28,672
Hernando	5	14	19,030	2,432	11%	21,476
Suwannee	4	49	7,451	2,340	24%	9,840
Jackson	8	13	12,169	2,219	15%	14,401
Gadsden	7	46	12,113	2,186	15%	14,345
Citrus	37	9	18,923	1,965	9%	20,897
Hendry		18	7,112	1,936	21%	9,066
Highlands	10	10	16,016	1,734	10%	17,760
Putnam	2	12	12,585	1,723	12%	14,320
Sumter	23	21	18,121	1,709	9%	19,851
Monroe	57	13	13,811	1,664	11%	15,488
Walton		36	9,166	1,450	14%	10,652
Desoto	6	7	8,647	1,447	14%	10,101
Nassau	31	17	14,927	1,419	9%	16,363
Flagler	7	17	15,430	1,244	7%	16,691
Okeechobee	2	15	8,385	1,198	12%	9,598
Lafayette	3	12	1,308	1,165	47%	2,485

### **COVID-19: All Florida residents with test results reported**

Data through Aug 23, 2020 verified as of Aug 24, 2020 at 09:25 AM

Data in this report are provisional and subject to change.

The table below includes persons with laboratory results that the Department of Health has received electronically or by mail/fax for Florida residents.

County	Awaiting testing	Inconclusive	Negative	Positive	Percent positive	Total tested
Taylor	9	29	4,485	1,155	20%	5,669
Baker	29	25	5,378	1,118	17%	6,521
Hardee	4	9	5,682	1,057	16%	6,748
Washington	12	21	5,533	967	15%	6,521
Levy	2	9	6,139	854	12%	7,002
Wakulla	3	36	7,694	853	10%	8,583
Madison	1	11	4,556	818	15%	5,385
Gulf	2	5	4,477	790	15%	5,272
Hamilton	1	2	4,472	668	13%	5,142
Bradford	1	22	4,542	660	13%	5,224
Dixie	1	12	3,899	659	14%	4,570
Holmes	3	8	3,899	578	13%	4,485
Calhoun	1	10	3,793	538	12%	4,341
Union		16	8,008	533	6%	8,557
Franklin	3	6	3,914	514	12%	4,434
Jefferson		15	2,785	483	15%	3,283
Glades	1	1	792	444	36%	1,237
Gilchrist	1	8	3,583	441	11%	4,032
Liberty			2,816	424	13%	3,240
Unknown	1	36	5,607	242	4%	5,885
Total	3,533	6,751	3,831,823	596,511	13%	4,435,085

Data through Aug 23, 2020 verified as of Aug 24, 2020 at 09:25 AM

Data in this report are provisional and subject to change.

Reporting lab	Inconclusive	Negative	Positive	Percent positive	Total
LABORATORY CORPORATION OF AMERICA	1,281	772,529	108,250	12%	882,060
QUEST DIAGNOSTICS - TAMPA	6,160	711,837	103,773	13%	821,770
BIO REFERENCE LABORATORIES, INC	6,530	506,537	100,483	16%	613,550
GENETWORX	662	390,624	32,860	8%	424,146
CURATIVE_LABS	4,332	264,954	27,751	9%	297,037
REALTOX LABS LLC	2,863	232,348	41,079	15%	276,290
NORTHWEST LABORATORY	232	117,279	6,171	5%	123,682
ADVENT HEALTH LAB	112	101,304	14,108	12%	115,524
ELABNETWORK	839	93,017	8,298	8%	102,154
MEDICAL DIAGNOSTIC LABORATORIES	838	86,744	12,435	12%	100,017
KORVALABS, INC	1,145	86,404	4,361	5%	91,910
MAKO GENOMICS	4,166	65,315	12,261	15%	81,742
MAYO CLINIC LABORATORIES	170	65,048	6,929	10%	72,147
BIOCOLLECTIONS WORLDWIDE, INC	378	61,555	9,913	14%	71,846
MEMORIAL REGIONAL HOSPITAL SOUTH	20	51,325	13,029	20%	64,374
QUEST DIAGNOSTICS NICHOLS INSTITUTE, INC.	268	55,783	7,552	12%	63,603
BAYCARE LABORATORIES LLC	334	56,164	5,673	9%	62,171
BPHL-JACKSONVILLE	15	49,520	9,226	16%	58,761
SACRED HEART HOSPITAL LABORATORY	2	48,319	6,215	11%	54,536
ORLANDO REG MED CENTER CLINICAL LAB	482	45,387	5,733	11%	51,602
DIATHERIX LABORATORIES		40,307	5,890	13%	46,197
TAMPA GENERAL HOSPITAL	4	41,305	3,256	7%	44,565
UF PATHLABS	33	41,387	1,873	4%	43,293
BPHL-MIAMI	215	34,602	7,820	18%	42,637
TESTING MATTERS INC		37,558	5,074	12%	42,632
ARUP LABORATORIES		35,411	2,462	7%	37,873
VIRACOR-EUROFINS LABORATORIES		27,728	8,667	24%	36,395
JACKSON MEMORIAL HOSPITAL CLINICAL LAB	79	28,571	6,942	20%	35,592
Florida_Hospital	45	29,904	4,191	12%	34,140
BPHL-TAMPA (SPECTRUM BLVD)	45	27,878	4,779	15%	32,702
RCA LABORATORY SERVICES, LLC		29,600	1,304	4%	30,904
SHANDS AT THE UNIVERSITY OF FLORIDA	181	27,103	1,581	5%	28,865
AIT LABORATORIES		25,542	3,012	11%	28,554
SUNPATH MEDICAL DIAGNOSTICS LABORATORY	181	23,619	4,144	15%	27,944
LAKELAND REGIONAL MEDICAL CENTER	80	23,018	2,826	11%	25,924
ST VINCENT'S MEDICAL CENTER - RIVERSIDE	1	22,501	2,673	11%	25,175
CAPE CORAL HOSPITAL CLINICAL LABORATORY		17,020	3,053	15%	20,073
WALGREENS	11	16,905	2,845	14%	19,761
BROWARD GENERAL MEDICAL CENTER-CLINICAL LAB	2	15,054	2,063	12%	17,119
NIZNIK LAB CORP	346	11,197	5,046	30%	16,589
BAPTIST MEDICAL CENTER JACKSONVILLE	1	14,545	979	6%	15,525
SHANDS JACKSONVILLE MEDICAL CENTER INC	31	13,912	1,313	9%	15,256
AKESOGEN		12,952	2,067	14%	15,019
BAPTIST HOSPITAL OF MIAMI CLINICAL LABORATORY	24	12,253	2,719	18%	14,996
IMPACT HEALTH BIOMETRIC TESTING, INC	158	12,545	1,707	12%	14,410
ADVENTHEALTH DAYTONA BEACH	27	12,799	1,018	7%	13,844
STATLAB_MOBILE	1	12,571	1,127	8%	13,699

Data through Aug 23, 2020 verified as of Aug 24, 2020 at 09:25 AM

Data in this report are provisional and subject to change.

Reporting lab	Inconclusive	Negative	Positive	Percent positive	Total
TALLAHASSEE MEMORIAL HOSPITAL	75	12,490	957	7%	13,522
FLORIDA HOSPITAL - TAMPA	5	12,018	1,231	9%	13,254
SARASOTA MEMORIAL HOSPITAL MAIN LAB	12	11,909	1,035	8%	12,956
CLEVELAND CLINIC HOSPITAL LAB	4	11,132	1,174	10%	12,310
NAPLES COMMUNITY HOSPITAL	25	10,956	1,298	11%	12,279
APPLIED INGENUITY DIAGNOSTICS LLC		11,486	774	6%	12,260
PALMETTO GENERAL HOSPITAL LAB	3	9,205	2,851	24%	12,059
ST JOSEPHS HOSPITAL LABORATORY	11	10,234	1,520	13%	11,765
MILLENNIUM PHYSICIAN GROUP	•	9,340	1,827	16%	11,167
MOUNT SINAI MEDICAL CENTER	6	9,920	1,219	11%	11,145
NICKLAUS CHILDREN'S HOSPITAL	35	8,444	2,080	20%	10,559
UNIVERSITY OF MIAMI HOSPITAL	9	8,883	1,662	16%	10,554
NORTH FLORIDA REGIONAL MEDICAL CENTER		9,244	1,071	10%	10,315
INTEGRATED REGIONAL LABORATORIES LLP		8,111	1,548	16%	9,659
ECCO LAB GROUP CO	279	7,046	2,331	24%	9,656
JFK MEDICAL CENTER LAB	1	8,112	1,541	16%	9,654
SAINT MARY'S MEDICAL CENTER	13	8,044	1,286	14%	9,343
BRANDON REGIONAL HOSPITAL		7,726	1,429	16%	9,155
JUPITER MEDICAL CENTER LAB	41	7,874	1,055	12%	8,970
SOUTH MIAMI HOSPITAL LAB	12	7,736	1,163	13%	8,911
QUEST NEW ENGLAND	35	7,852	997	11%	8,884
MORTON PLANT HOSPITAL-ADLER INSTITUTE	8	8,109	661	8%	8,778
LABCORP BURLINGTON (LPP)	3	7,990	395	5%	8,388
WELLINGTON REGIONAL MED CTR LAB	3	6,939	1,131	14%	8,073
FLORIDA HOSPITAL WATERMAN LABORATORY	15	7,346	626	8%	7,987
INDIAN RIVER MEDICAL CENTER LAB		7,348	495	6%	7,843
PANCARE OF FLORIDA INC		7,103	520	7%	7,623
MEMORIAL REGIONAL HOSPITAL CLINICAL LABORATORY	8	6,736	530	7%	7,274
REAL DIAGNOSTICS	77	6,539	465	7%	7,081
LARKIN COMMUNITY HOSPITAL	10	5,864	1,113	16%	6,987
AMERICAN HEALTH ASSOCIATES	7	5,705	1,236	18%	6,948
LARKIN COMMUNITY HOSPITAL INC DBA CARDIOTROPIC	·	3,583	3,177	47%	6,760
HOMESTEAD HOSPITAL CLINICAL LABORATORY	12	5,169	1,531	23%	6,712
LEESBURG REGIONAL MEDICAL CENTER		5,891	702	11%	6,593
BAPTIST HOSPITAL OF MIAMI MOLECULAR DIAGNOSTICS	57	5,663	845	13%	6,565
ARNOLD PALMER MEDICAL CENTER CLINICAL LAB	01	6,305	230	4%	6,535
DELRAY MEDICAL CENTER	2	5,776	728	11%	6,506
AEGIS SCIENCES CORPORATION	27			8%	-
		5,901	547		6,475
QUEST DIAGNOSTICS INFECTIOUS DISEASE INC	39	4,950	1,450	23%	6,439
MEMORIAL HOSPITAL JACKSONVILLE	8	4,932	1,303	21%	6,243
Lee Memorial Hospital		4,905	1,332	21%	6,237
OSCEOLA REGIONAL MEDICAL CENTER	1	5,192	1,011	16%	6,204
DRS CLACK SPENCER WHITE & MCCORMACK PA D/B/A		5,481	699	11%	6,180
WEST KENDALL BAPTIST HOSPITAL LABORATORY	4	4,811	1,328	22%	6,143

Data through Aug 23, 2020 verified as of Aug 24, 2020 at 09:25 AM

Data in this report are provisional and subject to change.

Reporting lab	Inconclusive	Negative	Positive	Percent positive	Total
ST ANTHONY'S HOSPITAL LAB	11	5,354	721	12%	6,086
WINTER HAVEN HOSPITAL CLINICAL LABORATORY	1	4,985	950	16%	5,936
QUEST DIAGNOSTICS - WEST HILLS	20	5,476	207	4%	5,703
BIOCERNA LABS	236	4,464	986	17%	5,686
LAWNWOOD REGIONAL MEDICAL CENTER	1	4,750	914	16%	5,665
GOOD SAMARITAN MEDICAL CENTER LAB	1	4,632	899	16%	5,532
BAPTIST MEDICAL CENTER SOUTH		5,075	390	7%	5,465
ST JOSEPHS HOSPITAL	7	4,678	703	13%	5,388
ORANGE PARK MEDICAL CENTER	9	4,161	1,116	21%	5,286
MEASE COUNTRYSIDE LAB	1	4,736	522	10%	5,259
GULF COAST MEDICAL CENTER MICROLAB		3,840	1,284	25%	5,124
MARTIN HOSPITAL SOUTH LAB		4,758	279	6%	5,037
HALIFAX MEDICAL CENTER LAB	18	4,161	689	14%	4,868
BOSTON HEART DIAGNOSTICS CORP		4,092	649	14%	4,741
BETHESDA HOSPITAL EAST		4,169	568	12%	4,737
QUEST DIAGNOSTICS NICHOLS INSTITUTE - SJC (ELR)	22	4,053	660	14%	4,735
WEST FLORIDA HOSPITAL LAB		3,707	1,024	22%	4,731
BAPTIST HOSPITAL LABORATORY	4	3,936	782	17%	4,722
FLORIDA HOSPITAL HEARTLAND MED CTR CLINICAL LAB	1	4,214	483	10%	4,698
RUTGERS CLINICAL GENOMICS LABORATORY	10	4,479	190	4%	4,679
WESTSIDE REGIONAL MED CTR	2	3,681	910	20%	4,593
WEST BOCA MEDICAL CENTER LAB	_	4,113	480	10%	4,593
MANATEE MEMORIAL HOSPITAL		4,090	477	10%	4,567
CORAL GABLES HOSPITAL CLINICAL LABORATORY		3,427	1,047	23%	4,474
FLORIDA HOSPITAL WESLEY CHAPEL	1	4,070	378	8%	4,449
LARGO MEDICAL CENTER	-	3,735	566	13%	4,301
NCH NORTH NAPLES HOSPITAL LAB	5	3,692	595	14%	4,292
OAK HILL HOSPITAL	Ũ	3,777	499	12%	4,276
PALM BEACH GARDENS MEDICAL CTR LAB		3,859	417	10%	4,276
MERCY HOSPITAL A CAMPUS OF PLANTATION GEN HOSP LAB	1	3,135	1,117	26%	4,253
NORTHWEST MEDICAL CENTER	1	3,259	981	23%	4,241
AVENTURA HOSPITAL LAB		3,117	1,091	26%	4,208
DOCTORS HOSPITAL	2	3,321	862	21%	4,185
HEALTH PARK MEDICAL CENTER CLINICAL LAB		3,355	801	19%	4,156
THE VILLAGES REGIONAL HOSPITAL		3,757	310	8%	4,067
PATIENTS FIRST LAKE ELLA MEDICAL CENTER PA		3,125	916	23%	4,041
MEMORIAL HOSPITAL WEST LABORATORY SERVICES	12	3,604	413	10%	4,029
Capital Regional Medical Ctr		3,163	783	20%	3,946
PALMS WEST HOSPITAL LAB	2	3,071	841	21%	3,914
BROWARD HEALTH NORTH CLINICAL LABORATORY		3,332	565	14%	3,897
CORAL SPRINGS MED CTR		3,460	434	11%	3,894
NORTH SHORE MEDICAL CENTER		3,007	864	22%	3,871
FLORIDA HOSPITAL ZEPHYRHILLS		3,548	287	7%	3,835
BLAKE MEDICAL CENTER		3,140	689	18%	3,829
ABL MEDICAL CARE LLC		3,278	483	13%	3,761

Data through Aug 23, 2020 verified as of Aug 24, 2020 at 09:25 AM

Data in this report are provisional and subject to change.

Reporting lab	Inconclusive	Negative	Positive	Percent positive	Total
FLORIDA MEDICAL CENTER - A CAMPUS OF NORTH SHORE	2	3,157	592	16%	3,751
FLORIDA HOSPITAL FLAGLER	2	3,497	250	7%	3,749
QUEST DIAGNOSTICS	3	3,354	349	9%	3,706
MOFFITT CANCER CENTER	5	3,633	55	1%	3,693
EXACT SCIENCES LABORATORIES		3,225	320	9%	3,545
FLORIDA HOSPITAL DELAND	7	2,930	601	17%	3,538
CARDIOTROPIC LABS	81	2,707	704	20%	3,492
PLANTATION GENERAL HOSPITAL		2,576	869	25%	3,445
CLEVELAND CLINIC MARTIN SOUTH HOSPITAL		3,125	316	9%	3,441
REGIONAL MEDCIAL CENTER BAYONET POINT	2	3,148	281	8%	3,431
FLORIDA HOSPITAL OF CARROLLWOOD		2,926	493	14%	3,419
BAYFRONT MEDICAL CENTER	12	2,514	855	25%	3,381
NEW YORK STATE ELR - SUNRISE MEDICAL LABORATORIES		3,288	77	2%	3,365
INFORM DIAGNOSTICS, INC		3,143	184	6%	3,327
NEMOURS CHILDRENS HOSPITAL		3,201	83	3%	3,284
MEDICAL CENTER OF TRINITY CLINICAL LABORATORY		2,797	467	14%	3,264
NORTHSIDE HOSPITAL AND HEART INSTITUTE		2,772	446	14%	3,218
LAKE CITY MEDICAL CENTER		2,330	754	24%	3,084
OCALA REGIONAL MEDICAL CENTER		2,670	395	13%	3,065
BAPTIST MEDICAL CENTER - BEACHES		2,841	201	7%	3,042
DR. P. PHILLIPS HOSPITAL		2,834	121	4%	2,955
MORTON PLANT-MEASE	1	2,709	209	7%	2,919
GULF COAST MEDICAL CENTER LAB		2,237	647	22%	2,884
CENTRAL FLORIDA REGIONAL HOSPITAL		2,490	389	14%	2,879
ST JOSEPHS NORTH HOSPITAL LAB		2,539	327	11%	2,866
IMPERIAL POINT MEDICAL CENTER		2,533	271	10%	2,804
LAKEWOOD RANCH MEDICAL CENTER		2,502	261	9%	2,763
LEON MEDICAL CENTERS LLC		2,173	582	21%	2,755
FULGENT DIAGNOSTICS	75	2,500	174	6%	2,749
ST LUCIE MEDICAL CENTER		2,087	527	20%	2,614
SOUTH LAKE HOSPITAL		2,423	114	4%	2,537
PHYSICIANS REGIONAL MEDICAL CENTER - PINE RIDGE RD		2,091	444	18%	2,535
SOUTH FLORIDA BAPTIST HOSPITAL MICRO	1	2,141	392	15%	2,534
POINCIANA MEDICAL CENTER		1,824	695	28%	2,519
ALL CHILDREN'S HOSPITAL LAB		2,268	179	7%	2,447
NIGHT LITE PEDIATRICS	1	1,851	588	24%	2,440
UHEALTH CORAL GABLES/LENNAR MED CTR		2,273	125	5%	2,398
BAPTIST MEDICAL CENTER - NASSAU		2,262	122	5%	2,384
WESTCHESTER HOSPITAL	17	1,916	422	18%	2,355
WEST MARION COMMUINITY HOSPTIAL LAB		2,061	291	12%	2,352
MEDCOMP SCIENCES LLC	28	1,294	1,006	43%	2,328
UNIVERSITY HOSPITAL AND MEDICAL CENTER		1,678	604	26%	2,282
VISTA CLINICAL		1,162	1,107	49%	2,269
FLORIDA HOSPITAL NORTH PINELLAS	5	2,068	162	7%	2,235
SOUTH SEMINOLE HOSPITAL LABORATORY		2,138	93	4%	2,231
WEST PALM HOSPITAL LAB		1,869	324	15%	2,193
QUEST DIAGNOSTICS - ATLANTA	4	1,923	246	11%	2,173

Data through Aug 23, 2020 verified as of Aug 24, 2020 at 09:25 AM

Data in this report are provisional and subject to change.

Reporting lab	Inconclusive	Negative	Positive	Percent positive	Total
FLORIDA HOSPITAL FISH MEMORIAL	1	1,801	328	15%	2,130
WALGREEN CO	2	1,878	229	11%	2,109
ACCESS MEDICAL LABORATORIES		1,171	921	44%	2,092
MEMORIAL HOSPITAL MICRO		1,794	214	11%	2,008
INGENIOUS PERSONALIZED MEDICINE	7	1,403	595	30%	2,005
ST PETERSBURG GENERAL HOSPITAL		1,488	485	25%	1,973
HIALEAH HOSPITAL	4	1,488	457	23%	1,949
MEMORIAL HOSPITAL- MIRAMAR	10	1,746	152	8%	1,908
QUEST DIAGNOSTICS LENEXA	16	1,706	156	8%	1,878
MEASE DUNEDIN HOSPITAL	4	1,678	182	10%	1,864
BAPTIST NORTH EMERGENCY CENTER		1,359	495	27%	1,854
FORT WALTON BEACH MEDICAL CENTER		1,554	283	15%	1,837
CITRUS MEMORIAL HOSPITAL LABORATORY		1,697	116	6%	1,813
ANNE BATES LEACH EYE HOSPITAL/ ABLEH MICROBIOLOGY LABORATORY		1,739	41	2%	1,780
ADVENTHEALTH OCALA LABORATORY		1,472	271	16%	1,743
OVIEDO MEDICAL CENTER		1,440	268	16%	1,708
LEE HEALTH COCONUT POINT CLINICAL LAB	1	1,357	333	20%	1,691
HEALTHQUEST ESOTERICS		948	713	43%	1,661
NONA SCIENTIFIC	1	1,316	321	20%	1,638
DOCTORS HOSPITAL OF SARASOTA CLINICAL LABORATORY		1,456	176	11%	1,632
MEMORIAL HOSPITAL PEMBROKE	3	1,418	202	12%	1,623
CLEVELAND CLINIC TRADITION HOSPITAL		1,432	173	11%	1,605
RAULERSON HOSPITAL		1,297	277	18%	1,574
PALMS OF PASADENA HOSPITAL		1,320	219	14%	1,539
OPTEO LABORATORY		1,505	29	2%	1,534
PUTNAM COMMUNITY MEDICAL CENTER		1,233	198	14%	1,431
SOUTH BAY HOSPITAL MICRO		1,181	235	17%	1,416
P4 CLINICAL, LLC	21	1,210	184	13%	1,415
CLEVELAND CLINIC MARTIN NORTH HOSPITAL		1,229	184	13%	1,413
PHYSICIANS REGIONAL MEDICAL CENTER - COLLIER BLVD	1	1,062	300	22%	1,363
LOWER KEYS MEDICAL CENTER		1,210	130	10%	1,340
ST VINCENT'S MEDICAL CENTER - SOUTHSIDE		1,307	27	2%	1,334
WALGREENS OAKLAND PARK	2	1,168	148	11%	1,318
BETHESDA HOSPITAL WEST		1,173	145	11%	1,318
QUEST DIAGNOSTICS - MIRAMAR	6	344	950	73%	1,300
BARTOW REGIONAL MEDICAL CENTER	1	1,109	188	14%	1,298
TWIN CITIES HOSPITAL		1,167	119	9%	1,286
PWN HEALTH	4	845	387	31%	1,236
SYNERGY LABORATORIES	5	1,133	98	8%	1,236
CLINICORE		1,112	91	8%	1,203
BMCT Molecular Diagnostics Subsection		971	231	19%	1,202
AVECINA MEDICAL OAKLEAF		758	394	34%	1,152
LAKESIDE MEDICAL CENTER		792	345	30%	1,137
SACRED HEART-EMERALD COAST		937	175	16%	1,112
HIGHLANDS REGIONAL MEDICAL CENTER		908	183	17%	1,091
QUEST DIAGNOSTICS WOOD DALE	3	1,003	78	7%	1,084
GULF BREEZE HOSPITAL LAB	1	943	140	13%	1,084

Data through Aug 23, 2020 verified as of Aug 24, 2020 at 09:25 AM

Data in this report are provisional and subject to change.

Reporting lab	Inconclusive	Negative	Positive	Percent positive	Total
VIKOR SCIENTIFIC	2	606	427	41%	1,035
ORLANDO VA MEDICAL CENTER		857	131	13%	988
LMHS		901	76	8%	977
UNIVERSITY OF MIAMI HOSPITAL & CLINICS	2	893	56	6%	951
PATIENTS CHOICE LABORATORIES		488	452	48%	940
UHEALTH DEERFIELD BEACH/UMSYLVESTER DEERFIELD BEACH LABORATORY	3	874	41	4%	918
ENGLEWOOD COMMUNITY HOSPITAL		839	75	8%	914
BAPTIST EMERGENCY CENTER OAKLEAF		735	155	17%	890
MARINERS HOSPITAL		757	95	11%	852
HOLIDAY CVS LLC		842	6	1%	848
FLORIDA HOSPITAL ORLANDO		745	73	9%	818
ACCESSDX	6	411	395	49%	812
ST VINCENTS CLAY COUNTY		775	26	3%	801
BAPTIST HEALTH EMERGENCY CENTER COUNTRY WALK		648	152	19%	800
PATHNOSTICS		82	685	89%	767
BAPTIST EMERGENCY CENTER CLAY		660	98	13%	758
AVENTUS BIOLABS	1	382	368	49%	751
CAPSTONE HEALTHCARE		469	241	34%	710
LABCORP	1	382	319	45%	702
JACKSON HOSPITAL CLINICAL LABORATORY		600	85	12%	685
MINUTECLINIC LLC #3703		570	67	11%	637
LABCORP RTP	3	64	548	89%	615
ADVANCE MEDICAL OF NAPLES			615	100%	615
NONE		281	325	54%	606
DESOTO MEMORIAL HOSPITAL CLINICAL LABORATORY	3	481	120	20%	604
TAMPA COMMUNITY HOSPITAL		425	172	29%	597
PATIENTS FIRST - MAHAN DRIVE		164	428	72%	592
BARDMOOR LABORATORY	1	517	69	12%	587
AVECINA MEDICAL SOUTHSIDE		350	236	40%	586
VAMC ORLANDO		296	289	49%	585
LAB24 INC	1		582	100%	583
Assurance Scientific Laboratories		451	123	21%	574
EGLIN AIRFORCE BASE LAB		478	92	16%	570
FLORIDA LABORATORY ANALYSIS		344	217	39%	561
NCH HEALTHCARE SYSTEM MICROBIOLOGY LAB		1	556	100%	557
QUEST	3	144	408	74%	555
AVERO DIAGNOSTICS - IRVING		465	84	15%	549
NCH NORTHEAST	3	355	186	34%	544
LEE MEMORIAL HOSPITAL LAB			543	100%	543
UNITED CLINICAL LABORATORY LLC		4	532	99%	536
QUEST DIAGNOSTICS - IRVING	10	332	178	34%	520
PHYSICIANS STAT LAB		136	358	72%	494
HOLY CROSS HOSPITAL LABORATORY		200	485	100%	485
SOUTHEAST ALABAMA MEDICAL CENT		437	43	9%	480
MAVERICK LABS		347	122	26%	469
LUMINUS DIAGNOSTICS		307	146	32%	453
PANCARE OF FLORIDA, INC		001	442	100%	442
			-f74	-00/0	772

Data through Aug 23, 2020 verified as of Aug 24, 2020 at 09:25 AM

Data in this report are provisional and subject to change.

ORLANDO VETERANS AFFAIRS MEDICAL CENTER				positive	Total
		112	296	73%	408
NEW YORK STATE ELR - NORTH SHORE LONG ISLAND JEWISH HEALTH		364	23	6%	387
WALGREENS ORLANDO		349	36	9%	385
DYNIX DIAGNOSTICS		196	188	49%	384
ATLANTIS URGENT CARE		272	110	29%	382
MEDARBOR DIAGNOSTICS		1	377	100%	378
HISTOPATHOLOGY SERVICES, LLC		323	54	14%	377
LAB CORP	1	155	220	59%	376
ASSOCIATED PATHOLOGISTS, LLC		312	64	17%	376
QUEST DIAGNOSTICS NICHOLS INSTITUTE	5	353	17	5%	375
UAB HIGHLANDS LABORATORY		361	3	1%	364
MARTIN MEMORIAL LABORATORY AT ST LUCIE WEST		316	48	13%	364
NEW YORK STATE ELR - NYU HOSPITALS CENTER CLINICAL LABORATORIES		350	12	3%	362
CLARITY LABS		311	49	14%	360
MEMORIAL PEMBROKE 24/7 CARE CENTER		264	93	26%	357
SANTA ROSA MEDICAL CENTER		171	184	52%	355
INFORM DIAGNOSTICS		349	2	1%	351
NORTH FLORIDA PEDIATRICS-TALLAHASSEE		325	25	7%	350
NEW YORK STATE ELR - LENCO MEDICAL LABORATORY		322	13	4%	335
ECCOLAB GROUP	1	75	250	77%	326
CLARITY LAB SOLUTIONS		230	95	29%	325
HOLIDAY CVS LLC DBA CVSPHARMACY #5155		317	4	1%	321
JAY HOSPITAL CLINICAL LABORATORY		240	80	25%	320
DAVITA LABS		290	26	8%	316
ADVENT HEALTH CENTRA CARE: WATERFORD LAKES		248	64	21%	312
NEW YORK STATE ELR - DEPARTMENT OF CLINICAL LABS		301	5	2%	306
ARCPOINT LABS - FORT MYERS		207	86	29%	293
CORE DIAGNOSTIC LABORATORIES LLC		219	73	25%	292
TALLAHASSEE PRIMARY CARE ASSOCIATES		274	9	3%	283
NCF DIAGNOSTICS & DNA TECHNOLOGIES	10	43	226	81%	279
AVECINA MEDICAL JULINGTON		131	147	53%	278
LABCORP TAMPA	1	29	238	89%	268
TENNESSEE DOH - NASHVILLE	2	235	26	10%	263
NITE LITE PEDIATRICS		170	93	35%	263
PHAROS HEALTH		142	119	46%	261
BAPTIST MD ANDERSON CANCER CENTER		257	2	1%	259
THERADOC		150	109	42%	259
VETERANS AFFAIRS MEDICAL CENTER LAB		9	249	97%	258
SUNRISE MEDICAL LABORATORIES		193	62	24%	255
SANFORD REFERENCE LAB		245	9	4%	254
FLO-MEDILAB SERVICES		81	172	68%	253
GENESIS REFERENCE LABORATORIES		1	251	100%	252
EXPRESS GENE MOLECULAR DIAGNOSTIC LABORATORY		2	246	99%	248
UNKNOWN		16	216	93%	232
FLAGLER HOSPITAL	4	18	210	91%	232
STEWARD REFERENCE LABORATORY		101	129	56%	230
ASCEND CLINICAL		224	4	2%	228

Data through Aug 23, 2020 verified as of Aug 24, 2020 at 09:25 AM

Data in this report are provisional and subject to change.

Reporting lab	Inconclusive	Negative	Positive	Percent positive	Total
SMA SPECIALITY MEDICAL LAB		62	160	72%	222
TEMPUS CLINICAL LABORATORY	1	198	22	10%	221
HENDRY REGIONAL MEDICAL CENTER		9	210	96%	219
BIOCERNA LLC	8	156	53	24%	217
HOLMES REGIONAL MEDICAL CENTER		3	214	99%	217
MEDSCAN LABORATORY INC		136	80	37%	216
JAMES A. HALEY VETERANS MICRO LAB			209	100%	209
ST CLOUD REGIONAL MEDICAL CENTER		126	83	40%	209
EUROFINS NTD, LLC		180	28	13%	208
GESSLER CLINIC		1	206	100%	207
CENTRA CARE		35	169	83%	204
ADVENTHEALTH LAB			203	100%	203
MARTIN MEMORIAL MEDICAL CENTER LAB		99	103	51%	202
VAMC WEST PALM LAB		5	196	98%	201
LABTECH DIAGNOSTIC		91	109	55%	200
AMELIA URGENT CARE		77	122	61%	199
BAYA URGENT CARE		3	195	98%	198
PREMIER MEDICAL LABORATORY SERVICES		1	195	99%	196
ARCPOINT LABS OF WEST PALM BEACH			189	100%	189
FLORIDA WOMAN CARE LABORATORY LLC		164	23	12%	187
PATHGROUP LABS LLC		90	96	52%	186
GENESIS MEDICAL LABORATORY MIAMI FL.		78	108	58%	186
MOLECULAR INFECTIOUS DISEASES		181	4	2%	185
BAY PINES VAMC CLINICAL LABORATORY		4	180	98%	184
NCH HEALTHCARE BONITA		122	62	34%	184
QUALITOX LABORATORIES		96	85	47%	181
HOLIDAY CVS LLC DBA CVS PHARMACY #5154		171	5	3%	176
NEW YORK STATE ELR - NEW YORK PRESBYTERIAN HOSPITAL CUMC CLINICAL		162	13	7%	175
C.W. BILL YOUNG VA MEDICAL CENTER		4	165	98%	169
BAYCARE HEALTH SYSTEM		2	165	99%	167
BOCA BIOLISTICS REFERENCE LABORATORY		138	27	16%	165
BIOREFERENCE LABORATORIES		66	98	60%	164
FLORIDA HOSPITAL WAUCHULA		89	74	45%	163
ADVENT HEALTH -TAMPA		74	89	55%	163
NEW YORK STATE ELR - MOUNT SINAI LABORATORY		154	8	5%	162
UAB UNIVERSITY OF ALABAMA HOSPITAL LAB		155	6	4%	161
	4	29	131	82%	160
NEW YORK STATE ELR - NEW YORK HOSPITAL LABORATORIES	1	152	6	4%	159
WUESTHOFF REF LABORATORY		404	159	100%	159
BUREAU OF CLINICAL LABORATORIES		131	28	18%	159
SCIONLAB SERVICES LLC		136	8	6%	144
	1	90	53	37%	143
NEO GENOMICS - FORT MYERS	1	138	4	3%	143
US BIOTEK LABORATORIES		65	128	54%	142
	4	2	138	99%	140
	1	107	31	22%	139
SACRED HEART HOSPITAL ON THE GULF		81	57	41%	138

Data through Aug 23, 2020 verified as of Aug 24, 2020 at 09:25 AM

Data in this report are provisional and subject to change.

Reporting lab	Inconclusive	Negative	Positive	Percent positive	Total
TOM LEE COMMUNITY HEALTH CENTER		6	129	96%	135
IRL MARKET LAB ALACHUA		103	31	23%	134
FLORIDA HOSPITAL HEARTLAND MED CTR LAKE PLACID		89	44	33%	133
EMERGENCY PHYSICIANS MEDICAL CENTER			133	100%	133
INTEGRATED REGIONAL LABORATORIES		119	12	9%	131
ST JUDE CHILDREN'S RESEARCH HOSPITAL		120	11	8%	131
MEMPHIS PATHOLOGY LABORATORY	1	124	5	4%	130
AMERICAN PATHOLOGY PARTNERS		128	1	1%	129
BMHSI-AEL MICROBIOLOGY LABORATORY	2	102	24	19%	128
ARCPOINT LABS OF TAMPA		75	50	40%	125
FAST TRACK URGENT CARE CENTER		1	122	99%	123
LEHIGH REGIONAL MEDICAL CENTER LAB		106	17	14%	123
MACDILL AFB HOSPITAL		107	14	12%	121
VAMC BAY PINES		1	119	99%	120
NEW YORK STATE ELR - ENZO CLINICAL LABS INC		117	1	1%	118
FAST TRACK URGENT CARE CENTER - CARROLLWOOD			117	100%	117
HEALTH FIRST-HOLMES REGIONAL			116	100%	116
PALM BEACH COUNTY HEALTH DEPT LAB		113	2	2%	115
ROSEN MEDICAL CENTER		101	13	11%	114
ALLIED HEALTH FORT PIERCE		112			112
LEON MEDICAL CENTER		7	103	94%	110
NXGEN MDX LLC	1	82	27	25%	110
MEDICAL DIAGNOSTICS LABORATORIES, INC		18	91	83%	109
VAMC GAINESVILLE		2	107	98%	109
UR MEDICINE LABS- CENTRAL LABORATORY		106	2	2%	108
MILLENNIUM LAB SERVICES			107	100%	107
SPARROW HEALTHCARE	2	1	103	97%	106
CURATIVE LABS		2	101	98%	103
MIDWAY SPECIALTY CARE CENTER		47	53	53%	100
VAMC LAKE CITY		51	49	49%	100
PRIVA PATH LABS			99	100%	99
BAPTIST HEALTH SOUTH FLORIDA		4	92	96%	96
BAYFRONT HEALTH BROOKSVILLE			95	100%	95
DIAGNOSTIC SOLUTIONS		3	91	97%	94
FLORIDA CLINICAL LABORATORY-BIOREFERENCE LABORATORIES		43	51	54%	94
USAFSAM/PHE		23	71	76%	94
FLORIDA COMMUNITY HEALTH CENTERS INC			93	100%	93
CENTRACARE		2	88	98%	90
GENETWORKX		15	73	83%	88
MID-FLORIDA PATHOLOGY		55	33	38%	88
ADVENTHEALTH CENTRA CARE OVIEDO		29	58	67%	87
NAVAL HOSPITAL - JACKSONVILLE		1	85	99%	86
STAGEZERO LIFE SCIENCES INC		75	11	13%	86
PACIFIC ANALYTICS			85	100%	85
NEW PLANT CITY FAMILY CARE	1	23	61	72%	85
FULGENT GENETICS	2	57	23	28%	82
SOLARIS DIAGNOSTICS		4	78	95%	82

Data through Aug 23, 2020 verified as of Aug 24, 2020 at 09:25 AM

Data in this report are provisional and subject to change.

Reporting lab	Inconclusive	Negative	Positive	Percent positive	Total
GARCIA CLINICAL LABORATORY		1	79	99%	80
FLORIDA MEDICAL CLINIC		49	30	38%	79
CENTRA CARE – WATERFORD LAKES		32	46	59%	78
AVERO DIAGNOSTICS		53	24	31%	77
AMELIA EXPRESS CARE		5	71	93%	76
AVELLINO LAB USA, INC		73	2	3%	75
ADVENT HEALTH CENTRA CARE LONGWOOD		9	66	88%	75
AURORA DIAGNOSTICS BERNHARDT LABORATORIES PATHOLOGY SERVICE		72	3	4%	75
FISHERMENS HOSPITAL CLINICAL LAB		71	4	5%	75
AMERICAN RESEARCH LABS		4	68	94%	72
MAYO CLINIC LABS - ROCHESTER MAIN CAMPUS		71	1	1%	72
NIGHT LITE PEDIATRICS URGENT CARE		28	44	61%	72
HOLY CROSS HOSPITAL		1	70	99%	71
CENTRAL FLORIDA HEALTH CARE		46	24	34%	70
ADVENT HEALTH CENTRA CARE		13	57	81%	70
Highlands Regional Hospital		63	6	9%	69
HEALTHLINK DIAGNOSTIC LABORATORIES		1	68	99%	69
SEBASTIAN RIVER MEDICAL CENTER		34	35	51%	69
AMMON LABS		58	10	15%	68
QPS, LLC		67	1	1%	68
AEL- MEMPHIS		17	50	75%	67
DYNAMIC MEDICAL USA			67	100%	67
URGENT CARE CURE		31	35	53%	66
MORTON PLANT HOSPITAL			66	100%	66
HOSPITAL FOR SPECIAL SURGERY		65	1	2%	66
USA HEALTH UNIVERSITY HOSPITAL CLINICAL LABORATORY		64	1	2%	65
MINUTECLINIC, LLC DBA MINUTECLINIC #4717		60	3	5%	63
SARAPATH DIAGNOSTICS			62	100%	62
DAVITA LABORATORY SERVICES		48	14	23%	62
THE CENTER FOR URGENT CARE		24	36	60%	60
REFUAH HEALTH CENTER LABORATORY		59			59
FINLAY CLINICAL LABORATORY		24	35	59%	59
GENE BY GENE			59	100%	59
LABORATORY SPECIALISTS OF MICHIGAN		1	58	98%	59
MORTON PLANT HOSPITAL/LAB		1	58	98%	59
LABORATORY CORP OF AMERICA	2	26	29	51%	57
NAVY HOSPITAL			57	100%	57
LABCORP BIRMINGHAM	1	5	50	89%	56
FHMG-FLORIDA HOSPITAL MEDICAL GROUP		51	5	9%	56
VA MEDICAL CENTER		7	48	87%	55
EXACT SCIENCES LABORATORIES, LLC		10	45	82%	55
NEW YORK STATE ELR - WADSWORTH HEALTH CENTER		52	3	5%	55
PROVIDENCE HOSPITAL LABORATORY		52	2	4%	54
COASTAL MED URGENT CARE			54	100%	54
BROWARD HEALTH MEDICAL CENTER		1	53	98%	54
ACCU REFERENCE MEDICAL LAB			54	100%	54
NORTH FLORIDA/SOUTH GEORGA VETERANS HEALTH SYSTEM			54	100%	54

Data through Aug 23, 2020 verified as of Aug 24, 2020 at 09:25 AM

Data in this report are provisional and subject to change.

est Diag Unspecifd OCK, NATION, CHASE, AND SMOLEN FAMILY MEDICINE GEL KIDS PEDIATRICS IVERSITY OF ALABAMA SOUTH URGENT CARE CTOR'S MEMORIAL HOSPITAL RASOTA CO. HEALTH DEPT # 58 LECT LABORATORIES MARION COUNTY, LLC. YCARE LAB TUM LABS LLC TEGRITY LABORATORIES RIBURT FIELD CLINIC LF COAST MOLECULAR LABORATORIES RIBURT FIELD CLINIC LF COAST MOLECULAR LABORATORIES WYORK STATE ELR - EMPIRECITY LABORATORIES THREX MEDICAL CENTER ORELINE PHYSICIAN GROUP LLENIUM PHYSICIANS GROUP DIAGNOSTIX LABORATORY NETWORK INICAL REFERENCE LABORATORY 5TH MEDICAL GROUP FERY WEINZWEIG A PUBLIC HEALTH REFERENCE LABORATORY- PALO ALTO LE MOFFITT CANCER CENTER MICRO	22 34 42 51 34 40 40 40 23 40 23 42 28	19         12         12         12         52         48         11         51         50         46         50         30         50         50         50         30         50	58% 36% 23% 4% 100% 94% 22% 100% 98% 90% 100%	53 53 53 52 51 51 51 51 51 51 50
GEL KIDS PEDIATRICS IVERSITY OF ALABAMA SOUTH URGENT CARE SOUTH URGENT CARE CTOR'S MEMORIAL HOSPITAL RASOTA CO. HEALTH DEPT # 58 LECT LABORATORIES MARION COUNTY, LLC. YCARE LAB LECT LABORATORIES MARION COUNTY, LLC. YCARE LAB TUM LABS LLC TEGRITY LABORATORIES RLBURT FIELD CLINIC LF COAST MOLECULAR LABORATORIES WYORK STATE ELR - EMPIRECITY LABORATORIES THREX MEDICAL CENTER ORELINE PHYSICIAN GROUP LLENIUM PHYSICIANS GROUP DIAGNOSTIX LABORATORY NETWORK INICAL REFERENCE LABORATORY STH MEDICAL GROUP FFERY WEINZWEIG A PUBLIC HEALTH REFERENCE LABORATORY- PALO ALTO LE MOFFITT CANCER CENTER MICRO	4: 5: 40 : : : : : : : : : : : : : : : : : :	L 12 52 3 48 0 11 51 L 50 5 46 50 3 27 5 35	23% 4% 100% 94% 22% 100% 98% 90% 100%	53 52 51 51 51 51 51 51
IVERSITY OF ALABAMA LSOUTH URGENT CARE CTOR'S MEMORIAL HOSPITAL RASOTA CO. HEALTH DEPT # 58 LECT LABORATORIES MARION COUNTY, LLC. YCARE LAB TUM LABS LLC TEGRITY LABORATORIES RLBURT FIELD CLINIC LF COAST MOLECULAR LABORATORIES W YORK STATE ELR - EMPIRECITY LABORATORIES THREX MEDICAL CENTER ORELINE PHYSICIAN GROUP LLENIUM PHYSICIANS GROUP LLENIUM PHYSICIANS GROUP DIAGNOSTIX LABORATORY NETWORK INICAL REFERENCE LABORATORY 5TH MEDICAL GROUP FFERY WEINZWEIG A PUBLIC HEALTH REFERENCE LABORATORY- PALO ALTO LE MOFFITT CANCER CENTER MICRO	5: 40 23 15 42	L 2 52 3 48 11 51 50 50 46 50 3 27 5 35	4% 100% 94% 22% 100% 98% 90%	53 52 51 51 51 51 51 51
SOUTH URGENT CARE CTOR'S MEMORIAL HOSPITAL RASOTA CO. HEALTH DEPT # 58 LECT LABORATORIES MARION COUNTY, LLC. YCARE LAB TUM LABS LLC TOM LABS LLC TEGRITY LABORATORIES RLBURT FIELD CLINIC LF COAST MOLECULAR LABORATORIES W YORK STATE ELR - EMPIRECITY LABORATORIES THREX MEDICAL CENTER ORELINE PHYSICIAN GROUP LLENIUM PHYSICIANS GROUP LLENIUM PHYSICIANS GROUP STH MEDICAL GROUP THREX LABORATORY NETWORK INICAL REFERENCE LABORATORY STH MEDICAL GROUP	3 40 23 15 42	52 48 48 11 51 50 50 50 50 35 35	100% 94% 22% 100% 98% 90% 100%	52 51 51 51 51 51 51
CTOR'S MEMORIAL HOSPITAL RASOTA CO. HEALTH DEPT # 58 LECT LABORATORIES MARION COUNTY, LLC. YCARE LAB TUM LABS LLC TUM LABS LLC TEGRITY LABORATORIES RLBURT FIELD CLINIC LF COAST MOLECULAR LABORATORIES W YORK STATE ELR - EMPIRECITY LABORATORIES W YORK STATE ELR - EMPIRECITY LABORATORIES THREX MEDICAL CENTER ORELINE PHYSICIAN GROUP LLENIUM PHYSICIANS GROUP LLENIUM PHYSICIANS GROUP DIAGNOSTIX LABORATORY NETWORK INICAL REFERENCE LABORATORY 5TH MEDICAL GROUP FFERY WEINZWEIG A PUBLIC HEALTH REFERENCE LABORATORY- PALO ALTO	40 	3       48         0       11         51       51         50       46         50       50         3       27         5       35	94% 22% 100% 98% 90% 100%	51 51 51 51 51
RASOTA CO. HEALTH DEPT # 58 LECT LABORATORIES MARION COUNTY, LLC. YCARE LAB TUM LABS LLC TEGRITY LABORATORIES RLBURT FIELD CLINIC LF COAST MOLECULAR LABORATORIES W YORK STATE ELR - EMPIRECITY LABORATORIES THREX MEDICAL CENTER ORELINE PHYSICIAN GROUP LLENIUM PHYSICIANS GROUP DIAGNOSTIX LABORATORY NETWORK INICAL REFERENCE LABORATORY 5TH MEDICAL GROUP FFERY WEINZWEIG A PUBLIC HEALTH REFERENCE LABORATORY- PALO ALTO	40 	11         51         50         46         50         30         27         50         35	22% 100% 98% 90% 100%	51 51 51 51
LECT LABORATORIES MARION COUNTY, LLC. YCARE LAB TUM LABS LLC TEGRITY LABORATORIES RLBURT FIELD CLINIC LF COAST MOLECULAR LABORATORIES W YORK STATE ELR - EMPIRECITY LABORATORIES THREX MEDICAL CENTER ORELINE PHYSICIAN GROUP LLENIUM PHYSICIANS GROUP DIAGNOSTIX LABORATORY NETWORK INICAL REFERENCE LABORATORY STH MEDICAL GROUP FFERY WEINZWEIG A PUBLIC HEALTH REFERENCE LABORATORY- PALO ALTO	23 15 42	51 50 50 46 50 30 27 50 35	100% 98% 90% 100%	51 51 51
YCARE LAB TUM LABS LLC TEGRITY LABORATORIES RLBURT FIELD CLINIC LF COAST MOLECULAR LABORATORIES W YORK STATE ELR - EMPIRECITY LABORATORIES W YORK STATE ELR - EMPIRECITY LABORATORIES THREX MEDICAL CENTER ORELINE PHYSICIAN GROUP LLENIUM PHYSICIANS GROUP DIAGNOSTIX LABORATORY NETWORK INICAL REFERENCE LABORATORY STH MEDICAL GROUP FFERY WEINZWEIG A PUBLIC HEALTH REFERENCE LABORATORY- PALO ALTO	5 23 15 42	L 50 5 46 50 8 27 5 35	98% 90% 100%	51 51
TUM LABS LLC TEGRITY LABORATORIES RLBURT FIELD CLINIC LF COAST MOLECULAR LABORATORIES W YORK STATE ELR - EMPIRECITY LABORATORIES THREX MEDICAL CENTER ORELINE PHYSICIAN GROUP LLENIUM PHYSICIANS GROUP DIAGNOSTIX LABORATORY NETWORK INICAL REFERENCE LABORATORY 5TH MEDICAL GROUP 5TH MEDICAL GROUP	5 23 15 42	46       50       3     27       5     35	90% 100%	51
EGRITY LABORATORIES RLBURT FIELD CLINIC LLF COAST MOLECULAR LABORATORIES W YORK STATE ELR - EMPIRECITY LABORATORIES THREX MEDICAL CENTER ORELINE PHYSICIAN GROUP LLENIUM PHYSICIANS GROUP DIAGNOSTIX LABORATORY NETWORK INICAL REFERENCE LABORATORY STH MEDICAL GROUP FFERY WEINZWEIG A PUBLIC HEALTH REFERENCE LABORATORY- PALO ALTO LE MOFFITT CANCER CENTER MICRO	23 15 42	50 3 27 5 35	100%	
RLBURT FIELD CLINIC LF COAST MOLECULAR LABORATORIES W YORK STATE ELR - EMPIRECITY LABORATORIES THREX MEDICAL CENTER ORELINE PHYSICIAN GROUP LLENIUM PHYSICIANS GROUP DIAGNOSTIX LABORATORY NETWORK INICAL REFERENCE LABORATORY 5TH MEDICAL GROUP FFERY WEINZWEIG A PUBLIC HEALTH REFERENCE LABORATORY- PALO ALTO LEE MOFFITT CANCER CENTER MICRO	15 42	3     27       5     35		FO
LF COAST MOLECULAR LABORATORIES W YORK STATE ELR - EMPIRECITY LABORATORIES THREX MEDICAL CENTER ORELINE PHYSICIAN GROUP LLENIUM PHYSICIANS GROUP DIAGNOSTIX LABORATORY NETWORK INICAL REFERENCE LABORATORY 5TH MEDICAL GROUP FFERY WEINZWEIG A PUBLIC HEALTH REFERENCE LABORATORY- PALO ALTO	15 42	5 35	54%	50
W YORK STATE ELR - EMPIRECITY LABORATORIES THREX MEDICAL CENTER ORELINE PHYSICIAN GROUP LLENIUM PHYSICIANS GROUP DIAGNOSTIX LABORATORY NETWORK INICAL REFERENCE LABORATORY 5TH MEDICAL GROUP FFERY WEINZWEIG A PUBLIC HEALTH REFERENCE LABORATORY- PALO ALTO LEE MOFFITT CANCER CENTER MICRO	42			50
THREX MEDICAL CENTER ORELINE PHYSICIAN GROUP LLENIUM PHYSICIANS GROUP DIAGNOSTIX LABORATORY NETWORK INICAL REFERENCE LABORATORY 5TH MEDICAL GROUP FFERY WEINZWEIG A PUBLIC HEALTH REFERENCE LABORATORY- PALO ALTO LEE MOFFITT CANCER CENTER MICRO		· · ·	70%	50
ORELINE PHYSICIAN GROUP LLENIUM PHYSICIANS GROUP DIAGNOSTIX LABORATORY NETWORK INICAL REFERENCE LABORATORY 5TH MEDICAL GROUP FFERY WEINZWEIG A PUBLIC HEALTH REFERENCE LABORATORY- PALO ALTO LEE MOFFITT CANCER CENTER MICRO	28	2 8	16%	50
LLENIUM PHYSICIANS GROUP DIAGNOSTIX LABORATORY NETWORK INICAL REFERENCE LABORATORY 5TH MEDICAL GROUP FFERY WEINZWEIG A PUBLIC HEALTH REFERENCE LABORATORY- PALO ALTO LEE MOFFITT CANCER CENTER MICRO		3 21	43%	49
DIAGNOSTIX LABORATORY NETWORK INICAL REFERENCE LABORATORY 5TH MEDICAL GROUP FERY WEINZWEIG A PUBLIC HEALTH REFERENCE LABORATORY- PALO ALTO LEE MOFFITT CANCER CENTER MICRO		49	100%	49
INICAL REFERENCE LABORATORY 5TH MEDICAL GROUP FERY WEINZWEIG A PUBLIC HEALTH REFERENCE LABORATORY- PALO ALTO LEE MOFFITT CANCER CENTER MICRO		49	100%	49
5TH MEDICAL GROUP FERY WEINZWEIG A PUBLIC HEALTH REFERENCE LABORATORY- PALO ALTO LEE MOFFITT CANCER CENTER MICRO		L 48	98%	49
FERY WEINZWEIG A PUBLIC HEALTH REFERENCE LABORATORY- PALO ALTO LEE MOFFITT CANCER CENTER MICRO	45	5 4	8%	49
A PUBLIC HEALTH REFERENCE LABORATORY- PALO ALTO LEE MOFFITT CANCER CENTER MICRO		48	100%	48
EE MOFFITT CANCER CENTER MICRO	-	L 46	98%	47
	27	z 20	43%	47
	46	6		46
	-	L 44	98%	45
LDWIN PEDIATRICS	37	<sup>7</sup> 8	18%	45
NI ER ADULT AND PEDIATRIC URGENT CARE	39	) 6	13%	45
ST MANATEE FAMILY	1	44	98%	45
GEN MDX	18	3 26	59%	44
KNOWN - BAD FACILITY CODE	Ę	5 39	89%	44
EST TAMPA (NEW YORK ELR)	34	10	23%	44
B CORP TAMPA		44	100%	44
Y MEDICAL CENTER SACRED HEART HEALTH SYSTEM	17	27	61%	44
EST DIAGNOSTICS-N ST PETERSBURG-5TH		43	100%	43
VENTHEALTH CENTRA CARE		43	100%	43
S LABORATORY		L 42	98%	43
P-UNIPATH, LLC	42		2%	43
ADITION MEDICAL CENTER LABORATORY	20		53%	43
YFRONT HEALTH ER PINELLAS PARK	19		56%	43
DBILE INFIRMARY MED CENTER PATH LAB	37		12%	42
RTH FLORIDA PEDIATRICS-LAKE CITY		42	100%	42
W YORK STATE ELR - MONTEFIORE MEDICAL CENTER LABORATORIES - MOSES	34		17%	41
DRIDA HOSPITAL NEW SMYRNA		4 37	90%	41
PARTMENT OF VETERANS AFFAIRS JAMES A. HALEY VETERANS HOSPITAL		41	100%	41
RTH OKALOOSA MEDICAL CENTER	14		66%	41
B CORP RTP		2 38	93%	41
IA SPECIALTY MEDICAL LAB		L 40	98%	41
AMI VA HEALTHCARE SYSTEM	-	40	100%	41

Data through Aug 23, 2020 verified as of Aug 24, 2020 at 09:25 AM

Data in this report are provisional and subject to change.

EGLIN REGIONAL MEDICAL CENTER RCA LABORATORY SERVICES NEW YORK ELR				positive	
		4	36	90%	40
		10	30	75%	40
MY CLINICAL LAB			40	100%	40
AMERICAN FAMILY PACE		9	30	77%	39
LIFEBRITE	1	5	33	85%	39
NEW YORK STATE ELR - KALEIDA HEALTH CENTER FOR LABORATORY		35	4	10%	39
QUEST INFECTIOUS DISEASE	1	33	4	11%	38
ST VINCENT'S BIRMINGHAM LABORATORY		37	1	3%	38
GENPATH			37	100%	37
ORLANDO HEALTH EMERGENCY DEPARTMENT		32	4	11%	36
GENESIS DIAGNOSTICS			36	100%	36
BAYFRONT		21	15	42%	36
CAREMOUNT MEDICAL - PATHOLOGY		36			36
HEALTH FIRST-PALM BAY		1	35	97%	36
IRL		4	31	89%	35
DEVANSH LAB WERKS INC		26	9	26%	35
ST. CLOUD MEDICAL GROUP		35			35
MEDICAL DIAGNOSTIC LAB		1	34	97%	35
LAB PLUS, LLC AT SAINT THOMAS WEST HOSPITAL		26	9	26%	35
CAPITAL REGIONAL MEDICAL CENTER		2	33	94%	35
GRAVITY DIAGNOSTICS, LLC		12	22	65%	34
NEW YORK STATE ELR - QUEST DIAGNOSTICS NICHOLS		32	2	6%	34
HUNTSVILLE HOSPITAL LABORATORY		26	8	24%	34
UNIVERSITY HEALTH SYSTEM INC		30	4	12%	34
ADVENTHEALTH CENTRA CARE SANFORD		11	23	68%	34
DESOTO MEMORIAL HOSPITAL LAB			33	100%	33
EXPERTUS LABORATORIES INC		12	21	64%	33
CITRUS MEMORIAL HEALTH SYSTEM LAB		2	31	94%	33
CHILDREN'S HOSPITAL OF ALABAMA		33			33
VENICE REGIONAL MEDICAL LAB SERVICES			32	100%	32
QUEST DIAGNOSTICS-VERO BEACH-37TH ST		31			31
ST. MARYS MEDICAL CENTER		1	30	97%	31
CLINICAL RESEARCH SEQUENCING PLATFORM			31	100%	31
CAPE CANAVERAL HOSPITAL			31	100%	31
LABFIRST - DEPARTMENT OF PATHOLOGY		30	1	3%	31
NEW YORK STATE ELR - WHITE PLAINS HOSPTIAL CENTER LAB		31			31
QUEST DIAGNOSTICS NICHOLS INSTITUTE- LPP		3	27	90%	30
GENESIS LABORATORY MANAGEMENT		3	27	90%	30
GRAVITY DIAGNOSTICS		17	13	43%	30
ASSOCIATED CLINICAL LABORATORIES		29	1	3%	30
FINLAY CLINICAL LABORATORY INC		26	4	13%	30
NEW YORK STATE ELR - NEWYORK-PRESBYTERIAN/QUEENS DIAGNOSTIC		28	1	3%	29
ALLIANCE OF PHYSICIANS AGAINST COVID-19		20	29	100%	29
PALM BAY HOSPITAL		1	23	97%	29
NEXT MOLECULAR ANALYTICS		1	28	97%	29
SANFORD LABORATORIES		25	4	14%	29
LABCORP OF AMERICA		15	14	48%	29

Data through Aug 23, 2020 verified as of Aug 24, 2020 at 09:25 AM

Data in this report are provisional and subject to change.

Reporting lab	Inconclusive	Negative	Positive	Percent positive	Total
KENDALL REGIONAL MEDICAL CENTER LAB	3		26	90%	29
SMA LAB		4	25	86%	29
P4CLINICAL	3	2	24	83%	29
DICKERT		26	3	10%	29
INTERLAB		1	27	96%	28
DOH-WEST PALM BEACH BRANCH LABORATORY			28	100%	28
RDX BIOSCIENCE,			28	100%	28
QUEST DIAGNOSTIC INC	1	3	24	86%	28
ADVENTHEALTH CENTRA CARE WESLEY CHAPEL			28	100%	28
QUEST DIAGNOSTICS INC.			27	100%	27
INTERNAL LAB		24	3	11%	27
CDC		17	9	35%	26
QDX PATHOLOGY SERVICES		16	10	38%	26
SUNCOAST LABS			26	100%	26
SOFT CELL LABORATORIES		24	1	4%	25
ST. ANTHONY'S HOSPITAL			25	100%	25
LAB			25	100%	25
FHMG_CTR FOR SENIOR HEALTH		22	3	12%	25
WUESTHOFF MEMORIAL HOSPITAL			25	100%	25
NEW YORK STATE ELR - STONY BROOK UNIVERSITY MEDICAL CENTER		21	3	13%	24
DIAGNOSTIC LABORATORY OF OKLAHOMA		22	2	8%	24
NEW YORK STATE ELR - CATHOLIC HEALTH SYSTEM DEPT LABORATORY		24			24
PRIDE DIAGNOSTICS		20	3	13%	23
FIRST CHOICE URGENT CARE			23	100%	23
AVENTIS BIO-SERVICES CTL		23			23
MINUTECLINIC DIAGNOSTIC OF RHODE ISLAND, LLC #729		22	1	4%	23
POPLAR HEALTHCARE PLLC	1	10	12	52%	23
LABORATORY DYNAMICS		20	3	13%	23
ST. JOSEPH'S HOSPITAL NORTH			22	100%	22
VIERA HOSPITAL			22	100%	22
EGL GENETIC DIAGNOSTICS		1	21	95%	22
CAYUGA MEDICAL CENTER AT ITHACA		19	3	14%	22
MOLECULAR DIAGNOSTICS		1	21	95%	22
CVS PHARMACY NO 7881		22			22
PENNSYLVANIA DEPT OF HEALTH		19	3	14%	22
HEALTH FIRST CAPE CANAVERAL HOSPITAL			21	100%	21
TRUGENX			21	100%	21
MINUTECLINIC DIAGNOSTIC OF MICHIGAN, PC #8029		21			21
BROWARD HEALTH CORAL SPRINGS EPIDEMIOLOGY DEPT			21	100%	21
MIAMI BEACH COMMUNITY HEALTH CENTER			21	100%	21
NEW YORK STATE ELR - UNIVERSITY HOSPITAL, STONY BROOK SOUTHAMPTON		21			21
IPSUM DIAGNOSTICS			21	100%	21
ELLENTON URGENT CARE			21	100%	21
PATRICK AIR FORCE BASE		1	20	95%	21
NORTH FLORIDA PEDIATRICS		1	20	95%	21
ST. CLOUD HOSPITAL		20			20
OUT OF STATE		14	6	30%	20

Data through Aug 23, 2020 verified as of Aug 24, 2020 at 09:25 AM

Data in this report are provisional and subject to change.

Reporting lab	Inconclusive	Negative	Positive	Percent positive	Total
WUESTHOFF MEDICAL CENTER-MELBOURNE			20	100%	20
MOLECULAR TESTING LABS			20	100%	20
ASSOCIATED PATHOLOGISTS		16	4	20%	20
CENTRA CARE CONWAY			20	100%	20
PARRISH MEDICAL CENTER		1	19	95%	20
ADVENT HEALTH CENTRA CARE PALM COAST			20	100%	20
LECONTE MEDICAL CENTER LAB		15	4	21%	19
ADVENT HEALTH FISH MEMORIAL		2	17	89%	19
AHSE ROP		19			19
MINI ER AND URGENT CARE		1	18	95%	19
VA		15	4	21%	19
VAMC			19	100%	19
MAYO CLINIC LABS - ROCHESTER SUPERIOR DRIVE		2	17	89%	19
BAYFRONT HEALTH SPRING HILL		1	18	95%	19
SUNQUEST		2	17	89%	19
INTEGRATED REGIONAL LABORATORIES - LARGO			19	100%	19
MED HEALTH SERVICES		18	1	5%	19
HEALTH FIRST-VIERA HOSPITAL			18	100%	18
AMERICA FAMILY CARE		8	10	56%	18
PALO ALTO VA MEDICAL CENTER		1	17	94%	18
INTERCOASTAL MEDICAL GROUP			18	100%	18
DOC SMILEY'S URGENT CARE		1	17	94%	18
NEW YORK STATE ELR - WILSON MEMORIAL REGIONAL MEDICAL CENTER		17	1	6%	18
AMELIA MEDICAL CARE			18	100%	18
STONE WASH CLINICAL LABORATORIES		2	16	89%	18
JACKSON HEALTH SYSTEM			18	100%	18
DOCTORS MEMORIAL HOSPITAL		8	10	56%	18
BENTON PEDIATRICS INC		12	6	33%	18
NEW YORK STATE ELR - WESTCHESTER MEDICAL CENTER		18			18
NIGHT LITE PEDIATRICS WINTER GARDEN		9	9	50%	18
FHMG LAKE MARY PEDS		16	1	6%	17
NEW YORK STATE ELR - QUEST DIAGNOSTICS INCORPORATED		14	3	18%	17
CLEVELAND CLINIC FOUNDATION		9	8	47%	17
XPRESS WELLNESS URGENT CARE			17	100%	17
PROTEUS MOLECULAR AND CLINICAL LAB		11	6	35%	17
ST FRANCIS HOSPITAL		14	3	18%	17
INTEGRITY LABORATORIES, LLC		5	12	71%	17
MADISON CORE LABORATORIES		16	1	6%	17
AMERICAN HEALTH ASSOCIATES OF TAMPA		2	15	88%	17
WATSON CLINIC LLP SOUTH			17	100%	17
NEW YORK STATE ELR - BROOKDALE UNIVERSITY HOSPITAL		16	1	6%	17
TPCA CLINICAL LABORATORIES		14	3	18%	17
SUNTREE INTERNAL MEDICINE		16	-		16
LABCORP INC		3	13	81%	16
ADVENTHEALTH PALM COAST		-	16	100%	16
RUSKIN HEALTH CENTER			16	100%	16
CONNECTICUT DEPARTMENT OF HEALTH		14	2	13%	16
		74	2	-070	10

Data through Aug 23, 2020 verified as of Aug 24, 2020 at 09:25 AM

Data in this report are provisional and subject to change.

Reporting lab	Inconclusive	Negative	Positive	Percent positive	Total
SEVEN RIVERS REGIONAL MEDICAL CENTER		4	12	75%	16
LABCORP - CLEARWATER		3	13	81%	16
PRECISION HEALTH SOLUTIONS LAB			16	100%	16
TGH		1	15	94%	16
QUEST DIAGNOSTICS NICHOLS INSTITUTE - SJC (LPP)		11	5	31%	16
MAGNOLIA DIAGNOSTIC			15	100%	15
NORTH SHORE UNIVERSITY HOSPITAL LABORATORY		14	1	7%	15
EAST ALABAMA MEDICAL CENTER LABORATORY		11	4	27%	15
NEW YORK STATE ELR - LENOX HILL HOSPITAL		13	2	13%	15
FLORIDA DEPARTMENT OF HEALTH		10	5	33%	15
JAMES A. HALEY VETERANS' HOSPITAL			15	100%	15
DIATHERIX		13	2	13%	15
NEW YORK STATE ELR - ROCHESTER GENERAL HOSPITAL LABORATORY		14	1	7%	15
COASTAL LABORATORIES		3	12	80%	15
TIDE LABORATORIES		4	11	73%	15
CLINICAL PATHOLOGY LABS		1	14	93%	15
QUEST DIAGNOSTICS INCORPORATED			15	100%	15
QUESTDIAGNOSTICS INCORPORATED		1	14	93%	15
PARK WEST MEDICAL CENTER		14	1	7%	15
PATHGROUP			14	100%	14
LABORATORY OF FLORIDA			14	100%	14
SEMINOLE COUNTY HEALTH DEPARTMENT		13	1	7%	14
GOLDEN GATE FAMILY CLINIC			14	100%	14
BAYFRONT HEALTH PORT CHARLOTTE			14	100%	14
MILLENNIUM PHYSICIAN GROUP LCC			14	100%	14
HEALTH CENTRAL HOSPITAL			14	100%	14
POARCH BANC CREEK INDIANS TRIBAL HEALTH DEPARTMENT			14	100%	14
WHITE WILSON MEDICAL CENTER CLINIC			14	100%	14
MEDCOMP SCIENCES			14	100%	14
MINUTECLINIC DIAGNOSTIC OF RHODE ISLAND, LLC #1544		13			13
REDITUS LABORATORIES			13	100%	13
NEW YORK STATE ELR - ERIE COUNTY MEDICAL CTR CLINICAL LABS		13			13
TALLAHASSEE PRIMARY CARE ASSOC, PA		12	1	8%	13
ADVENTHEALTH CENTRA CARE CARROLLWOOD			13	100%	13
BAPTIST SOUTH MEDICAL CENTER		2	11	85%	13
TYNDALL AFB			13	100%	13
XERA MED RESEARCH			13	100%	13
SOUTHEAST FAMILY HEALTHCARE CENTER			13	100%	13
DEPARTMENT OF VETERANS AFFAIRS MEDICAL CENTER			13	100%	13
NEW YORK STATE ELR - BRONX LEBANON HOSPITAL-MEDICAL CENTER		12	1	8%	13
ORLANDO HEALTH		2	11	85%	13
TEN HEALTHCARE		2	10	83%	12
TOTAL RENAL LABORATORIES INC		7	5	42%	12
ADVANCED URGENT CARE		10	2	17%	12
LAKE CITY VETERANS HOSPITAL			12	100%	12
DOH		1	11	92%	12
PPD		9	3	25%	12

Data through Aug 23, 2020 verified as of Aug 24, 2020 at 09:25 AM

Data in this report are provisional and subject to change.

Reporting lab	Inconclusive	Negative	Positive	Percent positive	Total
BROWARD DIALYSIS			12	100%	12
CONSOLIDATED LAB SERVICES		8	4	33%	12
ST VINCENTS MEDICAL CENTER RIVERSIDE NURSING		1	11	92%	12
LEON CHD		12			12
NADAL PEDIATRICS - VICTORIA STREET (3385)			12	100%	12
NEW YORK STATE ELR - SARATOGA HOSPITAL LABORATORY		11	1	8%	12
UVMMC MICROBIOLOGY		12			12
ADVENTHEALTH MEDICAL GROUP		10	2	17%	12
FLORIDA DEPT OF HEALTH		4	8	67%	12
FLORIDA STATE HOSPITAL			12	100%	12
FUNGAL REFERENCE LABORATORY		11			11
WESTPAC LABS		1	10	91%	11
UPMC CHAUTAUQUA AT WCA LABORATORY		11			11
MINUTE CLINIC INCORPORATE		10	1	9%	11
SELECT REFERENCE LABORATORIES, LLC			11	100%	11
DELRAY MEDICAL CENTER LAB			11	100%	11
SUNCOAST COMMUNITY HEALTH CENTERS PEDIATRICS		6	5	45%	11
ALLIANCE PEDIATRICS			11	100%	11
AMERICAN ESOTERIC LABORATORIES			11	100%	11
FLORIDA COMMUNITY HEALTH CENTER OF ST. LUCIE			11	100%	11
BOND CLINIC			11	100%	11
ESCAMBIA COMMUNITY CLINIC			11	100%	11
EMPIRE CITY LABORATORIES INC		1	10	91%	11
ACHS		2	9	82%	11
BAYCARE OUTREACH LABORATORY SERVICES		1	10	91%	11
PALM BEACH PATHOLOGY		9	2	18%	11
INDIAN RIVER MEDICAL CENTER		11			11
SHELBY COUNTY HEALTH CARE CORPORATION		8	3	27%	11
LAB INTERMARKET FACILITY LAB			11	100%	11
HIGHLANDS MEDICAL CENTER		10			10
VENICE REGIONAL MEDICAL CENTER			10	100%	10
MEDICAL LABORATORY DIAGNOSTICS			10	100%	10
PENSACOLA PEDIATRICS		3	7	70%	10
NEW JERSEY DEPARTMENT OF HEALTH COMMUNICABLE DISEASE SERVICE		3	7	70%	10
LABCORP - MIAMI		4	6	60%	10
JACKSON NORTH MEDICAL CENTER		1	9	90%	10
PARKWEST MEDICAL CENTER		9	1	10%	10
BioReference Laboratories, Inc			10	100%	10
PERSONALIZED GENETIC TESTING			10	100%	10
KEY PRIMARY CASE			10	100%	10
BROWARD HEALTH CARE			10	100%	10
DYNAMIC DNA LAB		1	9	90%	10
CENTRA CARE – SOUTH ORANGE		6	4	40%	10
PROMEDICA LABORITORIES		9	1	10%	10
LAKE BALDWIN CBOC		9	1	10%	10
NEW YORK STATE ELR - NEW YORK CITY DEPARTMENT OF HEALTH & MENTAL		9	1	10%	10
PHYSICIANS STAT			10	100%	10

Data through Aug 23, 2020 verified as of Aug 24, 2020 at 09:25 AM

Data in this report are provisional and subject to change.

Reporting lab	Inconclusive	Negative	Positive	Percent positive	Total
NEW YORK STATE ELR - CATHOLIC HEALTH SERVICES REGIONAL LABORATORY		8	2	20%	10
CORE LABORATORY		1	9	90%	10
DOCTORS MEMORIAL FAMILY MEDICINE			10	100%	10
CVS PHARMACY, INC DBA CVS/PHARMACY #5685		10			10
ACADIAN DIAGNOSTIC LABORATORIES		8	1	11%	9
CENTRA CARE – SAND LAKE			9	100%	9
NEW YORK STATE ELR - LOURDES HOSPITAL INC		9			9
TREE HOUSE PEDIATRICS		9			9
INTERLACHEN PEDIATRICS		6	3	33%	9
NEW YORK STATE ELR - VASSAR BROTHERS MEDICAL CENTER LABORATORY		9			9
NEW YORK STATE ELR - GOOD SAMARITAN HOSPITAL LABORATORY		9			9
GENEDX		6	3	33%	9
KEYS MEDICAL GROUP			9	100%	9
HUNTINGTON HOSPITAL LABORATORY		8	1	11%	9
ADVENTHEALTH ZEPHYRHILLS			9	100%	9
Diatherix Laboratories, LLC		3	6	67%	9
ADVENT HEALTH SEBRING			9	100%	9
BAY PINES VA		1	8	89%	9
BAY CARE OCCUPATIONAL CLINIC			9	100%	9
MICHIGAN DEPARTMENT OF HEALTH AND HUMAN SERVICES			9	100%	9
FLORIDA HOSPITAL LABS			9	100%	9
ST. JOSEPH HOSPITAL AND HEALTH CARE INC.			8	100%	8
NEW YORK STATE ELR - ST PETER'S BENDER LABORATORY		8			8
BRANCH MEDICAL CLINIC			8	100%	8
ST VINCENT'S EAST LABORATORY		7	1	13%	8
X-GENE MOLECULAR LABS		1	7	88%	8
BAYONET POINT MEDICAL CENTER			8	100%	8
UMHC/SYLVESTER AT KENDALL		1	7	88%	8
LEE MEMORIAL HEALTH PARK LAB			8	100%	8
STATE LAB		1	7	88%	8
THE COMMONWEALTH OF MASSACHUSETTS			8	100%	8
NEIGHBORHOOD MEDICAL CENTER		8			8
WOLFSON (USE BAPTIST)			8	100%	8
SPORTS DRUG TESTING LABORATORY			8	100%	8
SYLVESTER AT PLANTATION LABORATORY		7	1	13%	8
BAYCARE LABORATORIES			8	100%	8
NORTH CAROLINA DEPARTMENT OF HEALTH & HUMAN SERVICES			8	100%	8
NEW YORK STATE ELR - NORTH CENTRAL BRONX HOSP		7	1	13%	8
AFC URGENT CARE			8	100%	8
COMMUNITY HEALTH CENTER		2	6	75%	8
ABBOTT			8	100%	8
PRATTVILLE BAPTIST HOSPITAL		7	1	13%	8
DOCTOR'S IN HOUSE LAB			8	100%	8
GENEUS DIAGNOSTICS			8	100%	8
ADVENTHEALTH CENTRA CARE LAKE MARY		2	6	75%	8
NEW YORK STATE ELR - JAMES J PETERS VA MEDICAL CENTER		6	2	25%	8
PECONIC BAY MEDICAL CENTER LABORATORY		6	1	14%	7

Data through Aug 23, 2020 verified as of Aug 24, 2020 at 09:25 AM

Data in this report are provisional and subject to change.

Reporting lab	Inconclusive	Negative	Positive	Percent positive	Total
WATSON CLINIC LLP MAIN			7	100%	7
SOUTHEAST ALABAMA MEDICAL CENTER			7	100%	7
NEW YORK STATE ELR - LABORATORY ALLIANCE OF CENTRAL NEW		7			7
LONGLEAF DIAGNOSTIC LABORATORIES		2	5	71%	7
NORTHWELL HEALTH PLAINVIEW HOSPITAL LABORATORY		5	2	29%	7
NORTH BAY HOSPITAL			7	100%	7
BOZEMAN HEALTH DEACONESS HOSPITAL		4	3	43%	7
CENTRA CARE-LBV			7	100%	7
ARCHBOLD MEMORIAL HOSPITAL/LAB		3	4	57%	7
NORTHWEST FLORIDA COMMUNITY HOSPITAL		1	6	86%	7
UNIVERSITY HOSPITAL - STONY BROOK EASTERN		7			7
FLORIDA DEPARTMENT OF HEALTH IN HILLSBOROUGH COUNTY			7	100%	7
BIOFIRE			7	100%	7
COMMUNITY HEALTH NORTHWEST FLORIDA			7	100%	7
ORMOND BEACH CENTRA CARE			7	100%	7
NEW YORK STATE ELR - HUDSON VALLEY HOSPITAL CENTER LABORATORY		6	1	14%	7
MHHS All Lab Subsection		7			7
NEW YORK PRESBYTERIAN - ALLEN HOSPITAL		7			7
CANTON-POTSDAM HOSPITAL LABORATORY		7			7
ROCKLEDGE			7	100%	7
HEALTHMARK REGIONAL HOSPITAL LAB		3	4	57%	7
FLORIDA DEPARTMENT OF HEALTH IN LAKE COUNTY		3	4	57%	7
NO NAME		5	2	29%	7
CLEVELAND CLINIC			7	100%	7
ST CATHERINE OF SIENA HOSPITAL		7			7
FLORIDA CLINICAL LAB			7	100%	7
NOAH CLINICAL LABORATORY			7	100%	7
COVANCE CENTRAL LABORATORY			6	100%	6
FLORIDA WOMAN CARE LABORATORY			6	100%	6
FLORIDA HOSPITAL KISSIMMEE		4	2	33%	6
LEE MEMORIAL LAB GULF COAST			6	100%	6
ADVENTHEALTH PEDIATRICS/LAKE MARY PEDS		5	1	17%	6
QUOTIENT SCIENCES			6	100%	6
MONTEFIORE NEW ROCHELLE HOSPITAL		6			6
LAB CORP OF AMERICA		2	4	67%	6
MINUTE CLINIC LLC #2216		6			6
BAYCARE MEDICAL GROUP INC			6	100%	6
GENE STREET LABORATORIES, LLC		6			6
LABCORP NEW PORT RICHEY			6	100%	6
HEART OF FLORIDA HMA			6	100%	6
MASSACHUSETTS GENERAL HOSPITAL		1	5	83%	6
LEE COUNTY HEALTH DEPARTMENT		4	2	33%	6
MICHIGAN DEPARTMENT OF COMMUNITY HEALTH		1	5	83%	6
SPECIALITY LABORATORIES,INC		5	1	17%	6
		-	- 6	100%	6
ST ELIZABETH MEDICAL CENTER LABORATORY		6	Ŭ		6
BIOCEPT		Ŭ	6	100%	6
			U	<b>TOO</b> 10	0

Data through Aug 23, 2020 verified as of Aug 24, 2020 at 09:25 AM

Data in this report are provisional and subject to change.

Reporting lab	Inconclusive	Negative	Positive	Percent positive	Total
PATHOGENIUS LABORATORIES		2	4	67%	6
LABCORP BURLINGTON CYTO		5	1	17%	6
TRUE HEALTH DIAGNOSTICS		1	5	83%	6
DOCTOR'S IN HOUSE LABORATORY			6	100%	6
BROOKWOOD BAPTIST MEDICAL CENTER		6			6
ST JOSEPH HOSPITAL		5	1	17%	6
Maury Regional Hospital		4	2	33%	6
ACH			6	100%	6
CREATIVE TESTING SOLUTIONS			6	100%	6
STATEN ISLAND UNIVERSITY HOSPITAL-POUCH		6			6
NEW YORK STATE ELR - JAMAICA HOSPITAL MEDICAL CENTER		6			6
HEALTH CARE LABORATORY SERVICES			6	100%	6
ADVENTHEALTH CENTRA CARE ORMOND BEACH			6	100%	6
LONGWOOD FAMILY PRACTICE		6			6
ARNOT OGDEN MEDICAL CENTER LABORATORY		5			5
LABCORP - NAPLES			5	100%	5
NEW YORK STATE ELR - SOUTHSIDE HOSPITAL NORTHWELL HEALTH LABORATORY		4	1	20%	5
FRANCES WARDE MEDICAL LABORATORY		2	3	60%	5
SANTA ROSA MEDICAL CENTER CLINICAL LAB		2	3	60%	5
THE VILLAGES CLINICAL LAB		4	1	20%	5
UNKNOWN LAB			5	100%	5
MANATEE PEDIATRICS			5	100%	5
COLORADO DEPARTMENT OF PUBLIC HEALTH AND ENVIRONMENT			5	100%	5
CHILDREN'S HOSPITAL OF PHILADELPHIA		5			5
TMH PHYSICIAN PARTNERS - MONTICELLO		5			5
DOH JACKSONVILLE CENTRAL LABORATORY		3	2	40%	5
LAKELAND REGIONAL HEALTH			5	100%	5
ASCENSION ST. VINCENT'S PRIMARY CARE			5	100%	5
TOTAL ACCESS URGENT CARE			5	100%	5
CENTRA CARE – APOPKA			5	100%	5
AEL KNOXVILLE			5	100%	5
UPMC HEALTH SYSTEM		4	1	20%	5
COMMUNITY HEALTH OF SOUTH FLORIDA			5	100%	5
ADVENTHEALTH CENTRA CARE DAYTONA BEACH			5	100%	5
CHEMISYS LABORATORIES			5	100%	5
DCH REGIONAL MEDICAL CENTER LABORATORY		5	-		5
BIOTECH		-	5	100%	5
AIM LABORATORIES			5	100%	5
LABCORP DIAGNOSTICS-MIAMI		2	3	60%	5
XRL SXF REF LAB		5	-	•••	5
LEHIGH VALLEY HOSPITAL		3	2	40%	5
BROWARD COUNTY HEALTH DEPT.		U	5	100%	5
LAWTON CHILES HEALTH CENTER			5	100%	5
DALE MEDICAL CENTER		2	3	60%	5
NICHOLS INSTITUTE QUEST DIAGNOSTICS		2	3	60%	5
BOCA RATON REGIONAL HOSPITAL LAB		2	5	100%	5
			5	100%	5

Data through Aug 23, 2020 verified as of Aug 24, 2020 at 09:25 AM

Data in this report are provisional and subject to change.

Reporting lab	Inconclusive	Negative	Positive	Percent positive	Total
FLOWERS HOSPITAL		1	4	80%	5
Point of Care Testing			5	100%	5
INDIAN RIVER CHD VERO BEACH		4	1	20%	5
Cleveland Clinic Laboratories		1	4	80%	5
JFK MEDICAL CENTER NORTH LAB			5	100%	5
THOMAS JEFFERSON UNIVERSITY HOSPITAL		4			4
SOUTHWESTERN REGIONAL MEDICAL CENTER - TULSA		4			4
DORAL URGENT CARE			4	100%	4
PEDIATRIC HEALTH CARE ALLIANCE			4	100%	4
ADVENTHEALTH CENTRA CARE BRANDON			4	100%	4
AURORA DIAGNOSTICS			4	100%	4
BAPTIST MEDICAL PLAZA AT DORAL URGENT CARE CENTER		4			4
BAPTIST MEDICAL CENTER EAST		2	2	50%	4
WALGREENS NO 09204		4			4
NEWYORK-PRESBYTERIAN/ LAWRENCE HOSPITAL LABORATORY		4			4
STATEN ISLAND UNIVERSITY HOSPITAL		4			4
TA LABCORP TAMPA			4	100%	4
NEW YORK STATE ELR - SAMARITAN HOSPITAL LABORATORY		4			4
DAVITA LABORATORY		4			4
QUEST DIAGNOSTICS- MELBOURNE			4	100%	4
NEW YORK STATE ELR - BROOKLYN HOSPITAL CENTER DOWNTOWN CAMPUS		4			4
HEALTHQUEST LABORATORIES			4	100%	4
METHODIST MEDICAL CENTER		3	1	25%	4
MINUTECLINIC DIAGNOSTIC OF TEXAS, LLC		4			4
QUEST DIAGNOSTIC INC TECHINICAL			4	100%	4
EMERGENCY MEDICAL CENTER			4	100%	4
BEAUMONT LABORATORY			4	100%	4
OKLAHOMA STATE UNIVERSITY DIAGNOSTIC LAB			4	100%	4
DTR LABS		3	1	25%	4
PRECISION LABS LLC		1	3	75%	4
FINLAY C. LABORATORY		3	1	25%	4
EXPRESS TESTING-ONE			4	100%	4
CAPITAL HEALTH PLAN LABORATORIES			4	100%	4
NORTHSHORE UNIVERSITY HEALTHSYSTEM EVANSTON HOSPITAL LAB			4	100%	4
BAY VIEW HEALTHCARE		4			4
ST VINCENT'S CHILTON		3	1	25%	4
INTERMARKET FACILITY			4	100%	4
COVENIENT CARE MEDICAL CLINIC			4	100%	4
ILLINOIS DEPT OF PUBLIC HEALTH LAB - SPRINGFIELD			4	100%	4
FISHERMEN'S HOSPITAL			4	100%	4
AMEERAH LABS			4	100%	4
QUEST DIAGNOSTIC			4	100%	4
LINCOLN MEDICAL AND MENTAL HEALTH CENTER		4			4
GENUS3		1	3	75%	4
STATEN ISLAND UNIVERSITY HOSPITAL SEGUINE AVE		4			4
BAY CARE			4	100%	4
NEW HAMPSHIRE DEPARTMENT OF HEALTH AND HUMAN SERVICES		3	1	25%	4

Data through Aug 23, 2020 verified as of Aug 24, 2020 at 09:25 AM

Data in this report are provisional and subject to change.

Reporting lab	Inconclusive	Negative	Positive	Percent positive	Total
METRO KNOXVILLE HMA		4			4
BIO-REFERENCE LABORATORIES			4	100%	4
MALABAR/ADVENT CENTRA CARE			4	100%	4
GENUS DIAGNOSTICS			4	100%	4
MEDLOGIC, LLC		1	3	75%	4
METROPOLITAN HOSPITAL CENTER		4			4
VA GULF COAST VETERANS HEALTH CARE SYSTEM			4	100%	4
EMERALD COAST URGENT CARE			4	100%	4
IRL MARKET LAB			4	100%	4
MISSOURI DEPARTMENT OF HEALTH AND SENIOR SERVICES			4	100%	4
FLORIDA HOSPITAL		1	3	75%	4
WALGREENS #5317		3			3
WALGREENS #17132		3			3
FAMILY HEALTH CENTERS OF SWF LABS			3	100%	3
CORAL GABLES HOSPITAL			3	100%	3
GULF COAST MEDICAL GROUP			3	100%	3
SOUTH GEORGIA MEDICAL CENTER			3	100%	3
WALGREENS #03413		2	1	33%	3
DOCTORS URGENT CARE			3	100%	3
CENTRA CARE HUNTER'S CREEK			3	100%	3
SUNCOAST URGENT CARE			3	100%	3
TROY REGIONAL MEDICAL CENTER		2	1	33%	3
DOCTOR'S IN-HOUSE LAB/COMMUNITY HEALTH CENTERS OF PINELLAS – PINELLAS P			3	100%	3
INTERMOUNTAIN CENTRAL LAB		1	2	67%	3
ST LUKES HOSPITAL LABORATORY		2	1	33%	3
CENTRA CARE – LAKE NONA		1	2	67%	3
PUBLIC HEALTH LAB		3			3
PENNSYLVANIA DEPARTMENT OF HEALTH BUREAU OF LABORATORIES			3	100%	3
CENTRAL FLORIDA HEALTH CARE INC			3	100%	3
WOODHULL MEDICAL AND MENTAL HEALTH CTR		3			3
EISENHOWER ARMY MEDICAL CENTER			3	100%	3
BARONESS ERLANGER HOSPITAL		3			3
TIMBER RIDGE LABORATORY			3	100%	3
CELAL GUROL ERBAY, MD			3	100%	3
NOVANT HEALTH INPATIENT CARE			3	100%	3
BEEBE MEDICAL CENTER LABORATORY		3			3
PINELLAS COUNTY HEALTH DEPARTMENT		2	1	33%	3
MONTEFIORE ST LUKE'S CORNWALL HOSPITAL		2	1	33%	3
VIRTUA VOORHEES HOSPITAL		3			3
CVS PHARMACY # 10423		3			3
BIODESIX, INC.		3			3
AMERICAN FAMILY CARE- ORANGE BEACH			3	100%	3
JOE DIMAGGIO CHILDREN'S HOSPITAL		1	2	67%	3
ADVENTHEALTH CENTRA CARE CITRUS PARK			3	100%	3
SHELBY BAPTIST MEDICAL CENTER		1	2	67%	3
ACCESS HEALTH CARE		2	1	33%	3
SIGNATURE CARE PFLUGERVILLE			3	100%	3

Data through Aug 23, 2020 verified as of Aug 24, 2020 at 09:25 AM

Data in this report are provisional and subject to change.

PART TRACK URGENT CARE ENVIED - WESTGARE3200%NEW YORK STATE ELR - LONG ISLAND JEWISH MED CTR33ADVEAT HEALT'N NEW SAMMA BEACH33ADVEAT HEALT'N NEW SAMMA BEACH3300%ADVEAT HEALT'N NEW SAMMA BEACH3300%ADVEAT HEALT'N NEW SAMMA BEACH3300%ADVEAT HEALT'N NEW SAMMAN BEACH3300%ALACHUA CONTY HEALTH DEPARTMENT3300%ALACHUA CONTY HEALTH DEPARTMENT3300%ALACHUA CONTY HEALTH DEPARTMENT3300%MARTIAN MEDICAL CENTER3300%NEW YORK STATE ELR - JACOBI MEDICAL CENTER3300%NEW YORK STATE ELR - ORANGE REGIONAL MEDICAL CENTER3300%NEW WEST MORENTLA LERDRATORY YINK BLVDP<	Reporting lab	Inconclusive	Negative	Positive	Percent positive	Total
NEW YORK STATE ELR - LONG ISLAND JEWISH MED CTR3100%ADVENT HERITM REALTH NEW SAMPTAN BEACH3100%CALHOLIN LIBERTY HOSPITAL3100%CALHOLIN LIBERTY HOSPITAL3100%VA OUTPATIENT3100%JACHILA COUNTY HEALTH DEPARTMENT3100%WAREMED1267%NEW YORK STATE ELR - ANORE REGIONAL MEDICAL CENTER LABORATORY3	FAST TRACK URGENT CARE CENTER - WESTCHASE			3	100%	3
ABVENT HEALTH NEW SMYRNA BEACH3100%NORTH BROWARD HOSINTAL DISTINCT HEALTHCARE FOR THE HOMELESS3100%VA OUTRATENT3100%VA OUTRATENT3100%ALACHUA ULEURY HOSITAL1267%MARCHUA COUNTY HEALTH DEPARTMENT312NEW YORK STATE ELR - JACOBI MEDICAL CENTER312MARSHALL MEDICAL CENTER SOUTH LAB3112SAMARTAN MEDICAL CENTER GOLONAL MEDICAL CENTER LABORATORY3111 <td>SSM HEALTH ST LOUIS MICROBIOLOGY LABORATORY</td> <td></td> <td>1</td> <td>2</td> <td>67%</td> <td>3</td>	SSM HEALTH ST LOUIS MICROBIOLOGY LABORATORY		1	2	67%	3
NORTH BROWARD HOSPITAL DISTRICT HEALTHCARE FOR THE HOMELESS3100%CALHOUX LIBERTY HOSPITAL3100%VAUCHAILENTY HOSPITAL3100%AUCHUA COUNTY HEALTH DEPARTMENT3100%MARCHUA COUNTY HEALTH DEPARTMENT3100%NARCHUA MEDICAL CENTER SQUTH LAB2133%NEW YORK STATE ELR - NACOBI MEDICAL CENTER3100%MARCHUA MEDICAL CENTER SQUTH LAB3100%NEW YORK STATE ELR - ORANGE REGIONAL MEDICAL CENTER LABORATORY3100%NEW YORK STATE ELR - ORANGE REGIONAL MEDICAL CENTER LABORATORY3100%NARCHUA LIMETICAL CENTER3100%100%NARCHUA LIMETICAL CENTER3100%100%NARCHUA LIMETICAL CENTER3100%100%NARCHUA LIMETICAL CENTER3100%100%NARCHUA LIMETICAL CENTER3100%100%NARCHUR LIMETICAL CENTER3100%100%NARCHUR LIMETICAL CENTER3100%100%NARCHUR LIMETICAL CENTER3100%100%NARCHUR LIMETICAL CENTER3100%100%NARCHUR LIMETICAL CENTER3100%100%NARCHUR LIMETICAL CENTER NO3100%100%NARCHUR LIMETICAL CENTER NO3100%100%NORTHERN DUTCHESS NOBFITAL RESPIRATORY3100%NORTHERN DUTCHESS NOBFITAL LABORATORY3100%NORTHERN LIMETICAL CENTER NO3100%NORTHERN DUTCHES NOBFITAL310	NEW YORK STATE ELR - LONG ISLAND JEWISH MED CTR		3			3
CALHOUN LIBERTY HOSPITAL3100%VA OUTPATIENT3100%VACUINA COUNTY HEALTH DEPARTMENT32WAKEMED1267%NEW YORK STATE ELR - JACOBI MEDICAL CENTER33NENK YORK STATE ELR - ORANGE REGIONAL MEDICAL CENTER33NENK YORK STATE ELR - ORANGE REGIONAL MEDICAL CENTER3100%SAMARITAN MEDICAL CENTER3100%MARISHALL MEDICAL CENTER3100%DOH-TAMPA BRANCH LABORATORY (MLK BLND)3100%DOH-TAMPA BRANCH LABORATORY (MLK BLND)3100%DOH-TAMPA BRANCH LABORATORY (MLK BLND)3100%LOCORE RATING3100%DOH-TAMPA BRANCH LABORATORY (MLK BLND)3100%LOCORE RATIN3100%DOH-TAMPA BRANCH LABORATORY3100%LOCORE SOLIDATED LABORATORIES3100%LOCORE RATIN3100%LOCORE RATIN3100%LOCORE RATIN3100%DEACONESS HOSPITAL3100%LORANDARIAL LABORATORY3100%LORANDARIAL MEDICHAL DEPARTMENT3100%LORANDARIAL MEDICHAL DEPARTMENT3100%LORANDARIAL LABORATORY3100%LORANDARIAL MEDICHAL DEPARTMENT3100%LORANDARIAL MEDICHAL DEPARTMENT3100%LORANDARIAL MEDICHAL DEPARTMENT3100%LORANDARIAL MEDICHAL DEPARTMENT3100%LORANDARIAL MEDICHAL MEDICHAL DEPARTMENT3 <td>ADVENT HEALTH NEW SMYRNA BEACH</td> <td></td> <td></td> <td>3</td> <td>100%</td> <td>3</td>	ADVENT HEALTH NEW SMYRNA BEACH			3	100%	3
VA OUTPATIENT3100%ALACHUA COUNTY HEALTH DEPARTMENT3100%NARCHED COUNTY HEALTH DEPARTMENT32NEW YORK STATE ELR - JACOBI MEDICAL CENTER3	NORTH BROWARD HOSPITAL DISTRICT HEALTHCARE FOR THE HOMELESS			3	100%	3
ALACHUA COUNTY HEALTH DEPARTMENT3WARKEND1267%WARKEND33NARSHALL MEDICAL CENTER SOUTH LAB2133%NEW YORK STATE ELR - IACOBI MEDICAL CENTER LABORATORY33SAMARITAN MEDICAL CENTER3100%MARSHALL MEDICAL CENTER3100%MANCACER INSTITUTE3100%DOH-TAMPA BRANCH LABORATORY (MLK BLVD)3100%NAPHCARE, INC.3100%NAPHCARE, INC.3100%VIRGINA DIVISION OF CONSOLIDATED LABORATORIES3100%NORTH MAPLES MOSDITAL RESPIRATORY THERAPY DEPARTMENT3100%LABCORP RAITAN3100%NORTH HAPLES MOSDITAL LABORATORY3100%PALMS WEST MOSDITAL LABORATORY3100%COMMUNITY HEALTH PUNTA CORDA3100%ALW WALS MEDICAL CENTER NO3100%COMMUNITY HEALTH CENTERS OF PINELLAS, INC.3100%LARE WALS MEDICAL CENTER INC3100%LARE WALS MEDICAL CENTER INC3100%LARE WALS MEDICAL CENTER INC3100%LUNNO DEPARTMENT OF PUBLIC HEALTH3100%LUNNO DEPARTMENT OF PUBLIC MEALTH3100%LUNNO DEPARTMENT OF PUBLIC HEALTH3100%LUNNO DEPARTMENT OF PUBLIC HEALTH3100%LUNNO DEPARTMENT OF PUBLIC HEALTH3100%LUNNO DEPARTMENT OF PUBLIC HEALTH3100%LUNNO DEPARTMENT OF PUBLIC HEALTH3100% <tr< td=""><td>CALHOUN LIBERTY HOSPITAL</td><td></td><td></td><td>3</td><td>100%</td><td>3</td></tr<>	CALHOUN LIBERTY HOSPITAL			3	100%	3
WAREMED1267%NEW YORK STATE ELR - JACOBI MEDICAL CENTER3	VA OUTPATIENT			3	100%	3
NEW YORK STATE ELR JACOBI MEDICAL CENTER3MARBHALL MEDICAL CENTER SOUTH LAB23SWARDALL MEDICAL CENTER SOUTH LAB3SWARDALL MEDICAL CENTER SOUTH LAB3SWARDALL CENTER3100%MIANI CANCER INSTITUTE3100%DOH-TAMPA BRANCH LABORATORY (MILK BLVD)3100%APHCARE, INC.3100%NARICANCER INSTITUTE3100%NARICANCER INSTITUTE3100%NARICANCER INSTITUTE3100%NARICANCER SOUTH LABORATORY (MILK BLVD)31VIRGINIA DIVISION OF CONSOLIDATED LABORATORIES31NORTH MARLES NOSPITAL RESPIRATORY THERAPY DEPARITMENT3100%LABCORP PARITAN3100%1NORTH MARLES NOSPITAL RESPIRATORY THERAPY DEPARITMENT3100%LABCORP SARITAN3100%1100%NORTHERN DUTCHESS HOSPITAL RESPIRATORY THERAPY DEPARITMENT3100%LABCORP SARITAN3100%1100%NORTHERN DUTCHESS HOSPITAL CABORATORY3100%1NORTHERN DUTCHESS HOSPITAL CABORATORY3100%1NORTHERN DUTCHESS HOSPITAL CABORATORY HOSPITAL3100%1LAKE WALES MEDICAL CENTER INC3100%1100%NORTHERN DUTCHESS HOSPITAL CENTER INC3100%1100%NORTHERN DUTCHESS HOSPITAL CENTER INC3100%1100%LAIL SOUCH COMMUNITY HOSPITAL LABORATORY3100%1100% </td <td>ALACHUA COUNTY HEALTH DEPARTMENT</td> <td></td> <td></td> <td>3</td> <td>100%</td> <td>3</td>	ALACHUA COUNTY HEALTH DEPARTMENT			3	100%	3
MARSHALL MEDICAL CENTER SOUTH LAB       2       1       33%         NEW YORK STATE ELR - ORANGE REGIONAL MEDICAL CENTER LABORATORY       3       100%         SAMARITAN MEDICAL CENTER       3       100%         MAMI CANCER INSTITUTE       3       100%         DOHTAMPA BRANCH LABORATORY (MLK BLVD)       3       100%         NAPHCARE, INC.       3       100%         VIRGINIA DIVISION OF CONSOLIDATED LABORATORY ES       3       100%         VIRGINIA DIVISION OF CONSOLIDATED LABORATORIES       3       100%         LABCORP RAMITA       3       100%         DARTINA       3       100%         LABCORP RAMITA       3       100%         DARTINA       3       100%         DARTINA       3       100%         DARTINA       3       100%         COMMUNITY HEALTH PUNTA GORDA       3       100%         COMMUNITY HEALTH CENTERS OF PINELLAS, INC.       3       100%         UNAD DEATR MEMORY OF PUBLIC HEALTH       3       100%	WAKEMED		1	2	67%	3
NEW YORK STATE ELR - ORANGE REGIONAL MEDICAL CENTER LABORATORY3SAMARITAN MEDICAL CENTER3MIAMI CANCER INSTITUTE3IOD3NAPHCARE, INSTITUTE3IOD-HAMPA BRANCH LABORATORY (MLK BLVD)3NAPHCARE, INC.3KEY WEST URGENT CARE, INC3VIRGINA DIVISION OF CONSOLIDATED LABORATORY3ION3JONGENT HARLES HOSPITAL CARE, INC3LABCORP RAIRTAN3LABCORP RAIRTAN3BAYRRONT HEALTH PUNTA GORDA3NORTH HEALTH PUNTA GORDA3NORTH HEALTH PUNTA GORDA3NORTHERN DUTCHESS HOSPITAL3LOOSONTHERN DUTCHESS HOSPITAL3NORTHERN DUTCHESS HOSPITAL3NOWALDER AND PEDIATRICS3NUMAUNIY HEALTH CENTER OF PINELLAS, INC.3NUMAUNIY HEALTH CENTER NO PEDIATRICS3NUMAUNIY HEALTH CENTER NO PEDIATRICS3NUMAUNIY HEALTH DEPENTING3NUMAUNIY HEALTH DEPENTING3NUMAUNIY HEALTH DEPARTIMENT LABORATORY3NUMAUNIY HEALTH DEPARTIMENT LABORATORY3NUNASSON GUTRECH LABORATORY3NUNASSON HCOMMUNITY HOSPITAL LAB3 <t< td=""><td>NEW YORK STATE ELR - JACOBI MEDICAL CENTER</td><td></td><td>3</td><td></td><td></td><td>3</td></t<>	NEW YORK STATE ELR - JACOBI MEDICAL CENTER		3			3
SAMARITAN MEDICAL CENTER         3           MIAMI CANCER INSTITUTE         3         100%           DOH TAMPA BRANCH LABORATORY (MLK BLVD)         3         100%           NUMPICARE, INC.         3         100%           KEY WEST URGENT CARE, INC         3         100%           NUMPICARE, INC.         3         100%           NORTH NAPLEX, ENSPITAL RESPIRATORY THERAPY DEPARTMENT         3         100%           LABCORP RARITAN         3         100%           NORTH NAPLEX, BOSPITAL LABORATORY THERAPY DEPARTMENT         3         100%           LABCORP RARITAN         3         100%         3           NORTH RESPIRATORY THERAPY DEPARTMENT         3         100%         3           LABCORP RARITAN         3         100%         3         100%           NORTHERN DUTCHESS HOSPITAL LABORATORY         3         100%         3         100%           LABCONESS HOSPITAL         1005         1         00%         3         100%           IOMAN DEPARTMENT OF PUBLIC HEALTH         3         1         100%         3         100%           IOMA DEPARTMENT OF PUBLIC HEALTH         3         1         00%         3         100%         3         100%         3         100%	MARSHALL MEDICAL CENTER SOUTH LAB		2	1	33%	3
MIAMI CANCER INSTITUTE         3         100%           DOH TAMPA BRANCH LABORATORY (MLK BLVD)         3         100%           NAPHCARE, INC.         3         100%           SKY WEST URGENT CARE, INC.         3         100%           VIRGINIA DIVISION OF CONSOLIDATED LABORATORIES         3         100%           NORTH NAPLES HOSPITAL RESPIRATORY THERAPY DEPARTMENT         3         100%           LABCORP RARITAN         3         100%           PALMS WEST HOSPITAL         3         100%           PALMS WEST HOSPITAL         3         100%           NORTH ERN DUTCHESS HOSPITAL LABORATORY         3         100%           PALMS WEST HOSPITAL         3         100%           OMMUNITY HEALTH PUNTA GORDA         3         100%           COMMUNITY HEALTH CENTERS OF PINELLAS, INC.         3         100%           LAKE WALES MEDICAL CENTER INC         3         100%           LOMA DEPARTMENT OF PUBLIC HEALTH         3         100%           LAKE WALES MEDICAL CENTER INC         3         100%           LOMA DEPARTMENT OF PUBLIC HEALTH         3         100%           LAKE WALES MEDICAL LABORATORY HOSPITAL         3         100%           LOMA DEPARTMENT OF PUBLIC HEALTH         3         100%	NEW YORK STATE ELR - ORANGE REGIONAL MEDICAL CENTER LABORATORY		3			3
D0HTAMPA BRANCH LABORATORY (MLK BLVD)         3         100%           NAPHCARE, INC.         3         100%           KEY WEST URGENT CARE, INC         3         100%           VIRINIA DIVISION OF CONSOLIDATED LABORATORIES         3         100%           NORTH NAPLES HOSPITAL RESPIRATORY THERAPY DEPARTMENT         3         100%           LABCORP RARITAN         3         100%           RAVERONT HEALTH PUNTA GORDA         3         100%           DEALOS SHOSPITAL LABORATORY         3         100%           DEACONESS HOSPITAL         3         100%           DEACONESS HOSPITAL         3         100%           COMMUNITY HEALTH PUNTA GORDA         3         100%           DEACONESS HOSPITAL         3         100%           COMMUNITY HEALTH CENTERS OF PINELLAS, INC.         3         100%           COMMUNITY HEALTH CENTERS OF PINELLAS, INC.         3         100%           UNDA DEPARTMENT OF PUBLIC HEALTH         3         100%           WESLEY CHAPEL INTERNAL MEDICINE AND PEDIATRICS         3         100%           QUEST ELR         2         100%         100%           PRIMARY CARE OF THE TREASURE COAST         3         100%           PILINOIS DEPARTIMENT OF PUBLIC HEALTH         3	SAMARITAN MEDICAL CENTER		3			3
NAPHCARE, INC.         3         100%           KEY MERCENT CARE, INC.         3         100%           VIRGINIA DIVISION OF CONSOLIDATED LABORATORIES         3         100%           DARDER LARE, INC.         3         100%           NORTH INAPLE HOSPITAL RESPIRATORY THERAPY DEPARTMENT         3         100%           LABCORP RARITAN         3         100%           BAYFRONT HEALTH PUNTA GORDA         3         100%           NORTHE RAPLE HOSPITAL         3         100%           DEACONESS HOSPITAL         3         100%           COMMUNITY HEALTH CENTERS OF PINELLAS, INC.         3         100%           QUEST ELR         3         100%         100%           QUEST ELR         3         100%         100%           PINIARY CARE OF THE TREASURE COAST         3         100%           JOHNS HOPKINS MEDICAL LABORATORY HOSPITAL         3         100%           JOHNS HOPKINS MEDICAL LABORATORY HOSPITA	MIAMI CANCER INSTITUTE			3	100%	3
KEY WEST URGENT CARE, INC         3         100%           VIRGINIA DIVISION OF CONSOLIDATED LABORATORIES         3         100%           NORTH NAPLES HOSPITAL RESPIRATORY THERAPY DEPARTMENT         3         100%           LABCORP RARITAN         3         100%           SAVFRONT HEALTH PUNTA GORDA         3         100%           PALMS WEST HOSPITAL         1         100%         100%           NORTH HEALTH PUNTA GORDA         3         100%         100%           NORTHERN DUTCHESS HOSPITAL LABORATORY         3         100%         100%           COMMUNITY HEALTH CENTERS OF PINELLAS, INC.         3         100%         100%           IOWA DEPARTMENT OF PUBLIC HEALTH         3         100%         100%           IOWA DEPARTMENT OF PUBLIC HEALTH         3         100%         100%           ILLINOIS DEPARTMENT OF PUBLIC HEALTH         3         100%         100%         100% <td< td=""><td>DOH-TAMPA BRANCH LABORATORY (MLK BLVD)</td><td></td><td></td><td>3</td><td>100%</td><td>3</td></td<>	DOH-TAMPA BRANCH LABORATORY (MLK BLVD)			3	100%	3
VIRGINIA DIVISION OF CONSOLIDATED LABORATORIES         3         100%           NORTH NAPLES HOSPITAL RESPIRATORY THERAPY DEPARTMENT         3         100%           LABORP RARTIAN         3         100%           BAYFRONT HEALTH PUNTA GORDA         3         100%           NORTH RAST HOSPITAL         3         100%           NORTHERN DUTCHESS HOSPITAL         3         100%           NORTHERN DUTCHESS HOSPITAL         3         100%           COMMUNITY HEALTH CENTERS OF PINELLAS, INC.         3         100%           LARE WALES MEDICAL CENTER INC         3         100%           IOWA DEPARTMENT OF PUBLIC HEALTH         3         100%           INVESTER         3         100%           ILINOIS DEPARTMENT OF PUBLIC HEALTH         3         100%           ILINOIS DEPLAC LABORATORY HOSPITAL         3         100%           ILINOIS DEPLACIENTER NE LABORATORY         3         100%           ILINOIS DEPLACIENTER NE LABORATORY         3 </td <td>NAPHCARE, INC.</td> <td></td> <td></td> <td>3</td> <td>100%</td> <td>3</td>	NAPHCARE, INC.			3	100%	3
NORTH NAPLES HOSPITAL RESPIRATORY THERAPY DEPARTMENT       3       100%         LABCORP RARITAN       3       100%         BAYRONT HEALTH PUNTA GORDA       3       100%         PALMS WEST HOSPITAL       3       100%         NORTHERN DUTCHESS HOSPITAL       3       100%         COMMUNITY HEALTH CENTERS OF PINELLAS, INC.       3       100%         COMMUNITY HEALTH CENTER NC       3       100%         IQUA DEPARTMENT OF PUBLIC HEALTH       3       100%         QUEST ELIR       3       100%         QUATRACOR PUBLIC HEALTH       3       100%         PRIMARY CARE OF THE TREASURE COAST       3       100%         QUATRACOR OFLIC       3       100%       100%         QUATRACOR OLIL LABORATORY HOSPITAL LAB       3       10	KEY WEST URGENT CARE, INC		3			3
LABCORP RARITAN         3           BAYFRONT HEALTH PUNTA GORDA         3         100%           PALMS WEST HOSPITAL         3         100%           NORTHERN DUTCHESS HOSPITAL         3         100%           DEACONESS HOSPITAL         3         100%           COMMUNITY HEALTH CENTERS OF PINELLAS, INC.         3         100%           LAKE WALES MEDICAL CENTER INC         3         100%           IOWA DEPARTMENT OF PUBLIC HEALTH         3         100%           WESLEY CHAPEL INTERNAL MEDICINE AND PEDIATRICS         3         100%           QUEST ELR         2         1         33%           BAYCARE OUTREACH LABORATORY HOSPITAL         3         100%           LILNONS DEPARTMENT OF PUBLIC HEALTH         3         100%           PRIMARY CARE OF THE TREASURE COAST         3         100%           JOHNS HOPKINS MEDICAL LABORATORIES         1         2         67%           PALM BEACH COUNTY HEALTH DEPARTMENT LABORATORY         3         100%           QUATACOR PLLC         3         100%         1         3         100%           PALM BEACH COUNTY HEALTH DEPARTMENT LABORATORY         3         100%         1         100%         1         100%         1         1         100%	VIRGINIA DIVISION OF CONSOLIDATED LABORATORIES			3	100%	3
BAYFRONT HEALTH PUNTA GORDA       3       100%         PALMS WEST HOSPITAL       3       100%         NORTHERN DUTCHESS HOSPITAL LABORATORY       3       100%         DEACONESS HOSPITAL       3       100%         COMMUNITY HEALTH CENTERS OF PINELLAS, INC.       3       100%         LAKE WALES MEDICAL CENTER INC       3       100%         IOWA DEPARTMENT OF PUBLIC HEALTH       3       100%         WESLEY CHAPEL INTERNAL MEDICINE AND PEDIATRICS       3       100%         QUEST ELR       2       1       33%         BAYCARE OUTREACH LABORATORY HOSPITAL       3       100%         ILLINOIS DEPARTMENT OF PUBLIC HEALTH       3       100%         PINMARY CARE OF THE TREASURE COAST       3       100%         JOHNS HOPKINS MEDICAL LABORATORIES       1       02       67%         JACKSON SOUTH COMMUNITY HOSPITAL LAB       3       100%       100%         QUATRACOR PILC       3       100%       100%       100%       100%         PICINIDA COMMUNITY HAUTH DEPARTMENT LABORATORY       3       100%       100%       100%       100%       100%       100%       100%       100%       100%       100%       100%       100%       100%       100%       100%	NORTH NAPLES HOSPITAL RESPIRATORY THERAPY DEPARTMENT			3	100%	3
PALMS WEST HOSPITAL       3       100%         NORTHERN DUTCHESS HOSPITAL       3       100%         DEACONESS HOSPITAL       3       100%         COMMUNITY HEALTH CENTERS OF PINELLAS, INC.       3       100%         LAKE WALES MEDICAL CENTER INC       3       100%         IOWA DEPARTMENT OF PUBLIC HEALTH       3       100%         QUEST ELR       2       10         QUEST ELR       3       100%         ILILIONIS DEPARTMENT OF PUBLIC HEALTH       3       100%         ILILINOIS DEPARTMENT OF PUBLIC HEALTH       3       100%         PRIMARY CARE OF THE TREASURE COAST       3       100%         JOHNS MEDICAL LABORATORY HOSPITAL       3       100%         JOHN SOUTH COMMUNITY HEALTH DEPARTMENT LABORATORY       3       100%         VALINOIS DEPARTMENT OF PUBLIC HEALTH       3       100%         JOHN SOUTH COMMUNITY HEALTH DEPARTMENT LABORATORY       3       100%         JOHNS MODITAL COMMUNITY HOSPITAL LAB       3       100%         PRECISION GENETICS       3       100%         FLORIDA CLINICAL LABORATORY - BIOREFERENCE LABORATORIES       2       100%         NORTH DAKOTA DEPT OF HEALTH MICROBIOLOGY       2       100%         NORTH DAKOTA DEPT OF HEALTH MICROBIOLOGY<	LABCORP RARITAN		3			3
NORTHERN DUTCHESS HOSPITAL LABORATORY         3         100%           DEACONESS HOSPITAL         3         100%           COMMUNITY HEALTH CENTERS OF PINELLAS, INC.         3         100%           LAKE WALES MEDICAL CENTER INC         3         100%           IOWA DEPARTMENT OF PUBLIC HEALTH         3         100%           UEST ELR         3         100%           DULTNOIS DEPARTMENT OF PUBLIC HEALTH         3         100%           ULINOIS DEPARTMENT OF PUBLIC HEALTH         3         100%           UEST ELR         3         100%           DULTNOIS DEPARTMENT OF PUBLIC HEALTH         3         100%           ILLINOIS DEPARTMENT OF PUBLIC HEALTH         3         100%           PRIMARY CARE OF THE TREASURE COAST         3         100%           QUATRACOR PLIC         3         100%           QUATRACOR PLIC         3         100%           PRILM BECK COUNTY HEALTH DEPARTMENT LABORATORY         3         100%           QUATRACOR PLIC         3         100%         100%           PRECISION GENETICS         2         100%         100%           PRICOSION GENETICS         2         100%         100%           NORTH ENN LIGARTORY · BIOREFERENCE LABORATORYES         2	BAYFRONT HEALTH PUNTA GORDA			3	100%	3
DEACONESS HOSPITAL       3       100%         COMMUNITY HEALTH CENTERS OF PINELLAS, INC.       3       100%         LAKE WALES MEDICAL CENTER INC       3       100%         IOWA DEPARTMENT OF PUBLIC HEALTH       3       100%         WESLEY CHAPEL INTERNAL MEDICINE AND PEDIATRICS       3       100%         QUEST ELR       2       1       33%         BAYCARE OUTREACH LABORATORY HOSPITAL       3       100%         ILLINOIS DEPARTMENT OF PUBLIC HEALTH       3       100%         PRIMARY CARE OF THE TREASURE COAST       3       100%         JOHNS HOPKINS MEDICAL LABORATORYES       1       2       67%         PALL MEACON PULC       3       100%       100%         QUATRACOR PLLC       3       100%       100%         QUATRACOR PLLC       3       100%       100%         PRECISION GENETICS       1       3       100%         FLORIDA CLINICAL LABORATORY - BIOREFERENCE LABORATORIES       2       1       33%         WALGREENS # 03852       2       1       33%         CONNECTDX       2       100%       1       0         NORTH DAKTA DEPT OF HEALTH MICROBIOLOGY       2       100%       1       100%         NORTH DAK	PALMS WEST HOSPITAL			3	100%	3
COMMUNITY HEALTH CENTERS OF PINELLAS, INC.       3       100%         LAKE WALES MEDICAL CENTER INC       3       100%         IOWA DEPARTMENT OF PUBLIC HEALTH       3       100%         WESLEY CHAPEL INTERNAL MEDICINE AND PEDIATRICS       3       100%         QUEST ELR       2       1       33%         BAYCARE OUTREACH LABORATORY HOSPITAL       3       100%         ILLINOIS DEPARTMENT OF PUBLIC HEALTH       3       100%         PRIMARY CARE OF THE TREASURE COAST       3       100%         JOHN BOPKINS MEDICAL LABORATORIES       1       2       67%         PALM BEACH COUNTY HEALTH DEPARTMENT LABORATORY       3       100%         QUATRACOR PLLC       3       100%       100%         PRECISION GENETICS       3       100%       100%         FLORIDA CLINICAL LABORATORY - BIOREFERENCE LABORATORIES       3       100%       100%         VALGREENS # 03852       2       100%       10%       100% <td>NORTHERN DUTCHESS HOSPITAL LABORATORY</td> <td></td> <td>3</td> <td></td> <td></td> <td>3</td>	NORTHERN DUTCHESS HOSPITAL LABORATORY		3			3
LAKE WALES MEDICAL CENTER INC       3       100%         IOWA DEPARTMENT OF PUBLIC HEALTH       3       100%         WESLEY CHAPEL INTERNAL MEDICINE AND PEDIATRICS       3       100%         QUEST ELR       2       1       33%         BAYCARE OUTREACH LABORATORY HOSPITAL       3       100%         ILLINOIS DEPARTMENT OF PUBLIC HEALTH       3       100%         PRIMARY CARE OF THE TREASURE COAST       3       100%         JOHNS MODICAL LABORATORIES       1       2       67%         PALM BEACH COUNTY HEALTH DEPARTMENT LABORATORY       3       100%         QUATRACOR PLLC       3       100%       100%         QUATRACOR PLLC       3       100%       100%         PRECISION GENETICS       3       100%       100%         FLORIDA CLINICAL LABORATORY - BIOREFERENCE LABORATORIES       3       100%         VALGREENS # 03852       2       10%       10%         CONNECTDX       2       100%       10%         NORTH DAKOTA DEPT OF HEALTH MICROBIOLOGY       2       100%         NICL LABS       2       100%       10%         NORTH DAKOTA DEPT OF HEALTH MICROBIOLOGY       2       100%         NORTHERN LIGHT LABORATORY       2       100	DEACONESS HOSPITAL			3	100%	3
IOWA DEPARTMENT OF PUBLIC HEALTH       3       100%         WESLEY CHAPEL INTERNAL MEDICINE AND PEDIATRICS       3       100%         QUEST ELR       2       1       33%         BAYCARE OUTREACH LABORATORY HOSPITAL       3       100%         ILLINOIS DEPARTMENT OF PUBLIC HEALTH       3       100%         PRIMARY CARE OF THE TREASURE COAST       3       100%         JOHNS HOPKINS MEDICAL LABORATORIES       1       2       67%         PALM BEACH COUNTY HEALTH DEPARTMENT LABORATORY       3       100%         QUATRACOR PLLC       3       100%         PRECISION GENETICS       3       100%         FLORIDA CLINICAL LABORATORY - BIOREFERENCE LABORATORIES       2       1       33%         VALGREENS # 03852       2       1       00%         NORTH DAKOTA DEPT OF HEALTH MICROBIOLOGY       2       100%       1       1       0         NOR THERN LIGHT LABORATORY       2       100%       1       1       0       1	COMMUNITY HEALTH CENTERS OF PINELLAS, INC.			3	100%	3
WESLEY CHAPEL INTERNAL MEDICINE AND PEDIATRICS         3         100%           QUEST ELR         2         1         33           BAYCARE OUTREACH LABORATORY HOSPITAL         3         100%           ILLINOIS DEPARTMENT OF PUBLIC HEALTH         3         100%           PRIMARY CARE OF THE TREASURE COAST         3         100%           JOHNS HOPKINS MEDICAL LABORATORIES         1         2         67%           PALM BEACH COUNTY HEALTH DEPARTMENT LABORATORY         3         100%           QUATRACOR PLLC         3         100%           PRECISION GENETICS         3         100%           FLORIDA CLINICAL LABORATORY - BIOREFERENCE LABORATORIES         2         1         33%           VALGREENS # 03852         2         1         33%           CONNECTDX         2         100%         100%           NORTH DAKOTA DEPT OF HEALTH MICROBIOLOGY         2         100%           NICL LABS         2         100%         100%           NORTHERN LIGHT LABORATORY         2         100%         100%           NORTH EARD LIGHT LABORATORY         2         100%         100%           NORTH DAKOTA DEPT OF HEALTH MICROBIOLOGY         2         100%         100%         100%         100%	LAKE WALES MEDICAL CENTER INC			3	100%	3
QUEST ELR       2       1       33%         BAYCARE OUTREACH LABORATORY HOSPITAL       3       100%         ILLINOIS DEPARTMENT OF PUBLIC HEALTH       3       100%         PRIMARY CARE OF THE TREASURE COAST       3       100%         JOHNS HOPKINS MEDICAL LABORATORIES       1       2       67%         PALM BEACH COUNTY HEALTH DEPARTMENT LABORATORY       3       100%         QUATRACOR PLLC       3       100%         QUATRACOR PLLC       3       100%         PRECISION GENETICS       3       100%         FLORIDA CLINICAL LABORATORY - BIOREFERENCE LABORATORIES       2       1       33%         VALGREENS # 03852       2       1       33%         CONNECTDX       2       100%       1       1       10%         NORTH DAKOTA DEPT OF HEALTH MICROBIOLOGY       2       100%       1       1       10%       1       1       10%       1       1       10%       1       1       10%       1 <td< td=""><td>IOWA DEPARTMENT OF PUBLIC HEALTH</td><td></td><td></td><td>3</td><td>100%</td><td>3</td></td<>	IOWA DEPARTMENT OF PUBLIC HEALTH			3	100%	3
QUEST ELR       2       1       33%         BAYCARE OUTREACH LABORATORY HOSPITAL       3       100%         ILLINOIS DEPARTMENT OF PUBLIC HEALTH       3       100%         PRIMARY CARE OF THE TREASURE COAST       3       100%         JOHNS HOPKINS MEDICAL LABORATORIES       1       2       67%         PALM BEACH COUNTY HEALTH DEPARTMENT LABORATORY       3       100%         QUATRACOR PLLC       3       100%         QUATRACOR PLLC       3       100%         PRECISION GENETICS       3       100%         FLORIDA CLINICAL LABORATORY - BIOREFERENCE LABORATORIES       2       1       33%         VALGREENS # 03852       2       1       33%         CONNECTDX       2       100%       1       1       10%         NORTH DAKOTA DEPT OF HEALTH MICROBIOLOGY       2       100%       1       1       10%       1       1       10%       1       1       10%       1       1       10%       1 <td< td=""><td>WESLEY CHAPEL INTERNAL MEDICINE AND PEDIATRICS</td><td></td><td></td><td>3</td><td></td><td>3</td></td<>	WESLEY CHAPEL INTERNAL MEDICINE AND PEDIATRICS			3		3
BAYCARE OUTREACH LABORATORY HOSPITAL       3       100%         ILLINOIS DEPARTMENT OF PUBLIC HEALTH       3       100%         PRIMARY CARE OF THE TREASURE COAST       3       100%         JOHNS HOPKINS MEDICAL LABORATORIES       1       2       67%         PALM BEACH COUNTY HEALTH DEPARTMENT LABORATORY       3       100%         QUATRACOR PLLC       3       100%         QUATRACOR PLLC       3       100%         PRECISION GENETICS       3       100%         FLORIDA CLINICAL LABORATORY - BIOREFERENCE LABORATORIES       2       1       33         VALGREENS # 03852       2       1       33         CONNECTDX       2       100%       100%         NORTH DAKOTA DEPT OF HEALTH MICROBIOLOGY       2       100%       100%         NORTHEAN LIGHT LABORATORY       2       100%       100%         NORTHEAN LIGHT LABORATORY       2       100%       100%         NORTH DAKOTA DEPT OF HEALTH MICROBIOLOGY       2       100%         NORTHEAN LIGHT LABORATORY       2       100% <td></td> <td></td> <td>2</td> <td></td> <td></td> <td>3</td>			2			3
ILLINOIS DEPARTMENT OF PUBLIC HEALTH       3       100%         PRIMARY CARE OF THE TREASURE COAST       3       100%         JOHNS HOPKINS MEDICAL LABORATORIES       1       2       67%         PALM BEACH COUNTY HEALTH DEPARTMENT LABORATORY       3       100%         QUATRACOR PLLC       3       100%         JACKSON SOUTH COMMUNITY HOSPITAL LAB       3       100%         PRECISION GENETICS       3       100%         FLORIDA CLINICAL LABORATORY - BIOREFERENCE LABORATORIES       2       1       33%         VALGREENS # 03852       2       1       33%         CONNECTDX       2       100%       1       1         NORTH DAKOTA DEPT OF HEALTH MICROBIOLOGY       2       100%       1       1       10%         NORTHERN LIGHT LABORATORY       2       100%       1       1       10%       1       1       50%	-					3
PRIMARY CARE OF THE TREASURE COAST3100%JOHNS HOPKINS MEDICAL LABORATORIES1267%PALM BEACH COUNTY HEALTH DEPARTMENT LABORATORY3100%QUATRACOR PLLC3100%JACKSON SOUTH COMMUNITY HOSPITAL LAB3100%PRECISION GENETICS3100%FLORIDA CLINICAL LABORATORY - BIOREFERENCE LABORATORIES21VALGREENS # 038522100%CONNECTDX2100%NORTH DAKOTA DEPT OF HEALTH MICROBIOLOGY2100%NORTHERN LIGHT LABORATORY2100%Cleveland Clinic Weston2100%JOHNSON CITY MEDICAL CENTER1150%						3
JOHNS HOPKINS MEDICAL LABORATORIES1267%PALM BEACH COUNTY HEALTH DEPARTMENT LABORATORY3100%QUATRACOR PLLC3100%JACKSON SOUTH COMMUNITY HOSPITAL LAB3100%PRECISION GENETICS3100%FLORIDA CLINICAL LABORATORY - BIOREFERENCE LABORATORIES21WALGREENS # 038522100%CONNECTDX2100%NORTH DAKOTA DEPT OF HEALTH MICROBIOLOGY2100%NIC LABS2100%NORTHERN LIGHT LABORATORY2100%Cleveland Clinic Weston2100%JOHNSON CITY MEDICAL CENTER1150%						3
PALM BEACH COUNTY HEALTH DEPARTMENT LABORATORY3100%QUATRACOR PLLC3100%JACKSON SOUTH COMMUNITY HOSPITAL LAB3100%PRECISION GENETICS3100%FLORIDA CLINICAL LABORATORY - BIOREFERENCE LABORATORIES21WALGREENS # 038522100%CONNECTDX2100%NORTH DAKOTA DEPT OF HEALTH MICROBIOLOGY2100%NCL LABS2100%NORTHERN LIGHT LABORATORY2100%Cleveland Clinic Weston2100%JOHNSON CITY MEDICAL CENTER150%			1			3
QUATRACOR PLLC3100%JACKSON SOUTH COMMUNITY HOSPITAL LAB3100%PRECISION GENETICS3100%FLORIDA CLINICAL LABORATORY - BIOREFERENCE LABORATORIES21WALGREENS # 038522100%CONNECTDX2100%NORTH DAKOTA DEPT OF HEALTH MICROBIOLOGY2100%NCT HABS2100%NORTHERN LIGHT LABORATORY2100%Cleveland Clinic Weston2100%JOHNSON CITY MEDICAL CENTER1150%			_			3
JACKSON SOUTH COMMUNITY HOSPITAL LAB 3 100% PRECISION GENETICS 3 100% FLORIDA CLINICAL LABORATORY - BIOREFERENCE LABORATORIES 2 1 33% WALGREENS # 03852 2 2 CONNECTDX 2 100% NORTH DAKOTA DEPT OF HEALTH MICROBIOLOGY 2 100% NICL LABS 2 100% NORTHERN LIGHT LABORATORY 2 100% Cleveland Clinic Weston 2 100% Cleveland Clinic Weston 1 50%			3	Ū	20070	3
PRECISION GENETICS3100%FLORIDA CLINICAL LABORATORY - BIOREFERENCE LABORATORIES2133%WALGREENS # 0385222100%CONNECTDX2100%2100%NORTH DAKOTA DEPT OF HEALTH MICROBIOLOGY2100%2100%NLC LABS2100%2100%NORTHERN LIGHT LABORATORY2100%2100%Cleveland Clinic Weston2100%2100%JOHNSON CITY MEDICAL CENTER1150%1	-		Ŭ	3	100%	3
FLORIDA CLINICAL LABORATORY - BIOREFERENCE LABORATORIES2133%WALGREENS # 0385222CONNECTDX2100%NORTH DAKOTA DEPT OF HEALTH MICROBIOLOGY2100%NLC LABS2100%NORTHERN LIGHT LABORATORY2100%Cleveland Clinic Weston2100%JOHNSON CITY MEDICAL CENTER150%				-		3
WALGREENS # 038522CONNECTDX2100%NORTH DAKOTA DEPT OF HEALTH MICROBIOLOGY2100%NLC LABS2100%2NORTHERN LIGHT LABORATORY2100%Cleveland Clinic Weston2100%JOHNSON CITY MEDICAL CENTER1150%			2			3
CONNECTDX2100%NORTH DAKOTA DEPT OF HEALTH MICROBIOLOGY2100%NLC LABS2100%NORTHERN LIGHT LABORATORY2100%Cleveland Clinic Weston2100%JOHNSON CITY MEDICAL CENTER1150%				-	00/0	2
NORTH DAKOTA DEPT OF HEALTH MICROBIOLOGY2100%NLC LABS2100%NORTHERN LIGHT LABORATORY2100%Cleveland Clinic Weston2100%JOHNSON CITY MEDICAL CENTER150%			2	2	100%	2
NLC LABS2100%NORTHERN LIGHT LABORATORY2100%Cleveland Clinic Weston2100%JOHNSON CITY MEDICAL CENTER1150%						2
NORTHERN LIGHT LABORATORY2100%Cleveland Clinic Weston2100%JOHNSON CITY MEDICAL CENTER1150%						2
Cleveland Clinic Weston2100%JOHNSON CITY MEDICAL CENTER1150%						2
JOHNSON CITY MEDICAL CENTER 1 50%						2
			1			
				T	50%	2
ADVANCED URGENT CARE CENTER OF THE UPPER KEYS 2 100%			2	•	4000	2

Data through Aug 23, 2020 verified as of Aug 24, 2020 at 09:25 AM

Data in this report are provisional and subject to change.

Reporting lab	Inconclusive	Negative	Positive	Percent positive	Total
ADVANCED MEDICAL CARE			2	100%	2
VIRTUA MEMORIAL HOSPITAL BURLINGTON COUNTY			2	100%	2
SCDHEC BUREAU OF LABORATORIES			2	100%	2
OHIO STATE UNIVERSITY MEDICAL CENTER			2	100%	2
SARASOTA MEMORIAL MEDICAL URGENT CARE CENTER			2	100%	2
COLLIER COUNTY HEALTH DEPT.			2	100%	2
LABCORP - LEESBURG			2	100%	2
EXOSOME DIAGNOSTICS		2			2
NEW YORK STATE DEPARTMENT OF HEALTH		1	1	50%	2
YORK HOSPITAL - LABORATORY			2	100%	2
NEBRASKA MEDICAL CENTER			2	100%	2
OMNICARE PHARMACY OFTEXAS 1, LP DBA OMNICARE		2			2
NEW YORK STATE ELR - BELLEVUE HOSPITAL CENTER DEPARTMENT		2			2
NEW YORK STATE ELR - AUBURN COMMUNITY HOSPITAL		2			2
PCB CLINIC			2	100%	2
JACKSON LABORATORY OF GENOMIC MEDICINE		2			2
POINT WASHINGTON MEDICAL CLINIC			2	100%	2
GEORGIA DEPARTMENT OF PUBLIC HEALTH			2	100%	2
ALABAMA DEPARTMENT OF PUBLIC HEALTH			2	100%	2
ST CHARLES HOSPITAL LABORATORY		2			2
NEW YORK STATE ELR - LONG ISLAND JEWISH VALLEY STREAM		2			2
RIVERSIDE MEDICAL GROUP		1	1	50%	2
QUEST DIAGNOSTICS-OCALA-SW HIGHWAY 200		2			2
WALGREENS #6637		2			2
NEW YORK STATE ELR - NEW YORK PRESBYTERIAN-LOWER MANHATTAN		2			2
WALGREENS #07388		2			2
NEW YORK STATE ELR - GLENS FALLS HOSPITAL DEPARTMENT OF PATHOLOGY		2			2
HEALTH FIRST IBM-UX			2	100%	2
ROCKEFELLER UNIVERSITY CLINICAL GENOMICS LABORATOR		2			2
PREMIER MEDICAL LABORATORY			2	100%	2
ST PETERSBURG PEDIATRICS-EAST BAY			2	100%	2
MEMORIAL SLOAN KETTERING CANCER CENTER		1	1	50%	2
MONTANA PUBLIC HEALTH LAB			2	100%	2
MINUTECLINIC DIAGNOSTIC OF RHODE ISLAND, LLC #590		2			2
LINCOLN DIAGNOSTIC LAB		2			2
BETH ISRAEL DEACONESS MEDICAL CENTER			2	100%	2
LABCORP - BRANDON		2			2
VIGILINT HEALTHCARE		1	1	50%	2
RIVERVIEW REGIONAL MEDICAL CENTER		2			2
PIEDMONT HOSPITAL LAB			2	100%	2
ENGLEWOOD HOSPITAL AND MEDICAL CENTER			2	100%	2
PHYSICIANS LABORATORY SERVICES			2	100%	2
MAILBOX DIAGNOSTICS		1	1	50%	2
MAYO			2	100%	2
CONEMAUGH MEMORIAL MEDICAL CENTER		2			2
WALGREENS #10775		2			2
WATAUGA MEDICAL CENTER		1	1	50%	2

Data through Aug 23, 2020 verified as of Aug 24, 2020 at 09:25 AM

Data in this report are provisional and subject to change.

Reporting lab	Inconclusive	Negative	Positive	Percent positive	Total
UNIVERSITY HOSPITAL OF BROOKLYN		2			2
VIRACOR		1	1	50%	2
WALGREENS #04834		2			2
NORTH FLORIDA PEDIATRICS JASPER			2	100%	2
WALGREENS #09353		2			2
TANNER MEDICAL CENTER EAST AL		2			2
NEW YORK STATE ELR - COLUMBIA MEMORIAL HOSPITAL LABORATORY		2			2
UNIVERSITY HOSPITAL			2	100%	2
COMPUNET CLINICAL LAB			2	100%	2
TITUSVILLE/ADVENT CENTRA CARE			2	100%	2
CAREWELL 301 - WARWICK			2	100%	2
OHIO DEPARTMENT OF HEALTH LABORATORY		2			2
ALVERNO CLINICAL LABORATORIES			2	100%	2
ALLIANCE LABS @LRMC			2	100%	2
SHARP MEMORIAL HOSPITAL MICROBIOLOGY DEPT			2	100%	2
NOT INDICATED			2	100%	2
GALEN BAYLOR EXTENSION		2			2
SOUTHEAST GEORGIA HEALTH SYSTEM			2	100%	2
HELIX DIAGNOSTICS			2	100%	2
TUFTS MEDICAL CENTER			2	100%	2
QUEENS HOSPITAL CENTER		2			2
PATIENT FIRST - ALLENTOWN			2	100%	2
QUEST DIAGNOSITCS INCORPORATED			2	100%	2
ERIE COUNTY MEDICAL CTR CLINICAL LABS		2			2
CAPTAIN JAMES A. LOVELL FEDERAL HEALTHCARE CENTER			2	100%	2
TREASURE COAST COMMUNITY HEALTH			2	100%	2
MADISON COUNTY MEMORIAL HOSP		1	1	50%	2
VRL EUROFINS			2	100%	2
MINUTECLINIC DIAGNOSTIC OF RHODE ISLAND, LLC #212		2			2
ARNOLD PALMER HOSPITAL LABORATORY			2	100%	2
TALLAHASSEE MEMORIAL HEALTHCARE FAMILY MED RESIDENCY			2	100%	2
SPARROW CENTRAL LAB			2	100%	2
BIO-TECH CLINICAL LABORATORIES			2	100%	2
FLORIDA CLINICAL LABORATORY INC			2	100%	2
NEW YORK STATE ELR - ERIE COUNTY PUBLIC HEALTH CLINICAL		2			2
RICHMOND UNIVERSITY MEDICAL CENTER		1	1	50%	2
FAST TRACK URGENT CARE CENTER - BRANDON			2	100%	2
GEISINGER MEDICAL CENTER		2			2
CVS PHARMACY, INC DBA CVS/PHARMACY #10581		2			2
EXECUTIVE MEDICAL SERVICES		2			2
INTERNAL MEDICINE ASSOCIATES-DUNELLON			2	100%	2
AMERICAN MEDICAL LABORATORIES			2	100%	2
HOME ACCESS HEALTH			2	100%	2
ONSLOW MEMORIAL HOSPITAL LABORATORY		2			2
PREMIER LABORATORY SERVICES, LLC			2	100%	2
GUTHRIE MEDICAL GROUP LABORATORIES		2			2

Data through Aug 23, 2020 verified as of Aug 24, 2020 at 09:25 AM

Data in this report are provisional and subject to change.

Reporting lab	Inconclusive	Negative	Positive	Percent positive	Total
FLORIDA MEDICAL CLINIC PA		2			2
OMNI			2	100%	2
JRS LABORATORY			2	100%	2
CONSOLIDATED LABORATORY SERVICES			2	100%	2
LABCORP - OHIO			2	100%	2
KETTERING HEALTH			2	100%	2
LAKE MARY KIDS CENTRA CARE			2	100%	2
LOWELL GENERAL HOSPITAL			2	100%	2
LEEESBURG REGIONAL MEDICAL CENTER		1	1	50%	2
QUEST DIAGNOSTICS-OCALA-SE 3RD		2			2
JOHN D. ARCHBOLD MEM. HOSPITAL			2	100%	2
OKLAHOMA STATE DEPARTMENT OF HEALTH-PUBLIC HEALTH LABORATORY			2	100%	2
LAB CORP PHOENIX			2	100%	2
NOVADX		2			2
NOVANT HEALTH GOHEALTH URGENT CARE-HARRISBURG			2	100%	2
WHOLE CHILD PEDIATRICS			2	100%	2
LABCORP PHOENIX			2	100%	2
UNIVERSITY OF WASHINGTON MEDICAL CENTER			2	100%	2
ALTRU DIAGNOSTICS INC			2	100%	2
UC CORAL GABLES			2	100%	2
CAPE COD HOSPITAL			2	100%	2
URGENT CARE TCMA			2	100%	2
UNIVERSITY OF MIAMI			2	100%	2
UNIVERSITY OF KANSAS MEDICAL CENTER			2	100%	2
UNIVERSITY OF CHICAGO MEDICAL CENTER LAB			2	100%	2
VERMONT DEPARTMENT OF HEALTH LABORATORY		1	1	50%	2
THE UNIVERSITY OF VERMONT MEDICAL CENTER		2			2
THOMAS LANGLEY			2	100%	2
BAYFRONT MEDICAL			2	100%	2
CELERION			2	100%	2
MONROE COUNTY HOSPITAL		2			2
BIRMINGHAM VAMC		1	1	50%	2
RUSH UNIVERSITY MEDICAL CENTER LABORATORY			2	100%	2
BFT LAB			2	100%	2
SANFORD REGIONAL HOSPITAL WORTHINGTON		2			2
ST JOSEPHS CHILDRENS HOSPITAL OUTREACH			2	100%	2
UAB		1	1	50%	2
UT MEMPHIS UNIVERSITY HEALTH SERVICES		_	2	100%	2
ST. JOSEPH REGIONAL MEDICAL CENTER			2	100%	2
MINUTECLINIC DIAGNOSTIC		1	1	50%	2
BLOUNT MEMORIAL HOSPITAL		2	-	0070	2
FLORIDA HEALTH CARE PLANS		2	2	100%	2
MIDMICHIGAN MEDICAL CENTER			2	100%	2
GRAND ST PAUL CVS		2	2		2
UK HEALTHCARE		2	2	100%	2
			~		4
UCLA HEALTHCARE CLINICAL LABS			2	100%	2

Data through Aug 23, 2020 verified as of Aug 24, 2020 at 09:25 AM

Data in this report are provisional and subject to change.

Reporting lab	Inconclusive	Negative	Positive	Percent positive	Total
LABCORP - STUART		1	1	50%	2
EVERLYWELL		2			2
MI2297090CV HOLLAND-23D2189684		2			2
MEDRITE			2	100%	2
FLORIDA PEDIATRICS			2	100%	2
BAPTIST PRIMARY CARE		1	1	50%	2
UNIVERSITY OF MARYLAND MEDICAL CENTER			2	100%	2
LEGACY LABORATORY SERVICES			2	100%	2
BAY CARE LAB SERVICES/ST. ANTHONY'S HOSPITAL			2	100%	2
CEDARS-SINAI MEDICAL CENTER			1	100%	1
CAROLINAS HEALTHCARE SYSTEM LAB			1	100%	1
EDGAR PRICE FAMILY & CHILDREN HEALTHCARE CENTER			1	100%	1
TENNESSEE DOH - KNOXVILLE			1	100%	1
ADVANCED URGENT CARE OF MARATHON			1	100%	1
SPECTRUM LABORATORY			1	100%	1
BEAUMONT HOSPITAL, GROSSE POINTE			1	100%	1
SOUTHWEST REGIONAL PCR LABORATORY			1	100%	1
URGENT CARE WEST CLINIC			1	100%	1
VALLEY HOSPITAL MEDICAL CENTER		1			1
UNKNOWN - MI			1	100%	1
THE HEART HOSPITAL BAYLOR PLANO			1	100%	1
TIEHH BIOTERRORISM RESPONSE LAB			1	100%	1
TEXAS DEPARTMENT OF STATE HEALTH SERVICES			1	100%	1
SEA LEVEL LABS			1	100%	1
VIDANT MEDICAL CENTER			1	100%	1
Viracor Eurofins			1	100%	1
QUEST DIAGNOSTICS INC		1			1
UNITED LABORATORY SERVICE			1	100%	1
CBC LAB			1	100%	1
POINT OF CARE			1	100%	1
SOFTLAB			1	100%	1
VITAE DIAGNOSTICS			1	100%	1
TRUMAN MEDICAL CENTER - HOSPITAL HILL			1	100%	1
UNITED CLINICAL LABORATORIES			1	100%	1
AMERICAN FAMILY CARE			1	100%	1
COLORADO DEPARTMENT OF HEALTH LABORATORY SERVICES DIVISION			1	100%	1
UNK			1	100%	1
DSI LABORATORIES-NAPLES-7TH			1	100%	1
VELOCITY CARE			1	100%	1
EXPRESS GENE MOLECULAR DIAGNOSTICS LABORATORY			1	100%	1
WELLNOW URGENT CARE		1	_		1
ATHENS LIMESTONE HOSPITAL		1			1
ELMHURST MEMORIAL HOSPITAL		-	1	100%	1
UNIVERSITY OF FLORIDA			1	100%	1
UF KANAPAHA LAB BEAKER		1	÷		1
SPECTOR SCIENTIFIC LAB		-	1	100%	1
DOCTORS CLINICAL LABORATORY, INC			1	100%	1
			Ŧ	100/0	Т

Data through Aug 23, 2020 verified as of Aug 24, 2020 at 09:25 AM

Data in this report are provisional and subject to change.

Reporting lab	Inconclusive	Negative	Positive	Percent positive	Total
DERMDX, DIV OF AURORA DIAGNOSTICS/BERNHARDT LAB		1			1
PINNACLE DIALYSIS		1			1
EAST TENNESSEE STATE UNIVERSITY		1			1
BAPTIST HEALTH MEDICAL CENTER			1	100%	1
CHP COVID-19 (TX)			1	100%	1
BEAUFORT MEMORIAL			1	100%	1
UW HOSPITAL AND CLINICS			1	100%	1
PEACHEALTH LABORATORIES		1			1
VA HOSPITAL PATH & LAB			1	100%	1
VA OUTPATIENT CLINIC			1	100%	1
CARL R DARNALL ARMY MEDICAL CENTER			1	100%	1
ST. MARY MEDICAL CENTER		1			1
WYOMING PUBLIC HEALTH LAB			1	100%	1
CLEVELAND CLINIC OHIO LABORATORIES			1	100%	1
APPALACHIAN REGIONAL HEALTHCARE SYSTEM		1			1
ST.ELIZABETH HEALTH CENTER	1				1
BASCOM PALMER-MICRO LAB			1	100%	1
BAPTIST ER TOWN CTR			1	100%	1
FLORIDA HOSPITAL APOPKA			1	100%	1
FHCP-ORANGE CITY			1	100%	1
SKY RIDGE MEDICAL CENTER - MICRO			1	100%	1
ASCENSION ST. MICHAEL'S HOSPITAL LAB			1	100%	1
ST JOSEPH WOMENS HOSPITAL			1	100%	1
SARNO EXTENDED HOURS			1	100%	1
HIGHLANDS CLINICAL LABORATORY			1	100%	1
AMD			1	100%	1
THE CHILDREN'S HOSPITAL OF PHILADELPHIA		1			1
ADVENTIST HINSDALE HOSPITAL LABORATORY			1	100%	1
BROOKSVILLE REGIONAL HOSPITAL			1	100%	1
ALLIANCE LABORATORY SERVICES			1	100%	1
VA OUT PATIENT CENTER			1	100%	1
ADVENTHEALTH CENTRA CARE - KID'S CARE			1	100%	1
CLIFTON-FINE HOSPITAL LABORATORY		1			1
BRANDON OUTREACH CLINIC			1	100%	1
WARD MEMORIAL HOSPITAL		1			1
HARLEM HOSPITAL CENTER		1			1
WIMAUMA COMMUNITY HEALTH CENTER		1			1
STEWARD ST ELIZABETH MEDICAL CENTER			1	100%	1
COMMONWEALTH OF MASSACHUSETTS			1	100%	1
ROBERT WOOD JOHNSON HOSPITAL			1	100%	1
AFFILIATED LABORATORIES INC			1	100%	1
WILLIAM A HINTON STATE LABORATORY INSTITUTE			1	100%	1
RIVIERA BEACH HEALTH CENTER LAB			1	100%	1
WEST			1	100%	1
VISITING PHYSICIANS ASSOCIATION LABORATORY		1	-		1
VETERANS OUTPATIENT CLINIC		±	1	100%	1
			-	100/0	

Data through Aug 23, 2020 verified as of Aug 24, 2020 at 09:25 AM

Data in this report are provisional and subject to change.

Reporting lab	Inconclusive	Negative	Positive	Percent positive	Total
SUNY UPSTATE MEDICAL UNIVERSITY			1	100%	1
ST. VINCENT HOSPITAL			1	100%	1
BOSTON MEDICAL CENTER			1	100%	1
DACH MAIN LAB			1	100%	1
BERKSHIRE MEDICAL CENTER			1	100%	1
SV MOBILE HEALTH			1	100%	1
CGH MEDICAL CENTER			1	100%	1
UNIVERSITY OF BALTIMORE WASHINGTON MEDICAL CENTER			1	100%	1
SUMMIT LABORATORY			1	100%	1
SOUTH LAKE FAMILY HEALTH CENTER			1	100%	1
AZALEA HEALTH			1	100%	1
GENETRAIT LABORATORIES			1	100%	1
REFERENCE LABORATORY			1	100%	1
SANFORD SOUTH UNIVERSITY		1			1
BMC/JACSONVILLE		1			1
BLUEWATER TOXICOLOGY			1	100%	1
WILMINGTON VA MEDICAL CENTER			1	100%	1
RIVERSIDE METHODIST HOSPITAL LAB			1	100%	1
UNC HOSPITAL/MCLENDON CLINICAL LABORATORIES			1	100%	1
RENOWN REGIONAL MEDICAL CENTER			1	100%	1
GRAND VIEW HOSPITAL			1	100%	1
BARDMOOR LABORATORY			1	100%	1
ST FRANCIS			1	100%	1
HEALTH ALLIANCE			1	100%	1
BAPTIST HEALTH URGENT CARE AT KENDALL LAKES			1	100%	1
CHARLOTTE CHD PORT CHARLOTTE		1			1
SYNERGENE LABORATORY			1	100%	1
UNIVERSITY OF IOWA HOSPITALS & CLINICS			1	100%	1
BAYSHORE LABORATORY			1	100%	1
REGIONAL MEDICAL LABORATORY			1	100%	1
REMISE OCCUPATIONAL HEALTH SOLUTIONS INC			1	100%	1
State Lab Unspecifd			1	100%	1
SPRING HILL REGIONAL HOSPITAL			1	100%	1
BAYSTATE MEDICAL CENTER			1	100%	1
Walker BaptistMedCtr			1	100%	1
WALGREENS # 7308		1			1
NORTHWEST FLORIDA CLINICAL LAB			1	100%	1
FIRST CARE - MIDDLESBORO			1	100%	1
FAST TRACK URGENT CARE CENTER - SOUTH TAMPA			1	100%	1
HEALTH NETWORK LABORATORIES		1			1
LARGO MEDICAL CENTER INDIAN ROCKS			1	100%	1
MISSOURI DEPARTMENT OF HEALTH AND SENIOR SERVICES - STATE PH LAB		1			1
NORTH SHORE HEMATOLOGY-ONCOLOGY ASSOCIATES, PC		1			1
LAHEY CLINIC MEDICAL CENTER			1	100%	1
GIFFORD MEMORIAL HOSPITAL		1			1
ECLRS			1	100%	1

Data through Aug 23, 2020 verified as of Aug 24, 2020 at 09:25 AM

Data in this report are provisional and subject to change.

Reporting lab	Inconclusive	Negative	Positive	Percent positive	Total
GENOVA DIAGNOSTICS LABORATORY			1	100%	1
ORMC-ARDEN/EOI			1	100%	1
NORTON HEALTHCARE			1	100%	1
PLANT CITY PEDIATRICS		1			1
PATHLINE			1	100%	1
MARINA DEL REY HOSPITAL LAB			1	100%	1
MAINSTREET FAMILY CARE			1	100%	1
MD NOW URGENT CARE CENTER INC.			1	100%	1
MARYLAND DEPARTMENT OF HEALTH AND MENTAL HYGIENE			1	100%	1
LABCORP SOUTH CHARLESTON			1	100%	1
LABCORP LAFAYETTE		1			1
LUCID DIAGNOSTICS LABS			1	100%	1
MERCY HEALTH LAB			1	100%	1
MERCY HEALTH—MUSKEGON		1			1
MERCY – NORTH IOWA			1	100%	1
MAGNOLIA PEDIATRICS			1	100%	1
MILFORD REGIONAL HOSPITAL			1	100%	1
COCOA BEACH/ADVENT CENTRA		1			1
MDS PHARMA SERVICES		1			1
MARYLAND STATE DEPT OF HEALTH			1	100%	1
MEMORIAL HEALTH UNIVERSITY MEDICAL CENTER			1	100%	1
SENTARA NORFOLK GENERAL HOSPITAL CENTRAL LAB			1	100%	1
CVS/PHARMACY #12000		1			1
COASTAL MEDICAL LAB			1	100%	1
CONEY ISLAND HOSPITAL		1			1
CVS/PHARMACY #10373		1			1
HOLY NAME MEDICAL CENTER		1			1
DELAWARE DIAGNOSTICS LABS			1	100%	1
HYDE PARK MEDICAL CENTER		1			1
HOUSTON HEALTH DEPARTMENT - BUREAU OF LABORATORY SERVICES			1	100%	1
LAKEVIEW REGIONAL HOSPITAL			1	100%	1
CATHOLIC HEALTH SYSTEM DEPT LABORATORY		1			1
MD 365 MEDICAL CARE PLLC		1			1
LIBERTY HEALTH CENTER			1	100%	1
CHIEFLAND MEDICAL CENTER			1	100%	1
CITRUS PARK			1	100%	1
LABCORP KANSAS CITY			1	100%	1
LABCORP - ORLANDO		1			1
TIMPANOGOS REGIONAL HOSPITAL			1	100%	1
FLORIDA HOSPITAL LAB			1	100%	1
FLORIDA DEPARTMENT OF HEALTH PALM BEACH COUNTY			1	100%	1
FLORIDA GULF COAST UNIVERSITY			1	100%	1
SPRINGS MEDICAL LAB			1	100%	1
SOUTHWEST FLORIDA DIVISION LAB			1	100%	1
ТАМРА		1			1
STANLY REGIONAL MEDICAL CENTER			1	100%	1
WALGREENS #19348		1			1

Data through Aug 23, 2020 verified as of Aug 24, 2020 at 09:25 AM

Data in this report are provisional and subject to change.

Reporting lab	Inconclusive	Negative	Positive	Percent positive	Total
WALGREENS #06961		1			1
WEST VIRGINIA UNIVERSITY HOSPITALS			1	100%	1
WEST KENDALL HOSPITAL			1	100%	1
UT AUSTIN UNIVERSITY HEALTH SERVICES			1	100%	1
UNIVERSITY LAB			1	100%	1
VA HOSPITAL			1	100%	1
VA GREATER LOS ANGELES HEALTH CARE SYSTEM			1	100%	1
NORTH CAROLINA STATE LABORATORY OF PUBLIC HEALTH, SPECTRUM LAB NETWORK			1	100%	1
CELEBRATION HOSPITAL			1	100%	1
ORANGE COUNTY HEALTH DEPT			1	100%	1
NORTH RIVER FAMILY HEALTH CENTER			1	100%	1
MAKO MEDICAL LABORATORIES			1	100%	1
MORTON PLANT			1	100%	1
LEGACY ER & URGENT CARE - FRISCO WEST			1	100%	1
NEW YORK CITY DEPARTMENT OF HEALTH			1	100%	1
LABCORP - PALM BEACH GARDENS			1	100%	1
PRISMA HEALTH TUOMEY LABORATORY			1	100%	1
LABCORP - LADY LAKE			1	100%	1
QUEST - HOUSTON LAB			1	100%	1
PEDIATRIC HEALTHCARE ALLIANCE			1	100%	1
ARKANSAS DEPARTMENT OF HEALTH			1	100%	1
CENTRA CARE KIDS WINTER PARK			1	100%	1
PERDIDO URGENT CARE			1	100%	1
LAKEWOOD RANCH ER 24/7			1	100%	1
LabCorp L#09258090 M#09258105			1	100%	1
AVERA ST. MARY'S HOSPITAL			1	100%	1
BAPTIST HEALTH EXPRESS CARE AT KEY BISCAYNE			1	100%	1
OMNICARE PHARMACY OF TEXAS 1, LP		1			1
OHIO DEPARTMENT OF HEALTH			1	100%	1
LABCORP - JACKSONVILLE			1	100%	1
BAYCARE MEDICAL GROUP			1	100%	1
CALIFORNIA PUBLIC HEALTH LABORATORY			1	100%	1
MEDICAL CENTER ENTERPRISE			1	100%	1
MEDSTAR HEALTH URGENT CARE			1	100%	1
MEDONE URGENT CARE			1	100%	1
BIOMERIEUX			1	100%	1
MARION COUNTY HEALTH DEPARTMENT			1	100%	1
MEDICAL CENTER AT OCEAN REEF			1	100%	1
MC DIAGNOSTIC OF CONNECTICUT PC #459		1			1
KETTERING MEDICAL CENTER			1	100%	1
NDX-CORE LAB			1	100%	1
PARROTT MEDICAL CLINIC			1	100%	1
PROGENESIS INC			1	100%	1
MOUNT DORA PEDIATRICS		1			1
NORDX			1	100%	1
CFCH - FROSTPROOF			1	100%	1
			1	100%	1

Data through Aug 23, 2020 verified as of Aug 24, 2020 at 09:25 AM

Data in this report are provisional and subject to change.

Reporting lab	Inconclusive	Negative	Positive	Percent positive	Total
HAWAII DEPARTMENT OF HEALTH LAB			1	100%	1
MID FLORIDA CLINICAL LABORATORY			1	100%	1
INSPIRIT SENIOR LIVING			1	100%	1
LABCORP - HOLLYWOOD			1	100%	1
LABCORP - DAYTONA BEACH			1	100%	1
MINUTECLINIC DIAGNOSTIC OF TEXAS		1			1
HARMONY CLINIC			1	100%	1
ILLINOIS DEPT OF PUBLIC HEALTH LABS			1	100%	1
HORIZON MEDICAL CENTER			1	100%	1
LEESBURG FAMILY MEDICINE		1			1
LABCORP HOUSTON			1	100%	1
MARSHFIELD LABORATORIES			1	100%	1
LOYOLA UNIVERSITY MEDICAL CENTER LABORATORY			1	100%	1
JEFFERSON COUNTY HEALTH DEPARTMENT-MONTICELLO		1			1
KENTUCKY CABINET FOR HEALTH AND FAMILY SERVICES			1	100%	1
ISLAND COAST PEDIATRICS		1			1
KANA MEDICAL			1	100%	1
MONTANA DEPARTMENT OF PUBLIC HEALTH & HUMAN SERVICES			1	100%	1
HANCOCK REGIONAL HOSPITAL		1			1
Mt Sinai Aventura			1	100%	1
MPG JACKSONVILLE ATLANTIC BLVD		1			1
ADVANCED LABORATORY SERVICES			1	100%	1
MEDICAL ARTS LABORATORY			1	100%	1
MID FLORIDA COMMUNITY SERVICES			1	100%	1
INNOVATIVE HEALTH DIAGNOSTIC OF CALIFORNIA			1	100%	1
CAH ACQUISITION COMPANY 11 LLC			1	100%	1
ACL LABORATORIES INDUSTRIAL TOXICOLOGY			1	100%	1
PARKWAY REGIONAL MEDICAL CENTER LAB			1	100%	1
PORT SAINT JOHN FAMILY PRACTICE			1	100%	1
PENN MEDICINE PRINCETON MEDICAL CENTER		1			1
ADVANCED MEDICAL LABORATORIES (AML)			1	100%	1
SHARON REGIONAL MEDICAL CENTER			1	100%	1
SONIC REFERENCE LABORATORY			1	100%	1
SMITH KLINE			1	100%	1
SCRIPPS CLINIC MEDICAL			1	100%	1
SACRED HEART MEDICAL GROUP			1	100%	1
GENETIC ASSAYS INC			1	100%	1
GEORGETOWN URGENT CARE			1	100%	1
POUDRE VALLEY HOSPITAL			1	100%	1
PORT ST LUCIE REHABILITATION AND HEALTHCARE			1	100%	1
EXCEL URGENT CARE OF NJ			1	100%	1
HARTFORD HOSPITAL ANCILLARY LAB		1			1
BIODORON LABORATORIES			1	100%	1
NEW YORK STATE ELR - MONTEFIORE MEDICAL CENTER LABORATORIES - WEILER			1	100%	1
NORTHSIDE HOSPITAL DULUTH			1	100%	1
BAYONET POINT HOSPITAL LAB			1	100%	1
MOLECULAR PATHOLOGY LABORATORY			1	100%	1

Data through Aug 23, 2020 verified as of Aug 24, 2020 at 09:25 AM

Data in this report are provisional and subject to change.

Reporting lab	Inconclusive	Negative	Positive	Percent positive	Total
CENTRA CARE- WINTER GARDEN			1	100%	1
BRISTOL REGINAL MEDICAL CENTER			1	100%	1
BROAD INSTITUTE CLINICAL SEQUENCING RESEARCH PLATFORM			1	100%	1
FLORIDA HOSPITAL ALTAMONTE			1	100%	1
PRACTICE MANAGEMENT OF AMERICA, INC.			1	100%	1
ACCESSLAB		1			1
ALABAMA REFERENCE LAB			1	100%	1
NORTHWESTERN MEMORIAL HOSPITAL			1	100%	1
NORTHWELL HEALTH			1	100%	1
BAPTIST HEALTH URGENT CARE AT UNIVERSITY CENTRE			1	100%	1
ONEIDA HEALTHCARE CENTER		1			1
ST LUKES HOSPITAL			1	100%	1
SUNRISE DIAGNOSTIC LABORATORY			1	100%	1
HARDIN MEMORIAL HOSPITAL - HEARTLAND PATHOLOGY CONSULTANTS			1	100%	1
TAMPA GENERAL MEDICAL GROUP LABORATORY HEALTHPARK			1	100%	1
DMH STEINHATCHEE FAMILY MEDICINE			1	100%	1
CQUENTIA NGS, LLC			1	100%	1
SHANDS AT LAKE SHORE LAB			1	100%	1
DUKE HEALTH REGIONAL HOSPITAL			1	100%	1
SMITH NORTHVIEW HOSPITAL LAB			1	100%	1
UTMB PATHOLOGY CLINICAL SERVICES LABORATORY			1	100%	1
URGENT CARE NEW SMYRNA BEACH			1	100%	1
CVS UT2297068CV SALT LAKE CITY		1			1
DHEC - S.C PUBLIC HEALTH LAB			1	100%	1
UNITED HEALTHCARE			1	100%	1
TRINITAS REGIONAL MEDICAL CENTER			- 1	100%	1
UNIVERSITY OF MISSOURI HEALTH CARE			1	100%	1
UNIVERSITY HOSPITALS OF CLEVELAND			1	100%	1
DOCS URGENT CARE			1	100%	1
TMH EC NORTHEAST LABORATORY			1	100%	1
WALGREENS #04417		1	-	20070	1
US LABORATORIES		±	1	100%	1
ST. LUCIE COUNTY HEALTH DEPARTMENT		1	-	10070	1
FLORIDA DEPARTMENT OF HEALTH IN MIAMI DADE COUNTY		1	1	100%	1
SUNY AT STONY BROOK			1	100%	
ST. LUKE'S HOSPITAL - BETHLEHEM CAMPUS		1	Ŧ	100%	1
RHODE ISLAND DEPARTMENT OF HEALTH		T	1	100%	1
FALMOUTH BY THE SEA			1	100%	
					1
SCIENCE CARE			1	100%	1
ELITE CARE			1	100%	1
WELLINGTON WEST 100176			1	100%	1
WASHINGTON STATE DEPARTMENT OF HEALTH PUBLIC HEALTH LABORATORIES			1	100%	1
DEKALB MEDICAL CENTER LABORATORY			1	100%	1
WEST PACIFIC MEDICAL LABORATORY			1	100%	1
JOHN D. ARCHBOLD MEMORIAL HOSPITAL			1	100%	1
PRORENATA LABS			1	100%	1
LABCORP-PORT ST.LUCIE		1			1

Data through Aug 23, 2020 verified as of Aug 24, 2020 at 09:25 AM

Data in this report are provisional and subject to change.

Reporting lab	Inconclusive	Negative	Positive	Percent positive	Total
KANSAS DEPARTMENT OF HEALTH			1	100%	1
BAYCARE OUTREACH LAB			1	100%	1
OSWEGO HOSPITAL LABORATORY		1			1
PATHGROUP LABS, LLC			1	100%	1
BAYCARE ALLIANT HOSPITAL			1	100%	1
MAGNOLIA ADULT, LLC			1	100%	1
BEAUMONT REFERENCE LABORATORY			1	100%	1
GSM OCED Subsection			1	100%	1
MARCO ISLAND HOSPITAL INC D/B/A			1	100%	1
ACCESS HEALTH CARE PHYSICIANS			1	100%	1
AFC PATRIOT URGENT CARE			1	100%	1
BELLIN HEALTH LAB			1	100%	1
LATE HOURS URGENT CARE			1	100%	1
MINUTE CLINIC DIAGNOSTIC OF VIRGINIA		1			1
BLOOD SYSTEMS LABORATORIES			1	100%	1
MINUTECLINIC DIAGNOSTICS MEDICAL GROUP		1			1
MINUTECLINIC DIAGNOSTIC OF TEXAS, LLC #2580		1			1
MEDICAL CLINIC OF HOUSTON			1	100%	1
MEDCOMP SCIENCES, LLC			1	100%	1
MEMORIAL HERMANN CONSOLIDATED LABORATORY SERVICES			1	100%	1
MEDSTAR HARBOR HOSPITAL			1	100%	1
CAREWELL JW - WORCESTER LNC			1	100%	1
NEW YORK STATE ELR - ST BARNABAS HOSPITAL		1			1
BAYLOR COLLEGE OF MEDICINE			1	100%	1
BAYLOR ESOTERIC AND MOLECULAR LAB			1	100%	1
MUNSON MEDICAL CENTER			1	100%	1
MONTEFIORE NYACK HOSPITAL AFFILIATED LABORATORY		1			1
NEW YORK STATE ELR - MERCY MEDICAL CENTER		1			1
CAROMONT HEALTH			1	100%	1
GEORGE SAFRAN MD PC		1			1
INTERMOUNTAIN MEDICAL CENTER			1	100%	1
INDIAN RIVER CLINICAL LABORATORY, INC.		1			1
DOCTOR'S WALK-IN CLINIC / QUEST DIAGNOSTICS			1	100%	1
DOCTOR'S IN-HOUSE LAB/COMMUNITY HEALTH CENTERS OF PINELLAS – JOHNNIE R			1	100%	1
PHELPS HOSPITAL LABORATORY		1			1
PENINSULA REGIONAL MED CTR LAB			1	100%	1
Northwell Lab			1	100%	1
PROPATH			1	100%	1
MEDLABS DIAGNOSTICS		1			1
MCH PHYSICIANS GROUP			1	100%	1
CHATSWORTH ASSISTED LIVING COMMUNITY AT PGA NATIONAL			1	100%	1
MHS LAB		1			1
LABCORP-CRYSTAL RIVER			1	100%	1
DEPARTMENT OF PATHOLOGY ROME MEMORIAL		1			1
Lourdes Hospital			1	100%	1
DALLAS MEDICAL CENTER			1	100%	1
NAVAL BRANCH MEDICAL CLINIC			1	100%	1

Data through Aug 23, 2020 verified as of Aug 24, 2020 at 09:25 AM

Data in this report are provisional and subject to change.

Reporting lab	Inconclusive	Negative	Positive	Percent positive	Total
NATIONWIDE LABORATORY SERVICES		1			1
EXPRESS LAB LIVINGSTON			1	100%	1
FIT4LIFE MEDICAL CENTER			1	100%	1
GAMMA HEALTHCARE, INC		1			1
MIAMI BEACH URGENT CARE			1	100%	1
GALVESTON COUNTY HEALTH DISTRICT			1	100%	1
MONROE COUNTY HEALTH DEPARTMENT			1	100%	1
PALM SPRINGS GENERAL HOSPITAL			1	100%	1
APS-SUMMIT CARE PHARMACY, LLC DBA OMNICARE		1			1
PEDIATRIC ASSOCIATES - JACKSONVILLE			1	100%	1
ETHOS LABORATORIES		1			1
NORTHERN WESTCHESTER HOSPITAL LABORATORY		1			1
NORTH BROWARD MEDICAL CENTER			1	100%	1
OMNICARE PHARMACY OF TEXAS 1		1			1
NOT GIVEN			1	100%	1
Total	33,948	5,240,838	772,578	13%	6,047,364