#### COVID-19: summary of persons monitored, persons tested, and cases

Data through Aug 13, 2020 verified as of Aug 14, 2020 at 09:25 AM

Data in this report are provisional and subject to change.

Monitored persons: people the Florida Department of Health was notified of for possible monitoring because they are a contact of a case, traveled from China, or were identified by the Centers for Disease Control and Prevention (CDC) as a part of a airline/ship contact investigation

| Total reports                                  | 171,382 |
|--|---------|
| Total persons of high, medium, or unknown risk | 167,715 |
| High/medium/unknown risk still being monitored | 12.852  |

Persons tested: includes PCR and antigen test results received by the Department of Health from the state public health laboratory (BPHL), as well as commercial and hospital laboratories

|   | Florida<br>residents | Non-Florida residents |
|---|----------------------|-----------------------|
| Total tested  | 4,148,396            | 19,707                |
| Positive  | 557,337              | 5,948                 |
| Negative  | 3,584,565            | 13,735                |
| Inconclusive  | 6,494                | 24                    |
| Awaiting testing  | 3,684                | 34                    |
| Percent positivity (based on positive and negative results) | 13.46%               | 30.22%                |

| Total cases   | 563,285 |
|---|---------|
| Florida residents   | 557,337 |
| Non-Florida residents   | 5,948   |
| Type of testing   |         |
| Florida residents   | 557,337 |
| Positive by BPHL/CDC  | 19,479  |
| Positive by commercial/hospital lab   | 537,858 |
| PCR positive  | 552,000 |
| Antigen positive  | 5,337   |
| Non-Florida residents   | 5,948   |
| Positive by BPHL/CDC  | 213     |
| Positive by commercial/hospital lab   | 5,735   |
| PCR positive  | 5,726   |
| Antigen positive  | 222     |
| Characteristics   |         |
| Florida residents hospitalized  | 33,155  |
| Florida resident deaths   | 9,141   |
| Non-Florida resident deaths   | 135     |
| Hospitalized counts include anyone who was hospitalized during their illness. It does not reflect the number of peophospitalized. | ·       |
| More information on deaths identified through death cer<br>available on the National Center for Health Statistics web             |         |

#### Risk factors for Florida residents

www.cdc.gov/nchs/nvss/vsrr/COVID19/index.htm.

| Traveled                               | 4,201   |
|--|---------|
| Contact with a known case              | 171,089 |
| Traveled and contact with a known case | 4,341   |
| Neither                                | 377,706 |
| No travel and no contact               | 62,314  |
| Travel is unknown                      | 244,753 |
| Contact is unknown                     | 119,423 |
| Contact is pending                     | 182,100 |
|  |         |

Travel can be unknown and contact can be unknown or pending for the same case, these numbers will sum to more than the "neither" total.

#### COVID-19: cases and laboratory testing over time

Data through Aug 13, 2020 verified as of Aug 14, 2020 at 09:25 AM

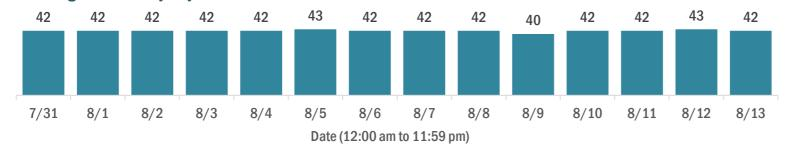
Data in this report are provisional and subject to change.

#### Cases in Florida residents per day for the past 2 weeks

#### Number of cases per day 9,570 8,505 8,161\* 7,671 7,647 7,111 6,229 6,305 6,218 5,839 5,476 5,423 4,839 4,218 8/8 8/9 7/31 8/1 8/2 8/3 8/4 8/5 8/6 8/7 8/10 8/11 8/12 8/13

Date (12:00 am to 11:59 pm)

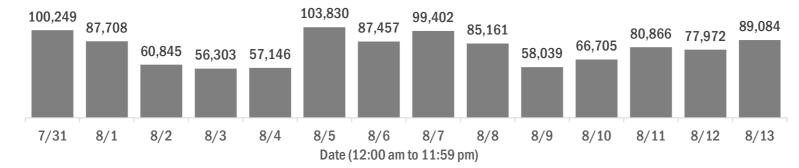
#### Median age of cases by day



#### Laboratory testing for Florida residents over the past 2 weeks

#### Number of Florida residents tested per day

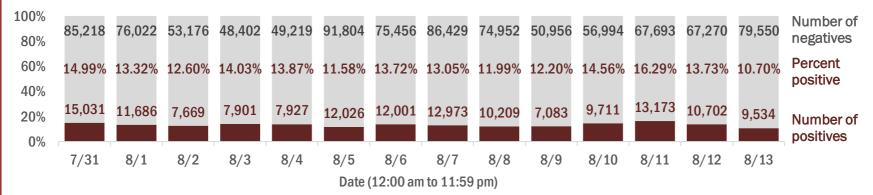
These counts include the number of people for whom the Department received PCR or antigen laboratory results by day. People tested on multiple days will be included for each day a new result was received. A person is only counted once for each day they are tested, regardless of whether multiple specimens are tested or multiple results are received.



#### Number and percent of Florida residents with positive test results

#### The percent of positive results ranged from 10.70% to 16.29% over the past 2 weeks and was 10.70% yesterday.

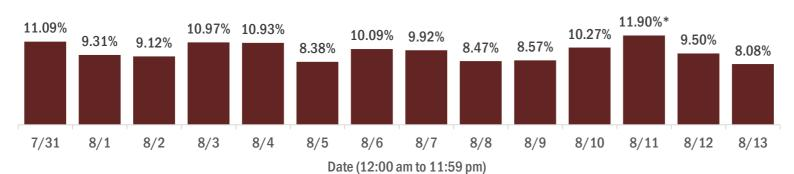
These counts include the number of people for whom the Department received PCR or antigen laboratory results by day. People tested on multiple days will be included for each day a new result was received. A person is only counted once for each day they are tested, regardless of whether multiple specimens are tested or multiple results are received. If a person has a positive specimen and a negative specimen in the same day, only the positive result is counted.



#### Percent positivity for new cases in Florida residents

#### The percent of positive results ranged from 8.08% to 11.90% over the past 2 weeks and was 8.08% yesterday.

This percent is the number of people who test PCR- or antigen-positive for the first time divided by all the people tested that day, excluding people who have previously tested positive.



<sup>\*</sup> Includes a one-time historical data submission from a laboratory newly enrolled in the Department's electronic laboratory reporting (ELR) process. The percent positivity on 8/11 excluding the historical data submission was 9.35%.

<sup>\*</sup> Includes a one-time historical data submission from a laboratory newly enrolled in the Department's electronic laboratory reporting (ELR) process. The number of new cases on 8/11 excluding the historical data submission was 5,218.

Data through Aug 13, 2020 verified as of Aug 14, 2020 at 09:25 AM

Data in this report are provisional and subject to change.

| Age group   | Cases   |     | Hospitaliz | zations | Deat  | hs  |
|-------------|---------|-----|------------|---------|-------|-----|
| 0-4 years   | 9,357   | 2%  | 211        | 1%      | 0     | 0%  |
| 5-14 years  | 22,218  | 4%  | 189        | 1%      | 3     | 0%  |
| 15-24 years | 83,727  | 15% | 849        | 3%      | 22    | 0%  |
| 25-34 years | 106,726 | 19% | 1,961      | 6%      | 64    | 1%  |
| 35-44 years | 92,057  | 17% | 2,923      | 9%      | 185   | 2%  |
| 45-54 years | 89,555  | 16% | 4,307      | 13%     | 391   | 4%  |
| 55-64 years | 72,537  | 13% | 5,914      | 18%     | 957   | 10% |
| 65-74 years | 41,800  | 7%  | 6,418      | 19%     | 1,882 | 21% |
| 75-84 years | 23,873  | 4%  | 5,984      | 18%     | 2,645 | 29% |
| 85+ years   | 13,961  | 3%  | 4,396      | 13%     | 2,992 | 33% |
| Unknown     | 1,526   | 0%  | 3          | 0%      | 0     | 0%  |
| Total       | 557,337 |     | 33,155     |         | 9,141 |     |

| Gender  | Cases   |     |  |  |  |
|---------|---------|-----|--|--|--|
| Female  | 283,965 | 51% |  |  |  |
| Male    | 269,256 | 48% |  |  |  |
| Unknown | 4,116   | 1%  |  |  |  |
| Total   | 557,337 |     |  |  |  |

| Ethnicity    | Cases   |     | Hospitaliz | ations | Deatl | าร  |
|--------------|---------|-----|------------|--------|-------|-----|
| Hispanic     | 151,798 | 27% | 10,236     | 31%    | 2,249 | 25% |
| Non-Hispanic | 198,347 | 36% | 20,661     | 62%    | 5,937 | 65% |
| Unknown      | 207,192 | 37% | 2,258      | 7%     | 955   | 10% |
| Total        | 557,337 |     | 33,155     |        | 9,141 |     |

| Race and ethnicity | Cases   |     | Hospitaliz | ations | Deat  | hs  |
|--------------------|---------|-----|------------|--------|-------|-----|
| White              | 223,785 | 40% | 19,786     | 60%    | 6,085 | 67% |
| Hispanic           | 99,548  | 18% | 7,277      | 22%    | 1,745 | 19% |
| Non-Hispanic       | 104,664 | 19% | 11,709     | 35%    | 3,939 | 43% |
| Unknown            | 19,573  | 4%  | 800        | 2%     | 401   | 4%  |
| Black              | 84,803  | 15% | 8,070      | 24%    | 1,815 | 20% |
| Hispanic           | 3,892   | 1%  | 339        | 1%     | 56    | 1%  |
| Non-Hispanic       | 71,299  | 13% | 7,464      | 23%    | 1,673 | 18% |
| Unknown            | 9,612   | 2%  | 267        | 1%     | 86    | 1%  |
| Other race         | 66,510  | 12% | 3,968      | 12%    | 760   | 8%  |
| Hispanic           | 33,370  | 6%  | 2,338      | 7%     | 375   | 4%  |
| Non-Hispanic       | 18,961  | 3%  | 1,378      | 4%     | 292   | 3%  |
| Unknown            | 14,179  | 3%  | 252        | 1%     | 93    | 1%  |
| Unknown race       | 182,239 | 33% | 1,331      | 4%     | 481   | 5%  |
| Hispanic           | 14,988  | 3%  | 282        | 1%     | 73    | 1%  |
| Non-Hispanic       | 3,423   | 1%  | 110        | 0%     | 33    | 0%  |
| Unknown            | 163,828 | 29% | 939        | 3%     | 375   | 4%  |
| Total              | 557,337 |     | 33,155     |        | 9,141 |     |

**Hospitalization** counts include anyone who was hospitalized at some point during their illness. It does not reflect the number of people currently hospitalized. **Other race** includes any person with a race of American Indian/Alaskan native, Asian, native Hawaiian/Pacific Islander, or other.

# COVID-19: deaths in Florida residents and staff of long-term care facilities

Data through Aug 13, 2020 verified as of Aug 14, 2020 at 09:25 AM

Data in this report are provisional and subject to change.

For current cases in residents or staff of long-term care facilities, please visit: https://floridahealthcovid19.gov/

| County       | Deaths |     | County       | Deaths |    | County     | Deaths |  |
|--------------|--------|-----|--------------|--------|----|------------|--------|--|
| Dade         | 643    | 17% | Clay         | 38     | 1% | Madison    | 5      |  |
| Palm Beach   | 404    | 10% | Indian River | 32     | 1% | Gilchrist  | 4      |  |
| Pinellas     | 374    | 10% | Osceola      | 32     | 1% | Jefferson  | 4      |  |
| Broward      | 270    | 7%  | Suwannee     | 31     | 1% | Okeechobee | 4      |  |
| Hillsborough | 225    | 6%  | Hernando     | 27     | 1% | Baker      | 3      |  |
| Lee          | 202    | 5%  | Lake         | 26     | 1% | Bradford   | 2      |  |
| Polk         | 187    | 5%  | Okaloosa     | 24     | 1% | Hardee     | 2      |  |
| Manatee      | 116    | 3%  | Hendry       | 19     | 0% | Holmes     | 2      |  |
| Sarasota     | 105    | 3%  | St. Johns    | 17     | 0% | Nassau     | 2      |  |
| Brevard      | 104    | 3%  | Walton       | 12     | 0% | Desoto     | 1      |  |
| Seminole     | 97     | 2%  | Washington   | 12     | 0% | Flagler    | 1      |  |
| St. Lucie    | 93     | 2%  | Alachua      | 11     | 0% | Levy       | 1      |  |
| Duval        | 92     | 2%  | Bay          | 11     | 0% | Monroe     | 1      |  |
| Volusia      | 84     | 2%  | Putnam       | 11     | 0% | Taylor     | 1      |  |
| Escambia     | 79     | 2%  | Sumter       | 11     | 0% | Total      | 3,886  |  |
| Pasco        | 74     | 2%  | Citrus       | 10     | 0% |            |        |  |
| Collier      | 67     | 2%  | Leon         | 10     | 0% |            |        |  |
| Orange       | 66     | 2%  | Santa Rosa   | 9      | 0% |            |        |  |
| Martin       | 62     | 2%  | Columbia     | 8      | 0% |            |        |  |
| Charlotte    | 56     | 1%  | Gadsden      | 8      | 0% |            |        |  |
| Jackson      | 42     | 1%  | Calhoun      | 6      | 0% |            |        |  |
| Marion       | 40     | 1%  | Highlands    | 6      | 0% |            |        |  |

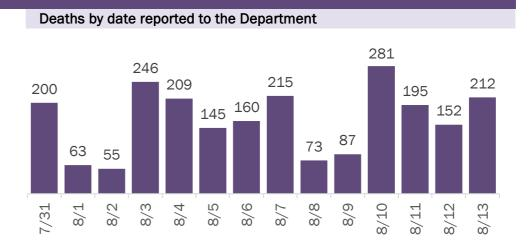
**Note:** cases are summarized by the county of usual residence. Residents and staff may be cases associated with facilities that are not in their county of usual residence, resulting in cases being included below for counties that do not have facilities with known cases.

#### COVID-19: cases in Florida residents who have died

Data through Aug 13, 2020 verified as of Aug 14, 2020 at 09:25 AM

Data in this report are provisional and subject to change.

# 

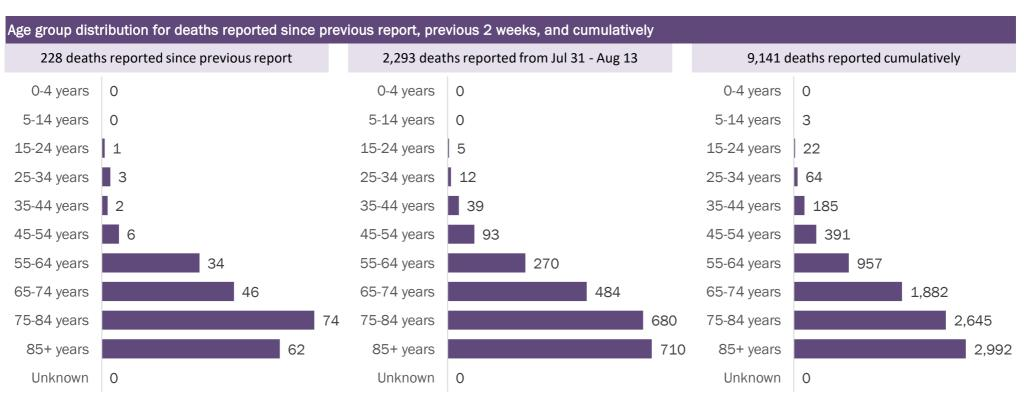


| Median age: 79 years |        |         |                       |   |  |  |  |  |
|----------------------|--------|---------|-----------------------|---|--|--|--|--|
| Age group            | Deaths | Cases   | Case fatality<br>rate | Mortality rate per<br>100,000<br>population |  |  |  |  |
| 0-4 years            | 0      | 9,357   | 0.0%                  | 0.0   |  |  |  |  |
| 5-14 years           | 3      | 22,218  | 0.0%                  | 0.1   |  |  |  |  |
| 15-24 years          | 22     | 83,727  | 0.0%                  | 0.9   |  |  |  |  |
| 25-34 years          | 64     | 106,726 | 0.1%                  | 2.3   |  |  |  |  |
| 35-44 years          | 185    | 92,057  | 0.2%                  | 7.1   |  |  |  |  |
| 45-54 years          | 391    | 89,555  | 0.4%                  | 14.0  |  |  |  |  |
| 55-64 years          | 957    | 72,537  | 1.3%                  | 33.1  |  |  |  |  |
| 65-74 years          | 1,882  | 41,800  | 4.5%                  | 77.6  |  |  |  |  |
| 75-84 years          | 2,645  | 23,873  | 11.1%                 | 188.4                                       |  |  |  |  |
| 85+ years            | 2,992  | 13,961  | 21.4%                 | 518.1                                       |  |  |  |  |
| Unknown              | 0      | 1,526   | 0.0%                  |   |  |  |  |  |
| Total                | 9,141  | 557,337 | 1.6%                  | 42.3  |  |  |  |  |

|         |        |         |               | Mortality rate per |
|---------|--------|---------|---------------|--------------------|
|         |        |         | Case fatality | 100,000            |
| Race    | Deaths | Cases   | rate          | population         |
| White   | 6,085  | 223,785 | 2.7%          | 36.4               |
| Black   | 1,815  | 84,803  | 2.1%          | 49.6               |
| Other   | 760    | 66,510  | 1.1%          | 61.1               |
| Unknown | 481    | 182,239 | 0.3%          |                    |
| Total   | 9,141  | 557,337 | 6.3%          | 42.3               |

| Gender  | Deaths | Cases   | Case fatality<br>rate | Mortality rate per<br>100,000<br>population |
|---------|--------|---------|-----------------------|---|
| Male    | 5,037  | 269,256 | 1.9%                  | 47.7  |
| Female  | 4,093  | 283,965 | 1.4%                  | 37.1  |
| Unknown | 11     | 4,116   | 0.3%                  |   |
| Total   | 9,141  | 557,337 | 1.6%                  | 42.3  |

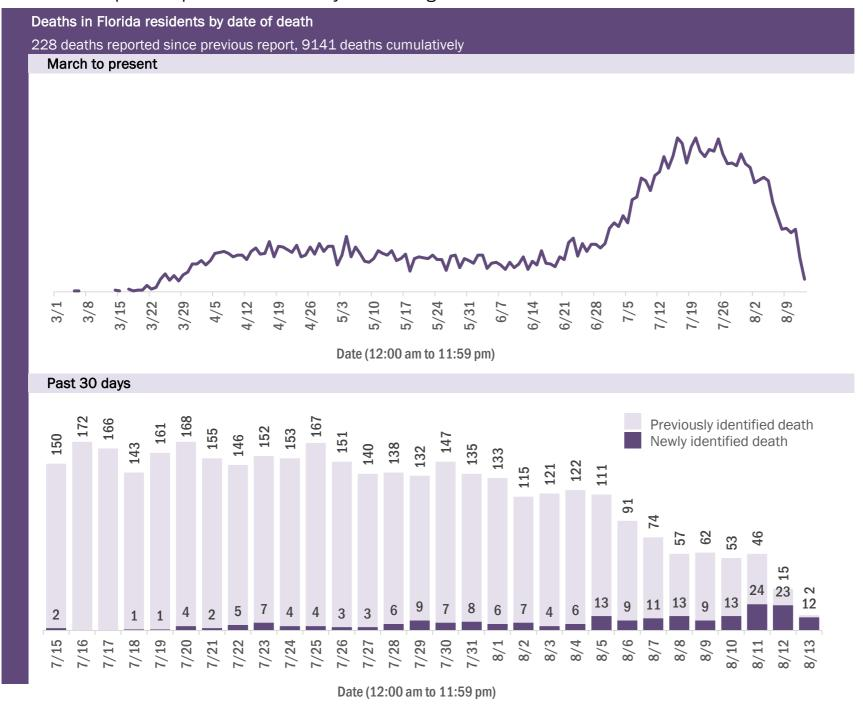
| Ethnicity    | Deaths | Cases   | Case fatality rate | Mortality rate per<br>100,000<br>population |
|--------------|--------|---------|--------------------|---|
| Hispanic     | 2,249  | 151,798 | 1.5%               | 39.6  |
| Non-Hispanic | 5,937  | 198,347 | 3.0%               | 37.3  |
| Unknown      | 955    | 207,192 | 0.5%               |   |
| Total        | 9,141  | 557,337 | 1.6%               | 42.3  |



#### COVID-19: cases in Florida residents who have died

Data through Aug 13, 2020 verified as of Aug 14, 2020 at 09:25 AM

Data in this report are provisional and subject to change.



### COVID-19: characteristics of 563,285 cases

Data through Aug 13, 2020 verified as of Aug 14, 2020 at 09:25 AM

Data in this report are provisional and subject to change.

Tables below include cases in Florida residents and non-Florida residents.

All 67 Florida counties have cases:

| County       | FL resident o |     | Non-FL<br>resident<br>cases | Total<br>cases | FL<br>resident<br>deaths | FL<br>death<br>rate | County     | FL resident |    | Non-FL<br>resident<br>cases | Total<br>cases |
|--------------|---------------|-----|-----------------------------|----------------|--------------------------|---------------------|------------|-------------|----|-----------------------------|----------------|
| Dade         | 141,713       | 25% | 949                         | 142,662        | 1,999                    | 1.4%                | Gadsden    | 1,991       | 0% | 8                           | 1,999          |
| Broward      | 64,842        | 12% | 527                         | 65,369         | 914                      | 1.4%                | Hendry     | 1,851       | 0% | 1                           | 1,852          |
| Palm Beach   | 38,226        | 7%  | 349                         | 38,575         | 976                      | 2.6%                | Citrus     | 1,703       | 0% | 5                           | 1,708          |
| Hillsborough | 33,557        | 6%  | 137                         | 33,694         | 458                      | 1.4%                | Monroe     | 1,575       | 0% | 28                          | 1,603          |
| Orange       | 32,449        | 6%  | 412                         | 32,861         | 335                      | 1.0%                | Putnam     | 1,575       | 0% | 1                           | 1,576          |
| Duval        | 24,050        | 4%  | 250                         | 24,300         | 214                      | 0.9%                | Highlands  | 1,542       | 0% | 6                           | 1,548          |
| Pinellas     | 18,337        | 3%  | 129                         | 18,466         | 541                      | 3.0%                | Walton     | 1,345       | 0% | 121                         | 1,466          |
| Lee          | 16,882        | 3%  | 296                         | 17,178         | 371                      | 2.2%                | Sumter     | 1,428       | 0% | 8                           | 1,436          |
| Polk         | 15,055        | 3%  | 53                          | 15,108         | 353                      | 2.3%                | Desoto     | 1,395       | 0% | 3                           | 1,398          |
| Collier      | 10,591        | 2%  | 143                         | 10,734         | 151                      | 1.4%                | Nassau     | 1,216       | 0% | 80                          | 1,296          |
| Osceola      | 10,064        | 2%  | 82                          | 10,146         | 109                      | 1.1%                | Flagler    | 1,116       | 0% | 11                          | 1,127          |
| Escambia     | 9,213         | 2%  | 909                         | 10,122         | 147                      | 1.6%                | Okeechobee | 1,089       | 0% | 4                           | 1,093          |
| Manatee      | 9,560         | 2%  | 102                         | 9,662          | 245                      | 2.6%                | Taylor     | 1,066       | 0% | 3                           | 1,069          |
| Volusia      | 8,249         | 1%  | 59                          | 8,308          | 151                      | 1.8%                | Baker      | 1,059       | 0% | 0                           | 1,059          |
| Seminole     | 7,342         | 1%  | 28                          | 7,370          | 143                      | 1.9%                | Hardee     | 999         | 0% | 7                           | 1,006          |
| Pasco        | 7,310         | 1%  | 38                          | 7,348          | 145                      | 2.0%                | Washington | 900         | 0% | 10                          | 910            |
| Marion       | 7,016         | 1%  | 14                          | 7,030          | 111                      | 1.6%                | Lafayette  | 777         | 0% | 0                           | 777            |
| Sarasota     | 6,550         | 1%  | 54                          | 6,604          | 174                      | 2.7%                | Wakulla    | 747         | 0% | 6                           | 753            |
| Brevard      | 6,371         | 1%  | 21                          | 6,392          | 168                      | 2.6%                | Madison    | 735         | 0% | 13                          | 748            |
| St. Lucie    | 6,102         | 1%  | 23                          | 6,125          | 195                      | 3.2%                | Levy       | 732         | 0% | 4                           | 736            |
| Lake         | 5,455         | 1%  | 34                          | 5,489          | 79                       | 1.4%                | Unknown    | 221         | 0% | 514                         | 735            |
| Leon         | 5,174         | 1%  | 116                         | 5,290          | 26                       | 0.5%                | Gulf       | 710         | 0% | 10                          | 720            |
| Bay          | 4,646         | 1%  | 74                          | 4,720          | 61                       | 1.3%                | Hamilton   | 624         | 0% | 5                           | 629            |
| Alachua      | 4,426         | 1%  | 57                          | 4,483          | 27                       | 0.6%                | Dixie      | 572         | 0% | 0                           | 572            |
| Santa Rosa   | 4,089         | 1%  | 36                          | 4,125          | 45                       | 1.1%                | Bradford   | 554         | 0% | 0                           | 554            |
| Martin       | 3,882         | 1%  | 25                          | 3,907          | 104                      | 2.7%                | Holmes     | 514         | 0% | 10                          | 524            |
| St. Johns    | 3,838         | 1%  | 45                          | 3,883          | 42                       | 1.1%                | Calhoun    | 488         | 0% | 0                           | 488            |
| Okaloosa     | 3,625         | 1%  | 28                          | 3,653          | 50                       | 1.4%                | Jefferson  | 456         | 0% | 6                           | 462            |
| Clay         | 3,376         | 1%  | 13                          | 3,389          | 61                       | 1.8%                | Union      | 459         | 0% | 0                           | 459            |
| Columbia     | 2,974         | 1%  | 11                          | 2,985          | 24                       | 0.8%                | Franklin   | 446         | 0% | 3                           | 449            |
| Indian River | 2,603         | 0%  | 15                          | 2,618          | 62                       | 2.4%                | Glades     | 419         | 0% | 0                           | 419            |
| Charlotte    | 2,334         | 0%  | 6                           | 2,340          | 97                       | 4.2%                | Liberty    | 410         | 0% | 0                           | 410            |
| Suwannee     | 2,186         | 0%  | 17                          | 2,203          | 46                       | 2.1%                | Gilchrist  | 398         | 0% | 0                           | 398            |
| Hernando     | 2,146         | 0%  | 14                          | 2,160          | 56                       | 2.6%                | Total      | 557,337     |    | 5,948                       | 563,285        |
| Jackson      | 1,992         | 0%  | 15                          | 2,007          | 47                       | 2.4%                |            | ·           |    | <u> </u>                    |                |

FL

rate

1.3%

2.1%

2.2%

0.8%

1.9%

2.6%

1.3%

3.1%

1.4%

0.9%

1.3%

1.1%

0.5%

0.4%

0.8%

1.6%

0.3%

0.7%

1.4%

0.7%

0.0%

0.6%

0.6%

0.7%

0.7%

0.8%

1.6%

1.1%

1.1%

0.7%

0.7%

1.7%

1.8%

1.6%

FL

26

38

38

13

30

40

18

44

19

11

14

12

5

4

8

14

2

5

5

0

4

4

4

4

4

8

5

5

3

3

7

9,141

10

deaths

resident death

Data through Aug 13, 2020 verified as of Aug 14, 2020 at 09:25 AM

Data in this report are provisional and subject to change.

| City and county                            | Cases          |
|--|----------------|
| Miami, Dade                                | 85,048         |
| Orlando, Orange                            | 24,750         |
| Jacksonville, Duval                        | 22,443         |
| Hialeah, Dade                              | 20,485         |
| Tampa, Hillsborough                        | 20,291         |
| Fort Lauderdale, Broward                   | 14,443         |
| Hollywood, Broward                         | 12,545         |
| Homestead, Dade                            | 9,695          |
| West Palm Beach, Palm Beach                | 9,598          |
| Kissimmee, Osceola                         | 8,116          |
| Naples, Collier                            | 7,706          |
| Pompano Beach, Broward                     | 7,620          |
| Saint Petersburg, Pinellas                 | 7,563          |
| Pensacola, Escambia                        | 7,379          |
| Fort Myers, Lee                            | 6,947          |
| Bradenton, Manatee                         | 6,577          |
| Ocala, Marion                              | 5,585          |
| Lake Worth, Palm Beach                     | 5,323          |
| Boca Raton, Palm Beach                     | 5,254          |
| Tallahassee, Leon                          | 5,052          |
| Sarasota, Sarasota<br>Lakeland, Polk       | 4,802<br>4,705 |
| Miramar, Broward                           | 4,765          |
| Cape Coral, Lee                            | 3,930          |
| Clearwater, Pinellas                       | 3,631          |
| Port Saint Lucie, St. Lucie                | 3,603          |
| Miami Gardens, Dade                        | 3,578          |
| Gainesville, Alachua                       | 3,575          |
| Miami Beach, Dade                          | 3,477          |
| Lehigh Acres, Lee                          | 3,441          |
| Boynton Beach, Palm Beach                  | 3,431          |
| Panama City, Bay                           | 3,001          |
| Winter Haven, Polk                         | 2,986          |
| Coral Springs, Broward                     | 2,874          |
| Lake City, Columbia                        | 2,838          |
| Delray Beach, Palm Beach                   | 2,617          |
| Sunrise, Broward                           | 2,329          |
| Davie, Broward                             | 2,329          |
| Opa Locka, Dade                            | 2,307          |
| Milton, Santa Rosa                         | 2,273          |
| Fort Pierce, St. Lucie                     | 2,227          |
| Doral, Dade                                | 2,217          |
| Brandon, Hillsborough                      | 2,206          |
| Immokalee, Collier Riverview, Hillsborough | 2,174<br>2,121 |
| Plant City, Hillsborough                   | 2,121          |
| Apopka, Orange                             | 2,107          |
| Saint Augustine, St. Johns                 | 2,047          |
| Missing, Broward                           | 2,017          |
| Largo, Pinellas                            | 1,916          |
| Live Oak, Suwannee                         | 1,907          |
| North Miami Beach, Dade                    | 1,899          |
| Melbourne, Brevard                         | 1,876          |
| Stuart, Martin                             | 1,870          |
| Vero Beach, Indian River                   | 1,832          |
| Daytona Beach, Volusia                     | 1,827          |
| Deerfield Beach, Broward                   | 1,809          |
| Tamarac, Broward                           | 1,800          |
| Sanford, Seminole                          | 1,788          |

Data through Aug 13, 2020 verified as of Aug 14, 2020 at 09:25 AM

Data in this report are provisional and subject to change.

| City and county                             | Coord |
|---|-------|
| City and county                             | Cases |
| Plantation, Broward                         | 1,773 |
| Jupiter, Palm Beach                         | 1,748 |
| Saint Cloud, Osceola                        | 1,663 |
| New Port Richey, Pasco                      | 1,647 |
| Orange Park, Clay                           | 1,602 |
| Deltona, Volusia                            | 1,553 |
| Miami Lakes, Dade                           | 1,498 |
| Lake Worth Beach, Palm Beach                | 1,458 |
| Margate, Broward                            | 1,455 |
| Clermont, Lake                              | 1,419 |
| Palmetto, Manatee                           | 1,411 |
| Weston, Broward                             | 1,403 |
| Palm Bay, Brevard                           | 1,328 |
| Deland, Volusia                             | 1,313 |
| Fort Walton Beach, Okaloosa                 | 1,307 |
| North Lauderdale, Broward                   | 1,304 |
| Coral Gables, Dade                          | 1,280 |
| Coconut Creek, Broward                      | 1,255 |
| Palm Beach Gardens, Palm Beach              | 1,241 |
| Hallandale, Broward                         | 1,237 |
| Winter Garden, Orange                       | 1,234 |
| Arcadia, Desoto                             | 1,225 |
| Altamonte Springs, Seminole                 | 1,219 |
| Haines City, Polk                           | 1,218 |
| Davenport, Polk                             | 1,194 |
| Winter Park, Orange                         | 1,188 |
| Spring Hill, Hernando                       | 1,166 |
| Port Charlotte, Charlotte                   | 1,164 |
| Oviedo, Seminole                            | 1,138 |
| Ocoee, Orange                               | 1,131 |
| Bonita Springs, Lee                         | 1,114 |
| Royal Palm Beach, Palm Beach                | 1,079 |
| North Miami, Dade                           | 1,041 |
| Missing, Dade                               | 1,036 |
| Wellington, Palm Beach                      | 1,032 |
| Land O Lakes, Pasco                         | 1,031 |
| Okeechobee, Okeechobee                      | 1,030 |
| Quincy, Gadsden                             | 1,026 |
| Palm Harbor, Pinellas                       | 1,026 |
| Oakland Park, Broward                       | 1,018 |
| Wesley Chapel, Pasco                        | 1,011 |
| Perry, Taylor                               | 984   |
| Cutler Ridge, Dade                          | 983   |
| Clewiston, Hendry                           | 969   |
| Pinellas Park, Pinellas                     | 964   |
| Ruskin, Hillsborough                        | 946   |
| Indiantown, Martin                          | 933   |
| Valrico, Hillsborough                       | 912   |
| Punta Gorda, Charlotte                      | 908   |
| Lutz, Hillsborough                          |       |
| Pembroke Pines, Broward                     | 889   |
| Longwood, Seminole  Rollo Glado, Palm Roach | 882   |
| Belle Glade, Palm Beach                     | 866   |
| Century, Escambia                           | 865   |
| Seminole, Pinellas                          | 861   |
| Florida City, Dade                          | 848   |
| Missing, Palm Beach                         | 833   |
| Palm Coast, Flagler                         | 828   |
| Leesburg, Lake                              | 816   |

Data through Aug 13, 2020 verified as of Aug 14, 2020 at 09:25 AM

Data in this report are provisional and subject to change.

| City and county                   | Cases      |
|-----------------------------------|------------|
| Wimauma, Hillsborough             | 790        |
| Palatka, Putnam                   | 776        |
| Mayo, Lafayette                   | 760        |
| North Port, Sarasota              | 759        |
| Bartow, Polk                      | 751        |
| Casselberry, Seminole             | 751        |
| Windermere, Orange                | 745        |
| Key West, Monroe                  | 744        |
| Ormond Beach, Volusia             | 741        |
| Lynn Haven, Bay                   | 736        |
| Middleburg, Clay                  | 733        |
| Crestview, Okaloosa               | 724        |
| Graceville, Jackson               | 722        |
| Brooksville, Hernando             | 721        |
| Chipley, Washington               | 718        |
| Jacksonville Beach, Duval         | 714        |
| Cocoa, Brevard                    | 703        |
| Cantonment, Escambia              | 698        |
| Kissimmee, Polk                   | 692        |
| Auburndale, Polk                  | 683        |
| Sebring, Highlands                | 665        |
| Lake Mary, Seminole               | 654        |
| Tavares, Lake                     | 646        |
| Aventura, Dade                    | 644        |
| North Fort Myers, Lee             | 637        |
| Crawfordville, Wakulla            | 634        |
| Zephyrhills, Pasco                | 633        |
| Carol City, Dade                  | 625<br>624 |
| Dade City, Pasco                  | 624        |
| Hudson, Pasco<br>Sanderson, Baker | 619        |
| Panama City Beach, Bay            | 612        |
| Port Richey, Pasco                | 607        |
| Gulf Breeze, Santa Rosa           | 597        |
| Labelle, Hendry                   | 595        |
| Loxahatchee, Palm Beach           | 586        |
| Lake Wales, Polk                  | 574        |
| Port Orange, Volusia              | 571        |
| Tarpon Springs, Pinellas          | 561        |
| Riviera Beach, Palm Beach         | 546        |
| Venice, Sarasota                  | 546        |
| Winter Springs, Seminole          | 544        |
| Seffner, Hillsborough             | 536        |
| Mulberry, Polk                    | 533        |
| Marianna, Jackson                 | 529        |
| Maitland, Orange                  | 529        |
| Cooper City, Broward              | 521        |
| Sarasota, Manatee                 | 510        |
| Saint Johns, St. Johns            | 510        |
| Destin, Okaloosa                  | 506        |
| Orange City, Volusia              | 505        |
| Navarre, Santa Rosa               | 501        |
| Crossings, Dade                   | 494        |
| Holiday, Pasco                    | 491        |
| Avon Park, Highlands              | 487        |
| Ponte Vedra Beach, St. Johns      | 483        |
| Merritt Island, Brevard           | 478        |
| Santa Rosa Beach, Walton          | 468        |
| Fernandina Beach, Nassau          | 464        |

Data through Aug 13, 2020 verified as of Aug 14, 2020 at 09:25 AM

Data in this report are provisional and subject to change.

| City and county                | Cases |
|--------------------------------|-------|
| Missing, Collier               | 462   |
| South Bay, Palm Beach          | 461   |
| Eustis, Lake                   | 460   |
| Defuniak Springs, Walton       | 456   |
| Dunedin, Pinellas              | 453   |
| Wauchula, Hardee               | 450   |
| Dania, Broward                 | 447   |
| Titusville, Brevard            | 446   |
| Starke, Bradford               | 440   |
| Green Cove Springs, Clay       | 438   |
| The Villages, Sumter           | 437   |
| Madison, Madison               | 434   |
| Parrish, Manatee               | 425   |
| Jasper, Hamilton               | 419   |
| Pahokee, Palm Beach            | 419   |
| Inverness, Citrus              | 417   |
| Dover, Hillsborough            | 417   |
| Gibsonton, Hillsborough        | 417   |
| Fleming Island, Clay           | 414   |
| Niceville, Okaloosa            | 411   |
| Monticello, Jefferson          | 410   |
| Havana, Gadsden                | 406   |
| Wewahitchka, Gulf              | 406   |
| New Smyrna Beach, Volusia      | 405   |
| Lantana, Palm Beach            | 403   |
| Rockledge, Brevard             | 400   |
| Mount Dora, Lake               | 399   |
| Palm City, Martin              | 398   |
| Bonifay, Holmes                | 393   |
| South Miami, Dade              | 392   |
| Key Biscayne, Dade             | 388   |
| Moore Haven, Glades            | 388   |
| Estero, Lee                    | 386   |
| Odessa, Hillsborough           | 384   |
| Groveland, Lake                | 383   |
| Parkland, Broward              | 381   |
| Fellsmere, Indian River        | 377   |
| Pinecrest, Dade                | 371   |
| Missing, Hillsborough          | 370   |
| Lake Butler, Union             | 356   |
| Missing, Duval                 | 354   |
| Everglades National Park, Dade | 351   |
| Cross City, Dixie              | 350   |
| Crescent City, Putnam          | 342   |
| Bristol, Liberty               | 339   |
| Lauderdale Lakes, Broward      | 336   |
| Atlantic Beach, Duval          | 335   |
| Carrabelle, Franklin           | 333   |
| Blountstown, Calhoun           | 329   |
| Debary, Volusia                | 328   |
| Polk City, Polk                | 325   |
| Oldsmar, Pinellas              | 322   |
| Lauderhill, Broward            | 319   |
| Pace, Santa Rosa               | 317   |
| Missing, Orange                | 315   |
| South Miami Heights, Dade      | 311   |
| Hobe Sound, Martin             | 310   |
| Lithia, Hillsborough           | 305   |
| Palm Springs, Palm Beach       | 305   |

Data through Aug 13, 2020 verified as of Aug 14, 2020 at 09:25 AM

Data in this report are provisional and subject to change.

| City and county                        | Casas      |
|--|------------|
| City and county                        | Cases      |
| North Palm Beach, Palm Beach           | 299        |
| Sun City Center, Hillsborough          | 299        |
| El Portal, Dade                        | 290        |
| Missing, Pasco                         | 289        |
| Apollo Beach, Hillsborough             | 286        |
| Frostproof, Polk                       | 284        |
| Alachua, Alachua                       | 281        |
| Summerfield, Marion                    | 278        |
| Macclenny, Baker                       | 276        |
| Missing, Santa Rosa                    | 274        |
| Coconut Grove, Dade                    | 273        |
| Biscayne Park, Dade                    | 271        |
| Wilton Manors, Broward                 | 265        |
| Yulee, Nassau                          | 261        |
| Missing, St. Lucie                     | 257        |
| Missing, Polk                          | 256        |
| Missing, St. Johns                     | 255        |
| Sebastian, Indian River                | 253        |
| Ellenton, Manatee                      | 253        |
| Missing, Hendry                        | 249        |
| Bowling Green, Hardee                  | 249        |
| Belleview, Marion                      | 248        |
| Crystal River, Citrus                  | 245        |
| Fort Meade, Polk                       | 245        |
| Bushnell, Sumter                       | 244        |
| Williston, Levy                        | 241        |
| Ponte Vedra, St. Johns                 | 241        |
| Safety Harbor, Pinellas                | 240        |
| Trenton, Gilchrist                     | 240        |
| Chattahoochee, Gadsden                 | 235        |
| Wildwood, Sumter                       | 234        |
| Sneads, Jackson                        | 228        |
| Coral, Dade                            | 227<br>227 |
| Lake Placid, Highlands                 | 222        |
| Kendall, Dade                          | 219        |
| Dunnellon, Marion                      | 219        |
| Homosassa, Citrus                      | 213        |
| Port Saint Joe, Gulf                   | 209        |
| Key Largo, Monroe                      | 209        |
| Callahan, Nassau<br>Palmetto Bay, Dade | 205        |
| Chiefland, Levy                        | 203        |
| Jensen Beach, Martin                   | 203        |
| Mary Esther, Okaloosa                  | 203        |
| Lady Lake, Lake                        | 199        |
| Newberry, Alachua                      | 198        |
| Missing, Citrus                        | 197        |
| Old Town, Dixie                        | 189        |
| Uleta, Dade                            | 188        |
| Shalimar, Okaloosa                     | 187        |
| Mascotte, Lake                         | 186        |
| Edgewater, Volusia                     | 185        |
| Missing, Hardee                        | 181        |
| Missing, Volusia                       | 180        |
| Missing, Warion                        | 180        |
| Missing, Madison                       | 176        |
| Southwest Ranches, Broward             | 172        |
| Thonotosassa, Hillsborough             | 171        |
| Marathon, Monroe                       | 168        |
| maration, monitor                      | 100        |

Data through Aug 13, 2020 verified as of Aug 14, 2020 at 09:25 AM

Data in this report are provisional and subject to change.

| Note that city is not always received as part of | me mua |
|--|--------|
| City and county                                  | Cases  |
| Missing, Hernando                                | 167    |
| Freeport, Walton                                 | 167    |
| Missing, Osceola                                 | 167    |
| Jacksonville, St. Johns                          | 166    |
| Lecanto, Citrus                                  | 166    |
| Lake Alfred, Polk                                | 164    |
| Missing, Brevard                                 | 163    |
| Minneola, Lake                                   | 153    |
| Satellite Beach, Brevard                         | 148    |
| Marco Island, Collier                            | 147    |
| Missing, Highlands                               | 146    |
| Pierson, Volusia                                 | 145    |
| Missing, Seminole                                | 145    |
| Missing, Desoto                                  | 145    |
| West Melbourne, Brevard                          | 144    |
| Neptune Beach, Duval                             | 144    |
| Citra, Marion                                    | 142    |
| Spring Hill, Pasco                               | 142    |
| Bronson, Levy                                    | 141    |
| Missing, Monroe                                  | 141    |
| Nokomis, Sarasota                                | 140    |
| Coleman, Sumter                                  | 140    |
| Myakka City, Manatee                             | 140    |
| Cocoa Beach, Brevard                             | 139    |
| Hilliard, Nassau                                 | 139    |
| Sweetwater, Dade                                 | 136    |
| Midway, Gadsden                                  | 136    |
| Clearwater Beach, Pinellas                       | 136    |
| Sorrento, Lake                                   | 133    |
| Beverly Hills, Citrus                            | 133    |
| Missing, Martin                                  | 132    |
| Lake Park, Palm Beach                            | 130    |
| Jennings, Hamilton                               | 129    |
| Missing, Indian River                            | 128    |
| Englewood, Charlotte                             | 128    |
| Missing, Pinellas                                | 126    |
| Medley, Dade                                     | 126    |
| Malone, Jackson                                  | 125    |
| Fort White, Columbia                             | 123    |
| Gulfport, Pinellas                               | 123    |
| Tavernier, Monroe                                | 122    |
| Holly Hill, Volusia                              | 120    |
| De Leon Springs, Volusia                         | 120    |
| Miramar Beach, Walton                            | 118    |
| Bell, Gilchrist                                  | 117    |
| Missing, Sarasota                                | 117    |
| Molino, Escambia                                 | 115    |
| Golden Beach, Dade                               | 115    |
| Umatilla, Lake                                   | 112    |
| Jay, Santa Rosa                                  | 111    |
| High Springs, Alachua                            | 111    |
| Bunnell, Flagler                                 | 111    |
| Kenneth City, Pinellas                           | 110    |
| Missing, Nassau                                  | 110    |
| Fisher Island, Dade                              | 110    |
| Dunnellon, Citrus Fruitland Park, Lake           | 109    |
|  | 108    |
| Palm Beach, Palm Beach                           | 107    |
| Missing, Unknown                                 | 106    |

Data through Aug 13, 2020 verified as of Aug 14, 2020 at 09:25 AM

Data in this report are provisional and subject to change.

| City and county                | Cases    |
|--------------------------------|----------|
| Zolfo Springs, Hardee          | 105      |
| Hernando, Citrus               | 104      |
| Alva, Lee                      | 104      |
| Indialantic, Brevard           | 103      |
| Missing, Lee                   | 102      |
| Glen Saint Mary, Baker         | 101      |
| Englewood, Sarasota            | 97       |
| Cottondale, Jackson            | 96       |
| Gretna, Gadsden                | 96       |
| Keystone Heights, Clay         | 94       |
| East Palatka, Putnam           | 93       |
| Missing, Okaloosa              | 91       |
| Flagler Beach, Flagler         | 90       |
| Trinity, Pasco                 | 90       |
| Tequesta, Palm Beach           | 88       |
| Missing, Gulf                  | 87       |
| Missing, Clay                  | 87       |
| Oxford, Sumter                 | 86       |
| Youngstown, Bay                | 85       |
| Eagle Lake, Polk               | 84       |
| Missing, Lake                  | 84       |
| Missing, Flagler               | 84       |
| Gotha, Orange                  | 83       |
| Missing, Jackson               | 83       |
| Montverde, Lake                | 83       |
| South Daytona, Volusia         | 82       |
| Silver Springs, Marion         | 81       |
| Missing, Leon                  | 80       |
| Rotunda West, Charlotte        | 79       |
| Branford, Suwannee             | 79       |
| Archer, Alachua                | 78       |
| Hawthorne, Alachua             | 78       |
| Weeki Wachee, Hernando         | 78       |
| Greenwood, Jackson             | 78       |
| Chuluota, Seminole             | 78       |
| Cape Canaveral, Brevard        | 77<br>74 |
| Baker, Okaloosa                | 74       |
| Missing, Washington            | 73       |
| Altha, Calhoun<br>Dundee, Polk | 73       |
| White Springs, Hamilton        | 73       |
| Mims, Brevard                  | 73       |
| Osprey, Sarasota               | 73       |
| Olympia Heights, Dade          | 72       |
| Webster, Sumter                | 72       |
| Geneva, Seminole               | 71       |
| Interlachen, Putnam            | 71       |
| Fort Myers Beach, Lee          | 71       |
| Ocklawaha, Marion              | 69       |
| Zellwood, Orange               | 69       |
| Lake Panasoffkee, Sumter       | 68       |
| Missing, Levy                  | 68       |
| Southport, Bay                 | 68       |
| Hastings, St. Johns            | 68       |
| O Brien, Suwannee              | 66       |
| Vernon, Washington             | 66       |
| Avon Park, Polk                | 66       |
| Reddick, Marion                | 66       |
| Apalachicola, Franklin         | 65       |
|                                |          |

Data through Aug 13, 2020 verified as of Aug 14, 2020 at 09:25 AM

Data in this report are provisional and subject to change.

| City and county                         | Cases    |
|---|----------|
|   |          |
| Missing, Wakulla                        | 65       |
| Ave Maria, Collier                      | 64       |
| Satsuma, Putnam                         | 64       |
| Floral City, Citrus                     | 64       |
| Missing, Gadsden                        | 63       |
| Melbourne Beach, Brevard                | 63       |
| Missing, Manatee                        | 63       |
| Pomona Park, Putnam                     | 63       |
| West Miami, Dade                        | 62<br>62 |
| Missing, Baker                          | 62       |
| Greenville, Madison                     | 62       |
| Belle Isle, Orange<br>Missing, Escambia | 60       |
| Oakland, Orange                         | 60       |
| South Pasadena, Pinellas                | 59       |
| Raiford, Union                          | 59       |
| Grand Island, Lake                      | 57       |
| Indian Rocks Beach, Pinellas            | 56       |
| Missing, Okeechobee                     | 56       |
| Islamorada, Monroe                      | 55       |
| Missing, Calhoun                        | 54       |
| San Antonio, Pasco                      | 53       |
| Haverhill, Palm Beach                   | 53       |
| Missing, Walton                         | 53       |
| Missing, Sumter                         | 52       |
| Mcdavid, Escambia                       | 52       |
| Lawtey, Bradford                        | 51       |
| Indian Harbour Beach, Brevard           | 51       |
| Lakewood Ranch, Manatee                 | 51       |
| Grand Ridge, Jackson                    | 50       |
| Fountain, Bay                           | 50       |
| Bal Harbour, Dade                       | 49       |
| Seville, Volusia                        | 49       |
| Mcalpin, Suwannee                       | 49       |
| Bay Harbor Islands, Dade                | 49       |
| Surfside, Dade                          | 49       |
| Greenacres, Palm Beach                  | 48       |
| Viera, Brevard                          | 47       |
| Atlantis, Palm Beach                    | 47       |
| Alford, Jackson                         | 46       |
| Lee, Madison                            | 46       |
| Elkton, St. Johns                       | 45       |
| Poinciana, Polk                         | 44       |
| Morriston, Levy                         | 43       |
| Melrose, Putnam                         | 43       |
| Missing, Holmes                         | 43       |
| Stock Island, Monroe                    | 41       |
| Wellborn, Suwannee                      | 41       |
| Sanibel, Lee                            | 41       |
| Citrus Springs, Citrus                  | 41       |
| Missing, Taylor                         | 40       |
| Lake Hamilton, Polk                     | 40       |
| Astatula, Lake                          | 40       |
| Anthony, Marion                         | 40       |
| Christmas, Orange                       | 39       |
| Mangonia Park, Palm Beach               | 39       |
| Weirsdale, Marion                       | 38       |
| Center Hill, Sumter                     | 38       |
| Westville, Holmes                       | 38       |

Data through Aug 13, 2020 verified as of Aug 14, 2020 at 09:25 AM

Data in this report are provisional and subject to change.

| City and county                                  | Cases    |
|--|----------|
| Valparaiso, Okaloosa                             | 37       |
| Missing, Gilchrist                               | 37       |
| Celebration, Osceola                             | 37       |
| Babson Park, Polk                                | 37       |
| Howey-In-The-Hills, Lake                         | 36       |
| Juno Beach, Palm Beach                           | 36       |
| Micanopy, Alachua                                | 36       |
| Summerland Key, Monroe                           | 36       |
| Ponce De Leon, Holmes                            | 36       |
| Inlet Beach, Walton                              | 35       |
| Welaka, Putnam<br>Lauderdale By The Sea, Broward | 35<br>34 |
| Missing, Liberty                                 | 34       |
| Malabar, Brevard                                 | 34       |
| Hosford, Liberty                                 | 34       |
| Laurel Hill, Okaloosa                            | 33       |
| Bryceville, Nassau                               | 33       |
| Missing, Bay                                     | 33       |
| Cutler Bay, Dade                                 | 33       |
| Bokeelia, Lee                                    | 33       |
| Lake Helen, Volusia                              | 33       |
| Princeton, Dade                                  | 33       |
| Steinhatchee, Taylor                             | 32       |
| Eastpoint, Franklin                              | 32       |
| Hallandale Beach, Broward                        | 32       |
| Belleair, Pinellas                               | 32       |
| Missing, Suwannee                                | 32       |
| Missing, Bradford                                | 31       |
| Singer Island, Palm Beach                        | 31       |
| Osteen, Volusia                                  | 31       |
| Florida State University, Leon                   | 30       |
| Canal Point, Palm Beach Fern Park, Seminole      | 30       |
| Sumterville, Sumter                              | 29       |
| Madeira Beach, Pinellas                          | 29       |
| Missing, Jefferson                               | 29       |
| San Mateo, Putnam                                | 29       |
| Greensboro, Gadsden                              | 28       |
| Lady Lake, Sumter                                | 28       |
| Big Pine Key, Monroe                             | 28       |
| Destin, Walton                                   | 27       |
| Hypoluxo, Palm Beach                             | 27       |
| Caryville, Washington                            | 27       |
| Felda, Hendry                                    | 26       |
| Naranja, Dade                                    | 26       |
| Eglin Air Force Base, Okaloosa                   | 25       |
| Yalaha, Lake                                     | 25       |
| Bradenton Beach, Manatee                         | 25       |
| The Villages, Lake                               | 25       |
| Unknown, Orange                                  | 25       |
| Patrick Air Force Base, Brevard                  | 25       |
| Edgewood, Orange Missing Charlotto               | 24<br>24 |
| Missing, Charlotte Belleair Beach, Pinellas      | 24       |
| Saint James City, Lee                            | 24       |
| Astor, Lake                                      | 24       |
| Holt, Okaloosa                                   | 24       |
| Paisley, Lake                                    | 23       |
| Ochopee, Collier                                 | 23       |
| .   /  |          |

Data through Aug 13, 2020 verified as of Aug 14, 2020 at 09:25 AM

Data in this report are provisional and subject to change.

| O't and a south                      | 0        |
|--------------------------------------|----------|
| City and county                      | Cases    |
| Oak Hill, Volusia                    | 23       |
| Panacea, Wakulla                     | 22       |
| Florida Dept Of Corrections, Union   | 22       |
| Jupiter, Martin                      | 22       |
| Missing, Union                       | 22       |
| Missing, Dixie                       | 22       |
| Odessa, Pasco                        | 22       |
| Sunny Isles Beach, Dade              | 22       |
| Kindred, Osceola                     | 21       |
| Altoona, Lake                        | 21       |
| Grant-Valkaria, Brevard              | 21       |
| Longboat Key, Manatee                | 21       |
| Campbellton, Jackson                 | 21       |
| Clarksville, Calhoun                 | 21       |
| Sopchoppy, Wakulla                   | 20       |
| Fort Mccoy, Marion                   | 20       |
| Fruit Cove, St. Johns                | 20       |
| Baldwin, Duval                       | 19       |
| Crystal Beach, Pinellas              | 19       |
| Waldo, Alachua                       | 19       |
| Temple Terrace, Hillsborough         | 19       |
| Callaway, Bay                        | 18       |
| Placida, Charlotte                   | 18       |
| Miami Springs, Dade                  | 18       |
| Hialeah Gardens, Dade                | 18<br>18 |
| Kissimmee, Orange                    |          |
| Air Mail Facility, Dade              | 18       |
| Brooker, Bradford                    | 18<br>18 |
| Ponce Inlet, Volusia                 | 17       |
| Alafaya, Orange<br>Lamont, Jefferson | 17<br>17 |
| Pinetta, Madison                     | 17       |
| Holmes Beach, Manatee                | 17       |
| Georgetown, Putnam                   | 17       |
| Tice, Lee                            | 16       |
| Waverly, Polk                        | 16       |
| Cloud Lake, Palm Beach               | 15       |
| Okahumpka, Lake                      | 15       |
| Flemington, Marion                   | 15       |
| Tierra Verde, Pinellas               | 15       |
| North Bay Village, Dade              | 15       |
| Missing, Franklin                    | 15       |
| Inglis, Levy                         | 15       |
| Hollister, Putnam                    | 14       |
| Ona, Hardee                          | 14       |
| Miami Shores, Dade                   | 14       |
| Carrollwood, Hillsborough            | 14       |
| Florahome, Putnam                    | 14       |
| Dinsmore, Duval                      | 14       |
| Matlacha, Lee                        | 13       |
| Lighthouse Point, Broward            | 13       |
| Walnut Hill, Escambia                | 13       |
| Village Of Palmetto Bay, Dade        | 13       |
| West Park, Broward                   | 13       |
| Santa Fe, Alachua                    | 13       |
| Terra Ceia, Manatee                  | 12       |
| Eaton Park, Polk                     | 12       |
| Bascom, Jackson                      | 12       |
| Harmony, Osceola                     | 12       |
| -                                    |          |

Data through Aug 13, 2020 verified as of Aug 14, 2020 at 09:25 AM

Data in this report are provisional and subject to change.

| City and county                               | Cases    |
|---|----------|
| Fort Denaud, Hendry                           | 12       |
| Nocatee, Desoto                               | 12       |
| Barefoot Bay, Brevard                         | 12       |
| Palm Shores, Brevard                          | 12       |
| Winter Park, Seminole                         | 12       |
| Saint Pete Beach, Pinellas                    | 12       |
| Sebastian, Brevard                            | 11       |
| Mexico Beach, Bay                             | 11       |
| Bellview, Escambia                            | 11       |
| Bay Pines, Pinellas                           | 11       |
| Unknown, Dade                                 | 11       |
| Hampton, Bradford                             | 11<br>11 |
| Missing, Glades<br>Miami, Unknown             | 11       |
| Intercession City, Osceola                    | 11       |
| Highland Beach, Palm Beach                    | 11       |
| North Redington Beach, Pinellas               | 11       |
| Dania Beach, Broward                          | 11       |
| Sun City, Hillsborough                        | 11       |
| Goulds, Dade                                  | 11       |
| Balm, Hillsborough                            | 10       |
| Lake Suzy, Desoto                             | 10       |
| Missing, Lafayette                            | 10       |
| Village Of Wellington, Palm Beach             | 10       |
| Ocean Ridge, Palm Beach                       | 10       |
| Heathrow, Seminole                            | 10       |
| Hiawassee, Orange                             | 10       |
| Bayonet Point, Pasco                          | 10       |
| Labelle, Glades                               | 10       |
| Palmdale, Glades                              | 10       |
| Tyndall Air Force Base, Bay                   | 10       |
| Kinard, Calhoun                               | 9        |
| Bagdad, Santa Rosa                            | 9        |
| La Crosse, Alachua                            | 9        |
| Treasure Island, Pinellas                     | 9        |
| Lorida, Highlands                             | 9        |
| Missing, Alachua                              | 9        |
| Tioga, Alachua                                | 9        |
| Highland City, Polk                           | 9        |
| Cedar Key, Levy                               | 8        |
| Dowling Park, Suwannee                        | 8        |
| Orange Lake, Marion Homosassa Springs, Citrus | 8        |
| Key Colony Beach, Monroe                      | 8        |
| Enterprise, Volusia                           | 8        |
| Hernando Beach, Hernando                      | 8        |
| Wabasso, Indian River                         | 8        |
| Sydney, Hillsborough                          | 8        |
| Kathleen, Polk                                | 8        |
| Reunion, Osceola                              | 8        |
| Pensacola Beach, Santa Rosa                   | 7        |
| Lutz, Pasco                                   | 7        |
| Bradley, Polk                                 | 7        |
| Tangerine, Orange                             | 7        |
| Eloise, Polk                                  | 7        |
| Gonzalez, Escambia                            | 7        |
| Aloma, Orange                                 | 7        |
| Branford, Lafayette                           | 7        |
| Buena Ventura Lakes, Osceola                  | 7        |

Data through Aug 13, 2020 verified as of Aug 14, 2020 at 09:25 AM

Data in this report are provisional and subject to change.

| City and county                             | Cases  |
|---|--------|
| Kenansville, Osceola                        | 7      |
| University Of Miami, Dade                   | 7      |
| Wahneta, Polk                               | 7      |
| Venus, Highlands                            | 7      |
| Pasadena, Pinellas                          | 6      |
| Goodland, Collier                           | 6      |
| Missing, Putnam                             | 6      |
| Psl, Unknown                                | 6      |
| Lacoochee, Pasco                            | 6      |
| North Venice, Sarasota                      | 6      |
| Jacksonville, Unknown                       | 6<br>6 |
| Quail Heights, Dade<br>Maitland, Seminole   | 6      |
| Azalea Park, Orange                         | 6      |
| Palma Sola, Manatee                         | 6      |
| Paxton, Walton                              | 6      |
| Penney Farms, Clay                          | 5      |
| Murdock, Charlotte                          | 5      |
| Woodville, Leon                             | 5      |
| Long Boat Key, Manatee                      | 5      |
| Missing, Columbia                           | 5      |
| Ebro, Washington                            | 5      |
| Crystal Springs, Pasco                      | 5      |
| Homeland, Polk                              | 5      |
| Hialeah, Unknown                            | 5      |
| Long Key, Monroe                            | 5      |
| Sparr, Marion                               | 5      |
| Ponce De Leon, Walton                       | 5      |
| Palm Beach Shores, Palm Beach               | 5      |
| Saint Lucie West, St. Lucie                 | 5      |
| Ferndale, Lake                              | 5      |
| Lockhart, Orange                            | 5      |
| Hallandle Beach, Broward                    | 5      |
| Parker, Bay                                 | 5      |
| Mango, Hillsborough                         | 5      |
| Shady Grove, Taylor                         | 5      |
| West Panama City Beach, Bay                 | 5<br>5 |
| Indian Lake Estates, Polk Centerville, Leon | 5      |
| Poinciana, Osceola                          | 5      |
| Rubonia, Manatee                            | 5      |
| Steinhatchee, Dixie                         | 5      |
| Eatonville, Orange                          | 5      |
| Nichols, Polk                               | 5      |
| South Palm Beach, Palm Beach                | 5      |
| Perdido Key, Escambia                       | 5      |
| Altamonte Springs, Orange                   | 5      |
| Perrine, Dade                               | 5      |
| West Delray Beach, Palm Beach               | 5      |
| Orlando, Osceola                            | 4      |
| Nobleton, Hernando                          | 4      |
| Northdale, Hillsborough                     | 4      |
| Celebration, Orange                         | 4      |
| Durant, Hillsborough                        | 4      |
| Leisure City, Dade                          | 4      |
| Oneco, Manatee                              | 4      |
| Hollywood, Unknown                          | 4      |
| Gulf Stream, Palm Beach                     | 4      |
| City Of Sunrise, Broward                    | 4      |

Data through Aug 13, 2020 verified as of Aug 14, 2020 at 09:25 AM

Data in this report are provisional and subject to change.

| City and county            | Cases |
|----------------------------|-------|
| Tallevast, Manatee         | 4     |
| Indian Creek Village, Dade | 4     |
| Lehigh, Lee                | 4     |
| Lulu, Columbia             | 4     |
| Ybor City, Hillsborough    | 4     |
| Gulf Hammock, Levy         | 4     |
| Ft Pierce, St. Lucie       | 4     |
| Maxville, Duval            | 4     |
| Sewalls Point, Martin      | 4     |
| Mayport, Duval             | 4     |
| Manalapan, Palm Beach      | 4     |
| Pembroke Park, Broward     | 4     |
| Buckingham, Lee            | 4     |
| Boca Grande, Lee           | 4     |
| Lowell, Marion             | 4     |
| Little Torch Key, Monroe   | 4     |
| Laud-By-The-Sea, Broward   | 4     |
| Micco, Brevard             | 4     |
| Fort Lauderdale, Unknown   | 4     |
| Siesta Key, Sarasota       | 4     |
| Ridge Manor, Pasco         | 4     |
| Trilby, Pasco              | 4     |
| Horseshoe Beach, Dixie     | 4     |
| Cudjoe Key, Monroe         | 4     |
| Davenport, Osceola         | 4     |
| Bonifay, Washington        | 4     |
| Lake City, Suwannee        | 4     |
| Yankeetown, Levy           | 4     |
| Plymouth, Orange           | 4     |
| Telogia, Liberty           | 3     |
| Green Acres, Palm Beach    | 3     |
| Champions Gate, Polk       | 3     |
| Alturas, Polk              | 3     |
| Fort Ogden, Desoto         | 3     |
| Forest City, Orange        | 3     |
| Cottondale, Washington     | 3     |
| Duette, Manatee            | 3     |
| East Lake, Marion          | 3     |
| Bayshore Gardens, Manatee  | 3     |
| Anna Maria, Manatee        | 3     |
| Everglades City, Collier   | 3     |
| Port Salerno, Martin       | 3     |
| Missing, Hamilton          | 3     |
| University Park, Manatee   | 3     |
| Orlando, Unknown           | 3     |
| Captiva, Lee               | 3     |
| Belleair Bluffs, Pinellas  | 3     |
| Lynbrook, Broward          | 3     |
| Lake Monroe, Seminole      | 3     |
| Indian Shores, Pinellas    | 3     |
| Lake Como, Putnam          | 3     |
| Candler, Marion            | 3     |
| Cortez, Manatee            | 3     |
| Graceville, Holmes         | 3     |
| Pine Hills, Orange         | 3     |
| Pine Castle, Orange        | 3     |
| Ozona, Pinellas            | 3     |
| Miami Gardens, Unknown     | 3     |
| Saint Marks, Wakulla       | 3     |

Data through Aug 13, 2020 verified as of Aug 14, 2020 at 09:25 AM

Data in this report are provisional and subject to change.

| City and county                    | Cases |
|------------------------------------|-------|
|                                    |       |
| Lakeshore, Polk                    | 3     |
| Braden River, Manatee              | 3     |
| Fpo, Duval                         | 3     |
| Fanning Springs, Gilchrist         | 3     |
| Elfers, Pasco                      | 3     |
| Indian River Shores, Indian River  | 3     |
| International Service Center, Dade | 3     |
| Mayport Naval Housing, Duval       | 3     |
| Miromar Lakes, Lee                 | 3     |
| Miami, Broward                     | 3     |
| Westchase, Hillsborough            | 3     |
| Vernon, Bay                        | 3     |
| Virginia Gardens, Dade             | 3     |
| New Smyrna, Volusia                | 3     |
| Mount Plymouth, Lake               | 3     |
| Miramar, Unknown                   | 3     |
| Lauderhill, Unknown                | 3     |
| Point Washington, Walton           | 3     |
| Port Saint John, Brevard           | 3     |
| Saint Leo, Pasco                   | 3     |
| West Palm Beach, Unknown           | 3     |
| Sand Lake, Orange                  | 2     |
| Roseland, Indian River             | 2     |
| Mount Dora, Orange                 | 2     |
| Lake Butler, Bradford              | 2     |
| Jonesville, Alachua                | 2     |
| Miami, Martin                      | 2     |
| Mcintosh, Marion                   | 2     |
| El Jobean, Charlotte               | 2     |
| Basinger, Okeechobee               | 2     |
| Dade City, Hernando                | 2     |
| Fort Lauderdale, Dade              | 2     |
| Oakland Park, Unknown              | 2     |
| Palma Ceia, Hillsborough           | 2     |
| Orange Springs, Marion             | 2     |
| Panomo City, Bay                   | 2     |
| Wakulla Springs, Wakulla           | 2     |
| Union Park, Orange                 | 2     |
| Suwannee, Dixie                    | 2     |
| Samoset, Manatee                   | 2     |
| Holder, Citrus                     | 2     |
| Evinston, Alachua                  | 2     |
| Earleton, Alachua                  | 2     |
| Clewiston, Palm Beach              | 2     |
| Bayou George, Bay                  | 2     |
| San Carlos Park, Lee               | 2     |
| Shady Hills, Pasco                 | 2     |
| Pompano Beach, Unknown             | 2     |
| Sorrento, Orange                   | 2     |
| Miramar, Dade                      | 2     |
| Mesa, Unknown                      | 2     |
| Longboat Key, Sarasota             | 2     |
| Ormond Beach, Flagler              | 2     |
| University Of Tampa, Hillsborough  | 2     |
| White Springs, Columbia            | 2     |
| Venice, Manatee                    | 2     |
| Unknown, Seminole                  | 2     |
| Sugarloaf, Monroe                  | 2     |
| Lamont, Taylor                     | 2     |

Data through Aug 13, 2020 verified as of Aug 14, 2020 at 09:25 AM

Data in this report are provisional and subject to change.

| City and county                              | Cases |
|--|-------|
| Miccosukee, Leon                             | 2     |
| Milligan, Okaloosa                           | 2     |
| Homeless, Pinellas                           | 2     |
| Glenwood, Volusia                            | 2     |
| Gulf Breeze, Escambia                        | 2     |
| Cypress, Jackson                             | 2     |
| Clarcona, Orange                             | 2     |
| Deerfield Beach, Unknown                     | 2     |
| Orlando, Seminole                            | 2     |
| Oklawaha, Marion                             | 2     |
| Laurel, Sarasota                             | 2     |
| Tampa, Pinellas                              | 2     |
| Sunny Hills, Washington                      | 2     |
| Switzerland, St. Johns                       | 2     |
| White City, Gulf                             | 2     |
| University Of FI, Alachua                    | 2     |
| Unknown, Palm Beach                          | 2     |
| Watersound, Walton                           | 2     |
| Grandin, Putnam                              | 2     |
| Hollywood, Dade                              | 2     |
| Inlet Beach, Bay                             | 2     |
| Jensen Beach, St. Lucie                      | 2     |
| Hawthorne, Putnam                            | 2     |
| Loxahatchee Groves, Palm Beach               | 2     |
| Apopka, Seminole                             | 2     |
| Archer, Levy                                 | 2     |
| Hallandale Beach, Unknown                    | 2     |
| Fairfield, Marion                            | 2     |
| Ramrod Key, Monroe                           | 2     |
| Port Saint Lucie, Martin                     | 2     |
| Ponte Vedra, Duval                           | 2     |
| Port Charlotte, Unknown                      | 2     |
| Unknown, Broward                             | 2     |
| River Ranch, Polk                            | 2     |
| Trenton, Levy                                | 2     |
| The Villages, Marion                         |       |
| Valkaria, Brevard<br>West Bradenton, Manatee | 2     |
| Madison, Unknown                             | 2     |
| Margate, Unknown                             | 2     |
| Redington Beach, Pinellas                    | 2     |
| Redington Shores, Pinellas                   | 2     |
| Town N Country, Hillsborough                 | 2     |
| Fort Charlotte, Charlotte                    | 2     |
| Gibsonia, Polk                               | 2     |
| Lealman, Pinellas                            | 2     |
| Destin, Unknown                              | 2     |
| Daytona Beach Shores, Volusia                | 2     |
| Chokoloskee, Collier                         | 2     |
| Goldenrod, Seminole                          | 2     |
| Lake Harbor, Palm Beach                      | 2     |
| Loughman, Polk                               | 2     |
| Westlake, Palm Beach                         | 2     |
| Scottsmoor, Brevard                          | 2     |
| Orlando, Brevard                             | 2     |
| Palm Coast, Orange                           | 1     |
| Opa Locka, Unknown                           | 1     |
| Orange, Orange                               | 1     |
| Sea Ranch Lakes, Broward                     | 1     |
|  |       |

Data through Aug 13, 2020 verified as of Aug 14, 2020 at 09:25 AM

Data in this report are provisional and subject to change.

| City and county                                | Cases |
|--|-------|
|  | _     |
| Port Charlotte FI, Unknown                     | 1     |
| Rosemary Beach, Bay                            | 1     |
| Saint Cloud, Orange                            | 1     |
| Saint Petersburg, Dade<br>San Pedro Sula, Dade | 1     |
| Wimauma, Manatee                               | 1     |
| Seminole, Orange                               | 1     |
| Tampa, Dade                                    | 1     |
| Miami Granders, Dade                           | 1     |
| Los Angeles, Polk                              | 1     |
| Lanark Village, Franklin                       | 1     |
| Grand Island, Unknown                          | 1     |
| Hialean, Unknown                               | 1     |
| Holt, Unknown                                  | 1     |
| Bostwick, Putnam                               | 1     |
| Brewton, Escambia                              | 1     |
| Cosselberry, Orange                            | 1     |
| Crestview, Dade                                | 1     |
| Darien, Pasco                                  | 1     |
| 999999, Okaloosa                               | 1     |
| Bartow, Unknown                                | 1     |
| Boca Rotan, Unknown                            | 1     |
| Caryville, Holmes                              | 1     |
| Cassadaga, Volusia                             | 1     |
| Fort Myers, Seminole                           | 1     |
| Fwb, Unknown                                   | 1     |
| Gastonia, Polk                                 | 1     |
| Deltona , Volusia                              | 1     |
| Eustic, Unknown                                | 1     |
| Everett, Dade                                  | 1     |
| Apopka, Unknown                                | 1     |
| Alligator Point, Wakulla                       | 1     |
| Amelia City, Nassau                            | 1     |
| Bonita Springs, Collier                        | 1     |
| Hurlburt Field, Okaloosa                       | 1     |
| Homeless, Dade                                 | 1     |
| Jacksonville, Dade                             | 1     |
| Ft Pierce, Unknown                             | 1     |
| Garland, Orange                                | 1     |
| Florida Power & Light Co, Dade                 | 1     |
| Hallandate Ben, Unknown                        | 1     |
| Greenacres, Unknown                            | 1     |
| University Of Central FI, Orange               | 1     |
| Unknown Out Of Area, Duval                     | 1     |
| Valrico, Orange                                | 1     |
| Tampa, Orange                                  | 1     |
| South Fort Myers, Lee                          | 1     |
| Palm City, Unknown                             | 1     |
| Mc Dade, Broward                               | 1     |
| Miamt, Dade                                    | 1     |
| Mid Florida, Seminole                          | 1     |
| Longwood, Orange                               | 1     |
| Live Oak, Columbia                             | 1     |
| Olrando, Orange                                | 1     |
| Ocala, Unknown                                 | 1     |
| Ocean Breeze, Martin                           | 1     |
| N/A, Duval                                     | 1     |
| Nokomis, Palm Beach<br>Winterpark, Unknown     | 1     |
| winterpark, olikilowii                         | Τ.    |

Data through Aug 13, 2020 verified as of Aug 14, 2020 at 09:25 AM

Data in this report are provisional and subject to change.

| City and county  | Cases |
|--|-------|
|  |       |
| West Villages, Sargesta                                  | 1     |
| West Villages, Sarasota                                  | 1     |
| Washington, Unknown                                      | 1     |
| Wintergarden, Orange Saint Augusaintine Beach, St. Johns | 1     |
| _  | 1     |
| Seven Springs, Pasco<br>Unkown, Seminole                 | 1     |
|  | 1     |
| Tallahassee, Unknown                                     |       |
| South Miami, Unknown                                     | 1     |
| Port Everglades, Broward                                 |       |
| Newark, Broward  | 1     |
| Niceville, Walton  Mount Pleasant, Gadsden               | 1     |
|  | 1     |
| Davenport, Orange  |       |
| Harrison, Pinellas                                       | 1     |
| Boca Raton, Orange                                       |       |
| Brooksville, Pasco                                       | 1     |
| Middlesburg, Duval                                       |       |
| Miami, Palm Beach  | 1     |
| Immokalee, Lee   |       |
| Jupiter, Duval   | 1     |
| Lake Geneva, Clay  |       |
| Jacksonville Beach, Collier                              | 1     |
| Jacksonville, Broward                                    |       |
| Jacksonville, Clay                                       | 1     |
| Hispanic, St. Lucie                                      |       |
| Kissimmee, Brevard                                       | 1     |
| Florence Villa, Polk                                     | 1     |
| Fort Pierce, Martin                                      | 1     |
| Estero, Collier  | 1     |
| FI, Dade   |       |
| Fellsmele, Brevard                                       | 1     |
| Clermont, Orange   | 1     |
| Clermont, Polk   | 1     |
| Dade City, Hillsborough  Doctors Inlet, Clay             | 1     |
|  | 1     |
| Celeste, Broward<br>99, Unknown                          | 1     |
| Bay Lake, Orange   | 1     |
| Beverly Beach, Flagler                                   | 1     |
| Aollywoss, Dade  | 1     |
| Tewksbury, Orange  | 1     |
| Unknown, Columbia  | 1     |
| Wesley Chapel, Alachua                                   | 1     |
| Wester, Alachua Wester, Dade                             | 1     |
|  | 1     |
| Tampa Palms, Hillsborough Tarpon Springs, Pasco          | 1     |
|  | 1     |
| San Antonio, Unknown                                     |       |
| South Daytona Beach, Volusia Miamf, Dade                 | 1     |
| Olustee, Baker   | 1     |
| Opalocka, Dade   | 1     |
| ·  | 1     |
| Okeechobee, St. Lucie                                    | 1     |
| Pine Ridge, Citrus                                       |       |
| Deerfield, Broward                                       | 1     |
| Coconut Ck, Unknown                                      | 1     |
| Carl Fisher, Dade  | 1     |
| Apollo Beach, Manatee<br>32428, Washington               | 1     |
| JZTZO, Wasilligion                                       | Т     |

Data through Aug 13, 2020 verified as of Aug 14, 2020 at 09:25 AM

Data in this report are provisional and subject to change.

| Note that city is not always received as part of | trie iriitia |
|--|--------------|
| City and county                                  | Cases        |
| Alpharetta, Broward                              | 1            |
| Hallandale, Unknown                              | 1            |
| Hutchinson Island, St. Lucie                     | 1            |
| Hoclywsod, Dade                                  | 1            |
| Homeless, Hillsborough                           | 1            |
| Lakeland, Unknown                                | 1            |
| Jacksonville, Orange                             | 1            |
| Miamc, Dade                                      | 1            |
| Layton, Monroe                                   | 1            |
| Lehigh Acers, Lee                                | 1            |
| Los Angeles, Dade                                | 1            |
| Tamarac, Dade                                    | 1            |
| Unknown, Volusia                                 | 1            |
| Westville, Walton                                | 1            |
| Pass-A-Grille Beach, Pinellas                    | 1            |
| Pensacola Beach, Escambia                        | 1            |
| Pensacola, Unknown                               | 1            |
| Port Saint Lucie, Palm Beach                     | 1            |
| Rocky Point, Hillsborough                        | 1            |
| Rosemary Beach, Walton                           | 1            |
| Saint Johns, Duval                               | 1            |
| Salt Springs, Marion                             | 1            |
| New Port Richey, Unknown                         | 1            |
| Northport, Sarasota                              | 1            |
| Other, Dade                                      | 1            |
| Orl, Osceola                                     | 1            |
| Unk, Alachua                                     | 1            |
| Unknown, Charlotte                               | 1            |
| Wtixrat, Dade                                    | 1            |
| Yeehaw, Okeechobee                               | 1            |
| Panama City, Unknown                             | 1            |
| Perth Amboy, Hillsborough                        | 1            |
| Oldsrav, Manatee                                 | 1            |
| Monroe, Hillsborough                             | 1            |
| Morriston, Marion                                | 1            |
| North Fort Myers, Charlotte                      | 1            |
| North Laud, Unknown                              | 1            |
| Lucedale, St. Lucie                              | 1            |
| Sunrtise, Dade                                   | 1            |
| Uknown, Unknown                                  | 1            |
| Unable To Obtain, Palm Beach                     | 1            |
| Watersound, Bay                                  | 1            |
| Punta Gorda, Unknown                             | 1            |
| Rivera Beach, Palm Beach                         | 1            |
| Sharpes, Brevard                                 | 1            |
| Sanford, Orange                                  | 1            |
| Babcock Ranch, Charlotte                         |              |
| Alva, Escambia Branford, Gilchrist               | 1            |
| •  | 1            |
| Champions Gate, Osceola Brentwood, Citrus        | 1            |
| Cape Haze, Charlotte                             | 1            |
| Davie, Unknown                                   | 1            |
| Duck Key, Monroe                                 | 1            |
| Hialeahgardens, Dade                             | 1            |
| Jacksonville, Nassau                             | 1            |
| Homossa, Orange                                  | 1            |
| Hosford, Calhoun                                 | 1            |
| Interlachen, Duval                               | 1            |
| condonon, Davar                                  |              |

Data through Aug 13, 2020 verified as of Aug 14, 2020 at 09:25 AM

Data in this report are provisional and subject to change.

|   | the midd |
|---|----------|
| City and county                                     | Cases    |
| Jacksonville Naval Air Station, Duval               | 1        |
| Jacksonville Naval Hospital, Duval                  | 1        |
| Fellsmere, Brevard                                  | 1        |
| Fernandina, Nassau                                  | 1        |
| Fwb, Escambia                                       | 1        |
| Graham, Bradford                                    | 1        |
| Cross Key, Monroe                                   | 1        |
| Cypress Gardens, Polk                               | 1        |
| Indian Rock Beach, Pinellas                         | 1        |
| Hillsboro Beach, Broward                            | 1        |
| Greenville, Taylor                                  | 1        |
| Miamksaohes, Dade                                   | 1        |
| Metter, Manatee                                     | 1        |
| Mexico Beach, Gulf                                  | 1        |
| Miami Dade, Unknown                                 | 1        |
| Lauderdale Lakes, Unknown                           | 1        |
| Jupiter Inlet, Palm Beach                           | 1        |
| Sarasota, Unknown                                   | 1        |
| Seacrest, Walton                                    | 1        |
| Salem, Taylor                                       | 1        |
| Pinellas Park, Pasco                                | 1        |
| Pooler, Broward                                     | 1        |
| Syracuse, Unknown                                   | 1        |
| Twentynine Palms, Broward                           | 1        |
| St Cloud, Orange                                    | 1        |
| Sunrise, Unknown                                    | 1        |
| Unknown, Manatee                                    | 1        |
| Pennsacola, Escambia                                | 1        |
| Pensacola, Dade                                     | 1        |
| Orlando, Manatee                                    | 1        |
| Okeechobee, Martin                                  | 1        |
| Okeechobi, Unknown                                  | 1        |
| North Lauderdale, Unknown                           | 1        |
| North Mami, Palm Beach                              | 1        |
| North Port, Manatee Windermere, Unknown             | 1        |
| ,   | 1        |
| Xifamk, Dade Florida International University, Dade | 1        |
| Franklin, Orange                                    | 1        |
| Clearwater, Hillsborough                            | 1        |
| Apo, Collier  | 1        |
| Big Torch Key, Monroe                               | 1        |
| Bonifay, Unknown                                    | 1        |
| Arcadia, Unknown                                    | 1        |
| Astor, Volusia                                      | 1        |
| At Large, Broward                                   | 1        |
| Austin, Dade  | 1        |
| Mayport Naval Station, Duval                        | 1        |
| Litchfield Park, Unknown                            | 1        |
| Laurel Hill, Walton                                 | 1        |
| Marathon Shores, Monroe                             | 1        |
| Lake Worth, Unknown                                 | 1        |
| Haines City, Orange                                 | 1        |
| Jena, Taylor  | 1        |
| New Church, Palm Beach                              | 1        |
| New Port Richey, Hillsborough                       | 1        |
| Okeechobee, Highlands                               | 1        |
| Okeechobee, Unknown                                 | 1        |
| Orange Park, Duval                                  | 1        |
|   |          |

Data through Aug 13, 2020 verified as of Aug 14, 2020 at 09:25 AM

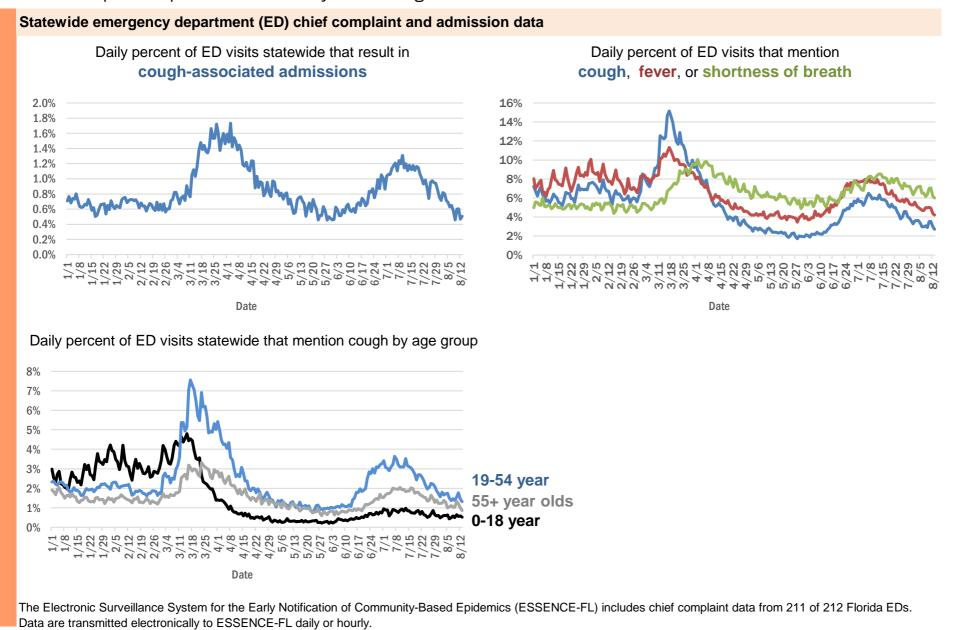
Data in this report are provisional and subject to change.

| City and county                    | Cases   |
|------------------------------------|---------|
| Seacrest, Bay                      | 1       |
| Stiamk, Dade                       | 1       |
| Sugarloaf Key, Monroe              | 1       |
| Port St Luice, Unknown             | 1       |
| Rices Landing, Dade                | 1       |
| Pensacola Naval Hospital, Escambia | 1       |
| West Hollywood, Broward            | 1       |
| Unknown Out Of Area, Palm Beach    | 1       |
| Unknown, Duval                     | 1       |
| Weston, Unknown                    | 1       |
| Winter Springs, Orange             | 1       |
| Total                              | 557,337 |

#### **COVID-19: additional surveillance information**

Data through Aug 13, 2020 verified as of Aug 14, 2020 at 09:25 AM

Data in this report are provisional and subject to change.



# **COVID-19: All Florida residents with test results reported**

Data through Aug 13, 2020 verified as of Aug 14, 2020 at 09:25 AM

Data in this report are provisional and subject to change.

The table below includes persons with laboratory results that the Department of Health has received electronically or by mail/fax for Florida residents.

| County       | Awaiting       | Inconclusive | Negative | Positive | Percent         | Total tested |
|--------------|----------------|--------------|----------|----------|-----------------|--------------|
| Dade         | testing<br>405 | 1,849        | 582,312  | 141,713  | positive<br>20% | 725,874      |
| Broward      | 145            | 818          | 386,820  | 64,842   | 14%             | 452,480      |
| Palm Beach   | 279            | 594          | 251,300  | 38,226   | 13%             | 290,120      |
| Hillsborough | 197            | 470          | 217,520  | 33,557   | 13%             | 251,547      |
| Orange       | 457            | 286          | 247,467  | 32,449   | 12%             | 280,202      |
| Duval        | 182            | 220          | 191,925  | 24,050   | 11%             | 216,195      |
| Pinellas     | 16             | 143          | 159,311  | 18,337   | 10%             | 177,791      |
| Lee          | 31             | 54           | 99,359   | 16,882   | 15%             | 116,295      |
| Polk         | 64             | 105          | 86,424   | 15,055   | 15%             | 101,584      |
| Collier      | 189            | 73           | 53,500   | 10,591   | 17%             | 64,164       |
| Osceola      | 145            | 126          | 56,125   | 10,064   | 15%             | 66,315       |
| Manatee      | 12             | 69           | 77,981   | 9,560    | 11%             | 87,610       |
| Escambia     | 7              | 52           | 62,157   | 9,213    | 13%             | 71,422       |
| Volusia      | 90             | 108          | 68,058   | 8,249    | 11%             | 76,415       |
| Seminole     | 56             | 67           | 62,788   | 7,342    | 10%             | 70,413       |
| Pasco        | 117            | 48           | 62,712   | 7,342    | 10%             | 70,197       |
| Marion       | 255            | 111          | 47,505   | 7,016    | 13%             | 54,632       |
| Sarasota     | 14             | 47           | 69,534   | 6,550    | 9%              | 76,131       |
| Brevard      | 18             | 56           | 79,648   | 6,371    | 7%              | 86,075       |
| St. Lucie    | 276            | 53           | 38,655   | 6,102    | 14%             | 44,810       |
| Lake         | 145            | 86           | 61,687   | 5,455    | 8%              | 67,228       |
| Leon         | 34             | 120          | 57,052   | 5,174    | 8%              | 62,346       |
| Bay          | 21             | 60           | 23,168   | 4,646    | 17%             | 27,874       |
| Alachua      | 4              | 25           | 69,165   | 4,426    | 6%              | 73,616       |
| Santa Rosa   | 22             | 37           | 25,477   | 4,089    | 14%             | 29,603       |
| Martin       | 47             | 37           | 22,371   | 3,882    | 15%             | 26,290       |
| St. Johns    | 47             | 32           | 38,587   | 3,838    | 9%              | 42,457       |
| Okaloosa     | 38             | 44           | 26,445   | 3,625    | 12%             | 30,114       |
| Clay         | 14             | 19           | 32,448   | 3,376    | 9%              | 35,843       |
| Columbia     | 5              | 56           | 10,955   | 2,974    | 21%             | 13,985       |
| Indian River | 52             | 13           | 25,257   | 2,603    | 9%              | 27,873       |
| Charlotte    | 15             | 31           | 24,703   | 2,334    | 9%              | 27,068       |
| Suwannee     | 2              | 48           | 7,094    | 2,186    | 23%             | 9,328        |
| Hernando     | 3              | 12           | 17,666   | 2,146    | 11%             | 19,824       |
| Jackson      | 5              | 12           | 10,335   | 1,992    | 16%             | 12,339       |
| Gadsden      | 6              | 43           | 11,357   | 1,991    | 15%             | 13,391       |
| Hendry       |                | 19           | 6,763    | 1,851    | 21%             | 8,633        |
| Citrus       | 41             | 9            | 17,584   | 1,703    | 9%              | 19,296       |
| Monroe       | 65             | 12           | 12,732   | 1,575    | 11%             | 14,319       |
| Putnam       | 2              | 15           | 11,765   | 1,575    | 12%             | 13,355       |
| Highlands    | 8              | 11           | 15,032   | 1,542    | 9%              | 16,585       |
| Sumter       | 22             | 17           | 17,083   | 1,428    | 8%              | 18,528       |
| Desoto       | 5              | 7            | 8,350    | 1,395    | 14%             | 9,752        |
| Walton       | 1              | 35           | 8,565    | 1,345    | 14%             | 9,732        |
| Nassau       | 33             | 18           | 14,035   | 1,216    | 8%              | 15,269       |
| Flagler      | 5              | 18           | 14,399   | 1,116    | 7%              | 15,533       |
| Okeechobee   | 2              | 14           | 5,674    | 1,089    | 16%             | 6,777        |
| Taylor       | 6              | 28           | 4,329    | 1,069    | 20%             | 5,423        |
| ıayıvı       | O              | 28           | 4,329    | 1,000    | 20%             | 0,423        |

### **COVID-19: All Florida residents with test results reported**

Data through Aug 13, 2020 verified as of Aug 14, 2020 at 09:25 AM

Data in this report are provisional and subject to change.

The table below includes persons with laboratory results that the Department of Health has received electronically or by mail/fax for Florida residents.

| County     | Awaiting testing | Inconclusive | Negative  | Positive | Percent positive | Total tested |
|------------|------------------|--------------|-----------|----------|------------------|--------------|
| Baker      | 35               | 25           | 5,088     | 1,059    | 17%              | 6,172        |
| Hardee     | 2                | 18           | 5,389     | 999      | 16%              | 6,406        |
| Washington | 12               | 21           | 5,447     | 900      | 14%              | 6,368        |
| Lafayette  | 3                | 5            | 1,028     | 777      | 43%              | 1,810        |
| Wakulla    | 3                | 35           | 7,287     | 747      | 9%               | 8,069        |
| Madison    | 1                | 11           | 4,432     | 735      | 14%              | 5,178        |
| Levy       | 2                | 10           | 5,737     | 732      | 11%              | 6,479        |
| Gulf       | 2                | 5            | 4,274     | 710      | 14%              | 4,989        |
| Hamilton   | 1                | 2            | 4,297     | 624      | 13%              | 4,923        |
| Dixie      | 3                | 13           | 3,677     | 572      | 13%              | 4,262        |
| Bradford   | 1                | 22           | 4,184     | 554      | 12%              | 4,760        |
| Holmes     | 3                | 7            | 3,803     | 514      | 12%              | 4,324        |
| Calhoun    | 1                | 16           | 3,678     | 488      | 12%              | 4,182        |
| Union      |                  | 19           | 7,630     | 459      | 6%               | 8,108        |
| Jefferson  | 2                | 15           | 2,584     | 456      | 15%              | 3,055        |
| Franklin   | 4                | 5            | 3,589     | 446      | 11%              | 4,040        |
| Glades     |                  | 1            | 746       | 419      | 36%              | 1,166        |
| Liberty    |                  |              | 2,722     | 410      | 13%              | 3,132        |
| Gilchrist  | 3                | 7            | 3,388     | 398      | 10%              | 3,793        |
| Unknown    | 1                | 30           | 4,406     | 221      | 5%               | 4,657        |
| Total      | 3,684            | 6,494        | 3,584,565 | 557,337  | 13%              | 4,148,396    |

Data through Aug 13, 2020 verified as of Aug 14, 2020 at 09:25 AM

Data in this report are provisional and subject to change.

| Reporting lab                                 | Inconclusive | Negative | Positive | Percent positive | Total   |
|---|--------------|----------|----------|------------------|---------|
| LABORATORY CORPORATION OF AMERICA             | 1,131        | 706,365  | 101,974  | 13%              | 809,470 |
| QUEST DIAGNOSTICS - TAMPA                     | 5,782        | 687,535  | 100,395  | 13%              | 793,712 |
| BIO REFERENCE LABORATORIES, INC               | 5,783        | 470,369  | 94,527   | 17%              | 570,679 |
| GENETWORX                                     | 662          | 390,627  | 32,855   | 8%               | 424,144 |
| REALTOX LABS LLC                              | 2,521        | 212,312  | 38,017   | 15%              | 252,850 |
| CURATIVE_LABS                                 | 3,313        | 218,078  | 22,584   | 9%               | 243,975 |
| NORTHWEST LABORATORY                          | 218          | 116,261  | 5,995    | 5%               | 122,474 |
| ADVENT HEALTH LAB                             | 112          | 101,296  | 14,074   | 12%              | 115,482 |
| MEDICAL DIAGNOSTIC LABORATORIES               | 792          | 81,407   | 11,577   | 12%              | 93,776  |
| KORVALABS, INC                                | 1,023        | 84,986   | 4,179    | 5%               | 90,188  |
| ELABNETWORK                                   | 590          | 74,419   | 6,859    | 8%               | 81,868  |
| BIOCOLLECTIONS WORLDWIDE, INC                 | 338          | 58,918   | 9,651    | 14%              | 68,907  |
| MAYO CLINIC LABORATORIES                      | 140          | 61,381   | 6,547    | 10%              | 68,068  |
| MAKO GENOMICS                                 | 3,190        | 53,442   | 10,358   | 15%              | 66,990  |
| MEMORIAL REGIONAL HOSPITAL SOUTH              | 18           | 48,696   | 12,614   | 21%              | 61,328  |
| QUEST DIAGNOSTICS NICHOLS INSTITUTE, INC.     | 249          | 52,828   | 7,148    | 12%              | 60,225  |
| BAYCARE LABORATORIES LLC                      | 301          | 51,798   | 5,405    | 9%               | 57,504  |
| BPHL-JACKSONVILLE                             | 13           | 44,193   | 8,234    | 16%              | 52,440  |
| SACRED HEART HOSPITAL LABORATORY              | 2            | 45,085   | 5,704    | 11%              | 50,791  |
| ORLANDO REG MED CENTER CLINICAL LAB           | 458          | 42,860   | 5,570    | 11%              | 48,888  |
| DIATHERIX LABORATORIES                        |              | 38,998   | 5,594    | 13%              | 44,592  |
| TAMPA GENERAL HOSPITAL                        | 4            | 38,849   | 3,062    | 7%               | 41,915  |
| TESTING MATTERS INC                           |              | 36,040   | 5,000    | 12%              | 41,040  |
| UF PATHLABS                                   | 33           | 38,972   | 1,722    | 4%               | 40,727  |
| BPHL-MIAMI                                    | 210          | 31,043   | 7,243    | 19%              | 38,496  |
| ARUP LABORATORIES                             |              | 32,928   | 2,382    | 7%               | 35,310  |
| VIRACOR-EUROFINS LABORATORIES                 |              | 26,594   | 8,447    | 24%              | 35,041  |
| JACKSON MEMORIAL HOSPITAL CLINICAL LAB        | 79           | 26,762   | 6,589    | 20%              | 33,430  |
| BPHL-TAMPA (SPECTRUM BLVD)                    | 45           | 24,931   | 4,238    | 15%              | 29,214  |
| AIT LABORATORIES                              |              | 23,923   | 2,834    | 11%              | 26,757  |
| SHANDS AT THE UNIVERSITY OF FLORIDA           | 159          | 24,969   | 1,436    | 5%               | 26,564  |
| Florida_Hospital                              | 33           | 22,039   | 3,510    | 14%              | 25,582  |
| LAKELAND REGIONAL MEDICAL CENTER              | 78           | 21,027   | 2,552    | 11%              | 23,657  |
| ST VINCENT'S MEDICAL CENTER - RIVERSIDE       | 1            | 20,467   | 2,493    | 11%              | 22,961  |
| SUNPATH MEDICAL DIAGNOSTICS LABORATORY        | 113          | 18,346   | 3,343    | 15%              | 21,802  |
| WALGREENS                                     | 10           | 15,966   | 2,633    | 14%              | 18,609  |
| CAPE CORAL HOSPITAL CLINICAL LABORATORY       |              | 14,370   | 2,878    | 17%              | 17,248  |
| NIZNIK LAB CORP                               | 331          | 11,011   | 5,003    | 31%              | 16,345  |
| BROWARD GENERAL MEDICAL CENTER-CLINICAL LAB   | 2            | 14,160   | 1,979    | 12%              | 16,141  |
| SHANDS JACKSONVILLE MEDICAL CENTER INC        | 31           | 12,798   | 1,204    | 9%               | 14,033  |
| BAPTIST MEDICAL CENTER JACKSONVILLE           | 1            | 13,117   | 905      | 6%               | 14,023  |
| BAPTIST HOSPITAL OF MIAMI CLINICAL LABORATORY | 18           | 11,361   | 2,564    | 18%              | 13,943  |
| STATLAB_MOBILE                                | 1            | 12,329   | 1,103    | 8%               | 13,433  |
| FLORIDA HOSPITAL - TAMPA                      | 5            | 11,214   | 1,163    | 9%               | 12,382  |
| CLEVELAND CLINIC HOSPITAL LAB                 | 4            | 11,132   | 1,153    | 9%               | 12,289  |
| ADVENTHEALTH DAYTONA BEACH                    | 20           | 11,261   | 954      | 8%               | 12,235  |
| NAPLES COMMUNITY HOSPITAL                     | 24           | 10,341   | 1,241    | 11%              | 11,606  |
|   |              | ,        | ,        |                  | _,      |

Data through Aug 13, 2020 verified as of Aug 14, 2020 at 09:25 AM

Data in this report are provisional and subject to change.

| Reporting lab                                   | Inconclusive | Negative | Positive | Percent positive | Total  |
|---|--------------|----------|----------|------------------|--------|
| SARASOTA MEMORIAL HOSPITAL MAIN LAB             | 12           | 10,575   | 971      | 8%               | 11,558 |
| APPLIED INGENUITY DIAGNOSTICS LLC               |              | 10,604   | 725      | 6%               | 11,329 |
| ST JOSEPHS HOSPITAL LABORATORY                  | 11           | 9,834    | 1,381    | 12%              | 11,226 |
| PALMETTO GENERAL HOSPITAL LAB                   | 3            | 8,432    | 2,693    | 24%              | 11,128 |
| MOUNT SINAI MEDICAL CENTER                      | 6            | 9,102    | 1,142    | 11%              | 10,250 |
| MILLENNIUM PHYSICIAN GROUP                      |              | 8,326    | 1,698    | 17%              | 10,024 |
| UNIVERSITY OF MIAMI HOSPITAL                    | 9            | 7,874    | 1,607    | 17%              | 9,490  |
| INTEGRATED REGIONAL LABORATORIES LLP            |              | 7,868    | 1,494    | 16%              | 9,362  |
| NICKLAUS CHILDREN'S HOSPITAL                    | 30           | 7,406    | 1,843    | 20%              | 9,279  |
| NORTH FLORIDA REGIONAL MEDICAL CENTER           |              | 8,337    | 929      | 10%              | 9,266  |
| JFK MEDICAL CENTER LAB                          | 1            | 7,561    | 1,475    | 16%              | 9,037  |
| SAINT MARY'S MEDICAL CENTER                     | 11           | 7,480    | 1,229    | 14%              | 8,720  |
| MORTON PLANT HOSPITAL-ADLER INSTITUTE           | 7            | 7,951    | 656      | 8%               | 8,614  |
| QUEST NEW ENGLAND                               | 35           | 7,577    | 994      | 12%              | 8,606  |
| ECCO LAB GROUP CO                               | 271          | 6,243    | 1,978    | 23%              | 8,492  |
| BRANDON REGIONAL HOSPITAL                       |              | 7,119    | 1,353    | 16%              | 8,472  |
| TALLAHASSEE MEMORIAL HOSPITAL                   | 23           | 7,575    | 754      | 9%               | 8,352  |
| JUPITER MEDICAL CENTER LAB                      | 38           | 7,277    | 1,027    | 12%              | 8,342  |
| SOUTH MIAMI HOSPITAL LAB                        | 12           | 7,107    | 1,109    | 13%              | 8,228  |
| LABCORP BURLINGTON (LPP)                        | 3            | 7,844    | 365      | 4%               | 8,212  |
| AKESOGEN  |              | 6,818    | 1,095    | 14%              | 7,913  |
| WELLINGTON REGIONAL MED CTR LAB                 | 3            | 6,443    | 1,083    | 14%              | 7,529  |
| FLORIDA HOSPITAL WATERMAN LABORATORY            | 15           | 6,794    | 564      | 8%               | 7,373  |
| INDIAN RIVER MEDICAL CENTER LAB                 | 10           | 6,747    | 454      | 6%               | 7,201  |
| PANCARE OF FLORIDA INC                          |              |          |          | 6%               | •      |
|   | 77           | 6,595    | 447      |                  | 7,042  |
| REAL DIAGNOSTICS                                | 77           | 6,449    | 465      | 7%               | 6,991  |
| MEMORIAL REGIONAL HOSPITAL CLINICAL LABORATORY  | 8            | 6,441    | 504      | 7%               | 6,953  |
| LARKIN COMMUNITY HOSPITAL                       | 10           | 5,566    | 1,059    | 16%              | 6,635  |
| AEGIS SCIENCES CORPORATION                      | 27           | 5,671    | 494      | 8%               | 6,192  |
| BAPTIST HOSPITAL OF MIAMI MOLECULAR DIAGNOSTICS | 55           | 5,296    | 807      | 13%              | 6,158  |
| HOMESTEAD HOSPITAL CLINICAL LABORATORY          | 11           | 4,728    | 1,414    | 23%              | 6,153  |
| DELRAY MEDICAL CENTER                           | 2            | 5,375    | 705      | 12%              | 6,082  |
| IMPACT HEALTH BIOMETRIC TESTING, INC            | 70           | 5,285    | 676      | 11%              | 6,031  |
| RCA LABORATORY SERVICES, LLC                    |              | 5,722    | 274      | 5%               | 5,996  |
| ARNOLD PALMER MEDICAL CENTER CLINICAL LAB       |              | 5,740    | 183      | 3%               | 5,923  |
| MEMORIAL HOSPITAL JACKSONVILLE                  | 8            | 4,637    | 1,232    | 21%              | 5,877  |
| LEESBURG REGIONAL MEDICAL CENTER                |              | 5,193    | 644      | 11%              | 5,837  |
| ST ANTHONY'S HOSPITAL LAB                       | 10           | 5,111    | 699      | 12%              | 5,820  |
| OSCEOLA REGIONAL MEDICAL CENTER                 | 1            | 4,733    | 959      | 17%              | 5,693  |
| WINTER HAVEN HOSPITAL CLINICAL LABORATORY       | 1            | 4,730    | 914      | 16%              | 5,645  |
| WEST KENDALL BAPTIST HOSPITAL LABORATORY        | 3            | 4,405    | 1,205    | 21%              | 5,613  |
| QUEST DIAGNOSTICS INFECTIOUS DISEASE INC        |              |          |          |                  |        |
|   | 31           | 4,188    | 1,318    | 24%              | 5,537  |
| LARKIN COMMUNITY HOSPITAL INC DBA CARDIOTROPIC  |              | 2,390    | 2,971    | 55%              | 5,361  |
| ST JOSEPHS HOSPITAL                             | 7            | 4,478    | 683      | 13%              | 5,168  |
|   |              |          |          |                  |        |

Data through Aug 13, 2020 verified as of Aug 14, 2020 at 09:25 AM

Data in this report are provisional and subject to change.

| Reporting lab  | Inconclusive | Negative       | Positive   | Percent positive | Total          |
|--|--------------|----------------|------------|------------------|----------------|
| GOOD SAMARITAN MEDICAL CENTER LAB                                      | 1            | 4,257          | 868        | 17%              | 5,126          |
| LAWNWOOD REGIONAL MEDICAL CENTER                                       | 1            | 4,258          | 842        | 17%              | 5,101          |
| MEASE COUNTRYSIDE LAB  | 1            | 4,524          | 504        | 10%              | 5,029          |
| MARTIN HOSPITAL SOUTH LAB  |              | 4,745          | 273        | 5%               | 5,018          |
| ORANGE PARK MEDICAL CENTER   | 9            | 3,867          | 1,052      | 21%              | 4,928          |
| BAPTIST MEDICAL CENTER SOUTH   |              | 4,518          | 369        | 8%               | 4,887          |
| QUEST DIAGNOSTICS - WEST HILLS   | 17           | 4,334          | 189        | 4%               | 4,540          |
| QUEST DIAGNOSTICS NICHOLS INSTITUTE - SJC (ELR)                        | 20           | 3,871          | 630        | 14%              | 4,521          |
| HALIFAX MEDICAL CENTER LAB   | 16           | 3,849          | 642        | 14%              | 4,507          |
| GULF COAST MEDICAL CENTER MICROLAB                                     |              | 3,220          | 1,207      | 27%              | 4,427          |
| BAPTIST HOSPITAL LABORATORY  | 4            | 3,622          | 713        | 16%              | 4,339          |
| RUTGERS CLINICAL GENOMICS LABORATORY                                   | 9            | 4,143          | 183        | 4%               | 4,335          |
| WEST FLORIDA HOSPITAL LAB  |              | 3,376          | 953        | 22%              | 4,329          |
| WESTSIDE REGIONAL MED CTR  | 2            | 3,443          | 869        | 20%              | 4,314          |
| FLORIDA HOSPITAL HEARTLAND MED CTR CLINICAL LAB                        | 1            | 3,865          | 445        | 10%              | 4,311          |
| BETHESDA HOSPITAL EAST   | <del>-</del> | 3,744          | 530        | 12%              | 4,274          |
| WEST BOCA MEDICAL CENTER LAB   |              | 3,727          | 463        | 11%              | 4,190          |
| MANATEE MEMORIAL HOSPITAL  |              | 3,726          | 452        | 11%              | 4,178          |
| CORAL GABLES HOSPITAL CLINICAL LABORATORY                              |              | 3,121          | 1,007      | 24%              |                |
| FLORIDA HOSPITAL WESLEY CHAPEL   | 1            |                |            |                  | 4,128          |
|  | 1            | 3,710          | 363        | 9%               | 4,074          |
| Lee Memorial Hospital  | 4            | 3,281          | 771        | 19%              | 4,052          |
| MERCY HOSPITAL A CAMPUS OF PLANTATION GEN HOSP LAB                     | 1            | 2,886          | 1,071      | 27%              | 3,958          |
| LARGO MEDICAL CENTER   |              | 3,413          | 536        | 14%              | 3,949          |
| AVENTURA HOSPITAL LAB  |              | 2,904          | 1,043      | 26%              | 3,947          |
| OAK HILL HOSPITAL  |              | 3,476          | 469        | 12%              | 3,945          |
| NCH NORTH NAPLES HOSPITAL LAB  | 3            | 3,398          | 540        | 14%              | 3,941          |
| PALM BEACH GARDENS MEDICAL CTR LAB                                     |              | 3,508          | 386        | 10%              | 3,894          |
| NORTHWEST MEDICAL CENTER   | 1            | 2,942          | 935        | 24%              | 3,878          |
| MEMORIAL HOSPITAL WEST LABORATORY SERVICES                             | 11           | 3,459          | 403        | 10%              | 3,873          |
| DOCTORS HOSPITAL   | 2            | 3,039          | 821        | 21%              | 3,862          |
| DRS CLACK SPENCER WHITE & MCCORMACK PA D/B/A                           |              | 3,252          | 538        | 14%              | 3,790          |
| ABL MEDICAL CARE LLC   | _            | 3,278          | 483        | 13%              | 3,761          |
| PALMS WEST HOSPITAL LAB  | 2            | 2,877          | 807        | 22%              | 3,686          |
| CORAL SPRINGS MED CTR  |              | 3,259          | 418        | 11%              | 3,677          |
| BROWARD HEALTH NORTH CLINICAL LABORATORY                               |              | 3,136          | 534        | 15%              | 3,670          |
| HEALTH PARK MEDICAL CENTER CLINICAL LAB                                |              | 2,884          | 737        | 20%              | 3,621          |
| PATIENTS FIRST LAKE ELLA MEDICAL CENTER PA  NORTH SHORE MEDICAL CENTER |              | 2,765          | 852        | 24%              | 3,617          |
| THE VILLAGES REGIONAL HOSPITAL   |              | 2,781<br>3,315 | 812<br>276 | 23%<br>8%        | 3,593<br>3,591 |
| Capital Regional Medical Ctr   |              | 2,861          | 721        | 20%              | 3,582          |
| FLORIDA HOSPITAL ZEPHYRHILLS   |              | 3,259          | 275        | 8%               | 3,534          |
| BLAKE MEDICAL CENTER   |              | 2,865          | 663        | 19%              | 3,528          |
| MOFFITT CANCER CENTER  | 5            | 3,459          | 40         | 1%               | 3,504          |
| FLORIDA HOSPITAL FLAGLER   | 2            | 3,207          | 227        | 7%               | 3,436          |
| FLORIDA MEDICAL CENTER - A CAMPUS OF NORTH SHORE                       | 2            | 2,852          | 559        | 16%              | 3,413          |

Data through Aug 13, 2020 verified as of Aug 14, 2020 at 09:25 AM

Data in this report are provisional and subject to change.

| Reporting lab                                      | Inconclusive | Negative | Positive | Percent positive | Total |
|--|--------------|----------|----------|------------------|-------|
| NEW YORK STATE ELR - SUNRISE MEDICAL LABORATORIES  |              | 3,288    | 77       | 2%               | 3,365 |
| CLEVELAND CLINIC MARTIN SOUTH HOSPITAL             |              | 3,009    | 305      | 9%               | 3,314 |
| FLORIDA HOSPITAL DELAND                            | 3            | 2,715    | 578      | 18%              | 3,296 |
| BIOCERNA LABS                                      | 156          | 2,387    | 746      | 23%              | 3,289 |
| CARDIOTROPIC LABS                                  | 81           | 2,473    | 669      | 21%              | 3,223 |
| REGIONAL MEDCIAL CENTER BAYONET POINT              | 1            | 2,899    | 273      | 9%               | 3,173 |
| PLANTATION GENERAL HOSPITAL                        |              | 2,322    | 835      | 26%              | 3,157 |
| AMERICAN HEALTH ASSOCIATES                         | 7            | 2,171    | 967      | 31%              | 3,145 |
| BAYFRONT MEDICAL CENTER                            | 11           | 2,310    | 811      | 26%              | 3,132 |
| FLORIDA HOSPITAL OF CARROLLWOOD                    |              | 2,653    | 465      | 15%              | 3,118 |
| NEMOURS CHILDRENS HOSPITAL                         |              | 2,977    | 74       | 2%               | 3,051 |
| MEDICAL CENTER OF TRINITY CLINICAL LABORATORY      |              | 2,505    | 429      | 15%              | 2,934 |
| NORTHSIDE HOSPITAL AND HEART INSTITUTE             |              | 2,500    | 414      | 14%              | 2,914 |
| QUEST DIAGNOSTICS                                  | 3            | 2,502    | 327      | 12%              | 2,832 |
| LAKE CITY MEDICAL CENTER                           |              | 2,126    | 692      | 25%              | 2,818 |
| OCALA REGIONAL MEDICAL CENTER                      |              | 2,472    | 339      | 12%              | 2,811 |
| BOSTON HEART DIAGNOSTICS CORP                      |              | 2,407    | 402      | 14%              | 2,809 |
| MORTON PLANT-MEASE                                 | 1            | 2,561    | 204      | 7%               | 2,766 |
| EXACT SCIENCES LABORATORIES                        |              | 2,502    | 258      | 9%               | 2,760 |
| ST JOSEPHS NORTH HOSPITAL LAB                      |              | 2,395    | 306      | 11%              | 2,701 |
| INFORM DIAGNOSTICS, INC                            |              | 2,533    | 154      | 6%               | 2,687 |
| BAPTIST MEDICAL CENTER - BEACHES                   |              | 2,505    | 177      | 7%               | 2,682 |
| DR. P. PHILLIPS HOSPITAL                           |              | 2,542    | 95       | 4%               | 2,637 |
| IMPERIAL POINT MEDICAL CENTER                      |              | 2,354    | 260      | 10%              | 2,614 |
| GULF COAST MEDICAL CENTER LAB                      |              | 2,030    | 570      | 22%              | 2,600 |
| CENTRAL FLORIDA REGIONAL HOSPITAL                  |              | 2,231    | 364      | 14%              | 2,595 |
| LAKEWOOD RANCH MEDICAL CENTER                      |              | 2,279    | 250      | 10%              | 2,529 |
| ST LUCIE MEDICAL CENTER                            |              | 1,945    | 487      | 20%              | 2,432 |
| LEON MEDICAL CENTERS LLC                           |              | 1,821    | 538      | 23%              | 2,359 |
| SOUTH FLORIDA BAPTIST HOSPITAL MICRO               | 1            | 1,988    | 370      | 16%              | 2,359 |
| POINCIANA MEDICAL CENTER                           |              | 1,688    | 659      | 28%              | 2,347 |
| FULGENT DIAGNOSTICS                                | 69           | 2,066    | 163      | 7%               | 2,298 |
| SOUTH LAKE HOSPITAL                                |              | 2,151    | 89       | 4%               | 2,240 |
| MEDCOMP SCIENCES LLC                               | 28           | 1,292    | 914      | 41%              | 2,234 |
| WESTCHESTER HOSPITAL                               | 14           | 1,821    | 395      | 18%              | 2,230 |
| VISTA CLINICAL                                     |              | 1,155    | 1,039    | 47%              | 2,194 |
| PHYSICIANS REGIONAL MEDICAL CENTER - PINE RIDGE RD |              | 1,731    | 419      | 19%              | 2,150 |
| BAPTIST MEDICAL CENTER - NASSAU                    |              | 2,031    | 109      | 5%               | 2,140 |
| UNIVERSITY HOSPITAL AND MEDICAL CENTER             |              | 1,538    | 564      | 27%              | 2,102 |
| WEST MARION COMMUINITY HOSPTIAL LAB                |              | 1,861    | 227      | 11%              | 2,088 |
| FLORIDA HOSPITAL NORTH PINELLAS                    | 5            | 1,910    | 153      | 7%               | 2,068 |
| UHEALTH CORAL GABLES/LENNAR MED CTR                |              | 1,937    | 103      | 5%               | 2,040 |
| ALL CHILDREN'S HOSPITAL LAB                        |              | 1,855    | 165      | 8%               | 2,020 |
| SOUTH SEMINOLE HOSPITAL LABORATORY                 |              | 1,922    | 82       | 4%               | 2,004 |
| QUEST DIAGNOSTICS - ATLANTA                        | 3            | 1,750    | 234      | 12%              | 1,987 |
| WEST PALM HOSPITAL LAB                             |              | 1,680    | 306      | 15%              | 1,986 |
| NIGHT LITE PEDIATRICS                              | 1            | 1,514    | 459      | 23%              | 1,974 |
|  |              |          |          |                  | ,     |

Data through Aug 13, 2020 verified as of Aug 14, 2020 at 09:25 AM

Data in this report are provisional and subject to change.

| Reporting lab  | Inconclusive | Negative | Positive | Percent positive | Total |
|--|--------------|----------|----------|------------------|-------|
| ST PETERSBURG GENERAL HOSPITAL                               |              | 1,388    | 476      | 26%              | 1,864 |
| MEMORIAL HOSPITAL MICRO                                      |              | 1,639    | 205      | 11%              | 1,844 |
| MEMORIAL HOSPITAL- MIRAMAR                                   | 10           | 1,661    | 144      | 8%               | 1,815 |
| FLORIDA HOSPITAL FISH MEMORIAL                               | 1            | 1,505    | 300      | 17%              | 1,806 |
| HIALEAH HOSPITAL   | 4            | 1,331    | 415      | 24%              | 1,750 |
| QUEST DIAGNOSTICS LENEXA                                     | 13           | 1,594    | 137      | 8%               | 1,744 |
| MEASE DUNEDIN HOSPITAL                                       | 4            | 1,563    | 173      | 10%              | 1,740 |
| CITRUS MEMORIAL HOSPITAL LABORATORY                          |              | 1,608    | 96       | 6%               | 1,704 |
| FORT WALTON BEACH MEDICAL CENTER                             |              | 1,444    | 255      | 15%              | 1,699 |
| BAPTIST NORTH EMERGENCY CENTER                               |              | 1,232    | 466      | 27%              | 1,698 |
| ACCESS MEDICAL LABORATORIES                                  |              | 914      | 775      | 46%              | 1,689 |
| ADVENTHEALTH OCALA LABORATORY                                |              | 1,361    | 242      | 15%              | 1,603 |
| OVIEDO MEDICAL CENTER  |              | 1,331    | 261      | 16%              | 1,592 |
| LEE HEALTH COCONUT POINT CLINICAL LAB                        | 1            | 1,253    | 305      | 20%              | 1,559 |
| MEMORIAL HOSPITAL PEMBROKE                                   | 3            | 1,360    | 194      | 12%              | 1,557 |
| OPTEO LABORATORY   |              | 1,505    | 29       | 2%               | 1,534 |
| ANNE BATES LEACH EYE HOSPITAL/ ABLEH MICROBIOLOGY LABORATORY |              | 1,483    | 37       | 2%               | 1,520 |
| DOCTORS HOSPITAL OF SARASOTA CLINICAL LABORATORY             |              | 1,351    | 164      | 11%              | 1,515 |
| PALMS OF PASADENA HOSPITAL                                   |              | 1,238    | 214      | 15%              | 1,452 |
| WALGREEN CO  | 1            | 1,252    | 180      | 13%              | 1,433 |
| RAULERSON HOSPITAL   |              | 1,180    | 250      | 17%              | 1,430 |
| CLEVELAND CLINIC TRADITION HOSPITAL                          |              | 1,239    | 167      | 12%              | 1,406 |
| ST VINCENT'S MEDICAL CENTER - SOUTHSIDE                      |              | 1,307    | 27       | 2%               | 1,334 |
| PUTNAM COMMUNITY MEDICAL CENTER                              |              | 1,129    | 186      | 14%              | 1,315 |
| SOUTH BAY HOSPITAL MICRO                                     |              | 1,081    | 222      | 17%              | 1,303 |
| LOWER KEYS MEDICAL CENTER                                    |              | 1,170    | 123      | 10%              | 1,293 |
| HEALTHQUEST ESOTERICS  |              | 700      | 590      | 46%              | 1,290 |
| NONA SCIENTIFIC  | 1            | 1,066    | 193      | 15%              | 1,260 |
| P4 CLINICAL, LLC   | 18           | 1,055    | 176      | 14%              | 1,249 |
| CLEVELAND CLINIC MARTIN NORTH HOSPITAL                       |              | 1,078    | 168      | 13%              | 1,246 |
| PHYSICIANS REGIONAL MEDICAL CENTER - COLLIER BLVD            | 1            | 943      | 283      | 23%              | 1,227 |
| BARTOW REGIONAL MEDICAL CENTER                               | 1            | 1,047    | 178      | 15%              | 1,226 |
| BETHESDA HOSPITAL WEST                                       |              | 1,080    | 136      | 11%              | 1,216 |
| QUEST DIAGNOSTICS - MIRAMAR                                  | 6            | 322      | 884      | 73%              | 1,212 |
| CLINICORE  |              | 1,112    | 91       | 8%               | 1,203 |
| TWIN CITIES HOSPITAL   |              | 1,050    | 109      | 9%               | 1,159 |
| BMCT Molecular Diagnostics Subsection                        |              | 920      | 222      | 19%              | 1,142 |
| SYNERGY LABORATORIES   | 3            | 1,018    | 75       | 7%               | 1,096 |
| LAKESIDE MEDICAL CENTER                                      |              | 713      | 327      | 31%              | 1,040 |
| HIGHLANDS REGIONAL MEDICAL CENTER                            |              | 855      | 172      | 17%              | 1,027 |
| SACRED HEART-EMERALD COAST                                   |              | 846      | 166      | 16%              | 1,012 |
| VIKOR SCIENTIFIC   | 2            | 604      | 398      | 40%              | 1,004 |
| GULF BREEZE HOSPITAL LAB                                     | 1            | 868      | 130      | 13%              | 999   |
| LMHS   |              | 901      | 75       | 8%               | 976   |
| ORLANDO VA MEDICAL CENTER                                    |              | 854      | 122      | 13%              | 976   |
| PWN HEALTH   | 4            | 648      | 281      | 30%              | 933   |
| QUEST DIAGNOSTICS WOOD DALE                                  | 2            | 852      | 72       | 8%               | 926   |

Data through Aug 13, 2020 verified as of Aug 14, 2020 at 09:25 AM

Data in this report are provisional and subject to change.

| Reporting lab   | Inconclusive | Negative | Positive | Percent positive | Total |
|---|--------------|----------|----------|------------------|-------|
| PATIENTS CHOICE LABORATORIES                                    |              | 442      | 439      | 50%              | 881   |
| ENGLEWOOD COMMUNITY HOSPITAL                                    |              | 780      | 71       | 8%               | 851   |
| AVECINA MEDICAL OAKLEAF   |              | 489      | 342      | 41%              | 831   |
| UNIVERSITY OF MIAMI HOSPITAL & CLINICS                          | 1            | 765      | 54       | 7%               | 820   |
| FLORIDA HOSPITAL ORLANDO  |              | 745      | 73       | 9%               | 818   |
| BAPTIST EMERGENCY CENTER OAKLEAF                                |              | 666      | 151      | 18%              | 817   |
| ST VINCENTS CLAY COUNTY   |              | 775      | 24       | 3%               | 799   |
| ACCESSDX  | 6            | 410      | 372      | 47%              | 788   |
| UHEALTH DEERFIELD BEACH/UMSYLVESTER DEERFIELD BEACH LABORATORY  | 2            | 721      | 37       | 5%               | 760   |
| MARINERS HOSPITAL   |              | 669      | 88       | 12%              | 757   |
| AVENTUS BIOLABS   | 1            | 382      | 340      | 47%              | 723   |
| PATHNOSTICS   |              | 75       | 646      | 90%              | 721   |
| BAPTIST HEALTH EMERGENCY CENTER COUNTRY WALK                    |              | 578      | 138      | 19%              | 716   |
| BAPTIST EMERGENCY CENTER CLAY                                   |              | 599      | 97       | 14%              | 696   |
| CAPSTONE HEALTHCARE   |              | 438      | 233      | 35%              | 671   |
| JACKSON HOSPITAL CLINICAL LABORATORY                            |              | 543      | 84       | 13%              | 627   |
| ADVANCE MEDICAL OF NAPLES                                       |              |          | 615      | 100%             | 615   |
| NONE  |              | 281      | 325      | 54%              | 606   |
| PATIENTS FIRST - MAHAN DRIVE                                    |              | 164      | 427      | 72%              | 591   |
| WALGREENS OAKLAND PARK  | 1            | 516      | 67       | 11%              | 584   |
| LABCORP RTP   | 2            | 51       | 516      | 91%              | 569   |
| VAMC ORLANDO  |              | 296      | 273      | 48%              | 569   |
| NCH HEALTHCARE SYSTEM MICROBIOLOGY LAB                          |              | 1        | 552      | 100%             | 553   |
| BARDMOOR LABORATORY   | 1            | 483      | 69       | 12%              | 553   |
| TAMPA COMMUNITY HOSPITAL  |              | 379      | 167      | 31%              | 546   |
| LAB24 INC   | 1            |          | 543      | 100%             | 544   |
| LEE MEMORIAL HOSPITAL LAB                                       |              |          | 533      | 100%             | 533   |
| NCH NORTHEAST   |              | 343      | 179      | 34%              | 522   |
| EGLIN AIRFORCE BASE LAB   |              | 478      | 41       | 8%               | 519   |
| AVERO DIAGNOSTICS - IRVING                                      |              | 436      | 75       | 15%              | 511   |
| QUEST DIAGNOSTICS - IRVING                                      | 9            | 315      | 177      | 35%              | 501   |
| DESOTO MEMORIAL HOSPITAL CLINICAL LABORATORY                    | 3            | 375      | 110      | 23%              | 488   |
| MINUTECLINIC LLC #3703  |              | 419      | 60       | 13%              | 479   |
| QUEST   | 3            | 96       | 379      | 79%              | 478   |
| Assurance Scientific Laboratories                               |              | 364      | 109      | 23%              | 473   |
| SOUTHEAST ALABAMA MEDICAL CENT                                  |              | 404      | 42       | 9%               | 446   |
| LUMINUS DIAGNOSTICS   |              | 307      | 135      | 31%              | 442   |
| PANCARE OF FLORIDA, INC   |              |          | 439      | 100%             | 439   |
| LABCORP   | 1            | 128      | 294      | 70%              | 423   |
| HOLY CROSS HOSPITAL LABORATORY                                  |              |          | 405      | 100%             | 405   |
| PHYSICIANS STAT LAB   |              | 136      | 266      | 66%              | 402   |
| ORLANDO VETERANS AFFAIRS MEDICAL CENTER                         |              | 112      | 280      | 71%              | 392   |
| NEW YORK STATE ELR - NORTH SHORE LONG ISLAND JEWISH HEALTH      |              | 364      | 23       | 6%               | 387   |
| OUEST DIAGNOSTICS NICHOLS INSTITUTE                             | 5            | 352      | 17       | 5%               | 374   |
| DYNIX DIAGNOSTICS   |              | 187      | 177      | 49%              | 364   |
| NEW YORK STATE ELR - NYU HOSPITALS CENTER CLINICAL LABORATORIES |              | 350      | 12       | 3%               | 362   |
| FLORIDA LABORATORY ANALYSIS                                     |              | 164      | 196      | 54%              | 360   |
|   |              | 104      | 100      | <b>J</b> F/0     | 300   |

Data through Aug 13, 2020 verified as of Aug 14, 2020 at 09:25 AM

Data in this report are provisional and subject to change.

| AVECINA MEDICAL SOUTHSIDE CLARITY LABS NFORM DIAGNOSTICS MEMORIAL PEMBROKE 24/7 CARE CENTER NEW YORK STATE ELR - LENCO MEDICAL LABORATORY JAB HIGHLANDS LABORATORY LAB CORP | 1  | 158<br>302<br>349<br>253<br>322<br>329<br>129<br>300 | 195<br>49<br>2<br>92<br>13<br>3<br>200 | 55%<br>14%<br>1%<br>27%<br>4% | 345        |
|---|----|--|--|-------------------------------|------------|
| NFORM DIAGNOSTICS MEMORIAL PEMBROKE 24/7 CARE CENTER NEW YORK STATE ELR - LENCO MEDICAL LABORATORY JAB HIGHLANDS LABORATORY LAB CORP  | 1  | 349<br>253<br>322<br>329<br>129                      | 2<br>92<br>13<br>3                     | 1%<br>27%<br>4%               | 351<br>345 |
| MEMORIAL PEMBROKE 24/7 CARE CENTER NEW YORK STATE ELR - LENCO MEDICAL LABORATORY JAB HIGHLANDS LABORATORY LAB CORP  | 1  | 253<br>322<br>329<br>129                             | 92<br>13<br>3                          | 27%<br>4%                     |            |
| NEW YORK STATE ELR - LENCO MEDICAL LABORATORY  JAB HIGHLANDS LABORATORY  LAB CORP   | 1  | 322<br>329<br>129                                    | 13<br>3                                | 4%                            | 345<br>335 |
| JAB HIGHLANDS LABORATORY<br>LAB CORP  | 1  | 329<br>129   | 3                                      |                               | 335        |
| AB CORP   | 1  | 129  |  | 40/                           | 555        |
|   | 1  |  | 200                                    | 1%                            | 332        |
| JODTH ELODIDA DEDIATDICO TALLAHAGGEE  |    | 300  | _00                                    | 61%                           | 330        |
| NORTH FLORIDA PEDIATRICS-TALLAHASSEE  |    | 300  | 24                                     | 7%                            | 324        |
| MARTIN MEMORIAL LABORATORY AT ST LUCIE WEST   |    | 275  | 47                                     | 15%                           | 322        |
| JNITED CLINICAL LABORATORY LLC  |    | 4  | 316                                    | 99%                           | 320        |
| DAVITA LABS   |    | 290  | 26                                     | 8%                            | 316        |
| ATLANTIS URGENT CARE  |    | 272  | 41                                     | 13%                           | 313        |
| NEW YORK STATE ELR - DEPARTMENT OF CLINICAL LABS  |    | 301  | 5                                      | 2%                            | 306        |
| ECCOLAB GROUP   | 1  | 75   | 228                                    | 75%                           | 304        |
| MEDARBOR DIAGNOSTICS  |    | 1  | 299                                    | 100%                          | 300        |
| IAY HOSPITAL CLINICAL LABORATORY  |    | 220  | 73                                     | 25%                           | 293        |
| TALLAHASSEE PRIMARY CARE ASSOCIATES   |    | 273  | 9                                      | 3%                            | 282        |
| CORE DIAGNOSTIC LABORATORIES LLC  |    | 219  | 62                                     | 22%                           | 281        |
| HOLIDAY CVS LLC   |    | 277  | 4                                      | 1%                            | 281        |
| NITE LITE PEDIATRICS  |    | 164  | 91                                     | 36%                           | 255        |
| ARCPOINT LABS - FORT MYERS  |    | 190  | 59                                     | 24%                           | 249        |
| THERADOC  |    | 150  | 97                                     | 39%                           | 247        |
| FLO-MEDILAB SERVICES  |    | 80   | 165                                    | 67%                           | 245        |
| GENESIS REFERENCE LABORATORIES  |    | 1  | 244                                    | 100%                          | 245        |
| _ABCORP TAMPA   | 1  | 25   | 218                                    | 89%                           | 244        |
| EXPRESS GENE MOLECULAR DIAGNOSTIC LABORATORY  |    | 2  | 240                                    | 99%                           | 242        |
| NCF DIAGNOSTICS & DNA TECHNOLOGIES  | 10 | 14   | 216                                    | 90%                           | 240        |
| /ETERANS AFFAIRS MEDICAL CENTER LAB   |    | 6  | 233                                    | 97%                           | 239        |
| AVECINA MEDICAL JULINGTON   |    | 121  | 116                                    | 49%                           | 237        |
| ASSOCIATED PATHOLOGISTS, LLC  |    | 186  | 49                                     | 21%                           | 235        |
| BAPTIST MD ANDERSON CANCER CENTER   |    | 231  | 1                                      | 0%                            | 232        |
| SANTA ROSA MEDICAL CENTER   |    | 72   | 152                                    | 68%                           | 224        |
| PHAROS HEALTH   |    | 129  | 95                                     | 42%                           | 224        |
| SUNRISE MEDICAL LABORATORIES  |    | 167  | 56                                     | 25%                           | 223        |
| FLAGLER HOSPITAL  | 4  | 18   | 198                                    | 90%                           | 220        |
| ASCEND CLINICAL   |    | 215  | 4                                      | 2%                            | 219        |
| FENNESSEE DOH - NASHVILLE   | 2  | 195  | 20                                     | 9%                            | 217        |
| MEDSCAN LABORATORY INC  | _  | 136  | 79                                     | 37%                           | 215        |
| BIOCERNA LLC  | 8  | 154  | 50                                     | 24%                           | 212        |
| SMA SPECIALITY MEDICAL LAB  | -  | 61   | 150                                    | 71%                           | 211        |
| JNKNOWN   |    | 16   | 188                                    | 92%                           | 204        |
| HENDRY REGIONAL MEDICAL CENTER  |    | 2  | 200                                    | 99%                           | 202        |
| HOLMES REGIONAL MEDICAL CENTER  |    | 3  | 199                                    | 99%                           | 202        |
| ST CLOUD REGIONAL MEDICAL CENTER  |    | 126  | 75                                     | 37%                           | 201        |
| /AMC WEST PALM LAB  |    | 5  | 196                                    | 98%                           | 201        |
| ADVENTHEALTH LAB  |    | J  | 201                                    | 100%                          | 201        |
| SANFORD REFERENCE LAB   |    | 180  | 8                                      | 4%                            | 188        |

Data through Aug 13, 2020 verified as of Aug 14, 2020 at 09:25 AM

Data in this report are provisional and subject to change.

| Reporting lab   | Inconclusive | Negative | Positive | Percent positive | Total |
|---|--------------|----------|----------|------------------|-------|
| PATHGROUP LABS LLC  |              | 90       | 90       | 50%              | 180   |
| NCH HEALTHCARE BONITA   |              | 117      | 62       | 35%              | 179   |
| BAY PINES VAMC CLINICAL LABORATORY                                |              | 4        | 174      | 98%              | 178   |
| TEMPUS CLINICAL LABORATORY  | 1            | 155      | 22       | 12%              | 178   |
| HOLIDAY CVS LLC DBA CVS PHARMACY #5154                            |              | 171      | 5        | 3%               | 176   |
| JAMES A. HALEY VETERANS MICRO LAB                                 |              |          | 176      | 100%             | 176   |
| NEW YORK STATE ELR - NEW YORK PRESBYTERIAN HOSPITAL CUMC CLINICAL |              | 162      | 13       | 7%               | 175   |
| GENESIS MEDICAL LABORATORY MIAMI FL.                              |              | 78       | 90       | 54%              | 168   |
| FLORIDA WOMAN CARE LABORATORY LLC                                 |              | 145      | 22       | 13%              | 167   |
| BAYA URGENT CARE  |              | 3        | 164      | 98%              | 167   |
| LABTECH DIAGNOSTIC  |              | 87       | 79       | 48%              | 166   |
| PREMIER MEDICAL LABORATORY SERVICES                               |              | 1        | 165      | 99%              | 166   |
| MAVERICK LABS   |              | 54       | 110      | 67%              | 164   |
| NEW YORK STATE ELR - MOUNT SINAI LABORATORY                       |              | 154      | 8        | 5%               | 162   |
| QUALITOX LABORATORIES   |              | 96       | 63       | 40%              | 159   |
| NEW YORK STATE ELR - NEW YORK HOSPITAL LABORATORIES               | 1            | 152      | 6        | 4%               | 159   |
| MARTIN MEMORIAL MEDICAL CENTER LAB                                |              | 64       | 93       | 59%              | 157   |
| MOLECULAR INFECTIOUS DISEASES                                     |              | 149      | 4        | 3%               | 153   |
| FLORIDA HOSPITAL WAUCHULA   |              | 81       | 72       | 47%              | 153   |
| WUESTHOFF REF LABORATORY  |              |          | 152      | 100%             | 152   |
| C.W. BILL YOUNG VA MEDICAL CENTER                                 |              | 4        | 146      | 97%              | 150   |
| CENTRA CARE   |              | 21       | 128      | 86%              | 149   |
| UAB UNIVERSITY OF ALABAMA HOSPITAL LAB                            |              | 143      | 6        | 4%               | 149   |
| EUROFINS NTD, LLC   |              | 123      | 25       | 17%              | 148   |
| GESSLER CLINIC  |              |          | 144      | 100%             | 144   |
| BUREAU OF CLINICAL LABORATORIES                                   |              | 119      | 23       | 16%              | 142   |
| WALGREENS ORLANDO   |              | 122      | 19       | 13%              | 141   |
| NEO GENOMICS - FORT MYERS   | 1            | 136      | 4        | 3%               | 141   |
| ACUTIS DIAGNOSTICS  | 1            | 107      | 29       | 21%              | 137   |
| INTEGRATED REGIONAL LABORATORIES                                  |              | 119      | 12       | 9%               | 131   |
| HOLIDAY CVS LLC DBA CVSPHARMACY #5155                             |              | 130      |          |                  | 130   |
| BAYCARE HEALTH SYSTEM   |              | 1        | 129      | 99%              | 130   |
| MEMPHIS PATHOLOGY LABORATORY                                      | 1            | 124      | 5        | 4%               | 130   |
| BMHSI-AEL MICROBIOLOGY LABORATORY                                 | 2            | 102      | 24       | 19%              | 128   |
| ASAP LAB LLC  |              | 90       | 38       | 30%              | 128   |
| LEHIGH REGIONAL MEDICAL CENTER LAB                                |              | 106      | 16       | 13%              | 122   |
| ADVENT HEALTH CENTRA CARE: WATERFORD LAKES                        |              | 81       | 41       | 34%              | 122   |
| ST JUDE CHILDREN'S RESEARCH HOSPITAL                              |              | 111      | 11       | 9%               | 122   |
| STEWARD REFERENCE LABORATORY                                      |              | 22       | 99       | 82%              | 121   |
| ADVENT HEALTH -TAMPA  |              | 73       | 47       | 39%              | 120   |
| IRL MARKET LAB ALACHUA  |              | 89       | 31       | 26%              | 120   |
| MICROGEN DX   |              | 2        | 116      | 98%              | 118   |
| NEW YORK STATE ELR - ENZO CLINICAL LABS INC                       |              | 117      | 1        | 1%               | 118   |
| AMERICAN PATHOLOGY PARTNERS                                       |              | 117      | 1        | 1%               | 118   |
| VAMC BAY PINES  |              | 1        | 117      | 99%              | 118   |
| · · · · · · · · · · · · · · · · · · ·                             |              |          |          | , _              |       |
| AMELIA URGENT CARE  |              | 12       | 104      | 90%              | 116   |

Data through Aug 13, 2020 verified as of Aug 14, 2020 at 09:25 AM

Data in this report are provisional and subject to change.

| Reporting lab                                  | Inconclusive | Negative | Positive | Percent positive | Total |
|--|--------------|----------|----------|------------------|-------|
| ALLIED HEALTH FORT PIERCE                      |              | 112      |          |                  | 112   |
| SACRED HEART HOSPITAL ON THE GULF              |              | 62       | 49       | 44%              | 111   |
| ROSEN MEDICAL CENTER                           |              | 97       | 13       | 12%              | 110   |
| ARCPOINT LABS OF WEST PALM BEACH               |              |          | 110      | 100%             | 110   |
| FLORIDA HOSPITAL HEARTLAND MED CTR LAKE PLACID |              | 74       | 36       | 33%              | 110   |
| MEDICAL DIAGNOSTICS LABORATORIES,INC           |              | 18       | 91       | 83%              | 109   |
| LEON MEDICAL CENTER                            |              | 7        | 102      | 94%              | 109   |
| UR MEDICINE LABS- CENTRAL LABORATORY           |              | 106      | 2        | 2%               | 108   |
| MILLENNIUM LAB SERVICES                        |              |          | 106      | 100%             | 106   |
| SPARROW HEALTHCARE                             | 2            | 1        | 102      | 97%              | 105   |
| FAST TRACK URGENT CARE CENTER                  |              | 1        | 101      | 99%              | 102   |
| EMERGENCY PHYSICIANS MEDICAL CENTER            |              |          | 102      | 100%             | 102   |
| MACDILL AFB HOSPITAL                           |              | 86       | 12       | 12%              | 98    |
| BAPTIST HEALTH SOUTH FLORIDA                   |              | 4        | 91       | 96%              | 95    |
| TOM LEE COMMUNITY HEALTH CENTER                |              | 5        | 89       | 95%              | 94    |
| BOCA BIOLISTICS REFERENCE LABORATORY           |              | 73       | 20       | 22%              | 93    |
| DIAGNOSTIC SOLUTIONS                           |              | 3        | 90       | 97%              | 93    |
| USAFSAM/PHE                                    |              | 23       | 69       | 75%              | 92    |
| LABSTAT  |              | 2        | 90       | 98%              | 92    |
| FLORIDA COMMUNITY HEALTH CENTERS INC           |              |          | 90       | 100%             | 90    |
| CENTRACARE                                     |              | 2        | 87       | 98%              | 89    |
| VAMC LAKE CITY                                 |              | 51       | 38       | 43%              | 89    |
| GENETWORKX                                     |              | 15       | 73       | 83%              | 88    |
| ADVENTHEALTH CENTRA CARE OVIEDO                |              | 29       | 58       | 67%              | 87    |
| US BIOTEK LABORATORIES                         |              | 37       | 50       | 57%              | 87    |
| PRIVA PATH LABS                                |              |          | 85       | 100%             | 85    |
| FAST TRACK URGENT CARE CENTER - CARROLLWOOD    |              |          | 83       | 100%             | 83    |
| HEALTH FIRST-HOLMES REGIONAL                   |              |          | 83       | 100%             | 83    |
| MID-FLORIDA PATHOLOGY                          |              | 53       | 28       | 35%              | 81    |
| VAMC GAINESVILLE                               |              | 2        | 78       | 98%              | 80    |
| BIOREFERENCE LABORATORIES                      |              | 13       | 67       | 84%              | 80    |
| GARCIA CLINICAL LABORATORY                     |              | 1        | 79       | 99%              | 80    |
| AVERO DIAGNOSTICS                              |              | 53       | 24       | 31%              | 77    |
| BAYFRONT HEALTH BROOKSVILLE                    |              |          | 74       | 100%             | 74    |
| SCIONLAB SERVICES LLC                          |              | 65       | 7        | 10%              | 72    |
| MAYO CLINIC LABS - ROCHESTER MAIN CAMPUS       |              | 71       | 1        | 1%               | 72    |
| PACIFIC ANALYTICS                              |              |          | 70       | 100%             | 70    |
| Highlands Regional Hospital                    |              | 63       | 6        | 9%               | 69    |
| CENTRAL FLORIDA HEALTH CARE                    |              | 46       | 23       | 33%              | 69    |
| ARCPOINT LABS OF TAMPA                         |              | 47       | 22       | 32%              | 69    |
| HOLY CROSS HOSPITAL                            |              | 1        | 67       | 99%              | 68    |
| AMELIA EXPRESS CARE                            |              | 2        | 65       | 97%              | 67    |
| DYNAMIC MEDICAL USA                            |              | _        | 67       | 100%             | 67    |
| AEL- MEMPHIS                                   |              | 17       | 50       | 75%              | 67    |
| QPS, LLC                                       |              | 66       | 1        | 1%               | 67    |
| HOSPITAL FOR SPECIAL SURGERY                   |              | 65       | 1        | 2%               | 66    |
| NAVAL HOSPITAL - JACKSONVILLE                  |              | 1        | 62       | 98%              | 63    |

Data through Aug 13, 2020 verified as of Aug 14, 2020 at 09:25 AM

Data in this report are provisional and subject to change.

| Reporting lab   | Inconclusive | Negative | Positive | Percent positive | Total |
|---|--------------|----------|----------|------------------|-------|
| SOLARIS DIAGNOSTICS                                   |              | 4        | 59       | 94%              | 63    |
| DAVITA LABORATORY SERVICES                            |              | 48       | 14       | 23%              | 62    |
| ADVENT HEALTH CENTRA CARE LONGWOOD                    |              | 8        | 54       | 87%              | 62    |
| FLORIDA CLINICAL LABORATORY-BIOREFERENCE LABORATORIES |              | 15       | 46       | 75%              | 61    |
| MORTON PLANT HOSPITAL                                 |              |          | 60       | 100%             | 60    |
| GENE BY GENE  |              |          | 59       | 100%             | 59    |
| REFUAH HEALTH CENTER LABORATORY                       |              | 59       |          |                  | 59    |
| MORTON PLANT HOSPITAL/LAB                             |              | 1        | 57       | 98%              | 58    |
| FINLAY CLINICAL LABORATORY                            |              | 24       | 34       | 59%              | 58    |
| FISHERMENS HOSPITAL CLINICAL LAB                      |              | 55       | 2        | 4%               | 57    |
| VA MEDICAL CENTER                                     |              | 7        | 49       | 88%              | 56    |
| FULGENT GENETICS                                      | 1            | 32       | 22       | 40%              | 55    |
| NAVY HOSPITAL   |              |          | 55       | 100%             | 55    |
| NEW YORK STATE ELR - WADSWORTH HEALTH CENTER          |              | 52       | 3        | 5%               | 55    |
| USA HEALTH UNIVERSITY HOSPITAL CLINICAL LABORATORY    |              | 54       | 1        | 2%               | 55    |
| AMERICAN RESEARCH LABS                                |              | 2        | 52       | 96%              | 54    |
| EXACT SCIENCES LABORATORIES, LLC                      |              | 10       | 44       | 81%              | 54    |
| HEALTHLINK DIAGNOSTIC LABORATORIES                    |              | 1        | 53       | 98%              | 54    |
| LABCORP BIRMINGHAM                                    | 1            | 5        | 48       | 89%              | 54    |
| BROWARD HEALTH MEDICAL CENTER                         |              | 1        | 53       | 98%              | 54    |
| NIGHT LITE PEDIATRICS URGENT CARE                     |              | 23       | 30       | 57%              | 53    |
| NEW PLANT CITY FAMILY CARE                            |              | 14       | 38       | 73%              | 52    |
| SARASOTA CO. HEALTH DEPT # 58                         |              | 40       | 11       | 22%              | 51    |
| NEW YORK STATE ELR - EMPIRECITY LABORATORIES          |              | 42       | 8        | 16%              | 50    |
| CLARITY LAB SOLUTIONS                                 |              | 37       | 13       | 26%              | 50    |
| BAYCARE LAB   |              | 1        | 49       | 98%              | 50    |
| MILLENIUM PHYSICIANS GROUP                            |              |          | 49       | 100%             | 49    |
| ARTHREX MEDICAL CENTER                                |              | 28       | 21       | 43%              | 49    |
| ALLSOUTH URGENT CARE                                  |              |          | 49       | 100%             | 49    |
| INTEGRITY LABORATORIES                                |              |          | 49       | 100%             | 49    |
| P4 DIAGNOSTIX LABORATORY NETWORK                      |              | 1        | 48       | 98%              | 49    |
| CLINICAL REFERENCE LABORATORY                         |              | 45       | 4        | 8%               | 49    |
| PROVIDENCE HOSPITAL LABORATORY                        |              | 47       | 2        | 4%               | 49    |
| SHORELINE PHYSICIAN GROUP                             |              |          | 49       | 100%             | 49    |
| ACCU REFERENCE MEDICAL LAB                            |              |          | 49       | 100%             | 49    |
| HURLBURT FIELD CLINIC                                 |              | 23       | 25       | 52%              | 48    |
| OPTUM LABS LLC  |              | 2        | 46       | 96%              | 48    |
| H LEE MOFFITT CANCER CENTER MICRO                     |              | 46       |          |                  | 46    |
| VHA PUBLIC HEALTH REFERENCE LABORATORY- PALO ALTO     |              | 27       | 19       | 41%              | 46    |
| Quest Diag Unspecifd                                  |              | 19       | 26       | 58%              | 45    |
| GULF COAST MOLECULAR LABORATORIES                     |              | 14       | 31       | 69%              | 45    |
| 325TH MEDICAL GROUP                                   |              |          | 45       | 100%             | 45    |
| QUEST TAMPA (NEW YORK ELR)                            |              | 34       | 10       | 23%              | 44    |
| CURATIVE LABS   |              | 1        | 43       | 98%              | 44    |
| EAST MANATEE FAMILY                                   | 1            |          | 42       | 98%              | 43    |
| QUEST DIAGNOSTICS-N ST PETERSBURG-5TH                 |              |          | 43       | 100%             | 43    |
| LABORATORY CORP OF AMERICA                            | 1            | 21       | 21       | 49%              | 43    |

Data through Aug 13, 2020 verified as of Aug 14, 2020 at 09:25 AM

Data in this report are provisional and subject to change.

| Reporting lab   | Inconclusive | Negative | Positive | Percent positive | Total |
|---|--------------|----------|----------|------------------|-------|
| JEFFERY WEINZWEIG   |              | 1        | 41       | 98%              | 42    |
| SEBASTIAN RIVER MEDICAL CENTER                                      |              | 12       | 30       | 71%              | 42    |
| LAB CORP TAMPA  |              |          | 42       | 100%             | 42    |
| STAGEZERO LIFE SCIENCES INC   |              | 37       | 5        | 12%              | 42    |
| DOCTOR'S MEMORIAL HOSPITAL  |              | 3        | 39       | 93%              | 42    |
| BAYFRONT HEALTH ER PINELLAS PARK                                    |              | 18       | 23       | 56%              | 41    |
| NEW YORK STATE ELR - MONTEFIORE MEDICAL CENTER LABORATORIES - MOSES |              | 34       | 7        | 17%              | 41    |
| LAB CORP RTP  | 1            | 2        | 38       | 93%              | 41    |
| FLORIDA HOSPITAL NEW SMYRNA   |              | 4        | 37       | 90%              | 41    |
| BALDWIN PEDIATRICS  |              | 37       | 4        | 10%              | 41    |
| FAWCETT MEMORIAL HOSPITAL-LAB                                       |              | 1        | 39       | 98%              | 40    |
| RCA LABORATORY SERVICES NEW YORK ELR                                |              | 10       | 30       | 75%              | 40    |
| MIAMI VA HEALTHCARE SYSTEM  |              |          | 40       | 100%             | 40    |
| DEPARTMENT OF VETERANS AFFAIRS JAMES A. HALEY VETERANS HOSPITAL     |              |          | 40       | 100%             | 40    |
| AVELLINO LAB USA, INC   |              | 38       | 2        | 5%               | 40    |
| EGLIN REGIONAL MEDICAL CENTER                                       |              | 4        | 35       | 90%              | 39    |
| SMA SPECIALTY MEDICAL LAB   |              | 1        | 38       | 97%              | 39    |
| NEW YORK STATE ELR - KALEIDA HEALTH CENTER FOR LABORATORY           |              | 35       | 4        | 10%              | 39    |
| CENTRA CARE - WATERFORD LAKES                                       |              | 6        | 33       | 85%              | 39    |
| NORTH FLORIDA PEDIATRICS-LAKE CITY                                  |              |          | 38       | 100%             | 38    |
| BLOCK, NATION, CHASE, AND SMOLEN FAMILY MEDICINE                    |              | 21       | 17       | 45%              | 38    |
| LABORATORY SPECIALISTS OF MICHIGAN                                  |              | 1        | 37       | 97%              | 38    |
| NORTH FLORIDA/SOUTH GEORGA VETERANS HEALTH SYSTEM                   |              |          | 38       | 100%             | 38    |
| COASTAL MED URGENT CARE   |              |          | 37       | 100%             | 37    |
| CAREMOUNT MEDICAL - PATHOLOGY                                       |              | 36       |          |                  | 36    |
| UNKNOWN - BAD FACILITY CODE   |              | 4        | 31       | 89%              | 35    |
| ST. CLOUD MEDICAL GROUP   |              | 35       |          |                  | 35    |
| IRL   |              | 4        | 31       | 89%              | 35    |
| GENPATH   |              |          | 35       | 100%             | 35    |
| TRADITION MEDICAL CENTER LABORATORY                                 |              | 12       | 23       | 66%              | 35    |
| ADVENT HEALTH CENTRA CARE   |              | 7        | 27       | 79%              | 34    |
| HEALTH FIRST-PALM BAY   |              |          | 34       | 100%             | 34    |
| NEW YORK STATE ELR - QUEST DIAGNOSTICS NICHOLS                      |              | 32       | 2        | 6%               | 34    |
| ADVENTHEALTH CENTRA CARE SANFORD                                    |              | 11       | 23       | 68%              | 34    |
| HUNTSVILLE HOSPITAL LABORATORY                                      |              | 25       | 8        | 24%              | 33    |
| MOBILE INFIRMARY MED CENTER PATH LAB                                |              | 30       | 3        | 9%               | 33    |
| DESOTO MEMORIAL HOSPITAL LAB  |              |          | 33       | 100%             | 33    |
| ST VINCENT'S BIRMINGHAM LABORATORY                                  |              | 33       |          |                  | 33    |
| ANGEL KIDS PEDIATRICS   |              | 25       | 7        | 22%              | 32    |
| MEDICAL DIAGNOSTIC LAB  |              | 1        | 31       | 97%              | 32    |
| EXPERTUS LABORATORIES INC   |              | 11       | 21       | 66%              | 32    |
| NEW YORK STATE ELR - WHITE PLAINS HOSPTIAL CENTER LAB               |              | 31       |          |                  | 31    |
| QUEST DIAGNOSTICS-VERO BEACH-37TH ST                                |              | 31       |          |                  | 31    |
| ST. MARYS MEDICAL CENTER  |              | 1        | 30       | 97%              | 31    |
| FLORIDA MEDICAL CLINIC  |              | 3        | 28       | 90%              | 31    |
| CLINICAL RESEARCH SEQUENCING PLATFORM                               |              |          | 31       | 100%             | 31    |
| FINLAY CLINICAL LABORATORY INC                                      |              | 26       | 4        | 13%              | 30    |

Data through Aug 13, 2020 verified as of Aug 14, 2020 at 09:25 AM

Data in this report are provisional and subject to change.

| Reporting lab   | Inconclusive | Negative | Positive | Percent positive | Total |
|---|--------------|----------|----------|------------------|-------|
| QUEST DIAGNOSTICS NICHOLS INSTITUTE- LPP                    |              | 3        | 27       | 90%              | 30    |
| NXGEN MDX   |              | 18       | 12       | 40%              | 30    |
| CAPITAL REGIONAL MEDICAL CENTER                             |              | 1        | 29       | 97%              | 30    |
| NEW YORK STATE ELR - NEWYORK-PRESBYTERIAN/QUEENS DIAGNOSTIC |              | 28       | 1        | 3%               | 29    |
| P4CLINICAL P4CLINICAL                                       | 3            | 2        | 24       | 83%              | 29    |
| VENICE REGIONAL MEDICAL LAB SERVICES                        |              |          | 29       | 100%             | 29    |
| DICKERT   |              | 26       | 3        | 10%              | 29    |
| THE CENTER FOR URGENT CARE                                  |              | 3        | 26       | 90%              | 29    |
| ASSOCIATED CLINICAL LABORATORIES                            |              | 27       | 1        | 4%               | 28    |
| INTERLAB  |              | 1        | 27       | 96%              | 28    |
| LAB PLUS, LLC AT SAINT THOMAS WEST HOSPITAL                 |              | 20       | 8        | 29%              | 28    |
| NEXT MOLECULAR ANALYTICS                                    |              | 1        | 27       | 96%              | 28    |
| QUEST DIAGNOSTIC INC  | 1            | 3        | 24       | 86%              | 28    |
| KENDALL REGIONAL MEDICAL CENTER LAB                         | 2            |          | 26       | 93%              | 28    |
| LABFIRST - DEPARTMENT OF PATHOLOGY                          |              | 27       | 1        | 4%               | 28    |
| CHILDREN'S HOSPITAL OF ALABAMA                              |              | 28       |          |                  | 28    |
| CAPE CANAVERAL HOSPITAL                                     |              |          | 27       | 100%             | 27    |
| BAYFRONT  |              | 21       | 6        | 22%              | 27    |
| SMA LAB   |              | 4        | 22       | 85%              | 26    |
| RDX BIOSCIENCE,   |              |          | 26       | 100%             | 26    |
| QUEST DIAGNOSTICS INC.                                      |              |          | 26       | 100%             | 26    |
| MY CLINICAL LAB   |              |          | 26       | 100%             | 26    |
| SUNCOAST LABS   |              |          | 26       | 100%             | 26    |
| DOH-WEST PALM BEACH BRANCH LABORATORY                       |              |          | 26       | 100%             | 26    |
| CDC   |              | 17       | 9        | 35%              | 26    |
| SANFORD LABORATORIES  |              | 24       | 2        | 8%               | 26    |
| UNIVERSITY HEALTH SYSTEM INC                                |              | 22       | 3        | 12%              | 25    |
| APP-UNIPATH, LLC  |              | 24       | 1        | 4%               | 25    |
| LABCORP OF AMERICA  |              | 11       | 14       | 56%              | 25    |
| GRAVITY DIAGNOSTICS   |              | 14       | 11       | 44%              | 25    |
| QDX PATHOLOGY SERVICES                                      |              | 15       | 10       | 40%              | 25    |
| PALM BAY HOSPITAL   |              | 1        | 23       | 96%              | 24    |
| LIFEBRITE   | 1            |          | 23       | 96%              | 24    |
| NEW YORK STATE ELR - CATHOLIC HEALTH SYSTEM DEPT LABORATORY |              | 24       |          |                  | 24    |
| AURORA DIAGNOSTICS BERNHARDT LABORATORIES PATHOLOGY SERVICE |              | 22       | 2        | 8%               | 24    |
| NEW YORK STATE ELR - STONY BROOK UNIVERSITY MEDICAL CENTER  |              | 21       | 3        | 13%              | 24    |
| CITRUS MEMORIAL HEALTH SYSTEM LAB                           |              | 2        | 22       | 92%              | 24    |
| ST. ANTHONY'S HOSPITAL                                      |              |          | 24       | 100%             | 24    |
| GENESIS LABORATORY MANAGEMENT                               |              | 1        | 23       | 96%              | 24    |
| BAY MEDICAL CENTER SACRED HEART HEALTH SYSTEM               |              | 4        | 19       | 83%              | 23    |
| PRIDE DIAGNOSTICS   |              | 20       | 3        | 13%              | 23    |
| LABORATORY DYNAMICS   |              | 20       | 3        | 13%              | 23    |
| GENESIS DIAGNOSTICS   |              |          | 23       | 100%             | 23    |
| CBS LABORATORY  |              | 1        | 22       | 96%              | 23    |
|   |              |          |          |                  | 23    |
| POPLAR HEALTHCARE PLLC                                      | 1            | 10       | 12       | 52%              | 23    |
| POPLAR HEALTHCARE PLLC GRAVITY DIAGNOSTICS, LLC             | 1            | 8        | 14       | 64%              | 22    |

Data through Aug 13, 2020 verified as of Aug 14, 2020 at 09:25 AM

Data in this report are provisional and subject to change.

| Reporting lab   | Inconclusive | Negative | Positive | Percent positive | Total |
|---|--------------|----------|----------|------------------|-------|
| PENNSYLVANIA DEPT OF HEALTH                                       |              | 19       | 3        | 14%              | 22    |
| CAYUGA MEDICAL CENTER AT ITHACA                                   |              | 19       | 3        | 14%              | 22    |
| LAB   |              |          | 21       | 100%             | 21    |
| WUESTHOFF MEMORIAL HOSPITAL                                       |              |          | 21       | 100%             | 21    |
| ST. JOSEPH'S HOSPITAL NORTH                                       |              |          | 21       | 100%             | 21    |
| NEW YORK STATE ELR - UNIVERSITY HOSPITAL, STONY BROOK SOUTHAMPTON |              | 21       |          |                  | 21    |
| PATRICK AIR FORCE BASE  |              | 1        | 20       | 95%              | 21    |
| SELECT LABORATORIES MARION COUNTY, LLC.                           |              |          | 21       | 100%             | 21    |
| BROWARD HEALTH CORAL SPRINGS EPIDEMIOLOGY DEPT                    |              |          | 20       | 100%             | 20    |
| QUEST INFECTIOUS DISEASE  | 1            | 15       | 4        | 20%              | 20    |
| NXGEN MDX LLC   |              | 17       | 3        | 15%              | 20    |
| ASSOCIATED PATHOLOGISTS   |              | 16       | 4        | 20%              | 20    |
| ST. CLOUD HOSPITAL  |              | 20       |          |                  | 20    |
| DIAGNOSTIC LABORATORY OF OKLAHOMA                                 |              | 19       | 1        | 5%               | 20    |
| MIAMI BEACH COMMUNITY HEALTH CENTER                               |              |          | 20       | 100%             | 20    |
| VIERA HOSPITAL  |              |          | 20       | 100%             | 20    |
| AMMON LABS  |              | 10       | 9        | 47%              | 19    |
| VA  |              | 15       | 4        | 21%              | 19    |
| MED HEALTH SERVICES   |              | 18       | 1        | 5%               | 19    |
| PARRISH MEDICAL CENTER  |              | 1        | 18       | 95%              | 19    |
| MOLECULAR TESTING LABS  |              |          | 19       | 100%             | 19    |
| FHMG_CTR FOR SENIOR HEALTH  |              | 18       | 1        | 5%               | 19    |
| MOLECULAR DIAGNOSTICS   |              | 1        | 18       | 95%              | 19    |
| MAYO CLINIC LABS - ROCHESTER SUPERIOR DRIVE                       |              | 2        | 17       | 89%              | 19    |
| INTERNAL LAB  |              | 16       | 3        | 16%              | 19    |
| FIRST CHOICE URGENT CARE  |              |          | 19       | 100%             | 19    |
| ADVENT HEALTH FISH MEMORIAL                                       |              | 2        | 17       | 89%              | 19    |
| SARAPATH DIAGNOSTICS  |              |          | 19       | 100%             | 19    |
| INTEGRATED REGIONAL LABORATORIES - LARGO                          |              |          | 19       | 100%             | 19    |
| LECONTE MEDICAL CENTER LAB  |              | 15       | 4        | 21%              | 19    |
| VAMC  |              |          | 18       | 100%             | 18    |
| NEW YORK STATE ELR - WESTCHESTER MEDICAL CENTER                   |              | 18       |          |                  | 18    |
| PALO ALTO VA MEDICAL CENTER                                       |              | 1        | 17       | 94%              | 18    |
| DOCTORS MEMORIAL HOSPITAL   |              | 8        | 10       | 56%              | 18    |
| HEALTH FIRST CAPE CANAVERAL HOSPITAL                              |              |          | 18       | 100%             | 18    |
| MIDWAY SPECIALTY CARE CENTER                                      |              | 10       | 8        | 44%              | 18    |
| WUESTHOFF MEDICAL CENTER-MELBOURNE                                |              |          | 18       | 100%             | 18    |
| INTERCOASTAL MEDICAL GROUP  |              |          | 18       | 100%             | 18    |
| STONE WASH CLINICAL LABORATORIES                                  |              | 2        | 16       | 89%              | 18    |
| NEW YORK STATE ELR - BROOKDALE UNIVERSITY HOSPITAL                |              | 16       | 1        | 6%               | 17    |
| XPRESS WELLNESS URGENT CARE                                       |              |          | 17       | 100%             | 17    |
| NEW YORK STATE ELR - QUEST DIAGNOSTICS INCORPORATED               |              | 14       | 3        | 18%              | 17    |
| CLEVELAND CLINIC FOUNDATION                                       |              | 9        | 8        | 47%              | 17    |
| ST FRANCIS HOSPITAL   |              | 14       | 3        | 18%              | 17    |
| IPSUM DIAGNOSTICS   |              |          | 17       | 100%             | 17    |
| WATSON CLINIC LLP SOUTH   |              |          | 17       | 100%             | 17    |
| AMERICAN HEALTH ASSOCIATES OF TAMPA                               |              | 2        | 15       | 88%              | 17    |

Data through Aug 13, 2020 verified as of Aug 14, 2020 at 09:25 AM

Data in this report are provisional and subject to change.

|  | Inconclusive | Negative | Positive | positive | Total |
|--|--------------|----------|----------|----------|-------|
| SUNQUEST   |              | 2        | 15       | 88%      | 17    |
| MADISON CORE LABORATORIES                                    |              | 15       | 1        | 6%       | 16    |
| FHMG LAKE MARY PEDS  |              | 15       | 1        | 6%       | 16    |
| SEVEN RIVERS REGIONAL MEDICAL CENTER                         |              | 4        | 12       | 75%      | 16    |
| JACKSON HEALTH SYSTEM  |              |          | 16       | 100%     | 16    |
| CENTRA CARE CONWAY   |              |          | 16       | 100%     | 16    |
| SUNTREE INTERNAL MEDICINE                                    |              | 16       |          |          | 16    |
| HEALTH FIRST-VIERA HOSPITAL                                  |              |          | 16       | 100%     | 16    |
| TGH  |              | 1        | 15       | 94%      | 16    |
| LABCORP INC  |              | 3        | 13       | 81%      | 16    |
| QUEST DIAGNOSTICS NICHOLS INSTITUTE - SJC (LPP)              |              | 10       | 5        | 33%      | 15    |
| QUEST DIAGNOSTICS INCORPORATED                               |              |          | 15       | 100%     | 15    |
| INTEGRITY LABORATORIES, LLC                                  |              | 5        | 10       | 67%      | 15    |
| CONNECTICUT DEPARTMENT OF HEALTH                             |              | 14       | 1        | 7%       | 15    |
| TIDE LABORATORIES  |              | 4        | 11       | 73%      | 15    |
| NEW YORK STATE ELR - LENOX HILL HOSPITAL                     |              | 13       | 2        | 13%      | 15    |
| TRUGENX  |              |          | 15       | 100%     | 15    |
| NORTH SHORE UNIVERSITY HOSPITAL LABORATORY                   |              | 14       | 1        | 7%       | 15    |
| NEW YORK STATE ELR - WILSON MEMORIAL REGIONAL MEDICAL CENTER |              | 14       | 1        | 7%       | 15    |
| QUESTDIAGNOSTICS INCORPORATED                                |              | 1        | 14       | 93%      | 15    |
| FLORIDA DEPARTMENT OF HEALTH                                 |              | 10       | 5        | 33%      | 15    |
| DIATHERIX  |              | 13       | 2        | 13%      | 15    |
| NEW YORK STATE ELR - ROCHESTER GENERAL HOSPITAL LABORATORY   |              | 14       | 1        | 7%       | 15    |
| NORTH OKALOOSA MEDICAL CENTER                                |              |          | 14       | 100%     | 14    |
| SEMINOLE COUNTY HEALTH DEPARTMENT                            |              | 13       | 1        | 7%       | 14    |
| WHITE WILSON MEDICAL CENTER CLINIC                           |              |          | 14       | 100%     | 14    |
| HEALTH CENTRAL HOSPITAL                                      |              |          | 14       | 100%     | 14    |
| CLINICAL PATHOLOGY LABS                                      |              | 1        | 13       | 93%      | 14    |
| PARK WEST MEDICAL CENTER                                     |              | 13       | 1        | 7%       | 14    |
| OUT OF STATE   |              | 14       |          |          | 14    |
| MILLENNIUM PHYSICIAN GROUP LCC                               |              |          | 14       | 100%     | 14    |
| LABCORP - CLEARWATER   |              | 3        | 11       | 79%      | 14    |
| GOLDEN GATE FAMILY CLINIC                                    |              |          | 14       | 100%     | 14    |
| BAYFRONT HEALTH SPRING HILL                                  |              |          | 14       | 100%     | 14    |
| POARCH BANC CREEK INDIANS TRIBAL HEALTH DEPARTMENT           |              |          | 14       | 100%     | 14    |
| XERA MED RESEARCH  |              |          | 13       | 100%     | 13    |
| AMELIA MEDICAL CARE  |              |          | 13       | 100%     | 13    |
| NORTH FLORIDA PEDIATRICS                                     |              | 1        | 12       | 92%      | 13    |
| PRECISION HEALTH SOLUTIONS LAB                               |              |          | 13       | 100%     | 13    |
| DEPARTMENT OF VETERANS AFFAIRS MEDICAL CENTER                |              |          | 13       | 100%     | 13    |
| NEW YORK STATE ELR - ERIE COUNTY MEDICAL CTR CLINICAL LABS   |              | 13       |          |          | 13    |
| ELLENTON URGENT CARE   |              |          | 13       | 100%     | 13    |
| NEW YORK STATE ELR - BRONX LEBANON HOSPITAL-MEDICAL CENTER   |              | 12       | 1        | 8%       | 13    |
| SOUTHEAST FAMILY HEALTHCARE CENTER                           |              |          | 13       | 100%     | 13    |
| ORLANDO HEALTH   |              | 2        | 11       | 85%      | 13    |
|  |              | 13       |          |          | 13    |
| MINUTECLINIC DIAGNOSTIC OF MICHIGAN, PC #8029                |              |          |          |          |       |

Data through Aug 13, 2020 verified as of Aug 14, 2020 at 09:25 AM

Data in this report are provisional and subject to change.

| Reporting lab   | Inconclusive | Negative | Positive | Percent positive | Total |
|---|--------------|----------|----------|------------------|-------|
| BAPTIST SOUTH MEDICAL CENTER                                      |              | 2        | 11       | 85%              | 13    |
| PROTEUS MOLECULAR AND CLINICAL LAB                                |              | 8        | 4        | 33%              | 12    |
| DOH   |              | 1        | 11       | 92%              | 12    |
| ADVENTHEALTH PALM COAST   |              |          | 12       | 100%             | 12    |
| TOTAL RENAL LABORATORIES INC                                      |              | 7        | 5        | 42%              | 12    |
| UVMMC MICROBIOLOGY  |              | 12       |          |                  | 12    |
| FLORIDA DEPT OF HEALTH  |              | 4        | 8        | 67%              | 12    |
| TEN HEALTHCARE  |              | 2        | 10       | 83%              | 12    |
| REDITUS LABORATORIES  |              |          | 12       | 100%             | 12    |
| MAGNOLIA DIAGNOSTIC   |              |          | 12       | 100%             | 12    |
| MINI ER AND URGENT CARE   |              |          | 12       | 100%             | 12    |
| FLORIDA STATE HOSPITAL  |              |          | 12       | 100%             | 12    |
| ADVANCED URGENT CARE  |              | 10       | 2        | 17%              | 12    |
| LAKE CITY VETERANS HOSPITAL                                       |              |          | 12       | 100%             | 12    |
| BROWARD DIALYSIS  |              |          | 12       | 100%             | 12    |
| NEW YORK STATE ELR - SARATOGA HOSPITAL LABORATORY                 |              | 11       |          |                  | 11    |
| URGENT CARE CURE  |              | 1        | 10       | 91%              | 11    |
| BAYCARE OUTREACH LABORATORY SERVICES                              |              | 1        | 10       | 91%              | 11    |
| DEVANSH LAB WERKS INC   |              | 9        | 2        | 18%              | 11    |
| NIGHT LITE PEDIATRICS WINTER GARDEN                               |              | 7        | 4        | 36%              | 11    |
| INDIAN RIVER MEDICAL CENTER                                       |              | 11       |          |                  | 11    |
| ST VINCENTS MEDICAL CENTER RIVERSIDE NURSING                      |              | 1        | 10       | 91%              | 11    |
| BAYFRONT HEALTH PORT CHARLOTTE                                    |              |          | 11       | 100%             | 11    |
| AMERICAN ESOTERIC LABORATORIES                                    |              |          | 11       | 100%             | 11    |
| LAB INTERMARKET FACILITY LAB                                      |              |          | 11       | 100%             | 11    |
| FLORIDA COMMUNITY HEALTH CENTER OF ST. LUCIE                      |              |          | 11       | 100%             | 11    |
| LEON CHD  |              | 11       |          |                  | 11    |
| PATHGROUP   |              |          | 11       | 100%             | 11    |
| FUNGAL REFERENCE LABORATORY                                       |              | 11       |          |                  | 11    |
| TYNDALL AFB   |              |          | 11       | 100%             | 11    |
| ESCAMBIA COMMUNITY CLINIC   |              |          | 11       | 100%             | 11    |
| BOND CLINIC   |              |          | 11       | 100%             | 11    |
| DELRAY MEDICAL CENTER LAB   |              |          | 11       | 100%             | 11    |
| UPMC CHAUTAUQUA AT WCA LABORATORY                                 |              | 11       |          |                  | 11    |
| PPD   |              | 8        | 2        | 20%              | 10    |
| ORLANDO HEALTH EMERGENCY DEPARTMENT                               |              | 10       |          |                  | 10    |
| NADAL PEDIATRICS - VICTORIA STREET (3385)                         |              |          | 10       | 100%             | 10    |
| NEW YORK STATE ELR - NEW YORK CITY DEPARTMENT OF HEALTH & MENTAL  |              | 9        | 1        | 10%              | 10    |
| FHMG-FLORIDA HOSPITAL MEDICAL GROUP                               |              | 5        | 5        | 50%              | 10    |
| NEW YORK STATE ELR - CATHOLIC HEALTH SERVICES REGIONAL LABORATORY |              | 8        | 2        | 20%              | 10    |
| MEDICAL LABORATORY DIAGNOSTICS                                    |              |          | 10       | 100%             | 10    |
| NEW JERSEY DEPARTMENT OF HEALTH COMMUNICABLE DISEASE SERVICE      |              | 3        | 7        | 70%              | 10    |
| BROWARD HEALTH CARE   |              |          | 10       | 100%             | 10    |
| PARKWEST MEDICAL CENTER   |              | 9        | 1        | 10%              | 10    |
| JACKSON NORTH MEDICAL CENTER                                      |              | 1        | 9        | 90%              | 10    |
| SELECT REFERENCE LABORATORIES, LLC                                |              | _        | 10       | 100%             | 10    |
|   |              | 4        | 6        | 60%              | 10    |

Data through Aug 13, 2020 verified as of Aug 14, 2020 at 09:25 AM

Data in this report are provisional and subject to change.

| Reporting lab  | Inconclusive | Negative | Positive | Percent positive | Total |
|--|--------------|----------|----------|------------------|-------|
| LAKE BALDWIN CBOC  |              | 9        | 1        | 10%              | 10    |
| HIGHLANDS MEDICAL CENTER                                       |              | 10       |          |                  | 10    |
| CORE LABORATORY  |              | 1        | 9        | 90%              | 10    |
| PERSONALIZED GENETIC TESTING                                   |              |          | 10       | 100%             | 10    |
| VENICE REGIONAL MEDICAL CENTER                                 |              |          | 10       | 100%             | 10    |
| CENTRA CARE – SAND LAKE  |              |          | 9        | 100%             | 9     |
| MINUTE CLINIC INCORPORATE                                      |              | 8        | 1        | 11%              | 9     |
| PROMEDICA LABORITORIES   |              | 8        | 1        | 11%              | 9     |
| ACADIAN DIAGNOSTIC LABORATORIES                                |              | 8        | 1        | 11%              | 9     |
| KEYS MEDICAL GROUP   |              |          | 9        | 100%             | 9     |
| FLORIDA HOSPITAL LABS  |              |          | 9        | 100%             | 9     |
| NEW YORK STATE ELR - VASSAR BROTHERS MEDICAL CENTER LABORATORY |              | 9        |          |                  | 9     |
| TPCA CLINICAL LABORATORIES                                     |              | 6        | 3        | 33%              | 9     |
| Diatherix Laboratories, LLC                                    |              | 3        | 6        | 67%              | 9     |
| EAST ALABAMA MEDICAL CENTER LABORATORY                         |              | 6        | 3        | 33%              | 9     |
| LABORATORY OF FLORIDA  |              |          | 9        | 100%             | 9     |
| COASTAL LABORATORIES   |              |          | 9        | 100%             | 9     |
| BAY PINES VA   |              | 1        | 8        | 89%              | 9     |
| BAY CARE OCCUPATIONAL CLINIC                                   |              |          | 9        | 100%             | 9     |
| WESTPAC LABS   |              |          | 9        | 100%             | 9     |
| ADVENT HEALTH SEBRING  |              |          | 9        | 100%             | 9     |
| CONSOLIDATED LAB SERVICES                                      |              | 8        | 1        | 11%              | 9     |
| NEW YORK STATE ELR - GOOD SAMARITAN HOSPITAL LABORATORY        |              | 9        |          |                  | 9     |
| MICHIGAN DEPARTMENT OF HEALTH AND HUMAN SERVICES               |              |          | 9        | 100%             | 9     |
| DYNAMIC DNA LAB  |              | 1        | 8        | 89%              | 9     |
| NEW YORK STATE ELR - LOURDES HOSPITAL INC                      |              | 9        | _        |                  | 9     |
| HUNTINGTON HOSPITAL LABORATORY                                 |              | 8        | 1        | 11%              | 9     |
| THE COMMONWEALTH OF MASSACHUSETTS                              |              | _        | 8        | 100%             | 8     |
| UMHC/SYLVESTER AT KENDALL                                      |              | 1        | 7        | 88%              | 8     |
| PRATTVILLE BAPTIST HOSPITAL                                    |              | 7        | 1        | 13%              | 8     |
| WOLFSON (USE BAPTIST)  |              |          | 8        | 100%             | 8     |
| NEW YORK STATE ELR - NORTH CENTRAL BRONX HOSP                  |              | 7        | 1        | 13%              | 8     |
| X-GENE MOLECULAR LABS  |              | 1        | 7        | 88%              | 8     |
| SPORTS DRUG TESTING LABORATORY                                 |              | _        | 8        | 100%             | 8     |
| ADVENTHEALTH MEDICAL GROUP                                     |              | 6        | 2        | 25%              | 8     |
| NORTH CAROLINA DEPARTMENT OF HEALTH & HUMAN SERVICES           |              | · ·      | 8        | 100%             | 8     |
| NEW YORK STATE ELR - ST PETER'S BENDER LABORATORY              |              | 8        | J        | 100%             | 8     |
| UNIVERSITY OF ALABAMA  |              | 8        |          |                  | 8     |
| GENEDX   |              | 5        | 3        | 38%              | 8     |
| ST. JOSEPH HOSPITAL AND HEALTH CARE INC.                       |              | 3        | 8        | 100%             | 8     |
| STATE LAB  |              | 1        | 7        | 88%              | 8     |
| DOCTOR'S IN HOUSE LAB  |              | Τ.       | 8        | 100%             | 8     |
| BAYCARE LABORATORIES   |              |          | 8        | 100%             | 8     |
| BAYONET POINT MEDICAL CENTER                                   |              |          | 8        | 100%             | 8     |
| GENEUS DIAGNOSTICS   |              |          | 8        | 100%             | 8     |
| KEY PRIMARY CASE   |              |          | 8        | 100%             | 8     |
|  |              |          |          |                  |       |
| NEW YORK STATE ELR - JAMES J PETERS VA MEDICAL CENTER          |              | 6        | 2        | 25%              | 8     |

Data through Aug 13, 2020 verified as of Aug 14, 2020 at 09:25 AM

Data in this report are provisional and subject to change.

| Reporting lab   | Inconclusive | Negative | Positive | Percent positive | Total |
|---|--------------|----------|----------|------------------|-------|
| ROCKLEDGE   |              |          | 7        | 100%             | 7     |
| FLORIDA DEPARTMENT OF HEALTH IN HILLSBOROUGH COUNTY           |              |          | 7        | 100%             | 7     |
| WATSON CLINIC LLP MAIN  |              |          | 7        | 100%             | 7     |
| SYLVESTER AT PLANTATION LABORATORY                            |              | 6        | 1        | 14%              | 7     |
| NORTHWEST FLORIDA COMMUNITY HOSPITAL                          |              | 1        | 6        | 86%              | 7     |
| ORMOND BEACH CENTRA CARE                                      |              |          | 7        | 100%             | 7     |
| NEW YORK STATE ELR - HUDSON VALLEY HOSPITAL CENTER LABORATORY |              | 6        | 1        | 14%              | 7     |
| MINUTECLINIC DIAGNOSTIC OF RHODE ISLAND, LLC #729             |              | 6        | 1        | 14%              | 7     |
| PECONIC BAY MEDICAL CENTER LABORATORY                         |              | 6        | 1        | 14%              | 7     |
| PENSACOLA PEDIATRICS  |              |          | 7        | 100%             | 7     |
| ST CATHERINE OF SIENA HOSPITAL                                |              | 7        |          |                  | 7     |
| NEW YORK STATE ELR - LABORATORY ALLIANCE OF CENTRAL NEW       |              | 7        |          |                  | 7     |
| NORTH BAY HOSPITAL  |              |          | 7        | 100%             | 7     |
| LEE MEMORIAL HEALTH PARK LAB                                  |              |          | 7        | 100%             | 7     |
| DOCTORS MEMORIAL FAMILY MEDICINE                              |              |          | 7        | 100%             | 7     |
| ST VINCENT'S EAST LABORATORY                                  |              | 6        | 1        | 14%              | 7     |
| SOUTHEAST ALABAMA MEDICAL CENTER                              |              |          | 7        | 100%             | 7     |
| CANTON-POTSDAM HOSPITAL LABORATORY                            |              | 7        |          |                  | 7     |
| FLORIDA DEPARTMENT OF HEALTH IN LAKE COUNTY                   |              | 3        | 4        | 57%              | 7     |
| NO NAME   |              | 5        | 2        | 29%              | 7     |
| NEW YORK PRESBYTERIAN - ALLEN HOSPITAL                        |              | 7        |          |                  | 7     |
| LONGLEAF DIAGNOSTIC LABORATORIES                              |              | 2        | 5        | 71%              | 7     |
| UNIVERSITY HOSPITAL - STONY BROOK EASTERN                     |              | 7        |          |                  | 7     |
| FLORIDA CLINICAL LAB  |              |          | 7        | 100%             | 7     |
| HEALTHMARK REGIONAL HOSPITAL LAB                              |              | 3        | 4        | 57%              | 7     |
| BIOFIRE   |              |          | 7        | 100%             | 7     |
| NORTHWELL HEALTH PLAINVIEW HOSPITAL LABORATORY                |              | 5        | 2        | 29%              | 7     |
| CLEVELAND CLINIC  |              |          | 7        | 100%             | 7     |
| ADVENTHEALTH PEDIATRICS/LAKE MARY PEDS                        |              | 5        | 1        | 17%              | 6     |
| ADVENTHEALTH CENTRA CARE ORMOND BEACH                         |              |          | 6        | 100%             | 6     |
| BROOKWOOD BAPTIST MEDICAL CENTER                              |              | 6        |          |                  | 6     |
| TRUE HEALTH DIAGNOSTICS                                       |              | 1        | 5        | 83%              | 6     |
| LEE COUNTY HEALTH DEPARTMENT                                  |              | 4        | 2        | 33%              | 6     |
| ADVENTHEALTH CENTRA CARE                                      |              | ·        | 6        | 100%             | 6     |
| COMMUNITY HEALTH CENTER                                       |              |          | 6        | 100%             | 6     |
| STATEN ISLAND UNIVERSITY HOSPITAL-POUCH                       |              | 6        |          |                  | 6     |
| BAYCARE MEDICAL GROUP INC                                     |              |          | 6        | 100%             | 6     |
| MICHIGAN DEPARTMENT OF COMMUNITY HEALTH                       |              | 1        | 5        | 83%              | 6     |
| ADVENTHEALTH CENTRA CARE LAKE MARY                            |              | 2        | 4        | 67%              | 6     |
| NEW YORK STATE ELR - JAMAICA HOSPITAL MEDICAL CENTER          |              | 6        | •        | 3.70             | 6     |
| BIOCEPT   |              |          | 6        | 100%             | 6     |
| BioReference Laboratories, Inc                                |              |          | 6        | 100%             | 6     |
| QUOTIENT SCIENCES   |              |          | 6        | 100%             | 6     |
| ST ELIZABETH MEDICAL CENTER LABORATORY                        |              | 6        | 0        | 100/0            | 6     |
| CREATIVE TESTING SOLUTIONS                                    |              | U        | 6        | 100%             | 6     |
| TAMIAMI LAB MILLENIUM   |              |          | 6        | 100%             | 6     |
| I AIVII AIVI LAD IVIILLLIVIUVI                                |              |          | O        | 100%             | O     |

Data through Aug 13, 2020 verified as of Aug 14, 2020 at 09:25 AM

Data in this report are provisional and subject to change.

| Reporting lab   | Inconclusive | Negative | Positive | Percent positive | Total |
|---|--------------|----------|----------|------------------|-------|
| FLORIDA WOMAN CARE LABORATORY                                       |              |          | 6        | 100%             | 6     |
| ARCHBOLD MEMORIAL HOSPITAL/LAB                                      |              | 3        | 3        | 50%              | 6     |
| LONGWOOD FAMILY PRACTICE  |              | 6        |          |                  | 6     |
| ABBOTT  |              |          | 6        | 100%             | 6     |
| LAB CORP OF AMERICA   |              | 2        | 4        | 67%              | 6     |
| NEIGHBORHOOD MEDICAL CENTER   |              | 6        |          |                  | 6     |
| FLORIDA HOSPITAL KISSIMMEE  |              | 4        | 2        | 33%              | 6     |
| MONTEFIORE NEW ROCHELLE HOSPITAL                                    |              | 6        |          |                  | 6     |
| LEE MEMORIAL LAB GULF COAST   |              |          | 6        | 100%             | 6     |
| LABCORP NEW PORT RICHEY   |              |          | 6        | 100%             | 6     |
| PATHOGENIUS LABORATORIES  |              | 2        | 4        | 67%              | 6     |
| PALM BEACH PATHOLOGY  |              | 4        | 2        | 33%              | 6     |
| SHELBY COUNTY HEALTH CARE CORPORATION                               |              | 4        | 2        | 33%              | 6     |
| ACH   |              |          | 6        | 100%             | 6     |
| DOCTOR'S IN HOUSE LABORATORY  |              |          | 5        | 100%             | 5     |
| Point of Care Testing   |              |          | 5        | 100%             | 5     |
| SPECIALITY LABORATORIES,INC   |              | 4        | 1        | 20%              | 5     |
| ADVENT HEALTH CENTRA CARE PALM COAST                                |              |          | 5        | 100%             | 5     |
| AEL KNOXVILLE   |              |          | 5        | 100%             | 5     |
| ALLIANCE PEDIATRICS   |              |          | 5        | 100%             | 5     |
| ST ANTHONY NORTH  |              |          | 5        | 100%             | 5     |
| ARNOT OGDEN MEDICAL CENTER LABORATORY                               |              | 5        |          |                  | 5     |
| CHILDREN'S HOSPITAL OF PHILADELPHIA                                 |              | 5        |          |                  | 5     |
| MINUTECLINIC DIAGNOSTIC OF RHODE ISLAND, LLC #1544                  |              | 5        |          |                  | 5     |
| NEW YORK STATE ELR - SOUTHSIDE HOSPITAL NORTHWELL HEALTH LABORATORY |              | 4        | 1        | 20%              | 5     |
| LABCORP - NAPLES  |              |          | 5        | 100%             | 5     |
| BOZEMAN HEALTH DEACONESS HOSPITAL                                   |              | 3        | 2        | 40%              | 5     |
| LEHIGH VALLEY HOSPITAL  |              | 3        | 2        | 40%              | 5     |
| Cleveland Clinic Laboratories                                       |              | 1        | 4        | 80%              | 5     |
| BOCA RATON REGIONAL HOSPITAL LAB                                    |              |          | 5        | 100%             | 5     |
| CHEMISYS LABORATORIES   |              |          | 5        | 100%             | 5     |
| INTERLACHEN PEDIATRICS  |              | 5        |          |                  | 5     |
| COMMUNITY HEALTH NORTHWEST FLORIDA                                  |              |          | 5        | 100%             | 5     |
| BROWARD COUNTY HEALTH DEPT.   |              |          | 5        | 100%             | 5     |
| SUNCOAST COMMUNITY HEALTH CENTERS PEDIATRICS                        |              | 1        | 4        | 80%              | 5     |
| UPMC HEALTH SYSTEM  |              | 4        | 1        | 20%              | 5     |
| THE VILLAGES CLINICAL LAB   |              | 4        | 1        | 20%              | 5     |
| JFK MEDICAL CENTER NORTH LAB  |              |          | 5        | 100%             | 5     |
| TMH PHYSICIAN PARTNERS - MONTICELLO                                 |              | 5        |          |                  | 5     |
| LAKELAND REGIONAL HEALTH  |              |          | 5        | 100%             | 5     |
| UNKNOWN LAB   |              |          | 5        | 100%             | 5     |
| BIOTECH   |              |          | 5        | 100%             | 5     |
| ADVENTHEALTH ZEPHYRHILLS  |              |          | 5        | 100%             | 5     |
| DALE MEDICAL CENTER   |              | 2        | 3        | 60%              | 5     |
| TALLAHASSEE PRIMARY CARE ASSOC, PA                                  |              | 5        |          |                  | 5     |
| DOH JACKSONVILLE CENTRAL LABORATORY                                 |              | 3        | 2        | 40%              | 5     |
| DON JACKSONVILLE CENTRAL LABORATORY                                 |              | •        | _        | -                | _     |

Data through Aug 13, 2020 verified as of Aug 14, 2020 at 09:25 AM

Data in this report are provisional and subject to change.

| Reporting lab   | Inconclusive | Negative | Positive | Percent positive | Total |
|---|--------------|----------|----------|------------------|-------|
| FLOWERS HOSPITAL  |              | 1        | 4        | 80%              | 5     |
| MANATEE PEDIATRICS  |              |          | 5        | 100%             | 5     |
| ADVENTHEALTH CENTRA CARE WESLEY CHAPEL                        |              |          | 5        | 100%             | 5     |
| LABCORP DIAGNOSTICS-MIAMI                                     |              | 2        | 3        | 60%              | 5     |
| AIM LABORATORIES  |              |          | 5        | 100%             | 5     |
| FRANCES WARDE MEDICAL LABORATORY                              |              | 2        | 3        | 60%              | 5     |
| XRL SXF REF LAB   |              | 5        |          |                  | 5     |
| FINLAY C. LABORATORY  |              | 3        | 1        | 25%              | 4     |
| GENUS3  |              | 1        | 3        | 75%              | 4     |
| ILLINOIS DEPT OF PUBLIC HEALTH LAB - SPRINGFIELD              |              |          | 4        | 100%             | 4     |
| EXPRESS TESTING-ONE   |              |          | 4        | 100%             | 4     |
| TA LABCORP TAMPA  |              |          | 4        | 100%             | 4     |
| DAVITA LABORATORY   |              | 4        |          |                  | 4     |
| THOMAS JEFFERSON UNIVERSITY HOSPITAL                          |              | 4        |          |                  | 4     |
| COLORADO DEPARTMENT OF PUBLIC HEALTH AND ENVIRONMENT          |              |          | 4        | 100%             | 4     |
| LINCOLN MEDICAL AND MENTAL HEALTH CENTER                      |              | 4        |          |                  | 4     |
| METROPOLITAN HOSPITAL CENTER                                  |              | 4        |          |                  | 4     |
| MEDLOGIC, LLC   |              | 1        | 3        | 75%              | 4     |
| BAY CARE  |              |          | 4        | 100%             | 4     |
| Covance Central Laboratory                                    |              |          | 4        | 100%             | 4     |
| MISSOURI DEPARTMENT OF HEALTH AND SENIOR SERVICES             |              |          | 4        | 100%             | 4     |
| PRECISION LABS LLC  |              | 1        | 3        | 75%              | 4     |
| PRIMARY CARE OF THE TREASURE COAST                            |              |          | 4        | 100%             | 4     |
| OKLAHOMA STATE UNIVERSITY DIAGNOSTIC LAB                      |              |          | 4        | 100%             | 4     |
| AMERICAN FAMILY PACE  |              | 2        | 2        | 50%              | 4     |
| GENUS DIAGNOSTICS   |              |          | 4        | 100%             | 4     |
| DTR LABS  |              | 3        | 1        | 25%              | 4     |
| DCH REGIONAL MEDICAL CENTER LABORATORY                        |              | 4        |          |                  | 4     |
| NICHOLS INSTITUTE QUEST DIAGNOSTICS                           |              | 2        | 2        | 50%              | 4     |
| NEW YORK STATE ELR - BROOKLYN HOSPITAL CENTER DOWNTOWN CAMPUS |              | 4        |          |                  | 4     |
| MALABAR/ADVENT CENTRA CARE                                    |              |          | 4        | 100%             | 4     |
| QUEST DIAGNOSTICS- MELBOURNE                                  |              |          | 4        | 100%             | 4     |
| ASCENSION ST. VINCENT'S PRIMARY CARE                          |              |          | 4        | 100%             | 4     |
| LAWTON CHILES HEALTH CENTER                                   |              |          | 4        | 100%             | 4     |
| ACHS  |              | 2        | 2        | 50%              | 4     |
| QUEST DIAGNOSTIC INC TECHINICAL                               |              |          | 4        | 100%             | 4     |
| NEWYORK-PRESBYTERIAN/ LAWRENCE HOSPITAL LABORATORY            |              | 4        |          |                  | 4     |
| COMMUNITY HEALTH OF SOUTH FLORIDA                             |              |          | 4        | 100%             | 4     |
| BAPTIST MEDICAL CENTER EAST                                   |              | 2        | 2        | 50%              | 4     |
| METHODIST MEDICAL CENTER                                      |              | 3        | 1        | 25%              | 4     |
| FISHERMEN'S HOSPITAL  |              |          | 4        | 100%             | 4     |
| BEAUMONT LABORATORY   |              |          | 4        | 100%             | 4     |
| PEDIATRIC HEALTH CARE ALLIANCE                                |              |          | 4        | 100%             | 4     |
| BAPTIST MEDICAL PLAZA AT DORAL URGENT CARE CENTER             |              | 4        |          |                  | 4     |
| SOUTHWESTERN REGIONAL MEDICAL CENTER - TULSA                  |              | 4        |          |                  | 4     |
| NEW YORK STATE ELR - SAMARITAN HOSPITAL LABORATORY            |              | 4        |          |                  | 4     |
| NOAH CLINICAL LABORATORY                                      |              |          | 4        | 100%             | 4     |

Data through Aug 13, 2020 verified as of Aug 14, 2020 at 09:25 AM

Data in this report are provisional and subject to change.

| Reporting lab   | Inconclusive | Negative | Positive | Percent positive | Total |
|---|--------------|----------|----------|------------------|-------|
| METRO KNOXVILLE HMA   |              | 4        |          |                  | 4     |
| ST VINCENT'S CHILTON  |              | 3        | 1        | 25%              | 4     |
| COVENIENT CARE MEDICAL CLINIC                               |              |          | 4        | 100%             | 4     |
| STATEN ISLAND UNIVERSITY HOSPITAL SEGUINE AVE               |              | 4        |          |                  | 4     |
| INTERMARKET FACILITY  |              |          | 4        | 100%             | 4     |
| STATEN ISLAND UNIVERSITY HOSPITAL                           |              | 4        |          |                  | 4     |
| IRL MARKET LAB  |              |          | 4        | 100%             | 4     |
| NEW HAMPSHIRE DEPARTMENT OF HEALTH AND HUMAN SERVICES       |              | 3        | 1        | 25%              | 4     |
| VA GULF COAST VETERANS HEALTH CARE SYSTEM                   |              |          | 4        | 100%             | 4     |
| NEW YORK STATE ELR - JACOBI MEDICAL CENTER                  |              | 3        |          |                  | 3     |
| CENTRA CARE HUNTER'S CREEK                                  |              |          | 3        | 100%             | 3     |
| SANTA ROSA MEDICAL CENTER CLINICAL LAB                      |              | 2        | 1        | 33%              | 3     |
| CALHOUN LIBERTY HOSPITAL                                    |              |          | 3        | 100%             | 3     |
| EISENHOWER ARMY MEDICAL CENTER                              |              |          | 3        | 100%             | 3     |
| VA OUTPATIENT   |              |          | 3        | 100%             | 3     |
| WAKEMED   |              | 1        | 2        | 67%              | 3     |
| EMERGENCY MEDICAL CENTER                                    |              |          | 3        | 100%             | 3     |
| NORTH NAPLES HOSPITAL RESPIRATORY THERAPY DEPARTMENT        |              |          | 3        | 100%             | 3     |
| BIODESIX, INC.  |              | 3        |          |                  | 3     |
| ILLINOIS DEPARTMENT OF PUBLIC HEALTH                        |              |          | 3        | 100%             | 3     |
| CENTRAL FLORIDA HEALTH CARE INC                             |              |          | 3        | 100%             | 3     |
| PALMS WEST HOSPITAL   |              |          | 3        | 100%             | 3     |
| CORAL GABLES HOSPITAL                                       |              |          | 3        | 100%             | 3     |
| NEW YORK STATE ELR - LONG ISLAND JEWISH MED CTR             |              | 3        |          |                  | 3     |
| INDIAN RIVER CHD VERO BEACH                                 |              | 2        | 1        | 33%              | 3     |
| MONTEFIORE ST LUKE'S CORNWALL HOSPITAL                      |              | 2        | 1        | 33%              | 3     |
| ALACHUA COUNTY HEALTH DEPARTMENT                            |              |          | 3        | 100%             | 3     |
| QUEST DIAGNOSTIC  |              |          | 3        | 100%             | 3     |
| HEALTH CARE LABORATORY SERVICES                             |              |          | 3        | 100%             | 3     |
| FAMILY HEALTH CENTERS OF SWF LABS                           |              |          | 3        | 100%             | 3     |
| PINELLAS COUNTY HEALTH DEPARTMENT                           |              | 2        | 1        | 33%              | 3     |
| PENNSYLVANIA DEPARTMENT OF HEALTH BUREAU OF LABORATORIES    |              |          | 3        | 100%             | 3     |
| PHYSICIANS STAT   |              |          | 3        | 100%             | 3     |
| NORTH BROWARD HOSPITAL DISTRICT HEALTHCARE FOR THE HOMELESS |              |          | 3        | 100%             | 3     |
| BRANCH MEDICAL CLINIC                                       |              |          | 3        | 100%             | 3     |
| SOUTH GEORGIA MEDICAL CENTER                                |              |          | 3        | 100%             | 3     |
| ST LUKES HOSPITAL LABORATORY                                |              | 2        | 1        | 33%              | 3     |
| PUBLIC HEALTH LAB   |              | 3        | _        | 337              | 3     |
| QUATRACOR PLLC  |              | 3        |          |                  | 3     |
| WESLEY CHAPEL INTERNAL MEDICINE AND PEDIATRICS              |              | J        | 3        | 100%             | 3     |
| RUSKIN HEALTH CENTER  |              |          | 3        | 100%             | 3     |
| INGENIOUS PERSONALIZED MEDICINE                             |              | 3        | 3        | 100/0            | 3     |
| GULF COAST MEDICAL GROUP                                    |              | J        | 3        | 100%             | 3     |
| MHHS All Lab Subsection                                     |              | 3        | 3        | 100/0            | 3     |
| FLORIDA HOSPITAL  |              | 3        | 3        | 100%             |       |
| WALGREENS #5317   |              | 3        | 3        | 100%             | 3     |
| CENTRA CARE – LAKE NONA                                     |              |          | 2        | 670/             |       |
| CLIVINA CARE - LARE NOVA                                    |              | 1        | 2        | 67%              | 3     |

Data through Aug 13, 2020 verified as of Aug 14, 2020 at 09:25 AM

Data in this report are provisional and subject to change.

| Reporting lab  | Inconclusive | Negative | Positive | Percent positive | Tota |
|--|--------------|----------|----------|------------------|------|
| JOE DIMAGGIO CHILDREN'S HOSPITAL                               |              | 1        | 2        | 67%              | 3    |
| ACCESS HEALTH CARE   |              | 2        | 1        | 33%              | 3    |
| NORTHERN DUTCHESS HOSPITAL LABORATORY                          |              | 3        |          |                  | 3    |
| NORTHSHORE UNIVERSITY HEALTHSYSTEM EVANSTON HOSPITAL LAB       |              |          | 3        | 100%             | 3    |
| JOHNS HOPKINS MEDICAL LABORATORIES                             |              | 1        | 2        | 67%              | 3    |
| KEY WEST URGENT CARE, INC                                      |              | 3        |          |                  | 3    |
| MARSHALL MEDICAL CENTER SOUTH LAB                              |              | 2        | 1        | 33%              | 3    |
| BAYCARE OUTREACH LABORATORY HOSPITAL                           |              |          | 3        | 100%             | 3    |
| SAMARITAN MEDICAL CENTER                                       |              | 3        |          |                  | 3    |
| LAKE WALES MEDICAL CENTER INC                                  |              |          | 3        | 100%             | 3    |
| AHSE ROP   |              | 3        |          |                  | 3    |
| BARONESS ERLANGER HOSPITAL                                     |              | 3        |          |                  | 3    |
| TIMBER RIDGE LABORATORY  |              |          | 3        | 100%             | 3    |
| NAPHCARE, INC.   |              |          | 3        | 100%             | 3    |
| DOH-TAMPA BRANCH LABORATORY (MLK BLVD)                         |              |          | 3        | 100%             | 3    |
| BAYFRONT HEALTH PUNTA GORDA                                    |              |          | 3        | 100%             | 3    |
| VIRGINIA DIVISION OF CONSOLIDATED LABORATORIES                 |              |          | 3        | 100%             | 3    |
| NEW YORK STATE ELR - ORANGE REGIONAL MEDICAL CENTER LABORATORY |              | 3        |          |                  | 3    |
| DORAL URGENT CARE  |              |          | 3        | 100%             | 3    |
| VIRTUA VOORHEES HOSPITAL                                       |              | 3        |          |                  | 3    |
| MIAMI CANCER INSTITUTE   |              |          | 3        | 100%             | 3    |
| WOODHULL MEDICAL AND MENTAL HEALTH CTR                         |              | 3        |          |                  | 3    |
| JACKSON SOUTH COMMUNITY HOSPITAL LAB                           |              |          | 3        | 100%             | 3    |
| OHIO DEPARTMENT OF HEALTH LABORATORY                           |              | 2        |          |                  | 2    |
| AMERICAN MEDICAL LABORATORIES                                  |              |          | 2        | 100%             | 2    |
| QUEST DIAGNOSTICS-OCALA-SW HIGHWAY 200                         |              | 2        |          |                  | 2    |
| PHYSICIANS LABORATORY SERVICES                                 |              |          | 2        | 100%             | 2    |
| MONTANA PUBLIC HEALTH LAB                                      |              |          | 2        | 100%             | 2    |
| FLORIDA CLINICAL LABORATORY INC                                |              |          | 2        | 100%             | 2    |
| CAPTAIN JAMES A. LOVELL FEDERAL HEALTHCARE CENTER              |              |          | 2        | 100%             | 2    |
| MINUTECLINIC DIAGNOSTIC OF RHODE ISLAND, LLC #590              |              | 2        | _        |                  | 2    |
| BIO-TECH CLINICAL LABORATORIES                                 |              | _        | 2        | 100%             | 2    |
| GEORGIA DEPARTMENT OF PUBLIC HEALTH                            |              |          | 2        | 100%             | 2    |
| NEW YORK STATE ELR - COLUMBIA MEMORIAL HOSPITAL LABORATORY     |              | 2        | _        | 200%             | 2    |
| AMEERAH LABS   |              | _        | 2        | 100%             | 2    |
| LAKE MARY KIDS CENTRA CARE                                     |              |          | 2        | 100%             | 2    |
| EXECUTIVE MEDICAL SERVICES                                     |              | 2        | _        | 20070            | 2    |
| ST. JOSEPH REGIONAL MEDICAL CENTER                             |              | _        | 2        | 100%             | 2    |
| RUSH UNIVERSITY MEDICAL CENTER LABORATORY                      |              |          | 2        | 100%             | 2    |
| ERIE COUNTY MEDICAL CTR CLINICAL LABS                          |              | 2        | _        | 200%             | 2    |
| WHOLE CHILD PEDIATRICS   |              | _        | 2        | 100%             | 2    |
| LABCORP - STUART   |              | 1        | 1        | 50%              | 2    |
| GEISINGER MEDICAL CENTER                                       |              | 2        | _        |                  | 2    |
| LEGACY LABORATORY SERVICES                                     |              | _        | 2        | 100%             | 2    |
| KETTERING HEALTH   |              |          | 2        | 100%             | 2    |
| INTERNAL MEDICINE ASSOCIATES-DUNELLON                          |              |          | 2        | 100%             | 2    |
| THE THE MEDICINE MODULATED DONLELON                            |              |          | 2        | 100/0            | 2    |

Data through Aug 13, 2020 verified as of Aug 14, 2020 at 09:25 AM

Data in this report are provisional and subject to change.

| Reporting lab   | Inconclusive | Negative | Positive | Percent positive | Total |
|---|--------------|----------|----------|------------------|-------|
| CONEMAUGH MEMORIAL MEDICAL CENTER                                       |              | 2        |          |                  | 2     |
| GALEN BAYLOR EXTENSION  |              | 2        |          |                  | 2     |
| OKLAHOMA STATE DEPARTMENT OF HEALTH-PUBLIC HEALTH LABORATORY            |              |          | 2        | 100%             | 2     |
| SCDHEC BUREAU OF LABORATORIES   |              |          | 2        | 100%             | 2     |
| AMERICAN FAMILY CARE- ORANGE BEACH                                      |              |          | 2        | 100%             | 2     |
| HOME ACCESS HEALTH  |              |          | 2        | 100%             | 2     |
| SARASOTA MEMORIAL MEDICAL URGENT CARE CENTER                            |              |          | 2        | 100%             | 2     |
| NOT INDICATED   |              |          | 2        | 100%             | 2     |
| EXOSOME DIAGNOSTICS   |              | 2        |          |                  | 2     |
| JACKSON LABORATORY OF GENOMIC MEDICINE                                  |              | 2        |          |                  | 2     |
| DOCTOR'S IN-HOUSE LAB/COMMUNITY HEALTH CENTERS OF PINELLAS - PINELLAS P |              |          | 2        | 100%             | 2     |
| RICHMOND UNIVERSITY MEDICAL CENTER                                      |              | 1        | 1        | 50%              | 2     |
| MEMORIAL SLOAN KETTERING CANCER CENTER                                  |              | 1        | 1        | 50%              | 2     |
| QUEST DIAGNOSTICS-OCALA-SE 3RD  |              | 2        |          |                  | 2     |
| MONROE COUNTY HOSPITAL  |              | 2        |          |                  | 2     |
| NEW YORK STATE ELR - LONG ISLAND JEWISH VALLEY STREAM                   |              | 2        |          |                  | 2     |
| ROCKEFELLER UNIVERSITY CLINICAL GENOMICS LABORATOR                      |              | 2        |          |                  | 2     |
| PREMIER MEDICAL LABORATORY  |              |          | 2        | 100%             | 2     |
| LABCORP RARITAN   |              | 2        |          |                  | 2     |
| VIGILINT HEALTHCARE   |              | 1        | 1        | 50%              | 2     |
| CVS PHARMACY, INC DBA CVS/PHARMACY #5685                                |              | 2        |          |                  | 2     |
| CONNECTDX   |              |          | 2        | 100%             | 2     |
| HEART OF FLORIDA HMA  |              |          | 2        | 100%             | 2     |
| ADVANCED MEDICAL CARE   |              |          | 2        | 100%             | 2     |
| ENGLEWOOD HOSPITAL AND MEDICAL CENTER                                   |              |          | 2        | 100%             | 2     |
| SIGNATURE CARE PFLUGERVILLE   |              |          | 2        | 100%             | 2     |
| SHARP MEMORIAL HOSPITAL MICROBIOLOGY DEPT                               |              |          | 2        | 100%             | 2     |
| ALLIANCE LABS @LRMC   |              |          | 2        | 100%             | 2     |
| ALTRU DIAGNOSTICS INC   |              |          | 2        | 100%             | 2     |
| LABCORP PHOENIX   |              |          | 2        | 100%             | 2     |
| ADVANCED URGENT CARE CENTER OF THE UPPER KEYS                           |              |          | 2        | 100%             | 2     |
| ADVENTHEALTH CENTRA CARE APOPKA   |              |          | 2        | 100%             | 2     |
| MEDRITE   |              |          | 2        | 100%             | 2     |
| MIDMICHIGAN MEDICAL CENTER  |              |          | 2        | 100%             | 2     |
| QUEST DIAGNOSITCS INCORPORATED  |              |          | 2        | 100%             | 2     |
| BFT LAB   |              |          | 2        | 100%             | 2     |
| HEALTH FIRST IBM-UX   |              |          | 2        | 100%             | 2     |
| OHIO STATE UNIVERSITY MEDICAL CENTER                                    |              |          | 2        | 100%             | 2     |
| QUEENS HOSPITAL CENTER  |              | 2        |          |                  | 2     |
| NOVANT HEALTH INPATIENT CARE  |              |          | 2        | 100%             | 2     |
| OMNI  |              |          | 2        | 100%             | 2     |
| TALLAHASSEE MEMORIAL HEALTHCARE FAMILY MED RESIDENCY                    |              |          | 2        | 100%             | 2     |
| IOWA DEPARTMENT OF PUBLIC HEALTH  |              |          | 2        | 100%             | 2     |
| NEW YORK STATE ELR - NEW YORK PRESBYTERIAN-LOWER MANHATTAN              |              | 2        | _        |                  | 2     |
| HEALTHQUEST LABORATORIES  |              | _        | 2        | 100%             | 2     |
| •                                 |              |          | 2        | 100%             | 2     |
| ALVERNO CLINICAL LABORATORIES   |              |          |          | 100%             |       |

Data through Aug 13, 2020 verified as of Aug 14, 2020 at 09:25 AM

Data in this report are provisional and subject to change.

| Reporting lab   | Inconclusive | Negative | Positive | Percent positive | Total |
|---|--------------|----------|----------|------------------|-------|
| BIRMINGHAM VAMC   |              | 1        | 1        | 50%              | 2     |
| MINUTE CLINIC LLC #2216   |              | 2        |          |                  | 2     |
| MADISON COUNTY MEMORIAL HOSP                                      |              | 1        | 1        | 50%              | 2     |
| NORTH DAKOTA DEPT OF HEALTH MICROBIOLOGY                          |              |          | 2        | 100%             | 2     |
| GUTHRIE MEDICAL GROUP LABORATORIES                                |              | 2        |          |                  | 2     |
| CELERION  |              |          | 2        | 100%             | 2     |
| UNIVERSITY OF CHICAGO MEDICAL CENTER LAB                          |              |          | 2        | 100%             | 2     |
| POINT WASHINGTON MEDICAL CLINIC                                   |              |          | 2        | 100%             | 2     |
| MAILBOX DIAGNOSTICS   |              | 1        | 1        | 50%              | 2     |
| UNIVERSITY OF KANSAS MEDICAL CENTER                               |              |          | 2        | 100%             | 2     |
| BIO-REFERENCE LABORATORIES  |              |          | 2        | 100%             | 2     |
| NEBRASKA MEDICAL CENTER   |              |          | 2        | 100%             | 2     |
| FCHC (OB)-DARWIN SQUARE CTR.                                      |              |          | 2        | 100%             | 2     |
| CONSOLIDATED LABORATORY SERVICES                                  |              |          | 2        | 100%             | 2     |
| FLORIDA HEALTH CARE PLANS   |              |          | 2        | 100%             | 2     |
| VRL EUROFINS  |              |          | 2        | 100%             | 2     |
| UNIVERSITY OF WASHINGTON MEDICAL CENTER                           |              |          | 2        | 100%             | 2     |
| VERMONT DEPARTMENT OF HEALTH LABORATORY                           |              | 1        | 1        | 50%              | 2     |
| TREASURE COAST COMMUNITY HEALTH                                   |              |          | 2        | 100%             | 2     |
| UT MEMPHIS UNIVERSITY HEALTH SERVICES                             |              |          | 2        | 100%             | 2     |
| URGENT CARE TCMA  |              |          | 2        | 100%             | 2     |
| QUEST ELR   |              | 2        |          |                  | 2     |
| UNIVERSITY OF MIAMI   |              |          | 2        | 100%             | 2     |
| MAYO  |              |          | 2        | 100%             | 2     |
| BETH ISRAEL DEACONESS MEDICAL CENTER                              |              |          | 2        | 100%             | 2     |
| BAY CARE LAB SERVICES/ST. ANTHONY'S HOSPITAL                      |              |          | 2        | 100%             | 2     |
| UCLA HEALTHCARE CLINICAL LABS                                     |              |          | 2        | 100%             | 2     |
| UK HEALTHCARE   |              |          | 2        | 100%             | 2     |
| CVS PHARMACY, INC DBA CVS/PHARMACY #10581                         |              | 2        |          |                  | 2     |
| SSM HEALTH ST LOUIS MICROBIOLOGY LABORATORY                       |              | 1        | 1        | 50%              | 2     |
| Cleveland Clinic Weston   |              |          | 2        | 100%             | 2     |
| LABCORP - LEESBURG  |              |          | 2        | 100%             | 2     |
| JOHNSON CITY MEDICAL CENTER                                       |              | 1        | 1        | 50%              | 2     |
| PREMIER LABORATORY SERVICES, LLC                                  |              |          | 2        | 100%             | 2     |
| ONSLOW MEMORIAL HOSPITAL LABORATORY                               |              | 2        |          |                  | 2     |
| COLLIER COUNTY HEALTH DEPT.                                       |              |          | 2        | 100%             | 2     |
| SHELBY BAPTIST MEDICAL CENTER                                     |              |          | 2        | 100%             | 2     |
| ST CHARLES HOSPITAL LABORATORY                                    |              | 2        |          |                  | 2     |
| NEW YORK STATE ELR - BELLEVUE HOSPITAL CENTER DEPARTMENT          |              | 2        |          |                  | 2     |
| NEW YORK STATE ELR - AUBURN COMMUNITY HOSPITAL                    |              | 2        |          |                  | 2     |
| OMNICARE PHARMACY OFTEXAS 1, LP DBA OMNICARE                      |              | 2        |          |                  | 2     |
| NEW YORK STATE DEPARTMENT OF HEALTH                               |              | 1        | 1        | 50%              | 2     |
| LINCOLN DIAGNOSTIC LAB  |              | 2        |          |                  | 2     |
| THOMAS LANGLEY  |              | _        | 2        | 100%             | 2     |
| NEW YORK STATE ELR - GLENS FALLS HOSPITAL DEPARTMENT OF PATHOLOGY |              | 2        | _        | _+               | 2     |
| ST PETERSBURG PEDIATRICS-EAST BAY                                 |              | _        | 2        | 100%             | 2     |
|   |              |          | _        |                  | _     |

Data through Aug 13, 2020 verified as of Aug 14, 2020 at 09:25 AM

Data in this report are provisional and subject to change.

| Reporting lab   | Inconclusive | Negative | Positive | Percent positive | Tota |
|---|--------------|----------|----------|------------------|------|
| UNIVERSITY HOSPITAL                                     |              |          | 2        | 100%             | 2    |
| UC CORAL GABLES   |              |          | 2        | 100%             | 2    |
| UNIVERSITY HOSPITAL OF BROOKLYN                         |              | 2        |          |                  | 2    |
| LABCORP - OHIO  |              |          | 2        | 100%             | 2    |
| SPARROW CENTRAL LAB                                     |              |          | 2        | 100%             | 2    |
| DEACONESS HOSPITAL                                      |              |          | 2        | 100%             | 2    |
| VIRTUA MEMORIAL HOSPITAL BURLINGTON COUNTY              |              |          | 2        | 100%             | 2    |
| WATAUGA MEDICAL CENTER                                  |              | 1        | 1        | 50%              | 2    |
| LEEESBURG REGIONAL MEDICAL CENTER                       |              | 1        | 1        | 50%              | 2    |
| BAYFRONT MEDICAL  |              |          | 2        | 100%             | 2    |
| ALABAMA DEPARTMENT OF PUBLIC HEALTH                     |              |          | 2        | 100%             | 2    |
| NEW YORK STATE ELR - ERIE COUNTY PUBLIC HEALTH CLINICAL |              | 2        |          |                  | 2    |
| TANNER MEDICAL CENTER EAST AL                           |              | 2        |          |                  | 2    |
| JOHN D. ARCHBOLD MEM. HOSPITAL                          |              |          | 2        | 100%             | 2    |
| BASCOM PALMER-MICRO LAB                                 |              |          | 1        | 100%             | 1    |
| MEDICAL CLINIC OF HOUSTON                               |              |          | 1        | 100%             | 1    |
| MEDCOMP SCIENCES, LLC                                   |              |          | 1        | 100%             | 1    |
| THE UNIVERSITY OF VERMONT MEDICAL CENTER                |              | 1        |          |                  | 1    |
| COMMONWEALTH OF MASSACHUSETTS                           |              |          | 1        | 100%             | 1    |
| MD 365 MEDICAL CARE PLLC                                |              | 1        |          |                  | 1    |
| WILMINGTON VA MEDICAL CENTER                            |              |          | 1        | 100%             | 1    |
| TEXAS DEPARTMENT OF STATE HEALTH SERVICES               |              |          | 1        | 100%             | 1    |
| VITAE DIAGNOSTICS                                       |              |          | 1        | 100%             | 1    |
| TENNESSEE DOH - KNOXVILLE                               |              |          | 1        | 100%             | 1    |
| BAYONET POINT HOSPITAL LAB                              |              |          | 1        | 100%             | 1    |
| SEA LEVEL LABS  |              |          | 1        | 100%             | 1    |
| MEMORIAL HERMANN CONSOLIDATED LABORATORY SERVICES       |              |          | 1        | 100%             | 1    |
| MINUTE CLINIC DIAGNOSTIC OF VIRGINIA                    |              | 1        |          |                  | 1    |
| MINUTECLINIC DIAGNOSTIC                                 |              |          | 1        | 100%             | 1    |
| INTERMOUNTAIN MEDICAL CENTER                            |              |          | 1        | 100%             | 1    |
| MEDSTAR HARBOR HOSPITAL                                 |              |          | 1        | 100%             | 1    |
| TIMPANOGOS REGIONAL HOSPITAL                            |              |          | 1        | 100%             | 1    |
| MONTEFIORE NYACK HOSPITAL AFFILIATED LABORATORY         |              | 1        |          |                  | 1    |
| COCOA BEACH/ADVENT CENTRA                               |              | 1        |          |                  | 1    |
| BIODORON LABORATORIES                                   |              |          | 1        | 100%             | 1    |
| ALABAMA REFERENCE LAB                                   |              |          | 1        | 100%             | 1    |
| STANLY REGIONAL MEDICAL CENTER                          |              |          | 1        | 100%             | 1    |
| LIBERTY HEALTH CENTER                                   |              |          | 1        | 100%             | 1    |
| CELAL GUROL ERBAY, MD                                   |              |          | 1        | 100%             | 1    |
| CALIFORNIA PUBLIC HEALTH LABORATORY                     |              |          | 1        | 100%             | 1    |
| CHATSWORTH ASSISTED LIVING COMMUNITY AT PGA NATIONAL    |              |          | 1        | 100%             | 1    |
| VA HOSPITAL PATH & LAB                                  |              |          | 1        | 100%             | 1    |
| LABCORP - ORLANDO                                       |              | 1        | _        |                  | 1    |
| FALMOUTH BY THE SEA                                     |              | _        | 1        | 100%             | 1    |
| JAMES A. HALEY VETERANS' HOSPITAL                       |              |          | 1        | 100%             | 1    |
| CFCH - FROSTPROOF                                       |              |          | 1        | 100%             | 1    |
| CECH - EROSTEROUE                                       |              |          |          | ±00/0            | _    |

Data through Aug 13, 2020 verified as of Aug 14, 2020 at 09:25 AM

Data in this report are provisional and subject to change.

| Reporting lab  | Inconclusive | Negative | Positive | Percent positive | Total |
|--|--------------|----------|----------|------------------|-------|
| CELEBRATION HOSPITAL                                       |              |          | 1        | 100%             | 1     |
| ADVANCED LABORATORY SERVICES                               |              |          | 1        | 100%             | 1     |
| ST.ELIZABETH HEALTH CENTER                                 | 1            |          |          |                  | 1     |
| Viracor Eurofins   |              |          | 1        | 100%             | 1     |
| CHARLOTTE CHD PORT CHARLOTTE                               |              | 1        |          |                  | 1     |
| INTERMOUNTAIN CENTRAL LAB                                  |              |          | 1        | 100%             | 1     |
| URGENT CARE WEST CLINIC                                    |              |          | 1        | 100%             | 1     |
| BRISTOL REGINAL MEDICAL CENTER                             |              |          | 1        | 100%             | 1     |
| TIEHH BIOTERRORISM RESPONSE LAB                            |              |          | 1        | 100%             | 1     |
| TRUMAN MEDICAL CENTER - HOSPITAL HILL                      |              |          | 1        | 100%             | 1     |
| LAKEVIEW REGIONAL HOSPITAL                                 |              |          | 1        | 100%             | 1     |
| THE HEART HOSPITAL BAYLOR PLANO                            |              |          | 1        | 100%             | 1     |
| VIDANT MEDICAL CENTER                                      |              |          | 1        | 100%             | 1     |
| WEST VIRGINIA UNIVERSITY HOSPITALS                         |              |          | 1        | 100%             | 1     |
| UNITED CLINICAL LABORATORIES                               |              |          | 1        | 100%             | 1     |
| ST JOSEPHS CHILDRENS HOSPITAL OUTREACH                     |              |          | 1        | 100%             | 1     |
| TAMPA  |              | 1        |          |                  | 1     |
| LABCORP KANSAS CITY  |              |          | 1        | 100%             | 1     |
| EXPRESS GENE MOLECULAR DIAGNOSTICS LABORATORY              |              |          | 1        | 100%             | 1     |
| UNITED LABORATORY SERVICE                                  |              |          | 1        | 100%             | 1     |
| ILLINOIS DEPT OF PUBLIC HEALTH LABS                        |              |          | 1        | 100%             | 1     |
| CLIFTON-FINE HOSPITAL LABORATORY                           |              | 1        |          |                  | 1     |
| PRORENATA LABS   |              |          | 1        | 100%             | 1     |
| SPECTOR SCIENTIFIC LAB                                     |              |          | 1        | 100%             | 1     |
| ST FRANCIS   |              |          | 1        | 100%             | 1     |
| GRAND VIEW HOSPITAL  |              |          | 1        | 100%             | 1     |
| VALLEY HOSPITAL MEDICAL CENTER                             |              | 1        |          |                  | 1     |
| HARTFORD HOSPITAL ANCILLARY LAB                            |              | 1        |          |                  | 1     |
| UNK  |              |          | 1        | 100%             | 1     |
| BIOMERIEUX   |              |          | 1        | 100%             | 1     |
| HOLY NAME MEDICAL CENTER                                   |              | 1        |          |                  | 1     |
| BAYCARE MEDICAL GROUP                                      |              |          | 1        | 100%             | 1     |
| HOUSTON HEALTH DEPARTMENT - BUREAU OF LABORATORY SERVICES  |              |          | 1        | 100%             | 1     |
| HEALTH ALLIANCE  |              |          | 1        | 100%             | 1     |
| HARDIN MEMORIAL HOSPITAL - HEARTLAND PATHOLOGY CONSULTANTS |              |          | 1        | 100%             | 1     |
| FLORIDA DEPARTMENT OF HEALTH IN MIAMI DADE COUNTY          |              |          | 1        | 100%             | 1     |
| BAPTIST HEALTH MEDICAL CENTER                              |              |          | 1        | 100%             | 1     |
| QUEST DIAGNOSTICS-WEST HILLS                               |              | 1        |          |                  | 1     |
| VA GREATER LOS ANGELES HEALTH CARE SYSTEM                  |              |          | 1        | 100%             | 1     |
| LABCORP - HOLLYWOOD  |              |          | 1        | 100%             | 1     |
| ROBERT WOOD JOHNSON HOSPITAL                               |              |          | 1        | 100%             | 1     |
| RIVIERA BEACH HEALTH CENTER LAB                            |              |          | 1        | 100%             | 1     |
| VA OUTPATIENT CLINIC                                       |              |          | 1        | 100%             | 1     |
| RIVERSIDE MEDICAL GROUP                                    |              | 1        |          |                  | 1     |
| SKY RIDGE MEDICAL CENTER - MICRO                           |              |          | 1        | 100%             | 1     |
| SOUTHEAST GEORGIA HEALTH SYSTEM                            |              |          | 1        | 100%             | 1     |
| EAST TENNESSEE STATE UNIVERSITY                            |              | 1        |          |                  | 1     |

Data through Aug 13, 2020 verified as of Aug 14, 2020 at 09:25 AM

Data in this report are provisional and subject to change.

| Reporting lab   | Inconclusive | Negative | Positive | Percent positive | Tota |
|---|--------------|----------|----------|------------------|------|
| GENETRAIT LABORATORIES  |              |          | 1        | 100%             | 1    |
| BAPTIST HEALTH EXPRESS CARE AT KEY BISCAYNE                           |              |          | 1        | 100%             | 1    |
| VA HOSPITAL   |              |          | 1        | 100%             | 1    |
| UNIVERSITY LAB  |              |          | 1        | 100%             | 1    |
| GEORGETOWN URGENT CARE  |              |          | 1        | 100%             | 1    |
| FORT SANDERS REGIONAL LABORATORY                                      |              | 1        |          |                  | 1    |
| LABCORP - DAYTONA BEACH   |              |          | 1        | 100%             | 1    |
| NEW YORK STATE ELR - MERCY MEDICAL CENTER                             |              | 1        |          |                  | 1    |
| DEPARTMENT OF HEALTH AND HUMAN SERVICES DIVISION OF BEHAVIORAL HEALTH |              | 1        |          |                  | 1    |
| INDIAN RIVER CLINICAL LABORATORY, INC.                                |              | 1        |          |                  | 1    |
| GENETIC ASSAYS INC  |              |          | 1        | 100%             | 1    |
| NEW YORK STATE ELR - ST BARNABAS HOSPITAL                             |              | 1        |          |                  | 1    |
| SV MOBILE HEALTH  |              |          | 1        | 100%             | 1    |
| ARKANSAS DEPARTMENT OF HEALTH   |              |          | 1        | 100%             | 1    |
| SOUTHWEST FLORIDA DIVISION LAB  |              |          | 1        | 100%             | 1    |
| UF KANAPAHA LAB BEAKER  |              | 1        |          |                  | 1    |
| MUNSON MEDICAL CENTER   |              |          | 1        | 100%             | 1    |
| ELMHURST MEMORIAL HOSPITAL  |              |          | 1        | 100%             | 1    |
| SANFORD REGIONAL HOSPITAL WORTHINGTON                                 |              | 1        |          |                  | 1    |
| UAB   |              |          | 1        | 100%             | 1    |
| SENTARA NORFOLK GENERAL HOSPITAL CENTRAL LAB                          |              |          | 1        | 100%             | 1    |
| BEAUFORT MEMORIAL   |              |          | 1        | 100%             | 1    |
| ADVANCED URGENT CARE OF MARATHON                                      |              |          | 1        | 100%             | 1    |
| UNIVERSITY OF FLORIDA   |              |          | 1        | 100%             | 1    |
| WEST KENDALL HOSPITAL   |              |          | 1        | 100%             | 1    |
| ATHENS LIMESTONE HOSPITAL   |              | 1        |          |                  | 1    |
| OSWEGO HOSPITAL LABORATORY  |              | 1        |          |                  | 1    |
| FLORIDA HOSPITAL ALTAMONTE  |              |          | 1        | 100%             | 1    |
| ACL LABORATORIES INDUSTRIAL TOXICOLOGY                                |              |          | 1        | 100%             | 1    |
| FLORIDA HOSPITAL APOPKA   |              |          | 1        | 100%             | 1    |
| ARNOLD PALMER HOSPITAL LABORATORY                                     |              |          | 1        | 100%             | 1    |
| DERMDX, DIV OF AURORA DIAGNOSTICS/BERNHARDT LAB                       |              | 1        |          |                  | 1    |
| BEAUMONT HOSPITAL, GROSSE POINTE                                      |              |          | 1        | 100%             | 1    |
| ADVANCED MEDICAL LABORATORIES (AML)                                   |              |          | 1        | 100%             | 1    |
| DOCTORS CLINICAL LABORATORY, INC                                      |              |          | 1        | 100%             | 1    |
| State Lab Unspecifd   |              |          | 1        | 100%             | 1    |
| ST. MARY MEDICAL CENTER   |              | 1        |          |                  | 1    |
| LAKEWOOD RANCH ER 24/7  |              |          | 1        | 100%             | 1    |
| CGH MEDICAL CENTER  |              |          | 1        | 100%             | 1    |
| WEST PACIFIC MEDICAL LABORATORY                                       |              |          | 1        | 100%             | 1    |
| ECLRS   |              |          | 1        | 100%             | 1    |
| CBC LAB   |              |          | 1        | 100%             | 1    |
| COASTAL MEDICAL LAB   |              |          | 1        | 100%             | 1    |
| VA OUT PATIENT CENTER   |              |          | 1        | 100%             | 1    |
| WARD MEMORIAL HOSPITAL  |              | 1        |          |                  | 1    |
| LabCorp L#09258090 M#09258105   |              |          | 1        | 100%             | 1    |
|   |              |          | 1        | 100%             | 1    |

Data through Aug 13, 2020 verified as of Aug 14, 2020 at 09:25 AM

Data in this report are provisional and subject to change.

| Reporting lab  | Inconclusive | Negative | Positive | Percent positive | Total |
|--|--------------|----------|----------|------------------|-------|
| UNC HOSPITAL/MCLENDON CLINICAL LABORATORIES                      |              |          | 1        | 100%             | 1     |
| SUNY AT STONY BROOK  |              |          | 1        | 100%             | 1     |
| BAYSHORE LABORATORY  |              |          | 1        | 100%             | 1     |
| MEDONE URGENT CARE   |              |          | 1        | 100%             | 1     |
| ST. LUCIE COUNTY HEALTH DEPARTMENT                               |              | 1        |          |                  | 1     |
| ST. LUKE'S HOSPITAL - BETHLEHEM CAMPUS                           |              | 1        |          |                  | 1     |
| HAWAII DEPARTMENT OF HEALTH LAB                                  |              |          | 1        | 100%             | 1     |
| MARION COUNTY HEALTH DEPARTMENT                                  |              |          | 1        | 100%             | 1     |
| WASHINGTON STATE DEPARTMENT OF HEALTH PUBLIC HEALTH LABORATORIES |              |          | 1        | 100%             | 1     |
| WELLINGTON WEST 100176   |              |          | 1        | 100%             | 1     |
| MEDICAL CENTER ENTERPRISE  |              |          | 1        | 100%             | 1     |
| CAROLINAS HEALTHCARE SYSTEM LAB                                  |              |          | 1        | 100%             | 1     |
| US LABORATORIES  |              |          | 1        | 100%             | 1     |
| WEST   |              |          | 1        | 100%             | 1     |
| PARROTT MEDICAL CLINIC   |              |          | 1        | 100%             | 1     |
| MINUTECLINIC DIAGNOSTIC OF TEXAS                                 |              | 1        |          |                  | 1     |
| MID FLORIDA CLINICAL LABORATORY                                  |              |          | 1        | 100%             | 1     |
| DSI LABORATORIES-NAPLES-7TH                                      |              |          | 1        | 100%             | 1     |
| EDGAR PRICE FAMILY & CHILDREN HEALTHCARE CENTER                  |              |          | 1        | 100%             | 1     |
| BEAUMONT REFERENCE LABORATORY                                    |              |          | 1        | 100%             | 1     |
| SCIENCE CARE   |              |          | 1        | 100%             | 1     |
| SHANDS AT LAKE SHORE LAB   |              |          | 1        | 100%             | 1     |
| BAPTIST PRIMARY CARE   |              |          | 1        | 100%             | 1     |
| PROGENESIS INC   |              |          | 1        | 100%             | 1     |
| HARLEM HOSPITAL CENTER   |              | 1        |          |                  | 1     |
| RIVERVIEW REGIONAL MEDICAL CENTER                                |              | 1        |          |                  | 1     |
| LABCORP HOUSTON  |              |          | 1        | 100%             | 1     |
| LEESBURG FAMILY MEDICINE   |              | 1        |          |                  | 1     |
| LOYOLA UNIVERSITY MEDICAL CENTER LABORATORY                      |              |          | 1        | 100%             | 1     |
| PATHLINE   |              |          | 1        | 100%             | 1     |
| KANA MEDICAL   |              |          | 1        | 100%             | 1     |
| ORMC-ARDEN/EOI   |              |          | 1        | 100%             | 1     |
| MONTANA DEPARTMENT OF PUBLIC HEALTH & HUMAN SERVICES             |              |          | 1        | 100%             | 1     |
| MPG JACKSONVILLE ATLANTIC BLVD                                   |              | 1        |          |                  | 1     |
| Mt Sinai Aventura  |              |          | 1        | 100%             | 1     |
| CAROMONT HEALTH  |              |          | 1        | 100%             | 1     |
| MEDICAL ARTS LABORATORY  |              |          | 1        | 100%             | 1     |
| MINUTECLINIC DIAGNOSTIC OF TEXAS, LLC                            |              | 1        |          |                  | 1     |
| CONEY ISLAND HOSPITAL  |              | 1        |          |                  | 1     |
| CITRUS PARK  |              |          | 1        | 100%             | 1     |
| CATHOLIC HEALTH SYSTEM DEPT LABORATORY                           |              | 1        |          |                  | 1     |
| LABCORP - LADY LAKE  |              |          | 1        | 100%             | 1     |
| GIFFORD MEMORIAL HOSPITAL  |              | 1        |          |                  | 1     |
| LABCORP - PALM BEACH GARDENS                                     |              |          | 1        | 100%             | 1     |
| QUEST - HOUSTON LAB  |              |          | 1        | 100%             | 1     |
| MEDICAL CENTER AT OCEAN REEF                                     |              |          | 1        | 100%             | 1     |
| BEEBE MEDICAL CENTER LABORATORY                                  |              | 1        |          |                  | 1     |

Data through Aug 13, 2020 verified as of Aug 14, 2020 at 09:25 AM

Data in this report are provisional and subject to change.

| Reporting lab  | Inconclusive | Negative | Positive | Percent positive | Tota |
|--|--------------|----------|----------|------------------|------|
| CAH ACQUISITION COMPANY 11 LLC   |              |          | 1        | 100%             | 1    |
| BLOUNT MEMORIAL HOSPITAL   |              | 1        |          |                  | 1    |
| BLOOD SYSTEMS LABORATORIES   |              |          | 1        | 100%             | 1    |
| FLORIDA DEPARTMENT OF HEALTH PALM BEACH COUNTY                         |              |          | 1        | 100%             | 1    |
| VELOCITY CARE  |              |          | 1        | 100%             | 1    |
| DOC SMILEY'S URGENT CARE   |              |          | 1        | 100%             | 1    |
| FLORIDA CLINICAL LABORATORY - BIOREFERENCE LABORATORIES                |              |          | 1        | 100%             | 1    |
| UNKNOWN - MI   |              |          | 1        | 100%             | 1    |
| UW HOSPITAL AND CLINICS  |              |          | 1        | 100%             | 1    |
| YORK HOSPITAL - LABORATORY   |              |          | 1        | 100%             | 1    |
| SOUTHWEST REGIONAL PCR LABORATORY                                      |              |          | 1        | 100%             | 1    |
| SOUTH LAKE FAMILY HEALTH CENTER  |              |          | 1        | 100%             | 1    |
| DELAWARE DIAGNOSTICS LABS  |              |          | 1        | 100%             | 1    |
| Walker BaptistMedCtr   |              |          | 1        | 100%             | 1    |
| FLORIDA HOSPITAL LAB   |              |          | 1        | 100%             | 1    |
| PRISMA HEALTH TUOMEY LABORATORY  |              |          | 1        | 100%             | 1    |
| AFC PATRIOT URGENT CARE  |              |          | 1        | 100%             | 1    |
| NORTH RIVER FAMILY HEALTH CENTER                                       |              |          | 1        | 100%             | 1    |
| NORTH CAROLINA STATE LABORATORY OF PUBLIC HEALTH, SPECTRUM LAB NETWORK |              |          | 1        | 100%             | 1    |
| PARKWAY REGIONAL MEDICAL CENTER LAB                                    |              |          | 1        | 100%             | 1    |
| PORT ST LUCIE REHABILITATION AND HEALTHCARE                            |              |          | 1        | 100%             | 1    |
| AFC URGENT CARE  |              |          | 1        | 100%             | 1    |
| HELIX DIAGNOSTICS  |              |          | 1        | 100%             | 1    |
| BAPTIST ER TOWN CTR  |              |          | 1        | 100%             | 1    |
| NEW YORK CITY DEPARTMENT OF HEALTH                                     |              |          | 1        | 100%             | 1    |
| ACCESS HEALTH CARE PHYSICIANS  |              |          | 1        | 100%             | 1    |
| SACRED HEART MEDICAL GROUP   |              |          | 1        | 100%             | 1    |
| SCRIPPS CLINIC MEDICAL   |              |          | 1        | 100%             | 1    |
| BAYCARE OUTREACH LAB   |              |          | 1        | 100%             | 1    |
| BAYCARE ALLIANT HOSPITAL   |              |          | 1        | 100%             | 1    |
| PEDIATRIC HEALTHCARE ALLIANCE  |              |          | 1        | 100%             | 1    |
| PERDIDO URGENT CARE  |              |          | 1        | 100%             | 1    |
| BAYLOR ESOTERIC AND MOLECULAR LAB                                      |              |          | 1        | 100%             | 1    |
| BAYLOR COLLEGE OF MEDICINE   |              |          | 1        | 100%             | 1    |
| OHIO DEPARTMENT OF HEALTH  |              |          | 1        | 100%             | 1    |
| OMNICARE PHARMACY OF TEXAS 1, LP                                       |              | 1        |          |                  | 1    |
| PALM BEACH COUNTY HEALTH DEPARTMENT LABORATORY                         |              |          | 1        | 100%             | 1    |
| AZALEA HEALTH  |              |          | 1        | 100%             | 1    |
| NORTH FLORIDA PEDIATRICS JASPER  |              |          | 1        | 100%             | 1    |
| ORANGE COUNTY HEALTH DEPT  |              |          | 1        | 100%             | 1    |
| JEFFERSON COUNTY HEALTH DEPARTMENT-MONTICELLO                          |              | 1        |          |                  | 1    |
| NATIONWIDE LABORATORY SERVICES   |              | 1        |          |                  | 1    |
| NAVAL BRANCH MEDICAL CLINIC  |              |          | 1        | 100%             | 1    |
| KETTERING MEDICAL CENTER   |              |          | 1        | 100%             | 1    |
| MONROE COUNTY HEALTH DEPARTMENT  |              |          | 1        | 100%             | 1    |
| KENTUCKY CABINET FOR HEALTH AND FAMILY SERVICES                        |              |          | 1        | 100%             | 1    |
|  |              |          |          |                  |      |

Data through Aug 13, 2020 verified as of Aug 14, 2020 at 09:25 AM

Data in this report are provisional and subject to change.

| Reporting lab  | Inconclusive | Negative | Positive | Percent positive | Tota |
|--|--------------|----------|----------|------------------|------|
| GSM OCED Subsection  |              |          | 1        | 100%             | 1    |
| NORTHERN WESTCHESTER HOSPITAL LABORATORY                               |              | 1        |          |                  | 1    |
| ISLAND COAST PEDIATRICS  |              | 1        |          |                  | 1    |
| NEW YORK STATE ELR - MONTEFIORE MEDICAL CENTER LABORATORIES - WEILER   |              |          | 1        | 100%             | 1    |
| HANCOCK REGIONAL HOSPITAL  |              | 1        |          |                  | 1    |
| NORTHWESTERN MEMORIAL HOSPITAL   |              |          | 1        | 100%             | 1    |
| APPALACHIAN REGIONAL HEALTHCARE SYSTEM                                 |              | 1        |          |                  | 1    |
| ALLIANCE LABORATORY SERVICES   |              |          | 1        | 100%             | 1    |
| LABCORP-PORT ST.LUCIE  |              | 1        |          |                  | 1    |
| ONEIDA HEALTHCARE CENTER   |              | 1        |          |                  | 1    |
| LATE HOURS URGENT CARE   |              |          | 1        | 100%             | 1    |
| ADVENTIST HINSDALE HOSPITAL LABORATORY                                 |              |          | 1        | 100%             | 1    |
| NORTHSIDE HOSPITAL DULUTH  |              |          | 1        | 100%             | 1    |
| MIAMI BEACH URGENT CARE  |              |          | 1        | 100%             | 1    |
| MAGNOLIA ADULT, LLC  |              |          | 1        | 100%             | 1    |
| AFFILIATED LABORATORIES INC  |              |          | 1        | 100%             | 1    |
| MARCO ISLAND HOSPITAL INC D/B/A  |              |          | 1        | 100%             | 1    |
| NOT GIVEN  |              |          | 1        | 100%             | 1    |
| DOCTOR'S IN-HOUSE LAB/COMMUNITY HEALTH CENTERS OF PINELLAS – JOHNNIE R |              |          | 1        | 100%             | 1    |
| Lourdes Hospital   |              |          | 1        | 100%             | 1    |
| DOCTOR'S WALK-IN CLINIC / QUEST DIAGNOSTICS                            |              |          | 1        | 100%             | 1    |
| SANFORD SOUTH UNIVERSITY   |              | 1        |          | 100%             | 1    |
| RIVERSIDE METHODIST HOSPITAL LAB                                       |              | _        | 1        | 100%             | 1    |
| MCH PHYSICIANS GROUP   |              |          | 1        | 100%             | 1    |
| LABCORP-CRYSTAL RIVER  |              |          | 1        | 100%             | 1    |
| VISITING PHYSICIANS ASSOCIATION LABORATORY                             |              | 1        |          | 100%             |      |
| WILLIAM A HINTON STATE LABORATORY INSTITUTE                            |              | Т        | 1        | 100%             | 1    |
|  |              |          | 1        |                  |      |
| TUFTS MEDICAL CENTER   |              |          | 1        | 100%             | 1    |
| DALLAS MEDICAL CENTER  |              |          | 1        | 100%             | 1    |
| DUKE HEALTH REGIONAL HOSPITAL  |              |          | 1        | 100%             | 1    |
| CLEVELAND CLINIC OHIO LABORATORIES                                     |              | 4        | 1        | 100%             | 1    |
| PHELPS HOSPITAL LABORATORY   |              | 1        | 4        | 4000/            | 1    |
| DHEC - S.C PUBLIC HEALTH LAB   |              | 4        | 1        | 100%             | 1    |
| GEORGE SAFRAN MD PC  |              | 1        |          | 4.000/           | 1    |
| PALM SPRINGS GENERAL HOSPITAL  |              |          | 1        | 100%             | 1    |
| PEDIATRIC ASSOCIATES - JACKSONVILLE                                    |              |          | 1        | 100%             | 1    |
| REGIONAL MEDICAL LABORATORY  |              |          | 1        | 100%             | 1    |
| REMISE OCCUPATIONAL HEALTH SOLUTIONS INC                               |              |          | 1        | 100%             | 1    |
| RENOWN REGIONAL MEDICAL CENTER   |              |          | 1        | 100%             | 1    |
| MOLECULAR PATHOLOGY LABORATORY   |              |          | 1        | 100%             | 1    |
| MHS LAB  |              | 1        |          |                  | 1    |
| ETHOS LABORATORIES   |              | 1        |          |                  | 1    |
| JOHN D. ARCHBOLD MEMORIAL HOSPITAL                                     |              |          | 1        | 100%             | 1    |
| MARINA DEL REY HOSPITAL LAB  |              |          | 1        | 100%             | 1    |
| MARYLAND DEPARTMENT OF HEALTH AND MENTAL HYGIENE                       |              |          | 1        | 100%             | 1    |
| WELLNOW URGENT CARE  |              | 1        |          |                  | 1    |
| LABCORP LAFAYETTE  |              | 1        |          |                  | 1    |

Data through Aug 13, 2020 verified as of Aug 14, 2020 at 09:25 AM

Data in this report are provisional and subject to change.

| Reporting lab  | Inconclusive | Negative  | Positive | Percent positive | Total     |
|--|--------------|-----------|----------|------------------|-----------|
| LABCORP SOUTH CHARLESTON   |              |           | 1        | 100%             | 1         |
| JRS LABORATORY   |              |           | 1        | 100%             | 1         |
| MERCY HEALTH—MUSKEGON  |              | 1         |          |                  | 1         |
| MINI ER ADULT AND PEDIATRIC URGENT CARE                          |              |           | 1        | 100%             | 1         |
| MD NOW URGENT CARE CENTER INC.                                   |              |           | 1        | 100%             | 1         |
| EXCEL URGENT CARE OF NJ  |              |           | 1        | 100%             | 1         |
| MEMORIAL HEALTH UNIVERSITY MEDICAL CENTER                        |              |           | 1        | 100%             | 1         |
| MAGNOLIA PEDIATRICS  |              |           | 1        | 100%             | 1         |
| SUNRISE DIAGNOSTIC LABORATORY                                    |              |           | 1        | 100%             | 1         |
| TRINITAS REGIONAL MEDICAL CENTER                                 |              |           | 1        | 100%             | 1         |
| SMITH NORTHVIEW HOSPITAL LAB                                     |              |           | 1        | 100%             | 1         |
| APS-SUMMIT CARE PHARMACY, LLC DBA OMNICARE                       |              | 1         |          |                  | 1         |
| HIGHLANDS CLINICAL LABORATORY                                    |              |           | 1        | 100%             | 1         |
| UTMB PATHOLOGY CLINICAL SERVICES LABORATORY                      |              |           | 1        | 100%             | 1         |
| ACCESSLAB  |              | 1         |          |                  | 1         |
| VIRACOR  |              |           | 1        | 100%             | 1         |
| UNITED HEALTHCARE  |              |           | 1        | 100%             | 1         |
| UNIVERSITY HOSPITALS OF CLEVELAND                                |              |           | 1        | 100%             | 1         |
| UNIVERSITY OF MISSOURI HEALTH CARE                               |              |           | 1        | 100%             | 1         |
| DOCS URGENT CARE   |              |           | 1        | 100%             | 1         |
| PIEDMONT HOSPITAL LAB  |              |           | 1        | 100%             | 1         |
| BAPTIST HEALTH URGENT CARE AT KENDALL LAKES                      |              |           | 1        | 100%             | 1         |
| BROOKSVILLE REGIONAL HOSPITAL                                    |              |           | 1        | 100%             | 1         |
| SMITH KLINE  |              |           | 1        | 100%             | 1         |
| PEACHEALTH LABORATORIES  |              | 1         |          | 10070            | 1         |
| AMD  |              | _         | 1        | 100%             | 1         |
| BMC/JACSONVILLE  |              | 1         |          | 10070            | 1         |
| LAB CORP PHOENIX   |              | _         | 1        | 100%             | 1         |
| BARDMOOR LABORATORY  |              |           | 1        | 100%             |           |
| THE CHILDREN'S HOSPITAL OF PHILADELPHIA                          |              | 1         | <b>T</b> | 100%             | 1         |
|  |              | 1         | 4        | 4000/            | 1         |
| BERKSHIRE MEDICAL CENTER   |              |           | 1        | 100%             | 1         |
| REFERENCE LABORATORY   |              |           | 1        | 100%             | 1         |
| SUNY UPSTATE MEDICAL UNIVERSITY                                  |              |           | 1        | 100%             | 1         |
| CQUENTIA NGS, LLC  |              |           | 1        | 100%             | 1         |
| ST. VINCENT HOSPITAL   |              |           | 1        | 100%             | 1         |
| MISSOURI DEPARTMENT OF HEALTH AND SENIOR SERVICES - STATE PH LAB |              | 1         |          |                  | 1         |
| KANSAS DEPARTMENT OF HEALTH                                      |              |           | 1        | 100%             | 1         |
| HEALTH NETWORK LABORATORIES                                      |              | 1         |          |                  | 1         |
| COLORADO DEPARTMENT OF HEALTH LABORATORY SERVICES DIVISION       |              |           | 1        | 100%             | 1         |
| SPRING HILL REGIONAL HOSPITAL                                    |              |           | 1        | 100%             | 1         |
| SONIC REFERENCE LABORATORY                                       |              |           | 1        | 100%             | 1         |
| NORTH SHORE HEMATOLOGY-ONCOLOGY ASSOCIATES, PC                   |              | 1         |          |                  | 1         |
| NORTHWEST FLORIDA CLINICAL LAB                                   |              |           | 1        | 100%             | 1         |
| COMPUNET CLINICAL LAB  |              |           | 1        | 100%             | 1         |
| Total  | 29,307       | 4,814,951 | 718,241  | 13%              | 5,562,499 |