COVID-19: summary of persons being monitored, persons tested, and cases

Data through Jul 30, 2020 verified as of Jul 31, 2020 at 09:25 AM

Data in this report are provisional and subject to change.

Monitored persons: people the Florida Department of Health was notified of for possible monitoring because they are a contact of a case, traveled from China, or were identified by the Centers for Disease Control and Prevention (CDC) as a part of a airline/ship contact investigation

Total reports	142,223
Total persons of high, medium, or unknown risk	138,543
High/medium/unknown risk still being monitored	14,572

Persons tested: includes PCR and antigen test results received by the Department of Health from the state public health laboratory (BPHL), as well as commercial and hospital laboratories

Total tested	3,633,393
Positive	470,386
Negative	3,157,702
Inconclusive	5,305
Awaiting testing	3,363

Cases: people with positive PCR or antigen test resu	lt
Total cases	470,386
Florida residents	465,030
Non-Florida residents	5,356
Type of testing	
Florida residents	465,030
Positive by BPHL/CDC	15,033
Positive by commercial/hospital lab	449,997
Non-Florida residents	5,356
Positive by BPHL/CDC	199
Positive by commercial/hospital lab	5,157
Characteristics	
Florida residents hospitalized	26,533
Florida resident deaths	6,843
Change in deaths since previous report	+257
Non-Florida resident deaths	123
Hospitalized counts include anyone who was hospitalized a during their illness. It does not reflect the number of people hospitalized.	

More information on deaths identified through death certificate data is available on the National Center for Health Statistics website at www.cdc.gov/nchs/nvss/vsrr/COVID19/index.htm.

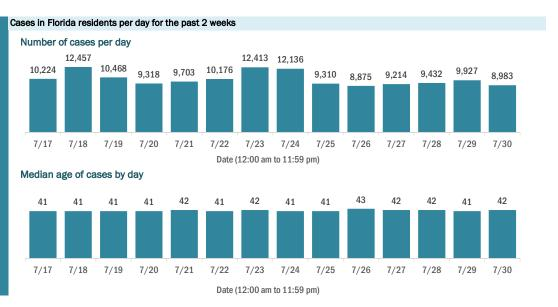
isk factors for Florida residents	
Traveled	3,645
Contact with a known case	126,690
Traveled and contact with a known case	3,648
Neither	331,047
No travel and no contact	46,845
Travel is unknown	232,393
Contact is unknown	82,394
Contact is pending	193,588

Travel can be unknown and contact can be unknown or pending for the same case, these numbers will sum to more than the "neither" total.

COVID-19: cases and laboratory testing over time

Data through Jul 30, 2020 verified as of Jul 31, 2020 at 09:25 AM

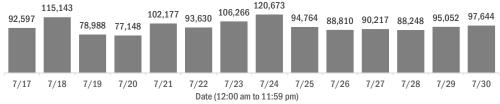
Data in this report are provisional and subject to change.



Laboratory testing for Florida residents and non-Florida residents over the past 2 weeks

Number of people tested per day

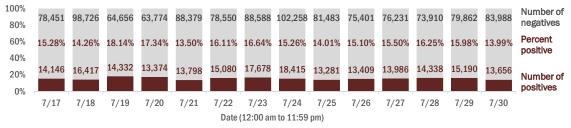
These counts include the number of people for whom the department received PCR or antigen laboratory results by day. People tested on multiple days will be included for each day a new result was received. A person is only counted once for each day they are tested, regardless of whether multiple specimens are tested or multiple results are received.



Number and percent of positive labs

The percent of positive results ranged from 13.50% to 18.14% over the past 2 weeks and was 13.99% yesterday.

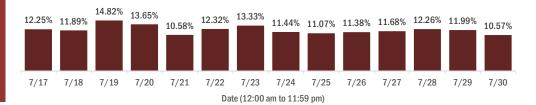
These counts include the number of people for whom the department received PCR or antigen laboratory results by day. People tested on multiple days will be included for each day a new result was received. A person is only counted once for each day they are tested, regardless of whether multiple specimens are tested or multiple results are received. If a person has a positive specimen and a negative specimen in the same day, only the positive result is counted.



Percent positivity for new cases

The percent of positive results ranged from 10.57% to 14.82% over the past 2 weeks and was 10.57% yesterday.

This percent is the number of people who test PCR- or antigen-positive for the first time divided by all the people tested that day, excluding people who have previously tested positive.



Data through Jul 30, 2020 verified as of Jul 31, 2020 at 09:25 AM

Data in this report are provisional and subject to change.

Age group	Cases		Hospitaliza	ations	Deat	hs
0-4 years	7,800	2%	150	1%	0	0%
5-14 years	17,779	4%	116	0%	3	0%
15-24 years	71,464	15%	664	3%	17	0%
25-34 years	91,099	20%	1,597	6%	51	1%
35-44 years	76,720	16%	2,423	9%	145	2%
45-54 years	74,213	16%	3,497	13%	295	4%
55-64 years	59,537	13%	4,709	18%	688	10%
65-74 years	34,407	7%	5,143	19%	1,396	20%
75-84 years	19,733	4%	4,715	18%	1,962	29%
85+ years	11,420	2%	3,518	13%	2,285	33%
Unknown	858	0%	1	0%	1	0%
Total	465,030		26,533		6,843	

Gender	Cases					
Female	238,057	51%				
Male	223,332	48%				
Unknown	3,641	1%				
Total	465,030					

Ethnicity	Cases	Cases		Hospitalizations		S
Hispanic	119,275	26%	8,328	31%	1,719	25%
Non-Hispanic	153,595	33%	16,365	62%	4,413	64%
Unknown	192,160	41%	1,840	7%	711	10%
Total	465,030		26,533		6,843	

Race and ethnicity	Cases		Hospitaliza	ations	Deaths	
White	177,087	38%	15,788	60%	4,545	66%
Hispanic	78,151	17%	5,935	22%	1,348	20%
Non-Hispanic	81,142	17%	9,162	35%	2,905	42%
Unknown	17,794	4%	691	3%	292	4%
Black	68,683	15%	6,605	25%	1,391	20%
Hispanic	3,132	1%	301	1%	46	1%
Non-Hispanic	56,299	12%	6,085	23%	1,274	19%
Unknown	9,252	2%	219	1%	71	1%
Other race	48,732	10%	3,107	12%	539	8%
Hispanic	24,072	5%	1,884	7%	267	4%
Non-Hispanic	12,953	3%	1,031	4%	202	3%
Unknown	11,707	3%	192	1%	70	1%
Unknown race	170,528	37%	1,033	4%	368	5%
Hispanic	13,920	3%	208	1%	58	1%
Non-Hispanic	3,201	1%	87	0%	32	0%
Unknown	153,407	33%	738	3%	278	4%
Total	465,030		26,533		6,843	

Hospitalization counts include anyone who was hospitalized at some point during their illness. It does not reflect the number of people currently hospitalized. Other race includes any person with a race of American Indian/Alaskan native, Asian, native Hawaiian/Pacific Islander, or other.

COVID-19: deaths in Florida residents and staff of long-term care facilities

Data through Jul 30, 2020 verified as of Jul 31, 2020 at 09:25 AM

Data in this report are provisional and subject to change.

For current cases in residents or staff of long-term care facilities, please visit: https://floridahealthcovid19.gov/

			naoo, prodeo mera	ceposy /oaaoa.	
County	Deaths		County	Deaths	
Dade	604	20%	Suwannee	25	
Palm Beach	335	11%	Indian River	21	
Pinellas	296	10%	Hendry	19	
Broward	210	7%	Marion	19	
Hillsborough	175	6%	Osceola	17	
Lee	167	6%	Hernando	14	
Polk	142	5%	Lake	12	
Manatee	102	3%	Okaloosa	12	
Sarasota	73	2%	Washington	12	
Duval	66	2%	Alachua	11	
Volusia	65	2%	Walton	11	
Escambia	59	2%	Gadsden	8	
St. Lucie	58	2%	Calhoun	6	
Brevard	56	2%	Citrus	6	
Charlotte	52	2%	Putnam	6	
Seminole	52	2%	Sumter	6	
Collier	51	2%	Leon	5	
Pasco	43	1%	St. Johns	5	
Martin	42	1%	Columbia	4	
Clay	29	1%	Jefferson	4	
Orange	29	1%	Madison	4	
Jackson	26	1%	Baker	3	

'/		
County	Deaths	
Highlands	3	0%
Okeechobee	3	0%
Santa Rosa	3	0%
Bradford	2	0%
Gilchrist	2	0%
Hardee	2	0%
Nassau	2	0%
Bay	1	0%
Desoto	1	0%
Flagler	1	0%
Holmes	1	0%
Levy	1	0%
Monroe	1	0%
Taylor	1	0%
Total	2,986	

Note: cases are summarized by the county of usual residence. Residents and staff may be cases associated with facilities that are not in their county of usual residence, resulting in cases being included below for counties that do not have facilities with known cases.

COVID-19: characteristics of 470,386 cases Data through Jul 30, 2020 verified as of Jul 31, 2020 at 09:25 AM

Data in this report are provisional and subject to change.

Tables below include cases in Florida residents and non-Florida residents.

All 67 Florida counties have cases:

County	FL resident c	ases	Non-FL resident cases	Total cases	FL resident deaths	FL death rate	County
Dade	117,560	25%	902	118,462	1,611	1.4%	Gadsden
Broward	54,914	12%	497	55,411	709	1.3%	Putnam
Palm Beach	32,971	7%	303	33,274	815	2.5%	Monroe
Hillsborough	28,992 ■	6%	124	29,116	335	1.2%	Desoto
Orange	28,634	6%	377	29,011	216	0.8%	Citrus
Duval	20,819	4%	219	21,038	153	0.7%	Walton
Pinellas	16,240	3%	116	16,356	432	2.7%	Highlands
Lee	15,137	3%	279	15,416	295	1.9%	Suwanne
Polk	12,448	3%	40	12,488	268	2.2%	Sumter
Collier	9,416 I	2%	165	9,581	122	1.3%	Nassau
Manatee	8,425 I	2%	92	8,517	182	2.2%	Flagler
Osceola	8,389 I	2%	81	8,470	71	0.8%	Okeechob
Escambia	6,916 l	1%	822	7,738	95	1.4%	Hardee
Volusia	6,782 l	1%	52	6,834	112	1.7%	Madison
Seminole	6,462 l	1%	25	6,487	82	1.3%	Levy
Pasco	6,268 l	1%	31	6,299	96	1.5%	Wakulla
Sarasota	5,536	1%	52	5,588	120	2.2%	Hamilton
Brevard	5,399	1%	21	5,420	114	2.1%	Unknown
St. Lucie	4,982	1%	20	5,002	120	2.4%	Washingto
Marion	4,879	1%	13	4,892	60	1.2%	Holmes
Lake	4,484	1%	32	4,516	51	1.1%	Glades
Leon	4,094	1%	77	4,171	14	0.3%	Liberty
Martin	3,567	1%	24	3,591	75	2.1%	Baker
Alachua	3,476	1%	50	3,526	21	0.6%	Gulf
Bay	3,413	1%	62	3,475	21	0.6%	Taylor
Santa Rosa	3,313	1%	23	3,336	22	0.7%	Bradford
St. Johns	3,180	1%	36	3,216	26	0.8%	Gilchrist
Clay	2,799	1%	9	2,808	48	1.7%	Calhoun
Okaloosa	2,738	1%	27	2,765	28	1.0%	Dixie
Columbia	2,467	1%	9	2,476	10	0.4%	Jefferson
Indian River	2,191	0%	13	2,204	45	2.1%	Union
Charlotte	1,940	0%	6	1,946	86	4.4%	Franklin
Hernando	1,660	0%	14	1,674	32	1.9%	Lafayette
Hendry	1,632	0%	0	1,632	36	2.2%	Total
Jackson	1,552	0%	14	1,566	31	2.0%	

			Non-FL		FL	FL
County	FL residen	cases	resident	Total	resident	death
			cases	cases	deaths	rate
Gadsden	1,340	0%	7	1,347	18	1.3%
Putnam	1,301	0%	0	1,301	15	1.2%
Monroe	1,272	0%	28	1,300	8	0.6%
Desoto	1,260	0%	4	1,264	14	1.1%
Citrus	1,203	0%	2	1,205	27	2.2%
Walton	1,096	0%	109	1,205	13	1.2%
Highlands	1,160	0%	3	1,163	26	2.2%
Suwannee	1,114	0%	17	1,131	32	2.9%
Sumter	1,069	0%	8	1,077	30	2.8%
Nassau	997	0%	57	1,054	10	1.0%
Flagler	891	0%	10	901	10	1.1%
Okeechobee	889	0%	4	893	6	0.7%
Hardee	827	0%	6	833	7	0.8%
Madison	593	0%	11	604	7	1.2%
Levy	572	0%	3	575	3	0.5%
Wakulla	566	0%	6	572	3	0.5%
Hamilton	565	0%	5	570	3	0.5%
Unknown	158	0%	412	570	0	0.0%
Washington	487	0%	8	495	14	2.9%
Holmes	413	0%	9	422	2	0.5%
Glades	389	0%	0	389	3	0.8%
Liberty	370	0%	0	370	2	0.5%
Baker	355	0%	1	356	4	1.1%
Gulf	327	0%	9	336	1	0.3%
Taylor	327	0%	3	330	3	0.9%
Bradford	325	0%	0	325	3	0.9%
Gilchrist	309	0%	0	309	3	1.0%
Calhoun	281	0%	0	281	7	2.5%
Dixie	252	0%	0	252	4	1.6%
Jefferson	224	0%	5	229	5	2.2%
Union	215	0%	0	215	4	1.9%
Franklin	106	0%	2	108	1	0.9%
Lafayette	102	0%	0	102	1	1.0%
Total	465,030		5,356	470,386	6,843	1.5%

Data through Jul 30, 2020 verified as of Jul 31, 2020 at 09:25 AM

Data in this report are provisional and subject to change.

City and county	Cases
Miami, Dade	73,347
Orlando, Orange	21,916
Jacksonville, Duval	19,384
Tampa, Hillsborough	17,623
Hialeah, Dade	17,256
Fort Lauderdale, Broward	12,489
Hollywood, Broward	10,636
West Palm Beach, Palm Beach	8,261
Homestead, Dade	7,975
Saint Petersburg, Pinellas	6,842
Kissimmee, Osceola	6,839
Naples, Collier	6,753
Pompano Beach, Broward	6,543
Fort Myers, Lee	6,264
Pensacola, Escambia	6,059
Bradenton, Manatee	5,791
Lake Worth, Palm Beach	4,572
Boca Raton, Palm Beach	4,468
Sarasota, Sarasota	4,194
Tallahassee, Leon	4,000
Ocala, Marion	3,880
Lakeland, Polk	3,805
Cape Coral, Lee	3,492
Miramar, Broward	3,418
Miami Beach, Dade	3,210
Clearwater, Pinellas	3,195
Miami Gardens, Dade	3,055
Lehigh Acres, Lee	3,049
Port Saint Lucie, St. Lucie	2,951
Boynton Beach, Palm Beach	2,919
Gainesville, Alachua	2,835
Winter Haven, Polk	2,554
Panama City, Bay	2,399
Lake City, Columbia	2,382
Coral Springs, Broward	2,358
Opa Locka, Dade	2,268
Delray Beach, Palm Beach	2,258
Immokalee, Collier	2,060
Brandon, Hillsborough	1,995
Doral, Dade	1,955
Davie, Broward	1,928
Sunrise, Broward	1,899
Milton, Santa Rosa	1,870
Fort Pierce, St. Lucie	1,817
Riverview, Hillsborough	1,793
Apopka, Orange	1,761
Stuart, Martin	1,758
Plant City, Hillsborough	1,746
North Miami Beach, Dade	1,741
Missing, Broward	1,682
Largo, Pinellas	1,660
Saint Augustine, St. Johns	1,643
Melbourne, Brevard	1,625
Deerfield Beach, Broward	1,570
Jupiter, Palm Beach	1,554
Sanford, Seminole	1,537
Tamarac, Broward	1,520
Plantation, Broward	1,507

Data through Jul 30, 2020 verified as of Jul 31, 2020 at 09:25 AM

Data in this report are provisional and subject to change.

City and county	Cases
Vero Beach, Indian River	1,501
New Port Richey, Pasco	1,457
Daytona Beach, Volusia	1,425
Lake Worth Beach, Palm Beach	1,369
Orange Park, Clay	1,321
Saint Cloud, Osceola	1,314
Deltona, Volusia	1,302
Palmetto, Manatee	1,273
Margate, Broward	1,199
Palm Bay, Brevard	1,131
Clermont, Lake	1,120
Deland, Volusia	1,118
North Lauderdale, Broward	1,115
Arcadia, Desoto	1,109
Palm Beach Gardens, Palm Beach	1,108
Weston, Broward	1,099
Winter Park, Orange	1,089
Winter Garden, Orange	1,084
Altamonte Springs, Seminole	1,071
Hallandale, Broward	1,045
Coconut Creek, Broward	1,039
Davenport, Polk	1,017
Bonita Springs, Lee	1,013
Oviedo. Seminole	1,013
North Miami, Dade	1,010
Royal Palm Beach, Palm Beach	998
Port Charlotte, Charlotte	962
Haines City, Polk	960
Fort Walton Beach, Okaloosa	959
Ocoee, Orange	952
Coral Gables, Dade	931
Spring Hill, Hernando	920
Palm Harbor, Pinellas	910
Live Oak, Suwannee	908
Oakland Park, Broward	903
Land O Lakes, Pasco	897
Indiantown, Martin	892
Wellington, Palm Beach	863
Wesley Chapel, Pasco	858
Okeechobee, Okeechobee	851
Clewiston, Hendry	850
Pinellas Park, Pinellas	847
Florida City, Dade	841
Ruskin, Hillsborough	820
Quincy, Gadsden	818
Belle Glade, Palm Beach	780
Longwood, Seminole	780
Lutz, Hillsborough	777
Seminole, Pinellas	763
Valrico, Hillsborough	761
Punta Gorda, Charlotte	759
Pembroke Pines, Broward	749
Missing, Palm Beach	690
Leesburg, Lake	689
Wimauma, Hillsborough	687
Windermere, Orange	684
Casselberry, Seminole	667
Jacksonville Beach, Duval	651
	650
Palm Coast, Flagler	650

Data through Jul 30, 2020 verified as of Jul 31, 2020 at 09:25 AM

Data in this report are provisional and subject to change.

City and county	Cases
Palatka, Putnam	649
Bartow, Polk	643
Miami Lakes, Dade	640
Aventura, Dade	629
Ormond Beach, Volusia	596
Middleburg, Clay	583
Lake Mary, Seminole	580
Cantonment, Escambia	575
Key West, Monroe	575
North Port, Sarasota	573
Crestview, Okaloosa	571
Tavares. Lake	568
Kissimmee, Polk	566
Cocoa, Brevard	563
Graceville, Jackson	561
Missing, Dade	560
Brooksville, Hernando	560
Labelle, Hendry	549
North Fort Myers, Lee	547
Auburndale, Polk	544
Zephyrhills, Pasco	531
Hudson, Pasco	530
Port Richey, Pasco	527
Winter Springs, Seminole	505
Sebring, Highlands	503
Loxahatchee, Palm Beach	502
Dade City, Pasco	501
Gulf Breeze, Santa Rosa	491
Crawfordville, Wakulla	487
Tarpon Springs, Pinellas	482
Maitland, Orange	480
Seffner, Hillsborough	454
Marianna, Jackson	452
Mulberry, Polk	451
Lake Wales, Polk	448
Riviera Beach, Palm Beach	447
Port Orange, Volusia	446
Holiday, Pasco	434
Ponte Vedra Beach, St. Johns	434
Cooper City, Broward	434
Sarasota, Manatee	431
Venice, Sarasota	429
Orange City, Volusia	428
Saint Johns, St. Johns	424
South Bay, Palm Beach	421
Panama City Beach, Bay	419
Fernandina Beach, Nassau	415
Missing, Collier	405
Dunedin, Pinellas	405
Wauchula, Hardee	404
Destin, Okaloosa	403
Defuniak Springs, Walton	396
Pahokee, Palm Beach	394
Navarre, Santa Rosa	391
Jasper, Hamilton	388
Dania, Broward	388
Merritt Island, Brevard	383
South Miami, Dade	382
Eustis, Lake	382

Data through Jul 30, 2020 verified as of Jul 31, 2020 at 09:25 AM

Data in this report are provisional and subject to change.

au .	
City and county	Cases
Pinecrest, Dade	382
Green Cove Springs, Clay	378
Lynn Haven, Bay	375
The Villages, Sumter	375
Parrish, Manatee	375
Fleming Island, Clay	372
Santa Rosa Beach, Walton	367
Titusville, Brevard	364
Avon Park, Highlands Palm City, Martin	364
•	364 361
Moore Haven, Glades Madison, Madison	360
Dover, Hillsborough	357
Fellsmere, Indian River	356
Lantana, Palm Beach	355
Rockledge, Brevard	348
Chipley, Washington	347
Gibsonton, Hillsborough	345
Missing, Hillsborough	343
Odessa, Hillsborough	340
Groveland, Lake	331
Estero, Lee	331
New Smyrna Beach, Volusia	329
Bonifay, Holmes	329
Bristol, Liberty	322
Parkland, Broward	315
Inverness, Citrus	312
Missing, Duval	312
Key Biscayne, Dade	305
Lauderdale Lakes, Broward	305
Atlantic Beach, Duval	304
Polk City, Polk	299
Mount Dora, Lake	292
Crescent City, Putnam	290
Debary, Volusia	289
Niceville, Okaloosa	289
Lauderhill, Broward	280
Oldsmar, Pinellas	279
Perry, Taylor	275
Missing, Orange	261
North Palm Beach, Palm Beach	255
Lithia, Hillsborough	246
Hobe Sound, Martin	246
Frostproof, Polk	246
Starke, Bradford	244
Wilton Manors, Broward	243
Apollo Beach, Hillsborough	243
Missing, Pasco	242
Pace, Santa Rosa	242
Palm Springs, Palm Beach	241
Sun City Center, Hillsborough	229
Sebastian, Indian River	222
Ellenton, Manatee	221
Missing, Santa Rosa	220
Fort Meade, Polk	218
Ponte Vedra, St. Johns	217
Alachua, Alachua	213
Yulee, Nassau	211
Safety Harbor, Pinellas	209

Data through Jul 30, 2020 verified as of Jul 31, 2020 at 09:25 AM

Data in this report are provisional and subject to change.

City and county	Cases
Sneads, Jackson	208
Missing, St. Johns	207
Summerfield, Marion	206
Palmetto Bay, Dade	205
Bushnell, Sumter	203
Missing, St. Lucie	201
Macclenny, Baker	199
Missing, Hendry	198
Missing, Polk	192
Key Largo, Monroe	192
Trenton, Gilchrist	188
Williston, Levy	187
Monticello, Jefferson	185
Jensen Beach, Martin	180
Belleview, Marion	179
Crystal River, Citrus	178
Wildwood, Sumter	175
Chiefland, Levy	175
Port Saint Joe, Gulf	168
Lady Lake, Lake	167
Homosassa, Citrus	166
Lake Placid, Highlands	166
Missing, Hardee	165
<u>G</u> ,	160
Callahan, Nassau	159
Missing, Lee	159
Mary Esther, Okaloosa	155
Blountstown, Calhoun	
Edgewater, Volusia	154
Mascotte, Lake	154
Missing, Marion	153
Shalimar, Okaloosa	151
Bowling Green, Hardee	151
Jacksonville, St. Johns	151
Missing, Volusia	150
Newberry, Alachua	148
Old Town, Dixie	148
Havana, Gadsden	147
Dunnellon, Marion	146
Missing, Citrus	146
Marathon, Monroe	146
Thonotosassa, Hillsborough	141
Missing, Osceola	138
Lake Alfred, Polk	136
Missing, Brevard	134
Freeport, Walton	134
Lake Butler, Union	133
Southwest Ranches, Broward	133
Missing, Madison	133
Cocoa Beach, Brevard	132
Satellite Beach, Brevard	130
Missing, Desoto	128
Chattahoochee, Gadsden	128
Myakka City, Manatee	126
Neptune Beach, Duval	126
Minneola, Lake	124
Clearwater Beach, Pinellas	123
Medley, Dade	122
Jennings, Hamilton	121
Pierson, Volusia	121
	121

Data through Jul 30, 2020 verified as of Jul 31, 2020 at 09:25 AM

Data in this report are provisional and subject to change.

City and county	Cases
Sorrento, Lake	120
Nokomis, Sarasota	117
Spring Hill, Pasco	115
Missing, Martin	115
Carol City, Dade	114
Missing, Highlands	114
Missing, Hernando	111
Holly Hill, Volusia	110
Lake Park, Palm Beach	110
West Melbourne, Brevard	109
Wewahitchka, Gulf	108
Bronson, Levy	108
Englewood, Charlotte	106
Hilliard, Nassau	106
Marco Island, Collier	106
Midway, Gadsden	105
Gulfport, Pinellas	104
Missing, Indian River	103
Tavernier, Monroe	101
Lecanto, Citrus	100
De Leon Springs, Volusia	100
Missing, Seminole	99
Bunnell, Flagler	96
Missing, Monroe	94
Zolfo Springs, Hardee	94
Missing, Pinellas	93
Mayo, Lafayette	91
Bell, Gilchrist	91
Miramar Beach, Walton	91
Alva, Lee	90
Umatilla, Lake	88
Beverly Hills, Citrus	88
Molino, Escambia	87
Jay, Santa Rosa	87
Palm Beach, Palm Beach	86
Indialantic, Brevard	86
Englewood, Sarasota	84
Cross City, Dixie	83
Tequesta, Palm Beach	82
Missing, Nassau	81
Flagler Beach, Flagler	81
High Springs, Alachua	80
Fruitland Park, Lake	80
Montverde, Lake	79
Missing, Sarasota	78
Fort White, Columbia	77
Chuluota, Seminole	76
Gotha, Orange	75
East Palatka, Putnam	74
Trinity, Pasco	73
Cape Canaveral, Brevard	73
Missing, Clay	73
Hernando, Citrus	71
Oxford, Sumter	71
Kenneth City, Pinellas	71
Missing, Unknown	71
Greenwood, Jackson	69
Dunnellon, Citrus	69
South Daytona, Volusia	69

Data through Jul 30, 2020 verified as of Jul 31, 2020 at 09:25 AM

Data in this report are provisional and subject to change.

City and county	Cases
Missing, Jackson	69
Rotunda West, Charlotte	69
Gretna, Gadsden	67
West Miami, Dade	67
Geneva, Seminole	67
Archer, Alachua	66
Citra, Marion	66
Avon Park, Polk	66
Cottondale, Jackson	64
Eagle Lake, Polk	64
Missing, Lake	64
Glen Saint Mary, Baker	64
Keystone Heights, Clay	63
Missing, Okaloosa	63
Mims, Brevard	62
Fort Myers Beach, Lee	62
Vernon, Washington	62
Silver Springs, Marion	62
Altha, Calhoun	62
Missing, Flagler	61
Weeki Wachee, Hernando	59
Missing, Escambia	59
Century, Escambia	59
Youngstown, Bay	59
Ave Maria, Collier	58
Lake Panasoffkee, Sumter	57
	57
Reddick, Marion	
Branford, Suwannee	57
Hastings, St. Johns	57
Hawthorne, Alachua	57
Dundee, Polk	56
Melbourne Beach, Brevard	56
Missing, Manatee	56
Interlachen, Putnam	55
Sanderson, Baker	55
Zellwood, Orange	55
Missing, Leon	54
O Brien, Suwannee	54
Southport, Bay	53
White Springs, Hamilton	53
Pomona Park, Putnam	52
Baker, Okaloosa	52
Indian Rocks Beach, Pinellas	52
Missing, Gulf	51
Belle Isle, Orange	51
Missing, Levy	50
Coconut Grove, Dade	50
Oakland, Orange	50
Islamorada, Monroe	49
Biscayne Park, Dade	49
Missing, Gadsden	49
Greenville, Madison	48
Surfside, Dade	48
Webster, Sumter	48
Apalachicola, Franklin	48
Satsuma, Putnam	48
South Pasadena, Pinellas	48
Bal Harbour, Dade	47
Dai Harbour, Dauc	47

Data through Jul 30, 2020 verified as of Jul 31, 2020 at 09:25 AM

Data in this report are provisional and subject to change.

City and county	Cases
Raiford, Union	46
Grand Island, Lake	46
Missing, Wakulla	46
Osprey, Sarasota	46
Seville, Volusia	44
Viera, Brevard	43
Ocklawaha, Marion	42
Greenacres, Palm Beach	41
Lee, Madison	40
San Antonio, Pasco	39
Mcdavid, Escambia	39
Lawtey, Bradford	39
Coleman, Sumter	39
Lakewood Ranch, Manatee	39
Indian Harbour Beach, Brevard	39
Missing, Walton	38
Grand Ridge, Jackson	38
Missing, Calhoun El Portal, Dade	38 37
•	
Citrus Springs, Citrus Poinciana, Polk	36 36
· ·	36
Lake Hamilton, Polk	36
Missing, Baker Fountain, Bay	36
Missing, Okeechobee	36
Sanibel, Lee	36
Mcalpin, Suwannee	35
Stock Island, Monroe	35
Celebration, Osceola	35
Christmas, Orange	34
Princeton, Dade	34
Cutler Bay, Dade	34
Howey-In-The-Hills, Lake	33
Elkton, St. Johns	32
Missing, Holmes	32
Melrose, Putnam	32
Malabar, Brevard	31
Center Hill, Sumter	31
Juno Beach, Palm Beach	30
Welaka, Putnam	30
Lauderdale By The Sea, Broward	29
Inlet Beach, Walton	29
Malone, Jackson	29
Alford, Jackson	29
Florida State University, Leon	29
Westville, Holmes	29
Valparaiso, Okaloosa	28
Bokeelia, Lee	28
Missing, Sumter	28
Steinhatchee, Taylor	28
Madeira Beach, Pinellas	28
Lake Helen, Volusia	28
Atlantis, Palm Beach	27
Babson Park, Polk	27
Osteen, Volusia	27
Missing, Gilchrist	27
Floral City, Citrus	27
Micanopy, Alachua	27
Wellborn, Suwannee	27

Data through Jul 30, 2020 verified as of Jul 31, 2020 at 09:25 AM

Data in this report are provisional and subject to change.

City and county	Cases
Big Pine Key, Monroe	27
Summerland Key, Monroe	26
Naranja, Dade	26
Hypoluxo, Palm Beach	26
The Villages, Lake	26
Morriston, Levy	26
Canal Point, Palm Beach	26
Carrabelle, Franklin	26
Astatula, Lake	26
Anthony, Marion	25
Greensboro, Gadsden	25
Hallandale Beach, Broward	25
Weirsdale, Marion	25
Missing, Bay	25
Hosford, Liberty	25
Belleair, Pinellas	24
Sunny Isles Beach, Dade	24
Lady Lake, Sumter	24
Patrick Air Force Base, Brevard	24
San Mateo, Putnam	23
Felda, Hendry	23
Fern Park, Seminole	23
,	23
Laurel Hill, Okaloosa	
Missing, Suwannee	23
Astor, Lake	23
Ponce De Leon, Holmes	22
Destin, Walton	22
Florida Dept Of Corrections, Union	22
Missing, Liberty	22
Ochopee, Collier	22
Missing, Jefferson	22
Bradenton Beach, Manatee	21
Bryceville, Nassau	21
Eglin Air Force Base, Okaloosa	21
Grant-Valkaria, Brevard	20
Haverhill, Palm Beach	20
Saint James City, Lee	20
Odessa, Pasco	20
Yalaha, Lake	20
Belleair Beach, Pinellas	20
Missing, Charlotte	20
Miami Springs, Dade	19
Unknown, Orange	19
Eastpoint, Franklin	19
Sweetwater, Dade	19
Caryville, Washington	19
Campbellton, Jackson	19
Longboat Key, Manatee	19
Holt, Okaloosa	18
Missing, Bradford	18
Sumterville, Sumter	18
Altoona, Lake	18
Temple Terrace, Hillsborough	18
Callaway, Bay	17
Crystal Beach, Pinellas	17
Kissimmee, Orange	17
Kendall, Dade	17
	17
Hialeah Gardens, Dade	
Lamont, Jefferson	16

Data through Jul 30, 2020 verified as of Jul 31, 2020 at 09:25 AM

Data in this report are provisional and subject to change.

City and county	Cases
Edgewood, Orange	16
Oak Hill, Volusia	16
North Bay Village, Dade	16
Clarksville, Calhoun	16
Village Of Palmetto Bay, Dade	16
Baldwin, Duval	16
Paisley, Lake	15
Placida, Charlotte	15
Golden Beach, Dade	15
Missing, Taylor	15
	14
Sopchoppy, Wakulla	14
Missing, Union Missing, Dixie	14
Georgetown, Putnam	14
Ona, Hardee	13
Kindred, Osceola	13
Ponce Inlet, Volusia	13
Brooker, Bradford	13
,	13
Alafaya, Orange Waverly, Polk	13
• •	13
Carrollwood, Hillsborough	13
Panacea, Wakulla Tice, Lee	13
Pinetta, Madison	12
Miami Shores, Dade	12
	12
Fruit Cove, St. Johns	12
Singer Island, Palm Beach	12
Fort Mccoy, Marion Holmes Beach, Manatee	12
Nocatee, Desoto	12
Waldo, Alachua	12
Fort Denaud, Hendry	12
Goulds, Dade	12
Bascom, Jackson	12
Terra Ceia, Manatee	12
Missing, Franklin	12
West Park, Broward	11
Eaton Park, Polk	11
Hollister, Putnam	11
Barefoot Bay, Brevard	11
Lighthouse Point, Broward	11
Winter Park, Seminole	11
Florahome, Putnam	11
Okahumpka, Lake	11
Sebastian, Brevard	11
Bay Pines, Pinellas	11
Bellview, Escambia	10
Mexico Beach, Bay	10
Unknown, Dade	10
Palmdale, Glades	10
Missing, Glades	10
Inglis, Levy	10
Bayonet Point, Pasco	10
Santa Fe, Alachua	10
Harmony, Osceola	10
Heathrow, Seminole	10
Mangonia Park, Palm Beach	9
Ocean Ridge, Palm Beach	9
Balm, Hillsborough	9
Damin, Fillioporough	3

Data through Jul 30, 2020 verified as of Jul 31, 2020 at 09:25 AM

Data in this report are provisional and subject to change.

City and county	Cases
Lake Suzy, Desoto	9
Walnut Hill, Escambia	9
Treasure Island, Pinellas	9
Dania Beach, Broward	9
Bay Harbor Islands, Dade	9
Palm Shores, Brevard	9
Tierra Verde, Pinellas	9
North Redington Beach, Pinellas	9
Matlacha, Lee	9
Labelle, Glades	8
Hampton, Bradford	8
Lutz, Pasco	8
Saint Pete Beach, Pinellas	8
Tyndall Air Force Base, Bay	8
Intercession City, Osceola	8
Kinard, Calhoun	8
Highland City, Polk	8
Missing, Lafayette	8
Sun City, Hillsborough	8
Tioga, Alachua	7
Dowling Park, Suwannee	7
Eloise, Polk	7
Key Colony Beach, Monroe	7
Orange Lake, Marion	7
Homosassa Springs, Citrus	7
Gonzalez, Escambia	7
Bagdad, Santa Rosa	7
La Crosse, Alachua	7
Sydney, Hillsborough	7
Kathleen, Polk	7
Reunion, Osceola	7
Paxton, Walton	6
Palma Sola, Manatee	6
Maitland, Seminole	6
Jacksonville, Unknown	6
Miami, Unknown	6
Enterprise, Volusia	6
Wabasso, Indian River	6
Buena Ventura Lakes, Osceola	6
Cedar Key, Levy	6
Kenansville, Osceola	6
Venus, Highlands	6
Wahneta. Polk	6
Missing, Alachua	6
Lorida, Highlands	6
Goodland, Collier	5
Altamonte Springs, Orange	5
West Delray Beach, Palm Beach	5
Perrine, Dade	5
Poinciana, Osceola	5
Hernando Beach, Hernando	5
Hiawassee, Orange	5
Indian Lake Estates, Polk	5
Aloma, Orange	5
Ferndale, Lake	5
Mango, Hillsborough	5
Orlando, Seminole	5
North Venice, Sarasota	5
Shady Grove, Taylor	5

Data through Jul 30, 2020 verified as of Jul 31, 2020 at 09:25 AM

Data in this report are provisional and subject to change.

City and county	Cases
Bradley, Polk	5
Ponce De Leon, Walton	5
Crystal Springs, Pasco	5
Penney Farms, Clay	5
Pensacola Beach, Santa Rosa	5
Woodville, Leon	5
Long Boat Key, Manatee	5
Cloud Lake, Palm Beach	5
Bonifay, Washington	4
Davenport, Osceola	4
Ebro, Washington	4
Plymouth, Orange	4
Cudjoe Key, Monroe	4
Homeland, Polk	4
Trilby, Pasco	4
Tangerine, Orange	4
Pembroke Park, Broward	4
Mayport, Duval	4
Lowell, Marion	4
Quail Heights, Dade	4
Ridge Manor, Pasco	4
Unknown, Broward	4
Siesta Key, Sarasota	4
Saint Lucie West, St. Lucie	4
Eatonville, Orange	4
Lehigh, Lee	4
Tallevast, Manatee	4
Steinhatchee, Dixie	4
Maxville, Duval	4
Ft Pierce, St. Lucie	4
Centerville, Leon	4
Pine Castle, Orange	4
Ybor City, Hillsborough	4
Pasadena, Pinellas	4
Nobleton, Hernando	4
Northdale, Hillsborough	4
Celebration, Orange	4
Leisure City, Dade	4
Hollywood, Unknown	4
Missing, Putnam	4
Miami, Broward	4
City Of Sunrise, Broward	4
Perdido Key, Escambia	4
Nichols, Polk	4
Mount Plymouth, Lake	3
Oneco, Manatee	3
South Palm Beach, Palm Beach	3
Westchase, Hillsborough	3
Vernon, Bay	3
Virginia Gardens, Dade	3
Braden River, Manatee	3
Elfers, Pasco	3
Fpo, Duval	3
Mayport Naval Housing, Duval	3
Miromar Lakes, Lee	3
Gulf Stream, Palm Beach	3
Durant, Hillsborough	3
Orlando, Osceola	3
Port Saint John, Brevard	3
, .	

Data through Jul 30, 2020 verified as of Jul 31, 2020 at 09:25 AM

Data in this report are provisional and subject to change.

City and county	Cases
Saint Leo, Pasco	3
Ozona, Pinellas	3
Deerfield Beach, Unknown	3
Gulf Hammock, Levy	3
Lulu, Columbia	3
Lacoochee, Pasco	3
Saint Marks, Wakulla	3
Psl, Unknown	3
Rubonia, Manatee	3
Pompano Beach, Unknown	3
Indian Creek Village, Dade	3
Branford, Lafayette	3
Orlando, Unknown	3
Trenton, Levy	3
Little Torch Key, Monroe	3
Micco, Brevard	3
Lynbrook, Broward	3
Lake Como, Putnam	3
Lake Monroe, Seminole	3
	3
Fort Lauderdale, Unknown	3
Captiva, Lee	3
Belleair Bluffs, Pinellas	3
Pine Hills, Orange	3
Parker, Bay	3
Sewalls Point, Martin	3
Sunny Hills, Washington	
Boca Grande, Lee	3
Buckingham, Lee	
Cracovilla Halman	3
Graceville, Holmes	
Hallandle Beach, Broward	3
Fisher Island, Dade	
Long Key, Monroe	3
Missing, Hamilton	
Hialeah, Unknown	3
Cutler Ridge, Dade	3
Duette, Manatee	3
East Lake, Marion	3
Bayshore Gardens, Manatee	3
Azalea Park, Orange	3
Anna Maria, Manatee	3
Murdock, Charlotte	3
Dinsmore, Duval	3
Lake City, Suwannee	3
Green Acres, Palm Beach	3
Goldenrod, Seminole	2
Lake Harbor, Palm Beach	2
Loughman, Polk	2
Fort Ogden, Desoto	2
Forest City, Orange	
Chokoloskee, Collier	2
Alturas, Polk	2
Orlando, Brevard	2
Yankeetown, Levy	2
Daytona Beach Shores, Volusia	2
Everglades City, Collier	2
Fort Charlotte, Charlotte	2
Horseshoe Beach, Dixie	2
Lealman, Pinellas	2

Data through Jul 30, 2020 verified as of Jul 31, 2020 at 09:25 AM

Data in this report are provisional and subject to change.

City and county	Cases
Madison, Unknown	2
Margate, Unknown	2
Town N Country, Hillsborough	2
Port Salerno, Martin	2
Redington Beach, Pinellas	2
Redington Shores, Pinellas	2
Sparr, Marion	2
Grandin, Putnam	2
Inlet Beach, Bay	2
Jacksonville, Clay	2
Clermont, Orange	2
Switzerland, St. Johns	2
Tampa, Pinellas	2
Unknown, Palm Beach	2
Watersound, Walton	2
Laurel, Sarasota	2
Manalapan, Palm Beach	2
Oklawaha, Marion	2
Archer, Levy	2
Hallandale Beach, Unknown	2
Hawthorne, Putnam	2
Jensen Beach, St. Lucie	2
Lockhart, Orange	2
Loxahatchee Groves, Palm Beach	2
Laud-By-The-Sea, Broward	2
University Park, Manatee	2
Valkaria, Brevard	2
West Bradenton, Manatee	2
The Villages, Marion	2
River Ranch, Polk	2
Ramrod Key, Monroe	2
Port Saint Lucie, Martin	2
Ponte Vedra, Duval	2
Port Charlotte, Unknown	2
Clewiston, Palm Beach	2
Longboat Key, Sarasota	2
Lakeshore, Polk	2
Earleton, Alachua	2
Ormond Beach, Flagler	2
Mesa, Unknown	2
San Carlos Park, Lee	2
Sorrento, Orange	2
Lamont, Taylor	2
Miccosukee, Leon	2
Milligan, Okaloosa	2
Glenwood, Volusia	2
Gulf Breeze, Escambia	2
Homeless, Hillsborough	2
Cypress, Jackson	2
Unknown, Seminole	2
Sugarloaf, Monroe	2
Venice, Manatee	2
Sand Lake, Orange	2
Roseland, Indian River	2
West Palm Beach, Unknown	2
El Jobean, Charlotte	2
Fort Lauderdale, Dade	2
Miami, Martin	2
Jonesville, Alachua	2

Data through Jul 30, 2020 verified as of Jul 31, 2020 at 09:25 AM

Data in this report are provisional and subject to change.

City and county	Cases
Lauderhill, Unknown	2
Lake Butler, Bradford	2
Holder, Citrus	2
Everglades National Park, Dade	2
Fanning Springs, Gilchrist	2
Wakulla Springs, Wakulla	2
Union Park, Orange	2
Samoset, Manatee	2
Palma Ceia, Hillsborough	2
Oakland Park, Unknown	2
New Smyrna, Volusia	2
Mulberry, Hillsborough	1
Nama, Bay	1
North Lauderdale, Unknown	1
North Miami, Palm Beach	1
North Port, Manatee	1
Okeechobee, Martin	1
Okeechobi, Unknown	1
Orlando, Manatee	1
Pooler, Broward	1
Pennsacola, Escambia Salem, Taylor	1
Sarasota, Unknown	1
Seacrest, Walton	1
St Cloud, Orange	1
Suwannee, Dixie	1
Twentynine Palms, Broward	1
University Of Miami, Dade	1
Unknown, Manatee	1
Windermere, Unknown	1
Xifamk, Dade	1
Fellsmere, Brevard	1
Fernandina, Nassau	1
Evinston, Alachua	1
Graham, Bradford	1
Bradenton, Sarasota	1
Cypress Gardens, Polk	1
Miamksaohes, Dade	1
Metter, Manatee	1
Miami Dade, Unknown	1
Hillsboro Beach, Broward	1
Indian River Shores, Indian River	1
Indian Rock Beach, Pinellas	1
Key West Naval Air Station, Monroe	1
Lauderdale Lakes, Unknown	1
Lake Worth, Unknown	1
Laurel Hill, Walton	1
Jena, Taylor	1
Miramar, Unknown	1
Litchfield Park, Unknown	1
Marathon Shores, Monroe	1
Mayport Naval Station, Duval	1
Dade City, Hernando	1
Franklin, Orange	1
Haines City, Orange	1
Clearwater, Hillsborough	1
Apo, Collier	1
Big Torch Key, Monroe Bonifay, Unknown	1
Bormay, Orikitowii	_

Data through Jul 30, 2020 verified as of Jul 31, 2020 at 09:25 AM

Data in this report are provisional and subject to change.

City and county	Cases
Astor, Volusia	1
Austin, Dade	1
Basinger, Okeechobee	1
Weston, Unknown	1
Winter Springs, Orange	1
West Hollywood, Broward	1
Unknown Out Of Area, Palm Beach	1
Unknown, Duval	1
Port St Luice, Unknown	1
Point Washington, Walton	1
Titusville, Seminole	1
Seacrest, Bay	1
Stiamk, Dade	1
Oviedo, Orange	1
Pensacola Naval Hospital, Escambia	1
Okeechobee, Highlands	1
Orange Park, Duval	1
Mount Dora, Orange	1
New Church, Palm Beach	1
New Port Richey, Hillsborough	1
Westville, Walton	1
White Springs, Columbia	1
Unknown, Volusia	1
Tamarac, Dade	1
Port Saint Lucie, Palm Beach	1
Rocky Point, Hillsborough	1
Rosemary Beach, Walton	1
Saint Johns, Duval	1
Salt Springs, Marion	1
Pensacola Beach, Escambia	1
Pensacola, Unknown	1
Other, Dade	1
Orl, Osceola	1
Clarcona, Orange	1
Coconut Ck, Unknown	1
Alpharetta, Broward	1
Cape Cord, Lee	1
Homeless, Monroe	1
Homeless, Pinellas	1
Hutchinson Island, St. Lucie	1
Hallandale, Unknown	1
Miami, Lee	1
Miamc, Dade	1
Land O Lakes, Hillsborough	1
Lakeland, Unknown	1
Layton, Monroe	1
Lehigh Acers, Lee	1
Los Angeles, Dade	1
Jacksonville, Orange	1
Shady Hills, Pasco	1
Shalimar, Escambia	1
Sharpes, Brevard	1
Sanford, Orange	1
Rivera Beach, Palm Beach	1
Watersound, Bay	1
Trinity, Pinellas	1
Uknown, Unknown	1
Unable To Obtain, Palm Beach	1
University Of Tampa, Hillsborough	1

Data through Jul 30, 2020 verified as of Jul 31, 2020 at 09:25 AM

Data in this report are provisional and subject to change.

City and county	Cases
Unk, Alachua	1
Unknown Out Of Area, St. Lucie	1
Miami Gardens, Unknown	1
Miramar, Dade	1
Monroe, Hillsborough	1
Morriston, Marion	1
Mount Dora, Seminole	1
Naples, Lee	1
North Fort Myers, Charlotte	1
North Laud, Unknown	1
Oldsrav, Manatee	1
Perth Amboy, Hillsborough	1
Panama City, Unknown	1
Homossa, Orange	1
Hosford, Calhoun	1
Jacksonville Naval Hamital Duval	1
Jacksonville Naval Hospital, Duval Jacksonville, Nassau	1
Cape Haze, Charlotte	1
Duck Key, Monroe	1
Davie, Unknown	1
Branford, Gilchrist	1
Alva, Escambia	1
Bayou George, Bay	1
Yeehaw, Okeechobee	1
Port Everglades, Broward	1
Orlando, Columbia	1
Palm Beach Shores, Palm Beach	1
Saint Augusaintine Beach, St. Johns	1
Niceville, Walton	1
Mount Pleasant, Gadsden	1
Wintergarden, Orange	1
West Villages, Sarasota	1
Venice, Hillsborough	1
Washington, Unknown	1
Wauchula, Manatee	1
Unkown, Seminole	1
Tallahassee, Unknown	1
Seven Springs, Pasco	1
Louisville, Broward	1
Middlesburg, Duval	1
Jupiter, Duval	1
Immokalee, Lee	1
Indian Shores, Pinellas	1
Lake Geneva, Clay	1
Fairfield, Marion	1
Davenport, Orange	1
Boca Raton, Orange	1
Brooksville, Pasco	1
Olustee, Baker	1
Palm Springs North, Dade	1
Ocala, Alachua	1
Okeechobee, St. Lucie	1
Lake Wales, Escambia	1
Miamf, Dade	1
Unknown, Columbia	1
Wesley Chapel, Alachua	1
Weston, Dade	1
South Daytona Beach, Volusia	1

Data through Jul 30, 2020 verified as of Jul 31, 2020 at 09:25 AM

Data in this report are provisional and subject to change.

en and an art	0
City and county	Cases
Tewksbury, Orange	1
Tampa Palms, Hillsborough	1
San Antonio, Unknown	1
Pine Ridge, Citrus	1
Clermont, Polk	1
Cortez, Manatee	1
Dade City, Hillsborough	1
Celeste, Broward	1
Arnondale, Hillsborough	1
Bay Lake, Orange	1
Beverly Beach, Flagler	1
Aollywoss, Dade	1
99, Unknown	1
Air Mail Facility, Dade	1
Kissimmee, Brevard	1
Greenville, Jefferson	1
Hollywood, Dade	1
FI, Dade	1
Florence Villa, Polk	1
Fort Pierce, Martin	1
Estero, Collier	1
Fellsmele, Brevard	1
Doctors Inlet, Clay	1
Tampa, Orange	1
South Fort Myers, Lee	1
University Of Central FI, Orange	1
Valrico, Orange	1
Wewahitchka, Calhoun	1
Winterpark, Unknown	1
Longwood, Orange	1
Miamt, Dade	1
Mid Florida, Seminole	1
N/A, Duval	1
Nokomis, Palm Beach	1
Ocala, Unknown	1
Ocean Breeze, Martin	1
Olrando, Orange	1
Palm City, Unknown	1
Live Oak, Columbia	1
Hurlburt Field, Okaloosa	1
Gibsonia, Polk	1
Greenacres, Unknown	1
Hallandate Ben, Unknown	1
Cottondale, Washington	1
Destin, Unknown	1
Everett, Dade	1
Apopka, Unknown	1
Alligator Point, Wakulla	1
Amelia City, Nassau	1
Bonita Springs, Collier	1
Telogia, Liberty	1
Turmero, Dade	1
Westlake, Palm Beach	1
Wimauma, Manatee	1
Seminole, Orange	1
_	1
Tampa, Dade	1
Palm Bay, Dade	1
Palm Coast, Orange	1
Saint Cloud, Orange	1

Data through Jul 30, 2020 verified as of Jul 31, 2020 at 09:25 AM

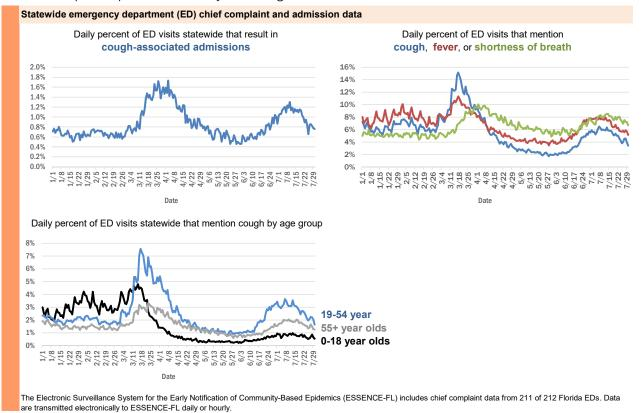
Data in this report are provisional and subject to change.

City and county	Cases
Saint Petersburg, Dade	1
San Pedro Sula, Dade	1
Port Charlotte FI, Unknown	1
Scottsmoor, Brevard	1
99999, Okaloosa	1
Bartow, Unknown	1
Caryville, Holmes	1
Cassadaga, Volusia	1
Champions Gate, Polk	1
Bostwick, Putnam	1
Coral Springs, Unknown	1
Cosselberry, Orange	1
Darien, Pasco	1
Fort Myers, Seminole	1
Fwb, Unknown	1
Gastonia, Polk	1
Deltona , Volusia	1
Lanark Village, Franklin	1
Hialean, Unknown	1
Miami Granders, Dade	1
Missing, Columbia	1
Total	465,030

COVID-19: additional surveillance information

Data through Jul 30, 2020 verified as of Jul 31, 2020 at 09:25 AM

Data in this report are provisional and subject to change.



COVID-19: All persons with tests reported Data through Jul 30, 2020 verified as of Jul 31, 2020 at 09:25 AM

Data in this report are provisional and subject to change.

The table below includes persons with laboratory results that the Department of Health has received electronically or by mail/fax for Florida residents and non-Florida residents.

County	Awaiting testing	Inconclusive	Negative	Positive	Percent positive	Total tested
Dade	271	1,507	503,603	118,462	19%	623,572
Broward	165	606	338,959	55,411	14%	394,976
Palm Beach	235	558	222,957	33,274	13%	256,789
Hillsborough	179	375	189,745	29,116	13%	219,236
Orange	398	271	222,756	29,011	12%	252,038
Duval	144	220	172,231	21,038	11%	193,489
Pinellas	21	130	143,479	16,356	10%	159,965
Lee	22	47	92,491	15,416	14%	107,954
Polk	40	79	74,853	12,488	14%	87,420
Collier	197	63	48,926	9,581	16%	58,570
Manatee	7	59	70,506	8,517	11%	79,082
Osceola	86	128	49,509	8,470	15%	58,107
Escambia	19	32	56,265	7,738	12%	64,035
Volusia	38	74	59,368	6,834	10%	66,276
Seminole	51	64	56,369	6,487	10%	62,920
Pasco	71	41	55,423	6,299	10%	61,763
Sarasota	27	45	62,624	5,588	8%	68,257
Brevard	8	52	72,889	5,420	7%	78,361
St. Lucie	258	50	34,187	5,002	13%	39,239
Marion	588	65	39,140	4,892	11%	44,097
Lake	49	69	54,571	4,516	8%	59,156
Leon	41	105	49,324	4,171	8%	53,600
Martin	48	33	20,654	3,591	15%	24,278
Alachua	4	24	62,512	3,526	5%	66,062
Bay	12	31	19,219	3,475	15%	22,725
Santa Rosa	17	31	22,360	3,336	13%	25,727
St. Johns	37	35	33,929	3,216	9%	37,180
Clay	13	16	29,001	2,808	9%	31,825
Okaloosa	42	38	23,164	2,765	11%	25,967
Columbia	4	53	9,952	2,476	20%	12,481
Indian River	52	10	22,550	2,204	9%	24,764
Charlotte	7	17	21,040	1,946	8%	23,003
Hernando	1	13	15,491	1,674	10%	17,178
Hendry	2	15	6,245	1,632	21%	7,892
Jackson	5	11	8,340	1,566	16%	9,917
Gadsden	5	32	9,609	1,347	12%	10,988
Putnam	2	7	10,306	1,301	11%	11,614
Monroe	52	8	10,826	1,300	11%	12,134
Desoto	5	8	7,855	1,264	14%	9,127
Citrus	23	12	15,392	1,205	7%	16,609
Walton	2	39	7,433	1,205	14%	8,677
Highlands	8	11	13,613	1,163	8%	14,787
Suwannee	3	11	5,730	1,131	16%	6,872
Sumter	22	14	15,191	1,077	7%	16,282
Nassau	28	18	12,754	1,054	8%	13,826
Flagler	4	20	12,657	901	7%	13,578
Okeechobee	1	13	5,200	893	15%	6,106

COVID-19: All persons with tests reported

Data through Jul 30, 2020 verified as of Jul 31, 2020 at 09:25 AM

Data in this report are provisional and subject to change.

The table below includes persons with laboratory results that the Department of Health has received electronically or by mail/fax for Florida residents and non-Florida residents.

County	Awaiting	Inconclusive	Negative	Positive	Percent	Total tested
Hardee	testing	5	3,449	833	positive 19%	
	3	9				4,287
Madison	3		4,153	604	13%	4,766
Levy	-	9	5,131	575	10%	5,715
Wakulla	3	37	6,550	572	8%	7,159
Hamilton	1	3	3,295	570	15%	3,868
Unknown	3	37	4,861	570	10%	5,468
Washington	5	3	3,571	495	12%	4,069
Holmes	2	7	3,578	422	11%	4,007
Glades		2	690	389	36%	1,081
Liberty			2,647	370	12%	3,017
Baker	19	1	3,811	356	9%	4,168
Gulf	1	5	3,014	336	10%	3,355
Taylor	3	3	2,592	330	11%	2,925
Bradford	1	3	3,689	325	8%	4,017
Gilchrist	5	6	3,072	309	9%	3,387
Calhoun	1	4	1,904	281	13%	2,189
Dixie		2	2,139	252	11%	2,393
Jefferson		2	2,031	229	10%	2,262
Union			3,174	215	6%	3,389
Franklin	2	4	2,398	108	4%	2,510
Lafayette		3	755	102	12%	860
Total	3,363	5,305	3,157,702	470,386	13%	3,633,393

Data in this report are provisional and subject to change.

Reporting lab	Inconclusive	Negative	Positive	Percent positive	Total
LABORATORY CORPORATION OF AMERICA	996	607,411	89,504	13%	697,911
QUEST DIAGNOSTICS - TAMPA	3,937	600,453	85,161	12%	689,551
BIO REFERENCE LABORATORIES, INC	4,156	397,402	77,303	16%	478,861
GENETWORX	662	363,450	31,080	8%	395,192
REALTOX LABS LLC	1,900	184,778	31,712	15%	218,390
CURATIVE_LABS	2,043	142,951	11,640	7%	156,634
NORTHWEST LABORATORY	180	113,017	5,487	5%	118,684
ADVENT HEALTH LAB	112	101,270	13,997	12%	115,379
KORVALABS, INC	757	80,620	3,554	4%	84,931
MEDICAL DIAGNOSTIC LABORATORIES	703	73,712	10,405	12%	84,820
BIOCOLLECTIONS WORLDWIDE, INC	224	52,816	8,585	14%	61,625
MAYO CLINIC LABORATORIES	103	55,372	5,600	9%	61,075
MEMORIAL REGIONAL HOSPITAL SOUTH	18	43,502	11,111	20%	54,631
QUEST DIAGNOSTICS NICHOLS INSTITUTE, INC.	177	47,176	6,031	11%	53,384
BAYCARE LABORATORIES LLC	262	46,879	4,999	10%	52,140
ELABNETWORK	195	43,613	3,684	8%	47,492
BPHL-JACKSONVILLE	13	37,577	7,179	16%	44,769
SACRED HEART HOSPITAL LABORATORY	2	39,845	4,698	11%	44,545
ORLANDO REG MED CENTER CLINICAL LAB	408	38,939	4,926	11%	44,273
DIATHERIX LABORATORIES		35,629	4,924	12%	40,553
MAKO MEDICAL LABORATORIES	1,320	31,100	5,847	15%	38,267
TESTING MATTERS INC		33,367	4,687	12%	38,054
TAMPA GENERAL HOSPITAL	4	35,184	2,688	7%	37,876
JF PATHLABS	33	35,719	1,386	4%	37,138
VIRACOR-EUROFINS LABORATORIES		24,723	8,004	24%	32,727
ARUP LABORATORIES		29,883	2,197	7%	32,080
JACKSON MEMORIAL HOSPITAL CLINICAL LAB	79	25,514	6,147	19%	31,740
BPHL-MIAMI	198	23,454	4,702	17%	28,354
BPHL-TAMPA (SPECTRUM BLVD)	44	21,101	3,433	14%	24,578
AIT LABORATORIES		20,899	2,418	10%	23,317
SHANDS AT THE UNIVERSITY OF FLORIDA	92	21,957	1,150	5%	23,199
ST VINCENT'S MEDICAL CENTER - RIVERSIDE	1	17,325	2,059	11%	19,385
LAKELAND REGIONAL MEDICAL CENTER	40	17,188	1,966	10%	19,194
WALGREENS	9	14,806	2,420	14%	17,235
CAPE CORAL HOSPITAL CLINICAL LABORATORY		14,012	2,572	16%	16,584
BROWARD GENERAL MEDICAL CENTER-CLINICAL LAB	2	12,857	1,804	12%	14,663
SHANDS JACKSONVILLE MEDICAL CENTER INC	31	11,357	1,005	8%	12,393
BAPTIST HOSPITAL OF MIAMI CLINICAL LABORATORY	5	10,253	2,123	17%	12,381
STATLAB_MOBILE		11,576	791	6%	12,367
CLEVELAND CLINIC HOSPITAL LAB	4	10,683	1,077	9%	11,764
BAPTIST MEDICAL CENTER JACKSONVILLE	1	10,892	711	6%	11,604
FLORIDA HOSPITAL - TAMPA	5	10,172	1,008	9%	11,185
ADVENTHEALTH DAYTONA BEACH	17	10,198	743	7%	10,958
Florida_Hospital	10	8,922	1,770	17%	10,702
NAPLES COMMUNITY HOSPITAL	12	9,394	1,066	10%	10,472
SARASOTA MEMORIAL HOSPITAL MAIN LAB	12	8,973	848	9%	9,833

Data in this report are provisional and subject to change.

Reporting lab	Inconclusive	Negative	Positive	Percent positive	Total
ST JOSEPHS HOSPITAL LABORATORY	7	8,656	1,145	12%	9,808
PALMETTO GENERAL HOSPITAL LAB	3	7,322	2,320	24%	9,645
INTEGRATED REGIONAL LABORATORIES LLP		7,451	1,393	16%	8,844
MOUNT SINAI MEDICAL CENTER	5	7,855	956	11%	8,816
SUNPATH MEDICAL DIAGNOSTICS LABORATORY	40	7,015	1,119	14%	8,174
JFK MEDICAL CENTER LAB	1	6,718	1,322	16%	8,041
MILLENNIUM PHYSICIAN GROUP		6,617	1,358	17%	7,975
LABCORP BURLINGTON (ELR)	3	7,611	272	3%	7,886
MORTON PLANT HOSPITAL-ADLER INSTITUTE	7	7,223	601	8%	7,831
SAINT MARY'S MEDICAL CENTER	10	6,636	1,112	14%	7,758
NORTH FLORIDA REGIONAL MEDICAL CENTER		7,086	665	9%	7,751
UNIVERSITY OF MIAMI HOSPITAL	9	6,265	1,422	18%	7,696
NICKLAUS CHILDREN'S HOSPITAL	15	6,161	1,441	19%	7,617
BRANDON REGIONAL HOSPITAL		6,233	1,202	16%	7,435
TALLAHASSEE MEMORIAL HOSPITAL	23	6,780	587	8%	7,390
SOUTH MIAMI HOSPITAL LAB	8	6,293	986	14%	7,287
JUPITER MEDICAL CENTER LAB	31	6,233	938	13%	7,202
ECCO LAB GROUP CO	241	5,274	1,665	23%	7,180
REAL DIAGNOSTICS	77	6,449	465	7%	6,991
WELLINGTON REGIONAL MED CTR LAB	3	5,732	966	14%	6,701
FLORIDA HOSPITAL WATERMAN LABORATORY	13	6,007	484	7%	6,504
INDIAN RIVER MEDICAL CENTER LAB		6,095	383	6%	6,478
MEMORIAL REGIONAL HOSPITAL CLINICAL LABORATORY	7	5,981	472	7%	6,460
LARKIN COMMUNITY HOSPITAL	10	5,147	976	16%	6,133
PANCARE OF FLORIDA INC		5,642	300	5%	5,942
AEGIS SCIENCES CORPORATION	26	5,356	433	7%	5,815
APPLIED INGENUITY DIAGNOSTICS LLC		5,410	329	6%	5,739
BAPTIST HOSPITAL OF MIAMI MOLECULAR DIAGNOSTICS	51	4,770	716	13%	5,537
DELRAY MEDICAL CENTER	2	4,791	640	12%	5,433
MEMORIAL HOSPITAL JACKSONVILLE	8	4,175	1,087	21%	5,270
	0				
HOMESTEAD HOSPITAL CLINICAL LABORATORY	40	4,120	1,144	22%	5,264
ST ANTHONY'S HOSPITAL LAB	10	4,600	622	12%	5,232
ARNOLD PALMER MEDICAL CENTER CLINICAL LAB		4,990	142	3%	5,132
WINTER HAVEN HOSPITAL CLINICAL LABORATORY	1	4,146	773	16%	4,920
OSCEOLA REGIONAL MEDICAL CENTER	1	4,090	826	17%	4,917
WEST KENDALL BAPTIST HOSPITAL LABORATORY	2	3,840	973	20%	4,815
LEESBURG REGIONAL MEDICAL CENTER		4,184	521	11%	4,705
ST JOSEPHS HOSPITAL SOUTH LABORATORY	6	4,001	614	13%	4,621
GOOD SAMARITAN MEDICAL CENTER LAB	1	3,749	777	17%	4,527
MEASE COUNTRYSIDE LAB		3,983	435	10%	4,418
ORANGE PARK MEDICAL CENTER	5	3,401	921	21%	4,327
LAWNWOOD REGIONAL MEDICAL CENTER	1	3,578	696	16%	4,275
BAPTIST MEDICAL CENTER SOUTH		3,909	318	8%	4,227
GULF COAST MEDICAL CENTER MICROLAB		3,127	1,070	25%	4,197

Data in this report are provisional and subject to change.

Reporting lab	Inconclusive	Negative	Positive	Percent positive	Total
QUEST DIAGNOSTICS NICHOLS INSTITUTE - SJC (ELR)	11	3,470	518	13%	3,999
FLORIDA HOSPITAL HEARTLAND MED CTR CLINICAL LAB	1	3,467	351	9%	3,819
WESTSIDE REGIONAL MED CTR	2	3,044	755	20%	3,801
DRS CLACK SPENCER WHITE & MCCORMACK PA D/B/A		3,252	538	14%	3,790
HALIFAX MEDICAL CENTER LAB	10	3,223	538	14%	3,771
BAPTIST HOSPITAL LABORATORY	4	3,158	580	15%	3,742
MANATEE MEMORIAL HOSPITAL		3,316	413	11%	3,729
WEST BOCA MEDICAL CENTER LAB		3,292	411	11%	3,703
WEST FLORIDA HOSPITAL LAB		2,872	821	22%	3,693
FLORIDA HOSPITAL WESLEY CHAPEL	1	3,284	328	9%	3,613
AVENTURA HOSPITAL LAB		2,636	951	27%	3,587
MEMORIAL HOSPITAL WEST LABORATORY SERVICES	10	3,201	368	10%	3,579
BETHESDA HOSPITAL EAST		3,136	440	12%	3,576
LARKIN COMMUNITY HOSPITAL INC DBA CARDIOTROPIC		958	2,611	73%	3,569
Lee Memorial Hospital		2,916	647	18%	3,563
CORAL GABLES HOSPITAL CLINICAL LABORATORY		2,675	877	25%	3,552
MERCY HOSPITAL A CAMPUS OF PLANTATION GEN HOSP LAB	1	2,596	949	27%	3,546
HEALTH PARK MEDICAL CENTER CLINICAL LAB		2,811	715	20%	3,526
NCH NORTH NAPLES HOSPITAL LAB	1	3,102	388	11%	3,491
LARGO MEDICAL CENTER		2,938	470	14%	3,408
DOCTORS HOSPITAL	2	2,681	711	21%	3,394
NORTHWEST MEDICAL CENTER	1	2,564	816	24%	3,381
OAK HILL HOSPITAL		3,017	363	11%	3,380
PALM BEACH GARDENS MEDICAL CTR LAB		3,038	339	10%	3,377
ABL MEDICAL CARE LLC		2,915	450	13%	3,365
NEW YORK STATE ELR - SUNRISE MEDICAL LABORATORIES		3,288	77	2%	3,365
BROWARD HEALTH NORTH CLINICAL LABORATORY		2,878	478	14%	3,356
CORAL SPRINGS MED CTR		2,956	356	11%	3,312
PALMS WEST HOSPITAL LAB	2	2,589	709	21%	3,300
CLEVELAND CLINIC MARTIN SOUTH HOSPITAL		2,994	302	9%	3,296
QUEST DIAGNOSTICS - WEST HILLS	13	3,121	141	4%	3,275
NORTH SHORE MEDICAL CENTER		2,435	725	23%	3,160
FLORIDA HOSPITAL ZEPHYRHILLS		2,868	227	7%	3,095
MOFFITT CANCER CENTER	5	2,959	32	1%	2,996
FLORIDA HOSPITAL FLAGLER	2	2,790	187	6%	2,979
RUTGERS CLINICAL GENOMICS LABORATORY	5	2,825	145	5%	2,975
Capital Regional Medical Ctr		2,381	560	19%	2,941
BLAKE MEDICAL CENTER		2,329	552	19%	2,881
FLORIDA MEDICAL CENTER - A CAMPUS OF NORTH SHORE	2	2,382	475	17%	2,859
THE VILLAGES REGIONAL HOSPITAL		2,632	226	8%	2,858
REGIONAL MEDCIAL CENTER BAYONET POINT	1	2,507	226	8%	2,734
FLORIDA HOSPITAL DELAND	2	2,249	477	17%	2,728
PLANTATION GENERAL HOSPITAL		1,989	727	27%	2,716
BAYFRONT MEDICAL CENTER	10	1,965	716	27%	2,691

Data in this report are provisional and subject to change.

Reporting lab	Inconclusive	Negative	Positive	Percent positive	Total
FLORIDA HOSPITAL OF CARROLLWOOD		2,241	408	15%	2,649
NEMOURS CHILDRENS HOSPITAL		2,568	53	2%	2,621
MARTIN HOSPITAL SOUTH LAB		2,504	91	4%	2,595
NORTHSIDE HOSPITAL AND HEART INSTITUTE		2,171	359	14%	2,530
MEDICAL CENTER OF TRINITY CLINICAL LABORATORY		2,107	393	16%	2,500
MORTON PLANT-MEASE		2,257	181	7%	2,438
OCALA REGIONAL MEDICAL CENTER		2,150	260	11%	2,410
LAKE CITY MEDICAL CENTER		1,852	554	23%	2,406
ST JOSEPHS NORTH HOSPITAL LAB		2,133	269	11%	2,402
IMPERIAL POINT MEDICAL CENTER		2,119	235	10%	2,354
BAPTIST MEDICAL CENTER - BEACHES		2,188	144	6%	2,332
LAKEWOOD RANCH MEDICAL CENTER		2,025	227	10%	2,252
GULF COAST MEDICAL CENTER LAB		1,763	447	20%	2,210
DR. P. PHILLIPS HOSPITAL		2,131	43	2%	2,174
CENTRAL FLORIDA REGIONAL HOSPITAL		1,843	317	15%	2,160
ST LUCIE MEDICAL CENTER		1,704	402	19%	2,106
CARDIOTROPIC LABS		1,544	536	26%	2,080
QUEST DIAGNOSTICS	3	1,776	273	13%	2,052
SOUTH FLORIDA BAPTIST HOSPITAL MICRO	1	1,715	320	16%	2,036
MARTIN MEMORIAL HEALTH SYSTEM LABORATORY		1,880	154	8%	2,034
WESTCHESTER HOSPITAL	12	1,653	330	17%	1,995
POINCIANA MEDICAL CENTER		1,409	562	29%	1,971
MEDCOMP SCIENCES LLC	26	1,225	691	36%	1,942
SOUTH LAKE HOSPITAL CLINICAL LAB		1,865	42	2%	1,907
QUEST DIAGNOSTICS INFECTIOUS DISEASE INC	10	1,395	465	25%	1,870
BAPTIST MEDICAL CENTER - NASSAU		1,754	97	5%	1,851
UNIVERSITY HOSPITAL AND MEDICAL CENTER		1,340	496	27%	1,836
FLORIDA HOSPITAL NORTH PINELLAS	5	1,685	134	7%	1,824
PHYSICIANS REGIONAL MEDICAL CENTER - PINE RIDGE RD		1,445	340	19%	1,785
INFORM DIAGNOSTICS, INC		1,663	73	4%	1,736
WEST PALM HOSPITAL LAB		1,473	256	15%	1,729
WEST MARION COMMUINITY HOSPTIAL LAB		1,557	169	10%	1,726
QUEST NEW ENGLAND	3	1,646	58	3%	1,707
LEON MEDICAL CENTERS LLC		1,272	410	24%	1,682
MEMORIAL HOSPITAL- MIRAMAR	10	1,526	134	8%	1,670
ST PETERSBURG GENERAL HOSPITAL		1,179	443	27%	1,622
SOUTH SEMINOLE HOSPITAL LABORATORY		1,558	63	4%	1,621
MEMORIAL HOSPITAL MICRO		1,426	186	12%	1,612
LEE HEALTH COCONUT POINT CLINICAL LAB	1	1,235	299	19%	1,535
QUEST DIAGNOSTICS LENEXA	9	1,409	117	8%	1,535
OPTEO LABORATORY		1,503	29	2%	1,532
MEASE DUNEDIN HOSPITAL	4	1,375	151	10%	1,530
CITRUS MEMORIAL HOSPITAL LABORATORY		1,467	62	4%	1,529
UHEALTH CORAL GABLES/LENNAR MED CTR		1,423	73	5%	1,496
BAPTIST NORTH EMERGENCY CENTER		1,039	421	29%	1,460
FLORIDA HOSPITAL FISH MEMORIAL		1,204	255	17%	1,459

Data in this report are provisional and subject to change.

Reporting lab	Inconclusive	Negative	Positive	Percent positive	Total
OVIEDO MEDICAL CENTER		1,218	234	16%	1,452
FULGENT DIAGNOSTICS	50	1,271	122	8%	1,443
MEMORIAL HOSPITAL PEMBROKE	3	1,264	173	12%	1,440
FORT WALTON BEACH MEDICAL CENTER		1,257	182	13%	1,439
QUEST DIAGNOSTICS - ATLANTA	1	1,238	198	14%	1,437
HIALEAH HOSPITAL	3	1,043	378	27%	1,424
CLEVELAND CLINIC TRADITION HOSPITAL		1,232	167	12%	1,399
ST VINCENT'S MEDICAL CENTER - SOUTHSIDE		1,307	26	2%	1,333
ALL CHILDREN'S HOSPITAL LAB		1,217	102	8%	1,319
DOCTORS HOSPITAL OF SARASOTA CLINICAL LABORATORY		1,170	145	11%	1,315
PALMS OF PASADENA HOSPITAL		1,104	189	15%	1,293
VISTA CLINICAL		746	533	42%	1,279
CLEVELAND CLINIC MARTIN NORTH HOSPITAL		1,071	166	13%	1,237
RAULERSON HOSPITAL		1,009	203	17%	1,212
LOWER KEYS MEDICAL CENTER		1,102	103	9%	1,205
CLINICORE LABS		1,112	88	7%	1,200
SOUTH BAY HOSPITAL MICRO		948	180	16%	1,128
PUTNAM COMMUNITY MEDICAL CENTER		970	149	13%	1,119
ANNE BATES LEACH EYE HOSPITAL/ ABLEH MICROBIOLOGY LABORATORY		1,074	31	3%	1,105
PHYSICIANS REGIONAL MEDICAL CENTER - COLLIER BLVD	1	825	266	24%	1,092
QUEST DIAGNOSTICS - MIRAMAR	6	302	775	72%	1,083
BARTOW REGIONAL MEDICAL CENTER	1	901	161	15%	1,063
AMERICAN HEALTH ASSOCIATES	5	533	520	49%	1,058
P4 CLINICAL, LLC	14	883	159	15%	1,056
BMCT Molecular Diagnostics Subsection		832	202	20%	1,034
NIGHT LITE PEDIATRICS		738	285	28%	1,023
BIOCERNA LABS	64	694	242	24%	1,000
TWIN CITIES HOSPITAL		917	82	8%	999
BETHESDA HOSPITAL WEST		887	106	11%	993
ADVENTHEALTH OCALA LABORATORY		801	181	18%	982
LMHS		901	75	8%	976
ORLANDO VA MEDICAL CENTER		853	95	10%	948
VIKOR SCIENTIFIC	2	603	341	36%	946
SYNERGY LABORATORIES	2	873	65	7%	940
HIGHLANDS REGIONAL MEDICAL CENTER		763	129	14%	892
LAKESIDE MEDICAL CENTER		586	298	34%	884
FLORIDA HOSPITAL ORLANDO		745	73	9%	818
GULF BREEZE HOSPITAL LAB	1	702	108	13%	811
ST VINCENTS CLAY COUNTY		775	23	3%	798
SACRED HEART-EMERALD COAST		667	125	16%	792
NONA SCIENTIFIC	1	626	122	16%	749
WALGREEN CO	1	645	95	13%	741
ENGLEWOOD COMMUNITY HOSPITAL		676	61	8%	737
ACCESSDX	6	365	349	48%	720
VISTA CLINICAL DIAGNOSTICS		359	349	49%	708
PWN HEALTH	4	480	222	31%	706

Data in this report are provisional and subject to change.

Reporting lab	Inconclusive	Negative	Positive	Percent positive	Total
AVENTUS BIOLABS	1	380	324	46%	705
BAPTIST EMERGENCY CENTER OAKLEAF		575	121	17%	696
BOSTON HEART DIAGNOSTICS CORP		657	31	5%	688
CAPSTONE HEALTHCARE		437	217	33%	654
ACCESS MEDICAL LABORATORIES		244	406	62%	650
MARINERS HOSPITAL		527	79	13%	606
QUEST DIAGNOSTICS WOOD DALE	1	545	56	9%	602
BAPTIST HEALTH EMERGENCY CENTER COUNTRY WALK		489	108	18%	597
UNIVERSITY OF MIAMI HOSPITAL & CLINICS	1	532	50	9%	583
BAPTIST EMERGENCY CENTER CLAY		492	71	13%	563
PATHNOSTICS		49	507	91%	556
PATIENTS CHOICE LABORATORIES		178	365	67%	543
ORLANDO HEALTH		11	516	98%	527
VAMC ORLANDO		296	228	44%	524
NCH HEALTHCARE SYSTEM MICROBIOLOGY LAB		1	521	100%	522
EGLIN AIRFORCE BASE LAB		478	38	7%	516
LAB24 INC			506	100%	506
NONE		245	259	51%	504
HEALTHQUEST ESOTERICS		74	428	85%	502
ADVANCE MEDICAL OF NAPLES			501	100%	501
BARDMOOR LABORATORY	1	405	60	13%	466
LABCORP RTP	1	42	419	91%	462
BIOREFERENCE LABORATORIES		29	429	94%	458
UHEALTH DEERFIELD BEACH/UMSYLVESTER DEERFIELD BEACH LABORATORY	2	420	23	5%	445
LEE MEMORIAL HOSPITAL LAB			443	100%	443
QUEST	3	86	352	80%	441
MARTIN MEMORIAL HEALTH SYSTEMS LABORATORY		407	33	8%	440
AVERO DIAGNOSTICS - IRVING		377	61	14%	438
PANCARE OF FLORIDA, INC			437	100%	437
QUEST DIAGNOSTICS - IRVING	8	257	168	39%	433
TAMPA COMMUNITY HOSPITAL		279	146	34%	425
NCH NORTHEAST		260	144	36%	404
LUMINUS DIAGNOSTICS		292	111	28%	403
SOUTHEAST ALABAMA MEDICAL CENT		366	35	9%	401
QUEST DIAGNOSTICS NICHOLS INSTITUTE	5	351	16	4%	372
AVECINA MEDICAL OAKLEAF		147	223	60%	370
DESOTO MEMORIAL HOSPITAL CLINICAL LABORATORY	2	264	89	25%	355
INFORM DIAGNOSTICS		349	2	1%	351
JACKSON HOSPITAL LAB		310	28	8%	338
NEW YORK STATE ELR - NORTH SHORE LONG ISLAND JEWISH HEALTH		313	23	7%	336
MEMORIAL PEMBROKE 24/7 CARE CENTER		245	89	27%	334
Assurance Scientific Laboratories		255	79	24%	334
CLARITY LABS		276	49	15%	325
MARTIN MEMORIAL LABORATORY AT ST LUCIE WEST		275	46	14%	321
DAVITA LABS		290	26	8%	316
PATIENTS FIRST - MAHAN DRIVE		161	152	49%	313

Data in this report are provisional and subject to change.

Reporting lab	Inconclusive	Negative	Positive	Percent positive	Total
DYNIX DIAGNOSTICS		187	125	40%	312
PHYSICIANS STAT LAB		134	177	57%	311
APPLIED INGENUITY DIAGNOSTICS		281	28	9%	309
NEW YORK STATE ELR - LENCO MEDICAL LABORATORY		287	13	4%	300
NEW YORK STATE ELR - NYU HOSPITALS CENTER CLINICAL LABORATORIES		285	11	4%	296
PATIENT'S FIRST		3	292	99%	295
BIO COLLECTIONS INC	1	151	139	48%	291
LABCORP		44	246	85%	290
JACKSON HOSPITAL CLINICAL LABORATORY		232	57	20%	289
MINUTECLINIC LLC #3703		253	35	12%	288
ECCOLAB GROUP	1	75	205	73%	281
NEW YORK STATE ELR - DEPARTMENT OF CLINICAL LABS		270	4	1%	274
UAB HIGHLANDS LABORATORY		272	2	1%	274
LAB CORP	1	99	158	61%	258
NORTH FLORIDA PEDIATRICS-TALLAHASSEE		218	20	8%	238
HOLY CROSS HOSPITAL LABORATORY			235	100%	235
GENESIS REFERENCE LABORATORIES		1	231	100%	232
MAKO GENOMICS		218	12	5%	230
JAY HOSPITAL CLINICAL LABORATORY		179	48	21%	227
FLO-MEDILAB SERVICES		80	146	65%	226
THERADOC		150	74	33%	224
NCF DIAGNOSTICS & DNA TECHNOLOGIES	10	14	191	89%	215
EXPRESS GENE MOLECULAR DIAGNOSTIC LABORATORY		2	213	99%	215
PATIENTS FIRST LAKE ELLA MEDICAL CENTER PA		134	79	37%	213
MEDSCAN LABORATORY INC		136	76	36%	212
BIOCERNA LLC	8	153	48	23%	209
CORE DIAGNOSTIC LABORATORIES LLC		174	33	16%	207
AVECINA MEDICAL SOUTHSIDE		123	83	40%	206
VAMC WEST PALM LAB		5	196	98%	201
BAPTIST MD ANDERSON CANCER CENTER		196	200	3370	196
ADVENTHEALTH LAB		100	193	100%	193
HENDRY REGIONAL MEDICAL CENTER		2	189	99%	191
MILLENNIUM PATHOLOGY		_	189	100%	189
LABCORP TAMPA	1	17	170	90%	188
FLORIDA LABORATORY ANALYSIS	_	30	152	84%	182
TENNESSEE DOH - NASHVILLE	1	165	15	8%	181
CURATIVE LABS	_	6	175	97%	181
ST CLOUD REGIONAL MEDICAL CENTER		126	53	30%	179
FLAGLER HOSPITAL	4	17	149	88%	179
	4				
UNKNOWN		13	157	92%	170
SUNRISE MEDICAL LIBORATORIES		121	47	28%	168
AVECINA MEDICAL JULINGTON		80	87 6F	52%	167
NITE LITE PEDIATRICS		101	65	39%	166
HOLMES REGIONAL MEDICAL CENTER		3	163	98%	166
MEDARBOR DIAGNOSTICS		1	164	99%	165
PATHGROUP LABS LLC		90	74	45%	164

Data in this report are provisional and subject to change.

Reporting lab	Inconclusive	Negative	Positive	Percent positive	Total
GENESIS MEDICAL LABORATORY MIAMI FL.		78	86	52%	164
NEW YORK STATE ELR - NEW YORK PRESBYTERIAN HOSPITAL CUMC CLINICAL		149	13	8%	162
ORLANDO VETERANS AFFAIRS MEDICAL CENTER		32	127	80%	159
ORLANDO VAMC		79	74	48%	153
SANFORD REFERENCE LAB		148	1	1%	149
SMA SPECIALITY MEDICAL LAB		53	96	64%	149
BAY PINES VAMC CLINICAL LABORATORY		3	145	98%	148
NCH HEALTHCARE BONITA		97	51	34%	148
AKESOGEN		137	11	7%	148
ASCEND CLINICAL		138	4	3%	142
NEW YORK STATE ELR - MOUNT SINAI LABORATORY		133	8	6%	141
JAMES A. HALEY VETERANS MICRO LAB			141	100%	141
FLORIDA HOSPITAL WAUCHULA		70	68	49%	138
BUREAU OF CLINICAL LABORATORIES		116	22	16%	138
LABTECH DIAGNOSTIC		83	55	40%	138
VETERANS AFFAIRS MEDICAL CENTER LAB		1	135	99%	136
NEO GENOMICS - FORT MYERS	1	130	4	3%	135
QUALITOX LABORATORIES		96	38	28%	134
UAB UNIVERSITY OF ALABAMA HOSPITAL LAB		127	5	4%	132
NEW YORK STATE ELR - NEW YORK HOSPITAL LABORATORIES	1	124	6	5%	131
MEMPHIS PATHOLOGY LABORATORY	1	124	5	4%	130
GESSLER CLINIC			130	100%	130
BMHSI-AEL MICROBIOLOGY LABORATORY	2	102	24	19%	128
C.W. BILL YOUNG VA MEDICAL CENTER		4	122	97%	126
MAVERICK LABS		48	73	60%	121
MILLENNIUM PATHOLOGY/MICROBIOLOGY LABORATORY			120	100%	120
LEHIGH REGIONAL MEDICAL CENTER LAB		105	15	13%	120
UNITED CLINICAL LABORATORY LLC		2	117	98%	119
WUESTHOFF REF LABORATORY			117	100%	117
MOLECULAR INFECTIOUS DISEASES		112	3	3%	115
PALM BEACH COUNTY HEALTH DEPT LAB		112	2	2%	114
ASAP LAB LLC		90	23	20%	113
ALLIED HEALTH FORT PIERCE		112			112
INTEGRATED REGIONAL LABORATORIES		99	11	10%	110
ADVENT HEALTH DAYTONA		1	108	99%	109
ACUTIS DIAGNOSTICS	1	87	20	19%	108
NEW YORK STATE ELR - ENZO CLINICAL LABS INC		106	1	1%	107
MEDICAL DIAGNOSTICS LABORATORIES.INC		17	89	84%	106
MILLENNIUM LAB SERVICES			106	100%	106
VAMC BAY PINES		1	104	99%	105
FLORIDA WOMAN CARE LABORATORY LLC		88	16	15%	104
LEON MEDICAL CENTER		1	101	99%	102
SANTA ROSA MEDICAL CENTER		1	101	99%	102
CENTRA CARE		1	101	99%	102
TEMPUS CLINICAL LABORATORY		86	13	13%	99
ROSEN MEDICAL CENTER		88	9	9%	97
MODER MEDIONE VENTER		00	9	3/0	91

Data in this report are provisional and subject to change.

Reporting lab	Inconclusive	Negative	Positive	Percent positive	Total
STEWARD REFERENCE LABORATORY			97	100%	97
FLORIDA HOSPITAL HEARTLAND MED CTR LAKE PLACID		69	28	29%	97
HOLIDAY CVS LLC DBA CVS PHARMACY #5154		92	5	5%	97
CURATIVE LABS INC		12	84	88%	96
SPARROW HEALTHCARE		1	95	99%	96
ST JUDE CHILDREN'S RESEARCH HOSPITAL		84	11	12%	95
IRL MARKET LAB		60	34	36%	94
DIAGNOSTIC SOLUTIONS		3	90	97%	93
UR MEDICINE LABS- CENTRAL LABORATORY		91	2	2%	93
MICROGEN DX		1	91	99%	92
USAFSAM/PHE		23	69	75%	92
PREMIER MEDICAL LABORATORY SERVICES			90	100%	90
ASSOCIATED PATHOLOGISTS, LLC		68	22	24%	90
GENETWORKX		15	72	83%	87
BAPTIST HEALTH SOUTH FLORIDA		4	82	95%	86
CENTRACARE		1	85	99%	86
MARTIN MEMORIAL MEDICAL CENTER LAB		12	71	86%	83
AMERICAN PATHOLOGY PARTNERS		79	1	1%	80
PHAROS HEALTH		6	73	92%	79
LABCORP BURLINGTON (LPP)		21	57	73%	78
AMELIA URGENT CARE		4	73	95%	77
FLORIDA COMMUNITY HEALTH CENTERS INC			72	100%	72
MAYO CLINIC LABS - ROCHESTER MAIN CAMPUS		71	1	1%	72
AVERO DIAGNOSTICS		51	19	27%	70
GARCIA CLINICAL LABORATORY		1	69	99%	70
Highlands Regional Hospital		63	6	9%	69
VAMC LAKE CITY		51	18	26%	69
FAST TRACK URGENT CARE CENTER			68	100%	68
CENTRAL FLORIDA HEALTH CARE		46	21	31%	67
AEL- MEMPHIS		17	50	75%	67
QPS, LLC		66	1	1%	67
REAL DIAGNOSTIC	1	40	26	39%	67
SACRED HEART HOSPITAL ON THE GULF		32	34	52%	66
PACIFIC ANALYTICS			65	100%	65
HOLY CROSS HOSPITAL		1	61	98%	62
DAVITA LABORATORY SERVICES		48	14	23%	62
ADVENTHEALTH CENTRA CARE OVIEDO		21	40	66%	61
HEALTH FIRST-HOLMES REGIONAL			61	100%	61
PRIVA PATH LABS			59	100%	59
ARCPOINT LABS OF WEST PALM BEACH			59	100%	59
HOSPITAL FOR SPECIAL SURGERY		57	1	2%	58
ORLANDO VA PALMS		2	56	97%	58
FINLAY CLINICAL LABORATORY		24	34	59%	58
GENE BY GENE			56	100%	56
NAVY HOSPITAL			55	100%	55
BROWARD HEALTH MEDICAL CENTER		1	53	98%	54

Data in this report are provisional and subject to change.

Reporting lab	Inconclusive	Negative	Positive	Percent positive	Total
BAYFRONT HEALTH BROOKSVILLE			54	100%	54
TOM LEE COMMUNITY HEALTH CENTER		3	50	94%	53
NEW YORK STATE ELR - WADSWORTH HEALTH CENTER		49	3	6%	52
SARASOTA CO. HEALTH DEPT # 58		40	11	22%	51
VAMC GAINESVILLE		2	48	96%	50
P4 DIAGNOSTIX LABORATORY NETWORK		1	48	98%	49
INTEGRITY LABORATORIES			49	100%	49
MILLENIUM PHYSICIANS GROUP			49	100%	49
BAYCARE LAB		1	47	98%	48
CLINICAL REFERENCE LABORATORY		44	4	8%	48
ARTHREX MEDICAL CENTER		28	20	42%	48
MID-FLORIDA PATHOLOGY		25	21	46%	46
H LEE MOFFITT CANCER CENTER MICRO		46			46
VHA PUBLIC HEALTH REFERENCE LABORATORY- PALO ALTO		27	19	41%	46
HURLBURT FIELD CLINIC		23	23	50%	46
NEW YORK STATE ELR - EMPIRECITY LABORATORIES		39	7	15%	46
BAYCARE HEALTH SYSTEM		1	45	98%	46
BIOREFERENCE LABORATORY		1	44	98%	45
DYNAMIC MEDICAL USA			44	100%	44
SOLARIS DIAGNOSTICS		2	40	95%	42
MORTON PLANT HOSPITAL			42	100%	42
SMA MEDICAL LABORATORY		8	34	81%	42
TALLAHASSEE PRIMARY CARE ASSOCIATES		38	4	10%	42
QUEST TAMPA (NEW YORK ELR)		32	9	22%	41
FLORIDA CLINICAL LABORATORY-BIOREFERENCE LABORATORIES		2	39	95%	41
USA HEALTH UNIVERSITY HOSPITAL CLINICAL LABORATORY		40	1	2%	41
DEPARTMENT OF VETERANS AFFAIRS JAMES A. HALEY VETERANS HOSPITAL			40	100%	40
MORTON PLANT HOSPITAL/LAB		1	38	97%	39
EGLIN REGIONAL MEDICAL CENTER		4	35	90%	39
FLORIDA HOSPITAL NEW SMYRNA		4	35	90%	39
FISHERMENS HOSPITAL CLINICAL LAB		37	2	5%	39
PROVIDENCE HOSPITAL LABORATORY		38	1	3%	39
EAST MANATEE FAMILY	1		38	97%	39
AMELIA EXPRESS CARE		2	37	95%	39
ALL CHILDREN'S HOSPITAL/LAB			38	100%	38
RCA LABORATORY SERVICES, LLC		8	30	79%	38
REFUAH HEALTH CENTER LABORATORY		38			38
ARCPOINT LABS - FORT MYERS			37	100%	37
ADVENT HEALTH CENTRA CARE: WATERFORD LAKES		3	34	92%	37
ADVENT HEALTH CENTRA CARE LONGWOOD			36	100%	36
NEW YORK STATE ELR - KALEIDA HEALTH CENTER FOR LABORATORY		32	4	11%	36
EXACT SCIENCES LABORATORIES		35			35
IRL		4	31	89%	35
ST. CLOUD MEDICAL GROUP		35			35
FULGENT GENETICS	1	17	16	47%	34
LAB CORP RTP	1	2	31	91%	34
	_	2)I	J 1/0	34

Data in this report are provisional and subject to change.

Reporting lab	Inconclusive	Negative	Positive	Percent positive	Total
325TH MEDICAL GROUP			34	100%	34
BAYFRONT HEALTH ER PINELLAS PARK		17	17	50%	34
NEW YORK STATE ELR - MONTEFIORE MEDICAL CENTER LABORATORIES - MOSES		26	7	21%	33
GENPATH			33	100%	33
VA MEDICAL CENTER		7	26	79%	33
AMERICAN RESEARCH LABS		1	32	97%	33
DESOTO MEMORIAL HOSPITAL LAB			33	100%	33
NEW PLANT CITY FAMILY CARE		11	22	67%	33
LAB CORP TAMPA			33	100%	33
CAREMOUNT MEDICAL - PATHOLOGY		33			33
AVELLINO LAB USA, INC		30	2	6%	32
QUEST DIAGNOSTICS-N ST PETERSBURG-5TH			32	100%	32
GULF COAST MOLECULAR LABORATORIES		13	19	59%	32
ALLSOUTH URGENT CARE			31	100%	31
LABCORP BIRMINGHAM		4	27	87%	31
QUEST DIAGNOSTICS-VERO BEACH-37TH ST		31			31
SEBASTIAN RIVER MEDICAL CENTER		8	23	74%	31
NAVAL HOSPITAL - JACKSONVILLE		1	30	97%	31
BioReference Laboratories, Inc		21	10	32%	31
MEDICAL DIAGNOSTIC LAB		1	30	97%	31
UNKNOWN - BAD FACILITY CODE		2	28	93%	30
MACDILL AFB HOSPITAL		24	6	20%	30
FAWCETT MEMORIAL HOSPITAL-LAB		1	29	97%	30
EXPERTUS LABORATORIES INC		9	21	70%	30
HUNTSVILLE HOSPITAL LABORATORY		22	7	24%	29
P4CLINICAL P4CLINICAL	3	2	24	83%	29
CLINICAL RESEARCH SEQUENCING PLATFORM			29	100%	29
MOBILE INFIRMARY MED CENTER PATH LAB		27	2	7%	29
HEALTH FIRST-PALM BAY			28	100%	28
ST VINCENT'S BIRMINGHAM LABORATORY		28			28
QUEST DIAGNOSTIC INC	1	3	24	86%	28
SOUTH LAKE HOSPITAL		1	27	96%	28
NIGHT LITE PEDIATRICS URGENT CARE		3	25	89%	28
TAMPA GENERAL HOSPITAL CLINICAL LAB			27	100%	27
FINLAY CLINICAL LABORATORY INC		26	1	4%	27
TRADITION MEDICAL CENTER LABORATORY		7	20	74%	27
LABFIRST - DEPARTMENT OF PATHOLOGY		26	1	4%	27
ACCU REFERENCE MEDICAL LAB			26	100%	26
SUNCOAST LABS			26	100%	26
CAPITAL REGIONAL MEDICAL CENTER		1	25	96%	26
ST JOSEPHS CHILDRENS OUTREACH			26	100%	26
SHORELINE PHYSICIAN GROUP			26	100%	26
INTERLAB		1	25	96%	26
NEW YORK STATE ELR - WHITE PLAINS HOSPTIAL CENTER LAB		26			26
CDC		17	9	35%	26
SANFORD LABORATORIES		24	1	4%	25

Data in this report are provisional and subject to change.

Reporting lab	Inconclusive	Negative	Positive	Percent positive	Total
Quest Diag Unspecifd		4	21	84%	25
LABORATORY CORP OF AMERICA	1	5	19	76%	25
QUEST DIAGNOSTICS NICHOLS INSTITUTE- LPP		3	22	88%	25
QDX PATHOLOGY SERVICES		14	10	42%	24
ST. JOSEPH HOSPITAL LAB			24	100%	24
GENESIS LABORATORY MANAGEMENT			24	100%	24
MY CLINICAL LAB			24	100%	24
ORLANDO REGIONAL MEDICAL CENTER		1	23	96%	24
UNITED CLINICAL LABS			24	100%	24
NEW YORK STATE ELR - STONY BROOK UNIVERSITY MEDICAL CENTER		21	3	13%	24
LABORATORY DYNAMICS		20	3	13%	23
SCIONLAB SERVICES LLC		19	4	17%	23
JACKSON MEMORIAL HOSPITAL		1	22	96%	23
CAPE CANAVERAL HOSPITAL			23	100%	23
MIAMI VAMC			23	100%	23
CHILDREN'S HOSPITAL OF ALABAMA		23			23
NXGEN MDX		18	5	22%	23
BAYFRONT		21	2	9%	23
MACDILL AIRFORCE BASE MICRO		20	3	13%	23
PENNSYLVANIA DEPT OF HEALTH		19	3	14%	22
ST. ANTHONY'S HOSPITAL			22	100%	22
HEALTHLINK DIAGNOSTIC LABORATORIES		1	21	95%	22
NEW YORK STATE ELR - NEWYORK-PRESBYTERIAN/QUEENS DIAGNOSTIC		21	1	5%	22
LAB PLUS, LLC AT SAINT THOMAS WEST HOSPITAL		14	8	36%	22
QUEST DIAGNOSTICS INC.			22	100%	22
GRAVITY DIAGNOSTICS		14	8	36%	22
US BIOTEK LABORATORIES			22	100%	22
NEW YORK STATE ELR - CATHOLIC HEALTH SYSTEM DEPT LABORATORY		22			22
AURORA DIAGNOSTICS BERNHARDT LABORATORIES PATHOLOGY SERVICE		22			22
NEW YORK STATE ELR - QUEST DIAGNOSTICS NICHOLS		19	2	10%	21
POPLAR HEALTHCARE PLLC	1	10	10	48%	21
PATRICK AIR FORCE BASE		1	20	95%	21
LAB			21	100%	21
LABORATORY SPECIALISTS OF MICHIGAN			21	100%	21
ASSOCIATED CLINICAL LABORATORIES		20	1	5%	21
BROWARD HEALTH CORAL SPRINGS EPIDEMIOLOGY DEPT			20	100%	20
ST. MARY'S MEDICAL CENTER LAB			20	100%	20
ST. CLOUD HOSPITAL		20			20
ASSOCIATED PATHOLOGISTS		16	4	20%	20
SMA SPECIALTY MEDICAL LAB			20	100%	20
MIAMI BEACH COMMUNITY HEALTH CENTER			20	100%	20
VA		15	4	21%	19
INTEGRATED REGIONAL LABORATORIES - LARGO			19	100%	19
ADVENT HEALTH FISH MEMORIAL		2	17	89%	19
MED HEALTH SERVICES		18	1	5%	19
KENDALL REGIONAL MEDICAL CENTER LAB			19	100%	19

Data in this report are provisional and subject to change.

Reporting lab	Inconclusive	Negative	Positive	Percent positive	Total
DOCTOR'S MEMORIAL HOSPITAL		2	17	89%	19
PALO ALTO VA MEDICAL CENTER		1	17	94%	18
INTERCOASTAL MEDICAL GROUP			18	100%	18
PALM BAY HOSPITAL		1	17	94%	18
STONE WASH CLINICAL LABORATORIES		2	16	89%	18
UNIVERSITY HEALTH SYSTEM INC		16	2	11%	18
CORE DIAGNOSTIC LABORATORIES			18	100%	18
MED ARBOR			18	100%	18
PATHGROUP LABS			18	100%	18
CITRUS MEMORIAL HEALTH SYSTEM LAB		1	17	94%	18
NEW YORK STATE ELR - UNIVERSITY HOSPITAL, STONY BROOK SOUTHAMPTON		17			17
PARRISH MEDICAL CENTER		1	16	94%	17
ARCPOINT LABS OF TAMPA		1	16	94%	17
RDX BIOSCIENCE,			17	100%	17
MIAMI VA HEALTHCARE SYSTEM			17	100%	17
EMERGENCY PHYSICIANS MEDICAL CENTER			17	100%	17
CAYUGA MEDICAL CENTER AT ITHACA		15	2	12%	17
VIERA HOSPITAL			17	100%	17
ARUP		4	13	76%	17
WATSON CLINIC LLP SOUTH			17	100%	17
FIRST CHOICE URGENT CARE			17	100%	17
CLEVELAND CLINIC FOUNDATION		9	8	47%	17
TGH		1	15	94%	16
NEW YORK STATE ELR - BROOKDALE UNIVERSITY HOSPITAL		16			16
DOCTORS MEMORIAL HOSPITAL		8	8	50%	16
MADISON CORE LABORATORIES		15	1	6%	16
SMA LAB		3	13	81%	16
LABCORP INC		2	13	87%	15
CENTRA CARE CONWAY			15	100%	15
NEW YORK STATE ELR - WESTCHESTER MEDICAL CENTER		15			15
FLORIDA DEPARTMENT OF HEALTH		10	5	33%	15
PRIDE DIAGNOSTICS		13	2	13%	15
GRAVITY DIAGNOSTICS, LLC		6	9	60%	15
NEW YORK STATE ELR - WILSON MEMORIAL REGIONAL MEDICAL CENTER		14	1	7%	15
IPSUM DIAGNOSTICS			15	100%	15
QUEST DIAGNOSTICS INCORPORATED			15	100%	15
QUESTDIAGNOSTICS INCORPORATED		1	14	93%	15
PHYSICIANS REGIONAL HEALTHCARE SYSTEM			15	100%	15
JEFFERY WEINZWEIG			15	100%	15
SEVEN RIVERS REGIONAL MEDICAL CENTER		4	11	73%	15
DIATHERIX		13	2	13%	15
GENESIS DIAGNOSTICS			15	100%	15
QUEST DIAGNOSTICS NICHOLS INSTITUTE - SJC (LPP)		10	5	33%	15
FLORIDA MEDICAL CLINIC		1	14	93%	15
LECONTE MEDICAL CENTER LAB		12	3	20%	15
SUNTREE INTERNAL MEDICINE		14			14

Data in this report are provisional and subject to change.

Reporting lab	Inconclusive	Negative	Positive	Percent positive	Total
GOLDEN GATE FAMILY CLINIC			14	100%	14
NEW YORK STATE ELR - ROCHESTER GENERAL HOSPITAL LABORATORY		13	1	7%	14
BIO REFERNCE LABORATORIES		3	11	79%	14
OUT OF STATE		14			14
PARK WEST MEDICAL CENTER		13	1	7%	14
TIDE LABORATORIES		4	10	71%	14
MOLECULAR TESTING LABS			14	100%	14
MILLENNIUM PHYSICIAN GROUP LCC			14	100%	14
HEALTH CENTRAL HOSPITAL			14	100%	14
BAPTIST SOUTH MEDICAL CENTER		2	11	85%	13
ST FRANCIS HOSPITAL		10	3	23%	13
VAMC			13	100%	13
XERA MED RESEARCH			13	100%	13
ST. JOSEPHS HOSPITAL			13	100%	13
VENICE REGIONAL MEDICAL LAB SERVICES			13	100%	13
DIAGNOSTIC LABORATORY OF OKLAHOMA		13			13
NEW YORK STATE ELR - QUEST DIAGNOSTICS INCORPORATED		10	3	23%	13
NORTH SHORE UNIVERSITY HOSPITAL LABORATORY		12	1	8%	13
SOUTHEAST FAMILY HEALTHCARE CENTER			13	100%	13
JACKSON HEALTH SYSTEM			13	100%	13
MEDCOMP SCIENCES			13	100%	13
BAY MEDICAL CENTER SACRED HEART HEALTH SYSTEM			12	100%	12
CBS LABORATORY		1	11	92%	12
NORTH OKALOOSA MEDICAL CENTER			12	100%	12
WHITE WILSON MEDICAL CENTER CLINIC			12	100%	12
TOTAL RENAL LABORATORIES INC		7	5	42%	12
ADVANCED URGENT CARE		10	2	17%	12
BROWARD DIALYSIS			12	100%	12
WUESTHOFF MEDICAL CENTER-MELBOURNE			12	100%	12
REDITUS LABORATORIES			12	100%	12
DEPARTMENT OF VETERANS AFFAIRS MEDICAL CENTER			12	100%	12
SELECT LABORATORIES MARION COUNTY, LLC.			12	100%	12
FLORIDA DEPT OF HEALTH		4	8	67%	12
TEN HEALTHCARE		2	10	83%	12
DOH		1	11	92%	12
NEW YORK STATE ELR - BRONX LEBANON HOSPITAL-MEDICAL CENTER		11	1	8%	12
PROTEUS MOLECULAR AND CLINICAL LAB		8	4	33%	12
NEW YORK STATE ELR - LENOX HILL HOSPITAL		11	1	8%	12
CLARITY LAB SOLUTIONS		3	9	75%	12
BIO-REFERENCE LABORATORIES			12	100%	12
HEALTH FIRST-VIERA HOSPITAL			11	100%	11
UVMMC MICROBIOLOGY		11			11
POARCH BANC CREEK INDIANS TRIBAL HEALTH DEPARTMENT			11	100%	11
NIGHT LITE PEDIATRICS WINTER GARDEN		7	4	36%	11
SUNQUEST		2	9	82%	11
INDIAN RIVER MEDICAL CENTER		11			11

Data in this report are provisional and subject to change.

Reporting lab	Inconclusive	Negative	Positive	Percent positive	Total
LABCORP - CLEARWATER		3	8	73%	11
FLORIDA COMMUNITY HEALTH CENTER OF ST. LUCIE			11	100%	11
MOFFFITT CANCER CENTER		9	2	18%	11
AMERICAN ESOTERIC LABORATORIES			11	100%	11
DELRAY MEDICAL CENTER LAB			11	100%	11
ESCAMBIA COMMUNITY CLINIC			11	100%	11
BAPTIST CLAY			11	100%	11
LAB INTERMARKET FACILITY LAB			11	100%	11
PARKWEST MEDICAL CENTER		9	1	10%	10
SELECT REFERENCE LABORATORIES, LLC			10	100%	10
MEDICAL LABORATORY DIAGNOSTICS			10	100%	10
QUEST INFECTIOUS DISEASE	1	5	4	40%	10
BAYCARE OUTREACH LABORATORY SERVICES		1	9	90%	10
LAKE BALDWIN CBOC		9	1	10%	10
LABCORP - MIAMI		4	6	60%	10
NEW JERSEY DEPARTMENT OF HEALTH COMMUNICABLE DISEASE SERVICE		3	7	70%	10
VENICE REGIONAL MEDICAL CENTER			10	100%	10
UPMC CHAUTAUQUA AT WCA LABORATORY		10			10
BROWARD HEALTH CARE			10	100%	10
HEALTH FIRST CAPE CANAVERAL HOSPITAL			10	100%	10
FLORIDA HOSPITAL LABS			9	100%	9
NEW YORK STATE ELR - GOOD SAMARITAN HOSPITAL LABORATORY		9			9
NEW YORK STATE ELR - CATHOLIC HEALTH SERVICES REGIONAL LABORATORY		7	2	22%	9
WESTPAC LABS			9	100%	9
PRECISION HEALTH SOLUTIONS LAB			9	100%	9
EAST ALABAMA MEDICAL CENTER LABORATORY		6	3	33%	9
MICHIGAN DEPARTMENT OF HEALTH AND HUMAN SERVICES			9	100%	9
CORE LABORATORY		1	8	89%	9
PERSONALIZED GENETIC TESTING			9	100%	9
BAYFRONT HEALTH SPRING HILL			9	100%	9
HUNTINGTON HOSPITAL LABORATORY		8	1	11%	9
BAY CARE OCCUPATIONAL CLINIC			9	100%	9
JACKSON NORTH MEDICAL CENTER		1	8	89%	9
NEXT MOLECULAR ANALYTICS			9	100%	9
LEON CHD		9			9
MINUTE CLINIC INCORPORATE		8	1	11%	9
BAYA URGENT CARE			9	100%	9
CENTRA CARE - SAND LAKE			8	100%	8
SPORTS DRUG TESTING LABORATORY			8	100%	8
ST MARY'S MEDICAL CENTER		1	7	88%	8
GENEUS DIAGNOSTICS			8	100%	8
ST JOSEPH'S HEALTHLINE		1	7	88%	8
ADVENTHEALTH PALM COAST			8	100%	8
ADVENT HEALTH SEBRING			8	100%	8
LABCORP OF AMERICA		2	6	75%	8
Diatherix Laboratories, LLC		2	6	75%	8

Data in this report are provisional and subject to change.

Reporting lab	Inconclusive	Negative	Positive	Percent positive	Total
TYNDALL AFB			8	100%	8
DEVANSH LAB WERKS INC		6	2	25%	8
BOND CLINIC			8	100%	8
NEW YORK STATE ELR - SARATOGA HOSPITAL LABORATORY		8			8
FAST TRACK URGENT CARE CENTER - CARROLLWOOD			8	100%	8
NEW YORK STATE ELR - LOURDES HOSPITAL INC		8			8
INTEGRITY LABORATORIES, LLC		5	3	38%	8
DOCTOR'S IN HOUSE LAB			8	100%	8
ST JOSEPHS HOSPITAL			8	100%	8
MAYO CLINIC DEPT OF LAB MED PATHOLOGY			8	100%	8
NORTH FLORIDA/SOUTH GEORGA VETERANS HEALTH SYSTEM			8	100%	8
NEW YORK STATE ELR - NORTH CENTRAL BRONX HOSP		7	1	13%	8
NORTH CAROLINA DEPARTMENT OF HEALTH & HUMAN SERVICES			8	100%	8
NEW YORK STATE ELR - JAMES J PETERS VA MEDICAL CENTER		6	2	25%	8
CONSOLIDATED LAB SERVICES		8			8
UMHC/SYLVESTER AT KENDALL		1	7	88%	8
ST VINCENTS MEDICAL CENTER RIVERSIDE NURSING			8	100%	8
THE COMMONWEALTH OF MASSACHUSETTS			8	100%	8
STATE LAB		1	7	88%	8
NORTHWELL HEALTH PLAINVIEW HOSPITAL LABORATORY		5	2	29%	7
UNIVERSITY HOSPITAL - STONY BROOK EASTERN		7			7
WOLFSON CHILDREN'S HOSPITAL			7	100%	7
ST CATHERINE OF SIENA HOSPITAL		7			7
NEW YORK STATE ELR - ST PETER'S BENDER LABORATORY		7			7
LAKE CITY VETERANS HOSPITAL			7	100%	7
TRUGENX			7	100%	7
ORMOND BEACH CENTRA CARE			7	100%	7
NEW YORK STATE ELR - ERIE COUNTY MEDICAL CTR CLINICAL LABS		7			7
PROMEDICA LABORITORIES		7			7
PRATTVILLE BAPTIST HOSPITAL		6	1	14%	7
WATSON CLINIC LLP MAIN			7	100%	7
LONGLEAF DIAGNOSTIC LABORATORIES		2	5	71%	7
NEW YORK STATE ELR - VASSAR BROTHERS MEDICAL CENTER LABORATORY		7			7
NO NAME		5	2	29%	7
NORTH BAY HOSPITAL			7	100%	7
BAYONET POINT MEDICAL CENTER			7	100%	7
BAY PINES VA		1	6	86%	7
FLORIDA DEPARTMENT OF HEALTH IN LAKE COUNTY		3	4	57%	7
BOCA BIOLISTICS REFERENCE LABORATORY			7	100%	7
ROCKLEDGE			7	100%	7
BIOFIRE			7	100%	7
ADVENT HEALTH -TAMPA			7	100%	7
SOUTHEAST ALABAMA MEDICAL CENTER			7	100%	7
CLINICAL PATHOLOGY LABORATORIES, INC.			7	100%	7
AMERICAN HEALTH ASSOCIATES OF TAMPA			7	100%	7
X-GENE MOLECULAR LABS		1	6	86%	7

Data in this report are provisional and subject to change.

Reporting lab	Inconclusive	Negative	Positive	Percent positive	Total
SYLVESTER AT PLANTATION LABORATORY		6	1	14%	7
BAYCARE LABORATORIES			7	100%	7
HIGHLANDS MEDICAL CENTER		7			7
DYNAMIC DNA LAB			7	100%	7
BAYFRONT HEALTH PORT CHARLOTTE			7	100%	7
BLOCK, NATION, CHASE, AND SMOLEN FAMILY MEDICINE		3	4	57%	7
LEE COUNTY HEALTH DEPARTMENT		4	2	33%	6
CONNECTICUT DEPARTMENT OF HEALTH		5	1	17%	6
NEW YORK PRESBYTERIAN - ALLEN HOSPITAL		6			6
NEW YORK STATE ELR - JAMAICA HOSPITAL MEDICAL CENTER		6			6
ADVENTHEALTH CENTRA CARE ORMOND BEACH			6	100%	6
XPRESS WELLNESS URGENT CARE			6	100%	6
ST ELIZABETH MEDICAL CENTER LABORATORY		6			6
TRUE HEALTH DIAGNOSTICS		1	5	83%	6
FLORIDA DEPARTMENT OF HEALTH IN HILLSBOROUGH COUNTY			6	100%	6
SOUTH SEMINOLE HOSPITAL		1	5	83%	6
PENSACOLA PEDIATRICS			6	100%	6
LEE MEMORIAL LAB GULF COAST			6	100%	6
SACRED HEART HEALTH SYSTEM			6	100%	6
LABCORP NEW PORT RICHEY			6	100%	6
FLORIDA WOMAN CARE LABORATORY			6	100%	6
PECONIC BAY MEDICAL CENTER LABORATORY		5	1	17%	6
CREATIVE TESTING SOLUTIONS			6	100%	6
SHELBY COUNTY HEALTH CARE CORPORATION		4	2	33%	6
CANTON-POTSDAM HOSPITAL LABORATORY		6			6
THE CENTER FOR URGENT CARE		3	3	50%	6
CLEVELAND CLINIC			6	100%	6
MICHIGAN DEPARTMENT OF COMMUNITY HEALTH		1	5	83%	6
CENTRA CARE - WATERFORD LAKES			6	100%	6
ST VINCENT'S EAST LABORATORY		6			6
ARCHBOLD MEMORIAL HOSPITAL/LAB		3	3	50%	6
PATHOGENIUS LABORATORIES		2	4	67%	6
ADVENT HEALTH CENTRA CARE		1	5	83%	6
FLORIDA CLINICAL LAB			6	100%	6
WUESTHOFF MEMORIAL HOSPITAL			6	100%	6
ST. JOSEPH'S HOSPITAL LAB			6	100%	6
ST JOSEPH HOSPITAL		5	1	17%	6
HEALTHMARK REGIONAL HOSPITAL LAB		2	4	67%	6
LEHIGH VALLEY HOSPITAL		3	2	40%	5
LAWTON CHILES HEALTH CENTER			5	100%	5
ARNOT OGDEN MEDICAL CENTER LABORATORY		5			5
UNKNOWN LAB			5	100%	5
NORTH FLORIDA PEDIATRICS		1	4	80%	5
ADVENTHEALTH CENTRA CARE SANFORD		1	4	80%	5
			7		9
BIOTECH			5	100%	5

Data in this report are provisional and subject to change.

Reporting lab	Inconclusive	Negative	Positive	Percent positive	Total
NORTH FLORIDA PEDIATRICS-LAKE CITY			5	100%	5
BROOKWOOD BAPTIST MEDICAL CENTER		5			5
CHEMISYS LABORATORIES			5	100%	5
CHILDREN'S HOSPITAL OF PHILADELPHIA		5			5
NEW YORK STATE ELR - LABORATORY ALLIANCE OF CENTRAL NEW		5			5
SPECIALITY LABORATORIES,INC		4	1	20%	5
XRL SXF REF LAB		5			5
ACH			5	100%	5
UPMC HEALTH SYSTEM		4	1	20%	5
MINUTECLINIC DIAGNOSTIC OF RHODE ISLAND, LLC #729		4	1	20%	5
FLOWERS HOSPITAL		1	4	80%	5
FRANCES WARDE MEDICAL LABORATORY		2	3	60%	5
MONTEFIORE NEW ROCHELLE HOSPITAL		5			5
NEW YORK STATE ELR - HUDSON VALLEY HOSPITAL CENTER LABORATORY		4	1	20%	5
NORTHWEST FLORIDA COMMUNITY HOSPITAL		1	4	80%	5
NEW YORK STATE ELR - SOUTHSIDE HOSPITAL NORTHWELL HEALTH LABORATORY		4	1	20%	5
Cleveland Clinic Laboratories		1	4	80%	5
BROWARD COUNTY HEALTH DEPT.			5	100%	5
BOCA RATON REGIONAL HOSPITAL LAB			5	100%	5
JFK MEDICAL CENTER NORTH LAB			5	100%	5
LABCORP BURLINGTON CYTO		4	1	20%	5
AMELIA MEDICAL CARE			5	100%	5
LABCORP - NAPLES			5	100%	5
TAMIAMI LAB MILLENNIUM			5	100%	5
STATEN ISLAND UNIVERSITY HOSPITAL-POUCH		5			5
MAGNOLIA DIAGNOSTIC			5	100%	5
ST ANTHONY NORTH			5	100%	5
THE VILLAGES CLINICAL LAB		4	1	20%	5
PALM BEACH PATHOLOGY		4	1	20%	5
DOH JACKSONVILLE CENTRAL LABORATORY		3	2	40%	5
DCH REGIONAL MEDICAL CENTER LABORATORY		4			4
DOH-WEST PALM BEACH BRANCH LABORATORY			4	100%	4
DALE MEDICAL CENTER		2	2	50%	4
LINCOLN MEDICAL AND MENTAL HEALTH CENTER		4			4
GENUS DIAGNOSTICS			4	100%	4
MERCY HOSPITAL MIAMI LAB			4	100%	4
OUEST DIAGNOSTIC INC TECHINICAL			4	100%	4
COMMUNITY HEALTH OF SOUTH FLORIDA			4	100%	4
DTR LABS		3	1	25%	4
COLORADO DEPARTMENT OF PUBLIC HEALTH AND ENVIRONMENT			4	100%	4
INTERNAL LAB		3	1	25%	4
PRECISION LABS LLC		1	3	75%	4
SUNCOAST COMMUNITY HEALTH CENTERS PEDIATRICS			4	100%	4
OKLAHOMA STATE UNIVERSITY DIAGNOSTIC LAB			4	100%	4
MANATEE PEDIATRICS			4	100%	4
ADVENT HEALTH CENTRA CARE PALM COAST			4	100%	4
ADVENT HEALTH CENTRA CARE FALIN COAST			4	100%	4

Data in this report are provisional and subject to change.

Reporting lab	Inconclusive	Negative	Positive	Percent positive	Total
QUEST DIAGNOSTICS- MELBOURNE			4	100%	4
BAY CARE			4	100%	4
ILLINOIS DEPT OF PUBLIC HEALTH LAB - SPRINGFIELD			4	100%	4
INTERMARKET FACILITY			4	100%	4
NEW YORK STATE ELR - BROOKLYN HOSPITAL CENTER DOWNTOWN CAMPUS		4			4
FINLAY C. LABORATORY		3	1	25%	4
COVENIENT CARE MEDICAL CLINIC			4	100%	4
MISSOURI DEPARTMENT OF HEALTH AND SENIOR SERVICES			4	100%	4
MEDLOGIC, LLC		1	3	75%	4
METROPOLITAN HOSPITAL CENTER		4			4
SOUTHWESTERN REGIONAL MEDICAL CENTER - TULSA		4			4
EXPRESS TESTING-ONE			4	100%	4
LAB CORP OF AMERICA		1	3	75%	4
LABORATORY OF FLORIDA			4	100%	4
BEAUMONT LABORATORY			4	100%	4
KEY PRIMARY CASE			4	100%	4
DAVITA LABORATORY		4			4
PEDIATRIC HEALTH CARE ALLIANCE			4	100%	4
THOMAS JEFFERSON UNIVERSITY HOSPITAL		4			4
MAYO CLINIC LABS - ROCHESTER SUPERIOR DRIVE			4	100%	4
WINTER HAVEN HOSPITAL			4	100%	4
STATEN ISLAND UNIVERSITY HOSPITAL SEGUINE AVE		4			4
LAKELAND REGIONAL HEALTH			4	100%	4
PHYSICIANS STAT			3	100%	3
JOE DIMAGGIO CHILDREN'S HOSPITAL		1	2	67%	3
DORAL URGENT CARE			3	100%	3
FAMILY HEALTH CENTERS OF SWF LABS			3	100%	3
LEE MEMORIAL HEALTH PARK LAB			3	100%	3
GULF COAST MEDICAL GROUP			3	100%	3
SAMARITAN MEDICAL CENTER		3			3
ST LUKES HOSPITAL LABORATORY		2	1	33%	3
BRANCH MEDICAL CLINIC			3	100%	3
BAPTIST MEDICAL CENTER EAST		2	1	33%	3
VA OUTPATIENT			3	100%	3
FISHERMEN'S HOSPITAL			3	100%	3
LABCORP DIAGNOSTICS-MIAMI		2	1	33%	3
MARINER'S HOSPITAL			3	100%	3
ILLINOIS DEPARTMENT OF PUBLIC HEALTH			3	100%	3
MHHS All Lab Subsection		3			3
WAKEMED		1	2	67%	3
METHODIST MEDICAL CENTER		2	1	33%	3
ST. MARYS MEDICAL CENTER			3	100%	3
OPTUM LABS LLC			3	100%	3
TIMBER RIDGE LABORATORY			3	100%	3
KEY WEST URGENT CARE, INC		3			3
TAMPA GENERAL HOSPITAL LABORATORY			3	100%	3

Data in this report are provisional and subject to change.

Reporting lab	Inconclusive	Negative	Positive	Percent positive	Total
LAKE WALES MEDICAL CENTER INC			3	100%	3
NORTH BROWARD HOSPITAL DISTRICT HEALTHCARE FOR THE HOMELESS			3	100%	3
NEWYORK-PRESBYTERIAN/ LAWRENCE HOSPITAL LABORATORY		3			3
ABBOTT			3	100%	3
ASCENSION ST. VINCENT'S PRIMARY CARE			3	100%	3
CLINICORE			3	100%	3
EMERGENCY MEDICAL CENTER			3	100%	3
NORTH NAPLES HOSPITAL RESPIRATORY THERAPY DEPARTMENT			3	100%	3
STATEN ISLAND UNIVERSITY HOSPITAL		3			3
DOCTORS MEMORIAL FAMILY MEDICINE			3	100%	3
MOLECULAR DIAGNOSTICS			3	100%	3
JACKSON SOUTH COMMUNITY HOSPITAL LAB			3	100%	3
VIRTUA VOORHEES HOSPITAL		3			3
PINELLAS COUNTY HEALTH DEPARTMENT		2	1	33%	3
PATHGROUP			3	100%	3
INDIAN RIVER CHD VERO BEACH		2	1	33%	3
BOZEMAN HEALTH DEACONESS HOSPITAL		3			3
Covance Central Laboratory			3	100%	3
DOH-TAMPA BRANCH LABORATORY (MLK BLVD)			3	100%	3
VIRGINIA DIVISION OF CONSOLIDATED LABORATORIES			3	100%	3
NEW YORK STATE ELR - ORANGE REGIONAL MEDICAL CENTER LABORATORY		3			3
NEW YORK STATE ELR - JACOBI MEDICAL CENTER		3			3
PUBLIC HEALTH LAB		3			3
MONTEFIORE ST LUKE'S CORNWALL HOSPITAL		2	1	33%	3
MIDWAY SPECIALTY CARE CENTER			3	100%	3
MIAMI CANCER INSTITUTE			3	100%	3
MAYO MEDICAL LABORATORIES		2	1	33%	3
BAYCARE MEDICAL GROUP INC			3	100%	3
NADAL PEDIATRICS - VICTORIA STREET (3385)			3	100%	3
QUEST DIAGNOSTIC			3	100%	3
AVELLINO LAB USA INC		3			3
PALMS WEST HOSPITAL			3	100%	3
NORTHSHORE UNIVERSITY HEALTHSYSTEM EVANSTON HOSPITAL LAB			3	100%	3
BARONESS ERLANGER HOSPITAL		3			3
NEW YORK STATE ELR - SAMARITAN HOSPITAL LABORATORY		3			3
NICHOLS INSTITUTE QUEST DIAGNOSTICS		2	1	33%	3
CENTRAL FLORIDA HEALTH CARE INC			3	100%	3
COMMUNITY HEALTH NORTHWEST FLORIDA			3	100%	3
BAYCARE OUTREACH LABORATORY HOSPITAL			3	100%	3
PENNSYLVANIA DEPARTMENT OF HEALTH BUREAU OF LABORATORIES			3	100%	3
WESLEY CHAPEL INTERNAL MEDICINE AND PEDIATRICS			3	100%	3
BAYFRONT HEALTH PUNTA GORDA			2	100%	2
UNIVERSITY HOSPITAL			2	100%	2
UK HEALTHCARE			2	100%	2
LABCORP RARITAN		2			2
NAPHCARE, INC.			2	100%	2

Data in this report are provisional and subject to change.

Reporting lab	Inconclusive	Negative	Positive	Percent positive	Total
NEW YORK STATE ELR - COLUMBIA MEMORIAL HOSPITAL LABORATORY		2			2
GALEN BAYLOR EXTENSION		2			2
MONTANA PUBLIC HEALTH LAB			2	100%	2
NEW YORK STATE ELR - NEW YORK CITY DEPARTMENT OF HEALTH & MENTAL		2			2
Cleveland Clinic Weston			2	100%	2
DEACONESS HOSPITAL			2	100%	2
AMEERAH LABS			2	100%	2
BETH ISRAEL DEACONESS MEDICAL CENTER			2	100%	2
AMMON LABS			2	100%	2
SIGNATURE CARE PFLUGERVILLE			2	100%	2
SCDHEC BUREAU OF LABORATORIES			2	100%	2
SARASOTA MEMORIAL MEDICAL URGENT CARE CENTER			2	100%	2
WOODHULL MEDICAL AND MENTAL HEALTH CTR		2			2
KETTERING HEALTH			2	100%	2
ADVANCED MEDICAL CARE			2	100%	2
ALVERNO CLINICAL LABORATORIES			2	100%	2
BIO-TECH CLINICAL LABORATORIES			2	100%	2
CAPTAIN JAMES A. LOVELL FEDERAL HEALTHCARE CENTER			2	100%	2
VIGILINT HEALTHCARE		1	1	50%	2
GEISINGER MEDICAL CENTER		2			2
MARSHALL MEDICAL CENTER SOUTH LAB		2			2
RICHMOND UNIVERSITY MEDICAL CENTER		1	1	50%	2
INTERNAL MEDICINE ASSOCIATES-DUNELLON			2	100%	2
HOME ACCESS HEALTH			2	100%	2
MADISON COUNTY MEMORIAL HOSP		1	1	50%	2
GUTHRIE MEDICAL GROUP LABORATORIES		2			2
SHELBY BAPTIST MEDICAL CENTER			2	100%	2
UNIVERSITY HOSPITAL OF BROOKLYN		2			2
CONEMAUGH MEMORIAL MEDICAL CENTER		2			2
CORAL GABLES HOSPITAL			2	100%	2
JOHN D. ARCHBOLD MEM. HOSPITAL			2	100%	2
UC CORAL GABLES			2	100%	2
ADVANCED URGENT CARE CENTER OF THE UPPER KEYS			2	100%	2
SSM HEALTH ST LOUIS MICROBIOLOGY LABORATORY		1	1	50%	2
TREASURE COAST COMMUNITY HEALTH			2	100%	2
ATLANTIS URGENT CARE			2	100%	2
ACHS		2			2
COASTAL LABORATORIES		_	2	100%	2
BFT LAB			2	100%	2
BIRMINGHAM VAMC		1	1	50%	2
VIRTUA MEMORIAL HOSPITAL BURLINGTON COUNTY			2	100%	2
AMERICAN FAMILY CARE- ORANGE BEACH			2	100%	2
WALGREENS #5317		2		20070	2
AMERICAN MEDICAL LABORATORIES			2	100%	2
KEYS MEDICAL GROUP			2	100%	2
HEART OF FLORIDA HMA			2	100%	2
HEART OF FEDRUALINA			2	100/0	4

Data in this report are provisional and subject to change.

Reporting lab	Inconclusive	Negative	Positive	Percent positive	Total
URGENT CARE TCMA			2	100%	2
OKLAHOMA STATE DEPARTMENT OF HEALTH-PUBLIC HEALTH LABORATORY			2	100%	2
UNIVERSITY OF MIAMI			2	100%	2
UNIVERSITY OF CHICAGO MEDICAL CENTER LAB			2	100%	2
NOVANT HEALTH GOHEALTH URGENT CARE-HARRISBURG			2	100%	2
WHOLE CHILD PEDIATRICS			2	100%	2
COLLIER COUNTY HEALTH DEPT.			2	100%	2
IRL MARKET LAB ALACHUA		1	1	50%	2
ACADIAN DIAGNOSTIC LABORATORIES		2			2
IOWA DEPARTMENT OF PUBLIC HEALTH			2	100%	2
CONNECTDX			2	100%	2
THOMAS LANGLEY			2	100%	2
CLINICAL PATHOLOGY LABS		1	1	50%	2
AHSE ROP		2			2
SPARROW CENTRAL LAB			2	100%	2
ST. JOSEPH REGIONAL MEDICAL CENTER			2	100%	2
FCHC (OB)-DARWIN SQUARE CTR.			2	100%	2
EISENHOWER ARMY MEDICAL CENTER			2	100%	2
ERIE COUNTY MEDICAL CTR CLINICAL LABS		2			2
FLORIDA HEALTH CARE PLANS			2	100%	2
CENTRA CARE HUNTER'S CREEK			2	100%	2
DICKERT			2	100%	2
CALHOUN LIBERTY HOSPITAL			2	100%	2
ALABAMA DEPARTMENT OF PUBLIC HEALTH			2	100%	2
BAY CARE LAB SERVICES/ST. ANTHONY'S HOSPITAL			2	100%	2
JOHNSON CITY MEDICAL CENTER		1	1	50%	2
LABCORP - LEESBURG			2	100%	2
LABCORP - OHIO			2	100%	2
ELLENTON URGENT CARE			2	100%	2
PREMIER MEDICAL LABORATORY			2	100%	2
OHIO STATE UNIVERSITY WEXNER MEDICAL CENTER			2	100%	2
EGL GENETIC DIAGNOSTICS		1	1	50%	2
FLORIDA HOSPITAL			2	100%	2
TALLAHASSEE MEMORIAL HOSPITAL/MICROBIOLOGY LAB			2	100%	2
LABCORP PHOENIX			2	100%	2
CELERION			2	100%	2
JACKSON LABORATORY OF GENOMIC MEDICINE		2			2
ADVENTHEALTH PEDIATRICS/LAKE MARY PEDS		1	1	50%	2
HEALTH FIRST IBM-UX			2	100%	2
SOUTH GEORGIA MEDICAL CENTER			2	100%	2
GEORGIA DEPARTMENT OF PUBLIC HEALTH			2	100%	2
NEW YORK STATE ELR - LONG ISLAND JEWISH VALLEY STREAM		2			2
NEW YORK STATE ELR - GLENS FALLS HOSPITAL DEPARTMENT OF PATHOLOGY		2			2
MEMORIAL SLOAN KETTERING CANCER CENTER		1	1	50%	2
PREMIER LABORATORY SERVICES, LLC			2	100%	2
PPD			2	100%	2

Data in this report are provisional and subject to change.

Reporting lab	Inconclusive	Negative	Positive	Percent positive	Total
MALABAR/ADVENT CENTRA CARE			2	100%	2
LEEESBURG REGIONAL MEDICAL CENTER		1	1	50%	2
NEW YORK STATE DEPARTMENT OF HEALTH		1	1	50%	2
NEW YORK STATE ELR - BELLEVUE HOSPITAL CENTER DEPARTMENT		2			2
NEW YORK STATE ELR - AUBURN COMMUNITY HOSPITAL		2			2
ST PETERSBURG PEDIATRICS-EAST BAY			2	100%	2
MAYO			2	100%	2
NORTHERN DUTCHESS HOSPITAL LABORATORY		2			2
NEW HAMPSHIRE DEPARTMENT OF HEALTH AND HUMAN SERVICES		1	1	50%	2
MAILBOX DIAGNOSTICS		1	1	50%	2
NEW HAMPSHIRE PUBLIC HEALTH LABORATORIES		2			2
RUSH UNIVERSITY MEDICAL CENTER LABORATORY			2	100%	2
ST CHARLES HOSPITAL LABORATORY		2			2
QUEST DIAGNOSITCS INCORPORATED			2	100%	2
OHIO DEPARTMENT OF HEALTH LABORATORY		2			2
QUEENS HOSPITAL CENTER		2			2
ALTRU DIAGNOSTICS INC			2	100%	2
FLORIDA CLINICAL LABORATORY INC			2	100%	2
LABCORP - STUART		1	1	50%	2
OMNI			2	100%	2
MONROE COUNTY HOSPITAL		2			2
NOVANT HEALTH INPATIENT CARE			2	100%	2
CQUENTIA NGS, LLC			1	100%	1
MARCO ISLAND HOSPITAL INC D/B/A			1	100%	1
NORTH RIVER FAMILY HEALTH CENTER			1	100%	1
MAGNOLIA ADULT, LLC			1	100%	1
UNIVERSITY LAB			1	100%	1
VA GREATER LOS ANGELES HEALTH CARE SYSTEM			1	100%	1
TAMIAMI LAB MILLENIUM			1	100%	1
TAMPA		1			1
NEW YORK STATE ELR - ERIE COUNTY PUBLIC HEALTH CLINICAL		1			1
STANLY REGIONAL MEDICAL CENTER			1	100%	1
DOCTOR'S IN HOUSE LABORATORY			1	100%	1
DOCS URGENT CARE			1	100%	1
UAB			1	100%	1
NORTH CAROLINA STATE LABORATORY OF PUBLIC HEALTH, SPECTRUM LAB NETWORK			1	100%	1
TIMPANOGOS REGIONAL HOSPITAL			1	100%	1
VA HOSPITAL			1	100%	1
BARDMOOR LABORATORY			1	100%	1
PRISMA HEALTH TUOMEY LABORATORY			1	100%	1
LAKE MARY KIDS CENTRA CARE			1	100%	1
PERDIDO URGENT CARE			1	100%	1
SPECTOR SCIENTIFIC LAB			1	100%	1
TUFTS MEDICAL CENTER			1	100%	1
ST VINCENT'S CHILTON		1			1
TPCA CLINICAL LABORATORIES		1			1

Data in this report are provisional and subject to change.

Reporting lab	Inconclusive	Negative	Positive	Percent positive	Total
PEDIATRIC HEALTHCARE ALLIANCE			1	100%	1
COLORADO DEPARTMENT OF HEALTH LABORATORY SERVICES DIVISION			1	100%	1
LABCORP - HOLLYWOOD			1	100%	1
VERMONT DEPARTMENT OF HEALTH LABORATORY		1			1
COMPUNET CLINICAL LAB			1	100%	1
WEST VIRGINIA UNIVERSITY HOSPITALS			1	100%	1
LATE HOURS URGENT CARE			1	100%	1
DHEC - S.C PUBLIC HEALTH LAB			1	100%	1
WEST KENDALL HOSPITAL			1	100%	1
MARION COUNTY HEALTH DEPARTMENT			1	100%	1
State Lab Unspecifd			1	100%	1
CENTRA CARE – LAKE NONA			1	100%	1
ARKANSAS DEPARTMENT OF HEALTH			1	100%	1
CLEVELAND CLINIC OHIO LABORATORIES			1	100%	1
TEXAS DEPARTMENT OF STATE HEALTH SERVICES			1	100%	1
ALLIANCE LABS @LRMC			1	100%	1
ADVANCED LABORATORY SERVICES			1	100%	1
ST FRANCIS			1	100%	1
WEST PACIFIC MEDICAL LABORATORY			1	100%	1
LEESBURG FAMILY MEDICINE		1			1
WASHINGTON STATE DEPARTMENT OF HEALTH PUBLIC HEALTH LABORATORIES			1	100%	1
WELLINGTON WEST 100176			1	100%	1
ARNOLD PALMER HOSPITAL LABORATORY			1	100%	1
LINCOLN DIAGNOSTIC LAB		1			1
LAKEWOOD RANCH ER 24/7			1	100%	1
LEGACY LABORATORY			1	100%	1
THE HEART HOSPITAL BAYLOR PLANO			1	100%	1
SANFORD REGIONAL HOSPITAL WORTHINGTON		1			1
SENTARA NORFOLK GENERAL HOSPITAL CENTRAL LAB			1	100%	1
MIDMICHIGAN MEDICAL CENTER			1	100%	1
NEW YORK CITY DEPARTMENT OF HEALTH			1	100%	1
EXCEL URGENT CARE OF NJ			1	100%	1
MEDRITE			1	100%	1
SOUTHWEST FLORIDA DIVISION LAB			1	100%	1
MIAMI BEACH URGENT CARE			1	100%	1
NEIGHBORHOOD MEDICAL CENTER		1			1
UNITED CLINICAL LABORATORIES			1	100%	1
NAVAL BRANCH MEDICAL CLINIC			1	100%	1
TIEHH BIOTERRORISM RESPONSE LAB			1	100%	1
TRUMAN MEDICAL CENTER - HOSPITAL HILL			1	100%	1
MEDICAL CENTER ENTERPRISE			1	100%	1
MEDONE URGENT CARE			1	100%	1
URGENT CARE WEST CLINIC			1	100%	1
HEALTH NETWORK LABORATORIES		1			1
ALLIANCE LABORATORY SERVICES			1	100%	1
GENETIC ASSAYS INC			1	100%	1

Data in this report are provisional and subject to change.

Reporting lab	Inconclusive	Negative	Positive	Percent positive	Tota
WILMINGTON VA MEDICAL CENTER			1	100%	1
VITAE DIAGNOSTICS			1	100%	1
NORTHWESTERN MEMORIAL HOSPITAL			1	100%	1
FLORIDA DEPARTMENT OF HEALTH IN MIAMI DADE COUNTY			1	100%	1
OHIO STATE UNIVERSITY MEDICAL CENTER			1	100%	1
ONEIDA HEALTHCARE CENTER		1			1
ROBERT WOOD JOHNSON HOSPITAL			1	100%	1
NEBRASKA MEDICAL CENTER			1	100%	1
UT MEMPHIS UNIVERSITY HEALTH SERVICES			1	100%	1
VALLEY HOSPITAL MEDICAL CENTER		1			1
NEW YORK STATE ELR - NEW YORK PRESBYTERIAN-LOWER MANHATTAN		1			1
NORTHSIDE HOSPITAL DULUTH			1	100%	1
DSI LABORATORIES-NAPLES-7TH			1	100%	1
VIDANT MEDICAL CENTER			1	100%	1
Viracor Eurofins			1	100%	1
NORTHWEST FL COMM HOSP			1	100%	1
PRORENATA LABS			1	100%	1
RIVIERA BEACH HEALTH CENTER LAB			1	100%	1
SUNY UPSTATE MEDICAL UNIVERSITY			1	100%	1
SPRING HILL REGIONAL HOSPITAL			1	100%	1
AZALEA HEALTH			1	100%	1
WARD MEMORIAL HOSPITAL		1			1
JRS LABORATORY			1	100%	1
FHMG-FLORIDA HOSPITAL MEDICAL GROUP			1	100%	1
WEST			1	100%	1
THE CHILDREN'S HOSPITAL OF PHILADELPHIA		1			1
CBC LAB			1	100%	1
SMITH KLINE			1	100%	1
CGH MEDICAL CENTER			1	100%	1
NAVAL HOSPITAL OF JACKSONVILLE			1	100%	1
CAROLINAS HEALTHCARE SYSTEM LAB			1	100%	1
BAPTIST ER TOWN CTR			1	100%	1
UCLA HEALTHCARE CLINICAL LABS			1	100%	1
SONIC REFERENCE LABORATORY			1	100%	1
MID FLORIDA CLINICAL LABORATORY			1	100%	1
JOHN HOPKINS MEDICAL LABORATORIES		1			1
JOHN D. ARCHBOLD MEMORIAL HOSPITAL			1	100%	1
SOUTHWEST REGIONAL PCR LABORATORY			1	100%	1
KANSAS DEPARTMENT OF HEALTH			1	100%	1
SKY RIDGE MEDICAL CENTER - MICRO			1	100%	1
DUKE HEALTH REGIONAL HOSPITAL			1	100%	1
HIGHLANDS CLINICAL LABORATORY			1	100%	1
ST JOSEPHS CHILDRENS HOSPITAL OUTREACH			1	100%	1
ST. MARY MEDICAL CENTER		1			1
ABCORP-PORT ST.LUCIE		1			1
QUEST - HOUSTON LAB			1	100%	1

Data in this report are provisional and subject to change.

Reporting lab	Inconclusive	Negative	Positive	Percent positive	Total
AFFILIATED LABORATORIES INC			1	100%	1
ADVENTIST HINSDALE HOSPITAL LABORATORY			1	100%	1
SOUTHEAST GEORGIA HEALTH SYSTEM			1	100%	1
SEMINOLE COUNTY HEALTH DEPARTMENT			1	100%	1
JOHNS HOPKINS MEDICAL LABORATORIES			1	100%	1
LAB CORP PHOENIX			1	100%	1
WILLIAM A HINTON STATE LABORATORY INSTITUTE			1	100%	1
MHS LAB		1			1
UNIVERSITY OF FLORIDA			1	100%	1
MCH PHYSICIANS GROUP			1	100%	1
HARTFORD HOSPITAL ANCILLARY LAB		1			1
UNIVERSITY OF KANSAS MEDICAL CENTER			1	100%	1
UNK			1	100%	1
NEW YORK STATE ELR - MONTEFIORE MEDICAL CENTER LABORATORIES - WEILER			1	100%	1
FALMOUTH BY THE SEA			1	100%	1
EDGAR PRICE FAMILY & CHILDREN HEALTHCARE CENTER			1	100%	1
ORMC-ARDEN/EOI			1	100%	1
Lourdes Hospital			1	100%	1
ILLINOIS DEPT OF PUBLIC HEALTH LABS			1	100%	1
ST. JOSEPH'S HOSPITAL NORTH			1	100%	1
HARLEM HOSPITAL CENTER		1			1
ONSLOW MEMORIAL HOSPITAL LABORATORY		1			1
UF KANAPAHA LAB BEAKER		1			1
FLORIDA HOSPITAL KISSIMMEE			1	100%	1
THE UNIVERSITY OF VERMONT MEDICAL CENTER		1			1
BAPTIST HEALTH EXPRESS CARE AT KEY BISCAYNE			1	100%	1
GRAND VIEW HOSPITAL			1	100%	1
SHANDS AT LAKE SHORE LAB			1	100%	1
JOHNS HOPKINS MEDICAL LABS			1	100%	1
UW HOSPITAL AND CLINICS			1	100%	1
GIFFORD MEMORIAL HOSPITAL		1			1
WOLFSON (USE BAPTIST)			1	100%	1
YORK HOSPITAL - LABORATORY			1	100%	1
FLORIDA HOSPITAL LAB			1	100%	1
FLORIDA DEPARTMENT OF HEALTH PALM BEACH COUNTY			1	100%	1
AIM LABORATORIES			1	100%	1
MINUTECLINIC DIAGNOSTIC			1	100%	1
GENETRAIT LABORATORIES			1	100%	1
BAYONET POINT HOSPITAL LAB			1	100%	1
SMITH NORTHVIEW HOSPITAL LAB			1	100%	1
LabCorp L#09258090 M#09258105			1	100%	1
UNKNOWN - MI			1	100%	1
ADVANCED MEDICAL LABORATORIES (AML)			1	100%	1
ACL LABORATORIES INDUSTRIAL TOXICOLOGY			1	100%	1
WATAUGA MEDICAL CENTER			1	100%	1
DELAWARE DIAGNOSTICS LABS			1	100%	1

Data in this report are provisional and subject to change.

Reporting lab	Inconclusive	Negative	Positive	Percent positive	Total
INDIAN RIVER CLINICAL LABORATORY, INC.		1			1
QUEST ELR		1			1
WELLNOW URGENT CARE		1			1
CONEY ISLAND HOSPITAL		1			1
MARINA DEL REY HOSPITAL LAB			1	100%	1
INTERMOUNTAIN MEDICAL CENTER			1	100%	1
PROGENESIS INC			1	100%	1
UNIVERSITY HOSPITALS OF CLEVELAND			1	100%	1
UNIVERSITY OF MISSOURI HEALTH CARE			1	100%	1
HEALTH ALLIANCE			1	100%	1
SCIENCE CARE			1	100%	1
UTMB PATHOLOGY CLINICAL SERVICES LABORATORY			1	100%	1
RIVERVIEW REGIONAL MEDICAL CENTER		1			1
VIRACOR			1	100%	1
MONTEFIORE NYACK HOSPITAL AFFILIATED LABORATORY		1			1
FLORIDA CLINICAL LABORATORY - BIOREFERENCE LABORATORIES			1	100%	1
LABCORP KANSAS CITY			1	100%	1
HANCOCK REGIONAL HOSPITAL		1			1
PARKWAY REGIONAL MEDICAL CENTER LAB			1	100%	1
LABCORP - LADY LAKE			1	100%	1
BASCOM PALMER-MICRO LAB			1	100%	1
COMMONWEALTH OF MASSACHUSETTS			1	100%	1
UNITED HEALTHCARE			1	100%	1
LABCORP - ORLANDO		1			1
CHARLOTTE CHD PORT CHARLOTTE		1			1
BEAUMONT HOSPITAL, GROSSE POINTE			1	100%	1
KETTERING MEDICAL CENTER			1	100%	1
MEDICAL CLINIC OF HOUSTON			1	100%	1
BEAUFORT MEMORIAL			1	100%	1
OHIO DEPARTMENT OF HEALTH			1	100%	1
PALM BEACH COUNTY HEALTH DEPARTMENT LABORATORY			1	100%	1
LAKEVIEW REGIONAL HOSPITAL			1	100%	1
KENTUCKY CABINET FOR HEALTH AND FAMILY SERVICES			1	100%	1
JEFFERSON COUNTY HEALTH DEPARTMENT-MONTICELLO		1			1
CHATSWORTH ASSISTED LIVING COMMUNITY AT PGA NATIONAL			1	100%	1
EXPRESS GENE MOLECULAR DIAGNOSTICS LABORATORY			1	100%	1
MEMORIAL HERMANN CONSOLIDATED LABORATORY SERVICES			1	100%	1
ELMHURST MEMORIAL HOSPITAL			1	100%	1
ST. LUCIE COUNTY HEALTH DEPARTMENT		1			1
BIODORON LABORATORIES			1	100%	1
SUNY AT STONY BROOK			1	100%	1
ST. LUKE'S HOSPITAL - BETHLEHEM CAMPUS		1			1
BAPTIST HEALTH MEDICAL CENTER		_	1	100%	1
TANNER MEDICAL CENTER EAST AL		1	_		1
SACRED HEART MEDICAL GROUP			1	100%	1
DERMOX, DIV OF AURORA DIAGNOSTICS/BERNHARDT LAB		1	-		1
,		-			-

Data in this report are provisional and subject to change.

Reporting lab	Inconclusive	Negative	Positive	Percent positive	Total
TRINITAS REGIONAL MEDICAL CENTER			1	100%	1
DOCTOR'S WALK-IN CLINIC / QUEST DIAGNOSTICS			1	100%	1
DOCTORS CLINICAL LABORATORY, INC			1	100%	1
MEDSTAR HARBOR HOSPITAL			1	100%	1
SCRIPPS CLINIC MEDICAL			1	100%	1
DALLAS MEDICAL CENTER			1	100%	1
ECLRS			1	100%	1
BERKSHIRE MEDICAL CENTER			1	100%	1
DEPARTMENT OF HEALTH AND HUMAN SERVICES DIVISION OF BEHAVIORAL HEALTH		1			1
QUEST DIAGNOSTICS-OCALA-SE 3RD		1			1
LABCORP SOUTH CHARLESTON			1	100%	1
HAWAII DEPARTMENT OF HEALTH LAB			1	100%	1
REFERENCE LABORATORY			1	100%	1
BMC/JACSONVILLE		1			1
PHELPS HOSPITAL LABORATORY		1			1
PEACHEALTH LABORATORIES		1			1
REMISE OCCUPATIONAL HEALTH SOLUTIONS INC			1	100%	1
HOLY NAME MEDICAL CENTER		1			1
HARDIN MEMORIAL HOSPITAL - HEARTLAND PATHOLOGY CONSULTANTS			1	100%	1
REGIONAL MEDICAL LABORATORY			1	100%	1
PIEDMONT HOSPITAL LAB			1	100%	1
FLORIDA HOSPITAL ALTAMONTE			1	100%	1
LEGACY LABORATORY SERVICES			1	100%	1
FORT SANDERS REGIONAL LABORATORY		1			1
UC SAN DIEGO HEALTH			1	100%	1
NORTHERN WESTCHESTER HOSPITAL LABORATORY		1			1
BIOMERIEUX			1	100%	1
NOT GIVEN			1	100%	1
NORTH BROWARD MEDICAL CENTER			1	100%	1
BAYCARE MEDICAL GROUP			1	100%	1
VRL EUROFINS			1	100%	1
US LABORATORIES			1	100%	1
LABCORP HOUSTON			1	100%	1
RIVERSIDE METHODIST HOSPITAL LAB			1	100%	1
CFCH - FROSTPROOF			1	100%	1
PEDIATRIC ASSOCIATES - JACKSONVILLE			1	100%	1
HELIX DIAGNOSTICS			1	100%	1
PALM SPRINGS GENERAL HOSPITAL			1	100%	1
CELEBRATION HOSPITAL			1	100%	1
CALIFORNIA PUBLIC HEALTH LABORATORY			1	100%	1
SHARP MEMORIAL HOSPITAL MICROBIOLOGY DEPT			1	100%	1
LABCORP LAFAYETTE		1			1
MISSOURI DEPARTMENT OF HEALTH AND SENIOR SERVICES - STATE PH LAB		1			1
BEEBE MEDICAL CENTER LABORATORY		1			1
ACCESS HEALTH CARE			1	100%	1
ACCESSLAB		1			1

Data in this report are provisional and subject to change.

Reporting lab	Inconclusive	Negative	Positive	Percent positive	Total
BAYLOR ESOTERIC AND MOLECULAR LAB			1	100%	1
BAYCARE ALLIANT HOSPITAL			1	100%	1
NEW YORK STATE ELR - MERCY MEDICAL CENTER		1			1
BAYLOR COLLEGE OF MEDICINE			1	100%	1
BAYCARE OUTREACH LAB			1	100%	1
MARYLAND DEPARTMENT OF HEALTH AND MENTAL HYGIENE			1	100%	1
MD NOW URGENT CARE CENTER INC.			1	100%	1
PRIMARY CARE OF THE TREASURE COAST			1	100%	1
CATHOLIC HEALTH SYSTEM DEPT LABORATORY		1			1
MUNSON MEDICAL CENTER			1	100%	1
BLOOD SYSTEMS LABORATORIES			1	100%	1
LABCORP-CRYSTAL RIVER			1	100%	1
MEMORIAL HEALTH UNIVERSITY MEDICAL CENTER			1	100%	1
BLOUNT MEMORIAL HOSPITAL		1			1
NEW YORK STATE ELR - ST BARNABAS HOSPITAL		1			1
ACCESS HEALTH CARE PHYSICIANS			1	100%	1
MEDICAL ARTS LABORATORY			1	100%	1
CAROMONT HEALTH			1	100%	1
LOYOLA UNIVERSITY MEDICAL CENTER LABORATORY			1	100%	1
INTERMOUNTAIN CENTRAL LAB			1	100%	1
HOUSTON HEALTH DEPARTMENT - BUREAU OF LABORATORY SERVICES			1	100%	1
SEA LEVEL LABS			1	100%	1
SANFORD SOUTH UNIVERSITY		1			1
AMD			1	100%	1
Mt Sinai Aventura			1	100%	1
MINUTECLINIC DIAGNOSTIC OF RHODE ISLAND, LLC #1544		1			1
APS-SUMMIT CARE PHARMACY, LLC DBA OMNICARE		1			1
AFC URGENT CARE			1	100%	1
NORTH SHORE HEMATOLOGY-ONCOLOGY ASSOCIATES, PC		1			1
ADVANCED URGENT CARE OF MARATHON			1	100%	1
MONTANA DEPARTMENT OF PUBLIC HEALTH & HUMAN SERVICES			1	100%	1
MINUTECLINIC DIAGNOSTIC OF TEXAS, LLC		1			1
Total	19,798	4,099,817	592,572	13%	4,712,187