COVID-19: summary of persons being monitored, persons tested, and cases

Data through Jul 17, 2020 verified as of Jul 18, 2020 at 09:25 AM

Data in this report are provisional and subject to change.

Monitored persons: people the Florida Department of Health was notified of for possible monitoring because they are a contact of a case, traveled from China, or were identified by the Centers for Disease Control and Prevention (CDC) as a part of a airline/ship contact investigation

Total reports	109,785
Total persons of high, medium, or unknown risk	106,100
High/medium/unknown risk still being monitored	15,022

Persons tested: includes PCR and antigen test results received by the Department of Health from the state public health laboratory (BPHL), as well as commercial and hospital laboratories

Total tested	2,935,521
Positive	337,569
Negative	2,594,419
Inconclusive	3,533
Awaiting testing	2,320

Total cases	337,569
Florida residents	333,201
Non-Florida residents	4,368
Type of testing	
Florida residents	333,201
Positive by BPHL/CDC	11,549
Positive by commercial/hospital lab	321,652
Non-Florida residents	
Positive by BPHL/CDC	176
Positive by commercial/hospital lab	4,192
Characteristics	
Florida residents hospitalized	20,632
Florida resident deaths	4,895
Change in deaths since previous report	+90
Non-Florida resident deaths	107
Hospitalized counts include anyone who was hospitalized during their illness. It does not reflect the number of people hospitalized.	
More information on deaths identified through death ce available on the National Center for Health Statistics we www.cdc.gov/nchs/nvss/vsrr/COVID19/index.htm.	

Risk factors for Florida residents	
Traveled	3,111
Contact with a known case	88,969
Traveled and contact with a known case	3,034
Neither	238,087
No travel and no contact	33,030
Travel is unknown	170,539
Contact is unknown	53,098
Contact is pending	147,973

Travel can be unknown and contact can be unknown or pending for the same case, these numbers will sum to more than the "neither" total.

COVID-19: cases and laboratory testing over time

Data through Jul 17, 2020 verified as of Jul 18, 2020 at 09:25 AM

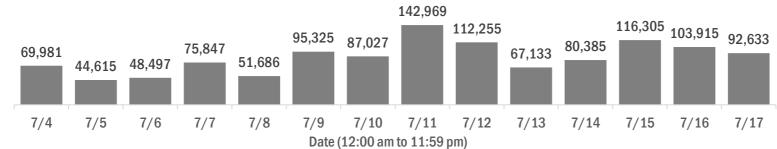
Data in this report are provisional and subject to change.



Laboratory testing for Florida residents and non-Florida residents over the past 2 weeks

Number of people tested per day

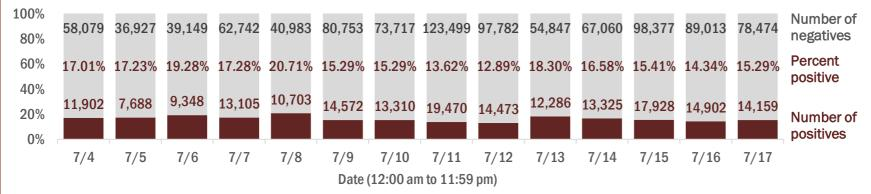
These counts include the number of people for whom the department received PCR or antigen laboratory results by day. People tested on multiple days will be included for each day a new result was received. A person is only counted once for each day they are tested, regardless of whether multiple specimens are tested or multiple results are received.



Number and percent of positive labs

The percent of positive results ranged from 12.89% to 20.71% over the past 2 weeks and was 15.29% yesterday.

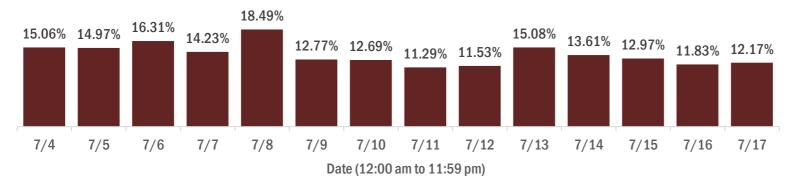
These counts include the number of people for whom the department received PCR or antigen laboratory results by day. People tested on multiple days will be included for each day a new result was received. A person is only counted once for each day they are tested, regardless of whether multiple specimens are tested or multiple results are received. If a person has a positive specimen and a negative specimen in the same day, only the positive result is counted.



Percent positivity for new cases

The percent of positive results ranged from 11.29% to 18.49% over the past 2 weeks and was 12.17% yesterday.

This percent is the number of people who test PCR- or antigen-positive for the first time divided by all the people tested that day, excluding people who have previously tested positive.



Data through Jul 17, 2020 verified as of Jul 18, 2020 at 09:25 AM

Data in this report are provisional and subject to change.

Age group	Cases		Hospitaliz	ations	De	aths
0-4 years	5,320	2%	100	0%	0	0%
5-14 years	11,713	4%	76	0%	2	0%
15-24 years	53,036	16%	498	2%	12	0%
25-34 years	67,767	20%	1,295	6%	34	1%
35-44 years	54,679	16%	1,918	9%	104	2%
45-54 years	52,195	16%	2,740	13%	207	4%
55-64 years	41,553	12%	3,642	18%	480	10%
65-74 years	24,080	7%	3,949	19%	986	20%
75-84 years	13,963	4%	3,651	18%	1,382	28%
85+ years	8,286	2%	2,763	13%	1,688	34%
Unknown	609	0%	0	0%	0	0%
Total	333,201		20,632		4,895	

Gender	Cases	
Female	169,883	51%
Male	161,002	48%
Unknown	2,316	1%
Total	333,201	

Ethnicity	Cases		Hospitali	zations	Dea	ths
Hispanic	84,028	25%	6,800	33%	1,259	26%
Non-Hispanic	108,633	33%	12,578	61%	3,227	66%
Unknown	140,540	42%	1,254	6%	409	8%
Total	333,201		20,632		4,895	

Race and ethnicity	Cases		Hospitali	zations	Deat	hs
White	127,543	38%	12,338	60%	3,326	68%
Hispanic	57,311	17%	4,952	24%	1,019	21%
Non-Hispanic	57,926	17%	6,934	34%	2,142	44%
Unknown	12,306	4%	452	2%	165	3%
Black	49,636	15%	5,243	25%	1,001	20%
Hispanic	2,290	1%	258	1%	31	1%
Non-Hispanic	40,870	12%	4,847	23%	934	19%
Unknown	6,476	2%	138	1%	36	1%
Other race	28,362	9%	2,312	11%	350	7%
Hispanic	15,707	5%	1,444	7%	183	4%
Non-Hispanic	7,461	2%	741	4%	133	3%
Unknown	5,194	2%	127	1%	34	1%
Unknown race	127,660	38%	739	4%	218	4%
Hispanic	8,720	3%	146	1%	26	1%
Non-Hispanic	2,376	1%	56	0%	18	0%
Unknown	116,564	35%	537	3%	174	4%
Total	333,201		20,632		4,895	

Hospitalization counts include anyone who was hospitalized at some point during their illness. It does not reflect the number of people currently hospitalized. **Other race** includes any person with a race of American Indian/Alaskan native, Asian, native Hawaiian/Pacific Islander, or other.

COVID-19: deaths in Florida residents and staff of long-term care facilities

0%

0% 0%

0%

0% 0%

0%

0%

Data through Jul 17, 2020 verified as of Jul 18, 2020 at 09:25 AM

Data in this report are provisional and subject to change.

For current cases in residents or staff of long-term care facilities, please visit: https://floridahealthcovid19.gov/

County	Deaths		County	Deaths		County	Deaths	
Dade	573	24%	Indian River	13	1%	Desoto	1	
Palm Beach	276	12%	Washington	12	1%	Hardee	1	
Pinellas	219	9%	Orange	11	0%	Holmes	1	
Broward	174	7%	Alachua	10	0%	Levy	1	
Lee	144	6%	Osceola	10	0%	Monroe	1	
Hillsborough	129	6%	Walton	10	0%	Nassau	1	
Polk	99	4%	Marion	9	0%	Okeechobee	1	
Manatee	91	4%	Jackson	8	0%	Santa Rosa	1	
Sarasota	65	3%	Lake	8	0%	St. Johns	1	
Volusia	51	2%	Calhoun	6	0%	Taylor	1	
Charlotte	50	2%	Gadsden	6	0%	Total	2,343	
St. Lucie	46	2%	Hernando	4	0%			
Collier	45	2%	Jefferson	4	0%			
Duval	45	2%	Leon	4	0%			
Escambia	41	2%	Okaloosa	4	0%			
Clay	26	1%	Baker	3	0%			
Martin	26	1%	Madison	3	0%			
Seminole	26	1%	Putnam	3	0%			
Pasco	20	1%	Bradford	2	0%			
Suwannee	20	1%	Sumter	2	0%			
Hendry	18	1%	Citrus	1	0%			
Brevard	15	1%	Columbia	1	0%			

Note: cases are summarized by the county of usual residence. Residents and staff may be cases associated with facilities that are not in their county of usual residence, resulting in cases being included below for counties that do not have facilities with known cases.

COVID-19: characteristics of 337,569 cases

Data through Jul 17, 2020 verified as of Jul 18, 2020 at 09:25 AM

Data in this report are provisional and subject to change.

Tables below include cases in Florida residents and non-Florida residents.

All 67 Florida counties have cases:

County	FL		Non-FL	Total
County	resident		resident	Total
Dade	80,280	24%	746	81,026
Broward	37,712	11%	419	38,131
Palm Beach	24,800	7%	245	25,045
Hillsborough	22,989	7%	114	23,103
Orange	22,179	7%	339	22,518
Duval	15,721	5%	182	15,903
Pinellas	12,917	4%	102	13,019
Lee	12,127	4%	270	12,397
Polk	8,999	3%	31	9,030
Collier	7,479	2%	98	7,577
Manatee	6,210	2%	70	6,280
Osceola	5,653	2%	72	5,725
Escambia	4,892	1%	665	5,557
Seminole	5,130	2%	20	5,150
Volusia	4,920	1%	39	4,959
Pasco	4,746	1%	23	4,769
Sarasota	4,021	1%	44	4,065
Brevard	4,042	1%	18	4,060
St. Lucie	3,484	1%	16	3,500
Lake	3,183	1%	23	3,206
Martin	3,039	1%	19	3,058
Leon	2,829	1%	55	2,884
Alachua	2,490	1%	41	2,531
St. Johns	2,300	1%	26	2,326
Marion	2,252	1%	7	2,259
Clay	1,973	1%	7	1,980
Bay	1,800	1%	52	1,852
Santa Rosa	1,810	1%	12	1,822
Okaloosa	1,733	1%	20	1,753
Indian River	1,492	0%	12	1,504
Charlotte	1,376	0%	6	1,382
Hendry	1,347	0%		1,347
Columbia	1,175	0%	6	1,181
Hernando	1,098	0%	12	1,110
Desoto	1,054	0%	1	1,055

County	FL resident		Non-FL resident	Total
Putnam	926	0%		926
Suwannee	861	0%	17	878
Monroe	790	0%	20	810
Sumter	780	0%	7	787
Gadsden	773	0%	6	779
Jackson	758	0%	11	769
Citrus	764	0%	2	766
Walton	690	0%	76	766
Highlands	705	0%	3	708
Hardee	688	0%	6	694
Nassau	657	0%	25	682
Okeechobee	630	0%	3	633
Flagler	603	0%	9	612
Hamilton	502	0%	3	505
Madison	425	0%	6	431
Unknown	72	0%	328	400
Levy	329	0%	3	332
Liberty	293	0%		293
Holmes	279	0%	7	286
Glades	264	0%		264
Wakulla	255	0%	3	258
Washington	246	0%	5	251
Baker	219	0%	1	220
Gilchrist	201	0%		201
Taylor	198	0%	2	200
Calhoun	199	0%		199
Bradford	185	0%		185
Dixie	160	0%		160
Union	141	0%		141
Gulf	128	0%	7	135
Jefferson	106	0%	4	110
Lafayette	71	0%		71
Franklin	51	0%	1	52
State-Call Cer	nter		1	1
Total	333,201		4,368	337,569

Data through Jul 17, 2020 verified as of Jul 18, 2020 at 09:25 AM

Data in this report are provisional and subject to change.

, , ,	
City and county	Cases
Miami, Dade	49,965
Orlando, Orange	16,864
Jacksonville, Duval	14,597
Tampa, Hillsborough	14,112
Hialeah, Dade	11,308
Fort Lauderdale, Broward	8,858
Hollywood, Broward	7,456
West Palm Beach, Palm Beach	6,027
Saint Petersburg, Pinellas	5,621
Homestead, Dade	5,456
Fort Myers, Lee	5,180
Naples, Collier	5,141
Kissimmee, Osceola	4,624
Pompano Beach, Broward	4,618
Pensacola, Escambia	4,296
Bradenton, Manatee	4,264
Lake Worth, Palm Beach	3,483
Boca Raton, Palm Beach	3,108
Sarasota, Sarasota	3,055
Lakeland, Polk	2,791
Tallahassee, Leon	2,779
Cape Coral, Lee	2,675
Miami Beach, Dade	2,455
Clearwater, Pinellas	2,434
Lehigh Acres, Lee	2,413 2,308
Miramar, Broward Boynton Beach, Palm Beach	2,308
Miami Gardens, Dade	2,173
Port Saint Lucie, St. Lucie	2,145
Gainesville, Alachua	2,130
Winter Haven, Polk	1,890
Immokalee, Collier	1,870
Opa Locka, Dade	1,655
Delray Beach, Palm Beach	1,649
Ocala, Marion	1,600
Brandon, Hillsborough	1,597
Stuart, Martin	1,517
Coral Springs, Broward	1,489
Riverview, Hillsborough	1,387
Largo, Pinellas	1,339
Plant City, Hillsborough	1,301
Apopka, Orange	1,270
Missing, Broward	1,258
Fort Pierce, St. Lucie	1,239
Jupiter, Palm Beach	1,231
Panama City, Bay	1,229
North Miami Beach, Dade	1,225
Sunrise, Broward	1,216
Davie, Broward	1,213
Melbourne, Brevard	1,205
Sanford, Seminole	1,205
Lake Worth Beach, Palm Beach	1,198
Saint Augustine, St. Johns	1,139
Deerfield Beach, Broward	1,136
Doral, Dade	1,126
Lake City, Columbia	1,122
New Port Richey, Pasco	1,115
Daytona Beach, Volusia	1,043
Vero Beach, Indian River	988

Data through Jul 17, 2020 verified as of Jul 18, 2020 at 09:25 AM

Data in this report are provisional and subject to change.

Note that city is not always received as part of	arc irria
City and county	Cases
Deltona, Volusia	958
Plantation, Broward	950
Tamarac, Broward	942
Royal Palm Beach, Palm Beach	931
Arcadia, Desoto	928
Palmetto, Manatee	923
Orange Park, Clay	919
Winter Park, Orange	918
Winter Garden, Orange	856
Saint Cloud, Osceola	846
Indiantown, Martin	835
Altamonte Springs, Seminole	833
Bonita Springs, Lee	828
Clermont, Lake	817
Palm Beach Gardens, Palm Beach	814
Palm Bay, Brevard	811
Deland, Volusia	807
Oviedo, Seminole	801
North Miami, Dade	778
Margate, Broward	776
Milton, Santa Rosa	764
Ocoee, Orange	757
Land O Lakes, Pasco	737
Live Oak, Suwannee	735
Hallandale, Broward	734
Davenport, Polk	729
Port Charlotte, Charlotte	717
Palm Harbor, Pinellas	712
North Lauderdale, Broward	708
Coconut Creek, Broward Clewiston, Hendry	695 690
Florida City, Dade	689
Belle Glade, Palm Beach	686
Wesley Chapel, Pasco	680
Coral Gables, Dade	672
Wellington, Palm Beach	650
Ruskin, Hillsborough	649
Haines City, Polk	647
Seminole, Pinellas	637
Weston, Broward	633
Spring Hill, Hernando	630
Pinellas Park, Pinellas	628
Longwood, Seminole	624
Okeechobee, Okeechobee	621
Fort Walton Beach, Okaloosa	619
Oakland Park, Broward	617
Lutz, Hillsborough	605
Valrico, Hillsborough	591
Windermere, Orange	579
Casselberry, Seminole	544
Jacksonville Beach, Duval	537
Wimauma, Hillsborough	531
Pembroke Pines, Broward	518
Punta Gorda, Charlotte	494
Quincy, Gadsden	493
Lake Mary, Seminole	483
Labelle, Hendry	481
Palatka, Putnam	472
Missing, Palm Beach	471

Data through Jul 17, 2020 verified as of Jul 18, 2020 at 09:25 AM

Data in this report are provisional and subject to change.

	are mid
City and county	Cases
Cocoa, Brevard	470
Tavares, Lake	458
Aventura, Dade	457
Palm Coast, Flagler	447
Leesburg, Lake	437
Bartow, Polk	435
Miami Lakes, Dade	417
Ormond Beach, Volusia	414
North Fort Myers, Lee	409
Winter Springs, Seminole	408
Middleburg, Clay	407
Maitland, Orange	399
Zephyrhills, Pasco	395
North Port, Sarasota	394
Loxahatchee, Palm Beach	392
Cantonment, Escambia	386
Missing, Dade	383
Hudson, Pasco	380
Port Richey, Pasco	378
Tarpon Springs, Pinellas	377
Kissimmee, Polk	376
Seffner, Hillsborough	375
Auburndale, Polk	360
Ponte Vedra Beach, St. Johns	357
Jasper, Hamilton	356
Brooksville, Hernando	354
Gulf Breeze, Santa Rosa	353
Dade City, Pasco	347
South Miami, Dade	344
Pahokee, Palm Beach	335
Crestview, Okaloosa	333
Key West, Monroe	332
Riviera Beach, Palm Beach	329
Port Orange, Volusia	329
Wauchula, Hardee	328
Lake Wales, Polk	323
Dunedin, Pinellas	323
Missing, Collier	320
Orange City, Volusia	320
Mulberry, Polk	317
South Bay, Palm Beach	315
Sarasota, Manatee	313 310
Holiday, Pasco Sebring, Highlands	309
Venice, Sarasota	306
Navarre, Santa Rosa	299
Marianna, Jackson	297
Merritt Island, Brevard	289
Fernandina Beach, Nassau	287
Dover, Hillsborough	285
Saint Johns, St. Johns	284
Fellsmere, Indian River	284
Green Cove Springs, Clay	283
Missing, Hillsborough	283
Palm City, Martin	280
Cooper City, Broward	280
Lantana, Palm Beach	280
Eustis, Lake	279
Dania, Broward	277
Dania, Dionala	211

Data through Jul 17, 2020 verified as of Jul 18, 2020 at 09:25 AM

Data in this report are provisional and subject to change.

Note that city is not always received as part of	the initi
City and county	Cases
Titusville, Brevard	276
The Villages, Sumter	276
Odessa, Hillsborough	275
Destin, Okaloosa	270
Madison, Madison	268
Estero, Lee	267
Fleming Island, Clay	266
Bristol, Liberty	264
Polk City, Polk	263
Parrish, Manatee	263
Defuniak Springs, Walton	258
Panama City Beach, Bay	256
Gibsonton, Hillsborough	255
Moore Haven, Glades	245
Pinecrest, Dade	245
Bonifay, Holmes	243
Atlantic Beach, Duval	238
Santa Rosa Beach, Walton	233
Rockledge, Brevard	232
Avon Park, Highlands	231
Crawfordville, Wakulla	224
Lauderhill, Broward	224
Lauderdale Lakes, Broward	221
Groveland, Lake	219
New Smyrna Beach, Volusia	218
Oldsmar, Pinellas	213
Crescent City, Putnam	211
Mount Dora, Lake	211
Key Biscayne, Dade	207
Inverness, Citrus	207
Debary, Volusia	203
Missing, Orange Parkland, Broward	203 202
Hobe Sound, Martin	202
Missing, Duval	198
Wilton Manors, Broward	197
Apollo Beach, Hillsborough	191
Sneads, Jackson	189
Niceville, Okaloosa	188
Lynn Haven, Bay	187
Lithia, Hillsborough	185
Missing, Pasco	183
Frostproof, Polk	181
Bushnell, Sumter	180
Ponte Vedra, St. Johns	174
Sun City Center, Hillsborough	172
Ellenton, Manatee	170
Pace, Santa Rosa	170
Palm Springs, Palm Beach	170
Perry, Taylor	167
Chipley, Washington	167
Fort Meade, Polk	167
Safety Harbor, Pinellas	166
North Palm Beach, Palm Beach	161
Missing, Santa Rosa	157
Missing, St. Johns	150
Alachua, Alachua	148
Yulee, Nassau	147
Sebastian, Indian River	147

Data through Jul 17, 2020 verified as of Jul 18, 2020 at 09:25 AM

Data in this report are provisional and subject to change.

Note that city is not always received as part of	arc iiiia
City and county	Cases
Summerfield, Marion	147
Missing, Hardee	144
Missing, Polk	144
Missing, Hendry	143
Macclenny, Baker	138
Bowling Green, Hardee	135
Trenton, Gilchrist	132
Belleview, Marion	131
Starke, Bradford	130
Missing, Lee	128
Key Largo, Monroe	126
Jacksonville, St. Johns	124
Chiefland, Levy	124
Palmetto Bay, Dade	122
Jensen Beach, Martin	120
Missing, Marion	120
Crystal River, Citrus	119
Mascotte, Lake	115
Cocoa Beach, Brevard	115
Blountstown, Calhoun	114
Neptune Beach, Duval	114
Missing, Citrus	114
Thonotosassa, Hillsborough	112
Wildwood, Sumter	111
Missing, Desoto	107
Satellite Beach, Brevard	107
Jennings, Hamilton	106
Edgewater, Volusia	106 106
Myakka City, Manatee Missing, Volusia	105
Missing, Volusia Missing, Osceola	103
Lady Lake, Lake	102
Shalimar, Okaloosa	101
Missing, St. Lucie	101
Missing, Brevard	99
Lake Alfred, Polk	98
Missing, Madison	98
Callahan, Nassau	98
Newberry, Alachua	97
Mary Esther, Okaloosa	96
Dunnellon, Marion	96
Clearwater Beach, Pinellas	95
Homosassa, Citrus	95
Old Town, Dixie	92
Holly Hill, Volusia	91
Minneola, Lake	91
Lake Placid, Highlands	90
Nokomis, Sarasota	90
Marathon, Monroe	89
Pierson, Volusia	89
Sorrento, Lake	88
Williston, Levy	88
Carol City, Dade	87
Spring Hill, Pasco	87
Englewood, Charlotte	86
Monticello, Jefferson	82
Southwest Ranches, Broward	81
Havana, Gadsden	81
Missing, Martin	80

Data through Jul 17, 2020 verified as of Jul 18, 2020 at 09:25 AM

Data in this report are provisional and subject to change.

Note that city is not always received as part of	arc irria
City and county	Cases
West Melbourne, Brevard	80
Lake Butler, Union	80
Medley, Dade	79
Lake Park, Palm Beach	76
Tavernier, Monroe	76
Missing, Jackson	74
Freeport, Walton	73
De Leon Springs, Volusia	72
Zolfo Springs, Hardee	71
Gulfport, Pinellas	71
Indialantic, Brevard	70
Missing, Sarasota	69
Tequesta, Palm Beach	68
Marco Island, Collier	68
Montverde, Lake	67
Missing, Hernando	67
Missing, Indian River	67
Avon Park, Polk	66
Gotha, Orange	66
Missing, Seminole	65
Port Saint Joe, Gulf	65
Missing, Highlands	65
Mayo, Lafayette	64
Hilliard, Nassau	64
Palm Beach, Palm Beach	64
Alva, Lee	63
Molino, Escambia	62
Miramar Beach, Walton	62
Englewood, Sarasota	61
Bunnell, Flagler Missing Monroe	60 60
Missing, Monroe Midway, Gadsden	59
Trinity, Pasco	59
Jay, Santa Rosa	58
Geneva, Seminole	58
Chuluota, Seminole	57
Fort Myers Beach, Lee	56
Missing, Pinellas	56
Cross City, Dixie	56
Beverly Hills, Citrus	56
Kenneth City, Pinellas	55
Flagler Beach, Flagler	54
Graceville, Jackson	54
Bronson, Levy	54
Cape Canaveral, Brevard	53
Ave Maria, Collier	53
Rotunda West, Charlotte	53
Chattahoochee, Gadsden	53
Missing, Escambia	53
Bell, Gilchrist	51
Keystone Heights, Clay	51
East Palatka, Putnam	51
Umatilla, Lake	51
South Daytona, Volusia	49
Eagle Lake, Polk	48
Missing, Manatee	48
Fort White, Columbia	48
West Miami, Dade	47
Archer, Alachua	47

Data through Jul 17, 2020 verified as of Jul 18, 2020 at 09:25 AM

Data in this report are provisional and subject to change.

Note that city is not always received as part of	the initia
City and county	Cases
Altha, Calhoun	46
Fruitland Park, Lake	46
Oxford, Sumter	46
Hernando, Citrus	46
Mims, Brevard	45
Oakland, Orange	45
Missing, Nassau	45
High Springs, Alachua	44
Missing, Lake	43
Lecanto, Citrus	43
Missing, Clay	41
South Pasadena, Pinellas	41
Century, Escambia	41
Dunnellon, Citrus	41
Wewahitchka, Gulf	41
Greenwood, Jackson	41
Weeki Wachee, Hernando	40
Belle Isle, Orange	40
Hastings, St. Johns	39
Melbourne Beach, Brevard	39
Missing, Flagler	39
Indian Rocks Beach, Pinellas	39
Seville, Volusia	39
Pomona Park, Putnam	39
Baker, Okaloosa	38
Zellwood, Orange	38
Gretna, Gadsden	38
Islamorada, Monroe O Brien, Suwannee	38 38
Interlachen, Putnam	38
Lake Panasoffkee, Sumter	37
Coconut Grove, Dade	37
White Springs, Hamilton	37
Youngstown, Bay	36
Raiford, Union	36
Greenacres, Palm Beach	35
Lakewood Ranch, Manatee	35
El Portal, Dade	35
Citra, Marion	34
Vernon, Washington	34
Osprey, Sarasota	34
Bal Harbour, Dade	33
Biscayne Park, Dade	33
Viera, Brevard	33
Surfside, Dade	33
Southport, Bay	33
Dundee, Polk	33
Branford, Suwannee	33
Cottondale, Jackson	33
Missing, Gadsden	32
Missing, Levy	32
Sanibel, Lee	32
Missing, Okaloosa	32
Satsuma, Putnam	32
Webster, Sumter	31
Grand Island, Lake	31
Glen Saint Mary, Baker	31
Hawthorne, Alachua	31
Lawtey, Bradford	30

Data through Jul 17, 2020 verified as of Jul 18, 2020 at 09:25 AM

Data in this report are provisional and subject to change.

	aic iiid
City and county	Cases
Greenville, Madison	30
Silver Springs, Marion	29
Missing, Unknown	29
Celebration, Osceola	29
Indian Harbour Beach, Brevard	28
Missing, Washington	28
Cutler Bay, Dade	28
Sanderson, Baker	28
Center Hill, Sumter	28
Christmas, Orange	27
Missing, Leon	26
Ocklawaha, Marion	26
San Antonio, Pasco	26
Melrose, Putnam	25
Missing, Walton	25
Lake Hamilton, Polk	25
Howey-In-The-Hills, Lake	25 24
Apalachicola, Franklin	24
Elkton, St. Johns	24
Lauderdale By The Sea, Broward Hallandale Beach, Broward	24
Missing, Calhoun	24
Mcdavid, Escambia	24
Mcalpin, Suwannee	23
Malabar, Brevard	23
Lee, Madison	23
Poinciana, Polk	23
Lake Helen, Volusia	23
Canal Point, Palm Beach	23
Inlet Beach, Walton	22
Princeton, Dade	22
Reddick, Marion	22
Florida Dept Of Corrections, Union	22
Felda, Hendry	22
Grand Ridge, Jackson	22
Citrus Springs, Citrus	22
Coleman, Sumter	22
Missing, Gulf	22
Hypoluxo, Palm Beach	21
Stock Island, Monroe	21
Missing, Baker	21
Madeira Beach, Pinellas	21
Juno Beach, Palm Beach	20
Fern Park, Seminole	20
Bokeelia, Lee	20
Missing, Sumter	19
Missing, Holmes	19
Sunny Isles Beach, Dade	19
Big Pine Key, Monroe	19
Babson Park, Polk	19
Ochopee, Collier	19
Florida State University, Leon	19
Osteen, Volusia	19
Steinhatchee, Taylor	19
Patrick Air Force Base, Brevard	19
Atlantis, Palm Beach	18
Malone, Jackson	18
Kissimmee, Orange	18
Astor, Lake	18

Data through Jul 17, 2020 verified as of Jul 18, 2020 at 09:25 AM

Data in this report are provisional and subject to change.

Note that city is not always received as part of	the initia
City and county	Cases
Micanopy, Alachua	18
Missing, Gilchrist	17
The Villages, Lake	17
Naranja, Dade	17
Missing, Bay	17
Hosford, Liberty	17
Astatula, Lake	17
Greensboro, Gadsden	17
Lady Lake, Sumter	17
Fountain, Bay	17
Miami Springs, Dade	17
Hialeah Gardens, Dade	16
Belleair Beach, Pinellas	16
Alford, Jackson	16
Laurel Hill, Okaloosa	16
Weirsdale, Marion	16
Temple Terrace, Hillsborough	16
Saint James City, Lee	16
Bradenton Beach, Manatee	16
Floral City, Citrus	16
Belleair, Pinellas	16
Wellborn, Suwannee	15
Valparaiso, Okaloosa	15
Grant-Valkaria, Brevard	15
Bryceville, Nassau	15
North Bay Village, Dade	15
Kendall, Dade	15 15
Missing, Wakulla Morriston, Levy	15
Unknown, Orange	15
Eastpoint, Franklin	14
Missing, Jefferson	14
Crystal Beach, Pinellas	14
Longboat Key, Manatee	14
Summerland Key, Monroe	14
Odessa, Pasco	14
Yalaha, Lake	14
Kindred, Osceola	13
Sumterville, Sumter	13
Alafaya, Orange	13
Sweetwater, Dade	13
Anthony, Marion	13
Oak Hill, Volusia	13
Waverly, Polk	13
Carrollwood, Hillsborough	13
San Mateo, Putnam	12
Golden Beach, Dade	12
Missing, Suwannee	12
Eglin Air Force Base, Okaloosa	12
Baldwin, Duval	12
Haverhill, Palm Beach	12
Fort Denaud, Hendry	11
Holmes Beach, Manatee	11
Holt, Okaloosa	11
Paisley, Lake	11
Village Of Palmetto Bay, Dade	11
Lighthouse Point, Broward	11
Welaka, Putnam	11
Okahumpka, Lake	11

Data through Jul 17, 2020 verified as of Jul 18, 2020 at 09:25 AM

Data in this report are provisional and subject to change.

Note that dry is not always received as part of	the mit
City and county	Cases
Miami Shores, Dade	11
Edgewood, Orange	11
Missing, Liberty	11
Missing, Charlotte	11
Singer Island, Palm Beach	11
Lamont, Jefferson	10
Tice, Lee	10
Carrabelle, Franklin	10
West Park, Broward	10
Heathrow, Seminole	10
Missing, Bradford	10
Callaway, Bay	10
Nocatee, Desoto	10
Placida, Charlotte	10
Hollister, Putnam	10
Ona, Hardee	10
Westville, Holmes	10
Waldo, Alachua	9
Altoona, Lake	9
Mangonia Park, Palm Beach	9
Lake Suzy, Desoto	9
Bascom, Jackson	9
Goulds, Dade	9
Ponce Inlet, Volusia	9
Barefoot Bay, Brevard	9
Caryville, Washington	9
Bellview, Escambia	9
Unknown, Dade	8
Fruit Cove, St. Johns	8
Florahome, Putnam	8
Missing, Glades	8
Clarksville, Calhoun	8
Intercession City, Osceola	8
Tierra Verde, Pinellas	8
Sopchoppy, Wakulla	8
Balm, Hillsborough	8
Santa Fe, Alachua	8
Sun City, Hillsborough	8
Bay Harbor Islands, Dade	8
Dania Beach, Broward	8
Missing, Okeechobee	8
Walnut Hill, Escambia	7
Treasure Island, Pinellas	7
Missing, Dixie	7
Inglis, Levy	7
Bayonet Point, Pasco	7
Ocean Ridge, Palm Beach	7
Missing, Alachua	7
Terra Ceia, Manatee	7
Georgetown, Putnam	7
North Redington Beach, Pinellas	7
Brooker, Bradford	7
Reunion, Osceola	7
Winter Park, Seminole	7
Tyndall Air Force Base, Bay	7
Sebastian, Brevard	7
Pinetta, Madison	6
Sydney, Hillsborough	6
Kathleen, Polk	6

Data through Jul 17, 2020 verified as of Jul 18, 2020 at 09:25 AM

Data in this report are provisional and subject to change.

City and county	Cases
Lutz, Pasco	6
Palma Sola, Manatee	6
Pensacola Beach, Santa Rosa	6
Hampton, Bradford	6
Labelle, Glades	6
Matlacha, Lee	6
Kinard, Calhoun	6
Harmony, Osceola	6
Tioga, Alachua	6
Venus, Highlands	6
Eloise, Polk	6
Hiawassee, Orange	5
Key Colony Beach, Monroe	5
Poinciana, Osceola	5
Wabasso, Indian River	5
Destin, Walton	5
Wahneta, Polk	5
Buena Ventura Lakes, Osceola	5
Campbellton, Jackson	5
Highland City, Polk	5
Missing, Lafayette	5
La Crosse, Alachua	5
Fort Mccoy, Marion	5
Missing, Taylor	5
Palmdale, Glades	5 5
Saint Pete Beach, Pinellas	4
Ponce De Leon, Walton Maitland, Seminole	4
	4
Homeland, Polk Bay Pines, Pinellas	4
Penney Farms, Clay	4
Plymouth, Orange	4
Long Boat Key, Manatee	4
Cloud Lake, Palm Beach	4
Jacksonville, Unknown	4
Mayport, Duval	4
Mango, Hillsborough	4
Pembroke Park, Broward	4
Miami, Unknown	4
Siesta Key, Sarasota	4
Ridge Manor, Pasco	4
Missing, Putnam	4
Kenansville, Osceola	4
Eaton Park, Polk	4
Perdido Key, Escambia	4
Nichols, Polk	4
West Delray Beach, Palm Beach	4
Ponce De Leon, Holmes	4
Nobleton, Hernando	4
Northdale, Hillsborough	4
Altamonte Springs, Orange	4
Lorida, Highlands	4
Lehigh, Lee	4
Tallevast, Manatee	4
Ybor City, Hillsborough	4
Indian Lake Estates, Polk	4
Enterprise, Volusia	4
Hernando Beach, Hernando	3
Centerville, Leon	3

Data through Jul 17, 2020 verified as of Jul 18, 2020 at 09:25 AM

Data in this report are provisional and subject to change.

City and county	Cases
Lacoochee, Pasco Maxville, Duval	3
	3
Steinhatchee, Dixie Saint Marks, Wakulla	3
Homosassa Springs, Citrus	3
Eatonville, Orange Leisure City, Dade	3
•	3
Missing, Franklin Celebration, Orange	3
Perrine, Dade	3
Port Saint John, Brevard	3
Saint Leo, Pasco	3
Oneco, Manatee	3
Westchase, Hillsborough	3
Fpo, Duval	3
Elfers, Pasco	3
Gulf Stream, Palm Beach	3
Cedar Key, Levy	3
City Of Sunrise, Broward	3
	3
Dowling Park, Suwannee Braden River, Manatee	3
	3
Mayport Naval Housing, Duval	3
Hollywood, Unknown	
Mount Plymouth, Lake	3
Miromar Lakes, Lee	3
Unknown, Broward	3
Micco, Brevard	
Lynbrook, Broward	3
Lake Monroe, Seminole Captiva, Lee	3
Belleair Bluffs, Pinellas	3
	3
Bagdad, Santa Rosa Fort Lauderdale, Unknown	3
Ferndale, Lake	3
Palm Shores, Brevard	3
Missing, Union	3
Orlando, Seminole	3
Shady Grove, Taylor	3
Graceville, Holmes	3
Fisher Island, Dade	3
Buckingham, Lee	3
Candler, Marion	3
Boca Grande, Lee	3
Bradley, Polk	3
Davenport, Osceola	3
Bonifay, Washington	3
Green Acres, Palm Beach	3
Dinsmore, Duval	3
Ebro, Washington	3
Paxton, Walton	3
Azalea Park, Orange	3
Anna Maria, Manatee	3
Duette, Manatee	3
East Lake, Marion	3
Cutler Ridge, Dade	3
Missing, Hamilton	3
Panacea, Wakulla	3
Trilby, Pasco	3
Mexico Beach, Bay	2
Monico Bodon, Bay	_

Data through Jul 17, 2020 verified as of Jul 18, 2020 at 09:25 AM

Data in this report are provisional and subject to change.

Note that city is not always received as part of	die iiid
City and county	Cases
Crystal Springs, Pasco	2
Cudjoe Key, Monroe	2
Horseshoe Beach, Dixie	2
Long Key, Monroe	2
Lealman, Pinellas	2
Yankeetown, Levy	2
Forest City, Orange	2
Alturas, Polk	2
Chokoloskee, Collier	2
Lake Harbor, Palm Beach	2
Lake City, Suwannee	2
Orlando, Brevard	2
Hallandle Beach, Broward	2
Laurel, Sarasota	2
Manalapan, Palm Beach	2
Inlet Beach, Bay	2
Sunny Hills, Washington	2
Tangerine, Orange	2
Milton, Escambia	2
North Venice, Sarasota	2
Pine Hills, Orange	2
Oklawaha, Marion	2
Hawthorne, Putnam	2
Archer, Levy	2
Lake Como, Putnam	2
Jensen Beach, St. Lucie	2
Loxahatchee Groves, Palm Beach	2
Lockhart, Orange	2
Valkaria, Brevard	2
West Villages, Sarasota	2
Trenton, Levy	2
University Park, Manatee	2
Saint Lucie West, St. Lucie Ponte Vedra, Duval	2
Mulberry, Hillsborough	2
Union Park, Orange	2
Virginia Gardens, Dade	2
New Smyrna, Volusia	2
Sand Lake, Orange	2
Pasadena, Pinellas	2
West Palm Beach, Unknown	2
At Large, Broward	2
Goodland, Collier	2
Durant, Hillsborough	2
Miami, Martin	2
Lake Butler, Bradford	2
Earleton, Alachua	2
Gonzalez, Escambia	2
Longboat Key, Sarasota	2
Clewiston, Palm Beach	2
Aloma, Orange	2
Branford, Lafayette	2
Rubonia, Manatee	2
San Carlos Park, Lee	2
Sorrento, Orange	2
Orange Lake, Marion	2
Ormond Beach, Flagler	2
Pompano Beach, Unknown	2
Lulu, Columbia	2

Data through Jul 17, 2020 verified as of Jul 18, 2020 at 09:25 AM

Data in this report are provisional and subject to change.

Note that city is not always received as part of	arc irria
City and county	Cases
Lamont, Taylor	2
Land O Lakes, Hillsborough	2
Gulf Breeze, Escambia	2
Ft Pierce, St. Lucie	2
Venice, Manatee	2
Unknown, Seminole	2
Sugarloaf, Monroe	2
Unknown, Volusia	1
Westville, Walton	1
Port Saint Lucie, Palm Beach	1
Rocky Point, Hillsborough	1
Saint Johns, Duval	1
Pensacola Beach, Escambia	1
Pine Castle, Orange Glenwood, Volusia	1
Hallandale, Unknown	1
Homeless, Hillsborough	1
Homeless, Monroe	1
Hutchinson Island, St. Lucie	1
Alpharetta, Broward	1
Cape Cord, Lee	1
Clarcona, Orange	1
Coconut Ck, Unknown	1
Layton, Monroe	1
Lehigh Acers, Lee	1
N. Lauderdale, Broward	1
Miccosukee, Leon	1
Milligan, Okaloosa	1
Miami, Lee	1
Rivera Beach, Palm Beach	1
Perth Amboy, Hillsborough	1
Panama City, Unknown	1
Miami Gardens, Unknown	1
Morriston, Marion	1
Mount Dora, Seminole	1
Naples, Lee	1
North Fort Myers, Charlotte	1
North Laud, Unknown	1
Sanford, Orange	1
Sharpes, Brevard	1
Uknown, Unknown	1
Unable To Obtain, Palm Beach	1
University Of Tampa, Hillsborough Watersound, Bay	1
Yeehaw, Okeechobee	1
Cape Haze, Charlotte	1
Alva, Escambia	1
Bayou George, Bay	1
Clearwater, Pasco	1
Duck Key, Monroe	1
Davie, Unknown	1
Mesa, Unknown	1
Jacksonville Naval Air Station, Duval	1
Jacksonville Naval Hospital, Duval	1
Homossa, Orange	1
Hudson, Pinellas	1
Indian Creek Village, Dade	1
Jena, Taylor	1
Lauderhill, Unknown	1

Data through Jul 17, 2020 verified as of Jul 18, 2020 at 09:25 AM

Data in this report are provisional and subject to change.

City and county	Cases
Litchfield Park, Unknown	1
Laurel Hill, Walton	1
Mayport Naval Station, Duval	1
Mount Dora, Orange	1
New Church, Palm Beach	1
New Port Richey, Hillsborough	1
El Jobean, Charlotte	1
Franklin, Orange	1
Haines City, Orange	1
Austin, Dade	1
Apo, Collier	1
Astor, Volusia	1
Clearwater, Hillsborough	1
Weston, Unknown	1
Winter Springs, Orange	1
Pensacola Naval Hospital, Escambia	1
Orange Park, Duval	1
Orlando, Osceola	1
Point Washington, Walton	1
Seacrest, Bay West Hollywood, Broward	1
Unknown Out Of Area, Palm Beach	1
Unknown, Duval	1
Oakland Park, Unknown	1
North Port, Manatee	1
Okeechobee, Martin	1
Palma Ceia, Hillsborough	1
Pennsacola, Escambia	1
Pooler, Broward	1
Salem, Taylor	1
Samoset, Manatee	1
Sarasota, Unknown	1
Seacrest, Walton	1
South Palm Beach, Palm Beach	1
St Cloud, Orange	1
Wakulla Springs, Wakulla	1
University Of Miami, Dade	1
Unknown, Manatee	1
Twentynine Palms, Broward	1
Windermere, Unknown	1
Xifamk, Dade	1
Miami Dade, Unknown	1
Miamksaohes, Dade	1
Indian River Shores, Indian River	1
Indian Rock Beach, Pinellas	1
Hillsboro Beach, Broward	1
Holder, Citrus	1
Cypress Gardens, Polk	1
Everglades National Park, Dade	1
Fanning Springs, Gilchrist	1
Fernandina, Nassau	1
Port Everglades, Broward	1
Orlando, Columbia	1
Seven Springs, Pasco	1
River Ranch, Polk	1
Palm Beach Shores, Palm Beach	1
Quail Heights, Dade	
Ramrod Key, Monroe Tallahassee, Unknown	1
rananassee, onknown	1

Data through Jul 17, 2020 verified as of Jul 18, 2020 at 09:25 AM

Data in this report are provisional and subject to change.

Note that city is not always received as part of	
City and county	Cases
The Villages, Marion	1
Wintergarden, Orange	1
Venice, Hillsborough	1
West Bradenton, Manatee	1
Louisville, Broward	1
Lowell, Marion	1
Jupiter, Duval	1
Immokalee, Lee	1
Indian Shores, Pinellas	1
Laud-By-The-Sea, Broward	1
Boca Raton, Orange	1
Hallandale Beach, Unknown	1
Davenport, Orange	1
Olustee, Baker	1
Pine Ridge, Citrus	1
Okeechobee, St. Lucie	1
Parker, Bay	1
Miamf, Dade	1
Wesley Chapel, Alachua	1
Weston, Dade	1
Unknown, Columbia	1
Unknown, Palm Beach	1
Watersound, Walton	1
Switzerland, St. Johns	1
Tampa Palms, Hillsborough	1
Tewksbury, Orange	1
Tampa, Pinellas	1
South Daytona Beach, Volusia	1
Sewalls Point, Martin San Antonio, Unknown	1
Jacksonville, Clay	1
Hollywood, Dade	1
Kissimmee, Brevard	1
Grandin, Putnam	1
Florence Villa, Polk	1
FI, Dade	1
Fellsmele, Brevard	1
Estero, Collier	1
Celeste, Broward	1
Cortez, Manatee	1
Clermont, Orange	1
Clermont, Polk	1
Doctors Inlet, Clay	1
Bay Lake, Orange	1
Beverly Beach, Flagler	1
Aollywoss, Dade	1
Arnondale, Hillsborough	1
Murdock, Charlotte	1
Loughman, Polk	1
Logwood, Seminole	1
Cosselberry, Orange	1
Darien, Pasco	1
Deltona , Volusia	1
Bostwick, Putnam	1
Bartow, Unknown	1
Cassadaga, Volusia	1
Champions Gate, Polk	1
Gastonia, Polk Goldenrod, Seminole	1
dolucillou, Schillole	Т

Data through Jul 17, 2020 verified as of Jul 18, 2020 at 09:25 AM

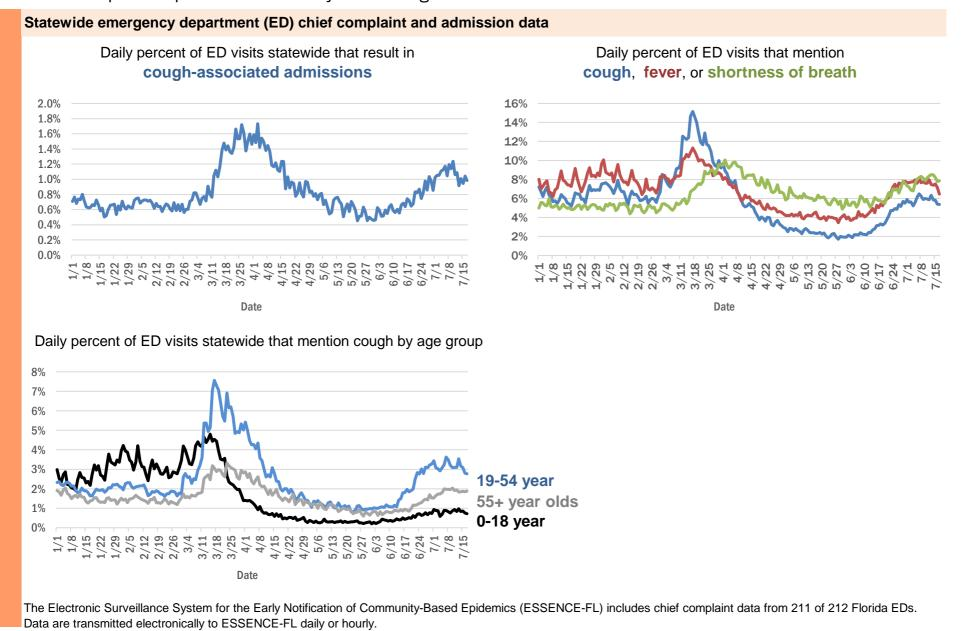
Data in this report are provisional and subject to change.

City and county	Cases
Woodville, Leon	1
Palm Coast, Orange	1
Saint Cloud, Orange	1
Saint Petersburg, Dade	1
Wimauma, Manatee	1
Telogia, Liberty	1
Scottsmoor, Brevard	1
Madison, Unknown	1
Live Oak, Columbia	1
Hurlburt Field, Okaloosa	1
Hialeah, Unknown	1
General Delivery, Pasco	1
Gibsonia, Polk	1
Greenacres, Unknown	1
Daytona Beach Shores, Volusia	1
Doral, Broward	1
Everett, Dade	1
Everglades City, Collier	1
Fort Charlotte, Charlotte	1
Apopka, Unknown	1
Alligator Point, Wakulla	1
Bayshore Gardens, Manatee	1
Bonita Springs, Collier	1
Olrando, Orange	1
Ocala, Unknown	1
Ocean Breeze, Martin	1
Nokomis, Palm Beach	1
Port Salerno, Martin	1
Redington Beach, Pinellas	1
Saint Cloud, Manatee	1
Town N Country, Hillsborough	1
Tampa, Orange	1
South Fort Myers, Lee	1
University Of Central FI, Orange	1
Valrico, Orange	1
Winterpark, Unknown	1
Wewahitchka, Calhoun	1
Total	333,201

COVID-19: additional surveillance information

Data through Jul 17, 2020 verified as of Jul 18, 2020 at 09:25 AM

Data in this report are provisional and subject to change.



COVID-19: All persons with tests reported

Data through Jul 17, 2020 verified as of Jul 18, 2020 at 09:25 AM

Data in this report are provisional and subject to change.

The table below includes persons with laboratory results that the Department of Health has received electronically or by mail/fax for Florida residents and non-Florida residents.

	Awaiting	Tionua residents			Percent	_
County	testing	Inconclusive	Negative	Positive	positive	Total tested
Dade	189	920	401,800	81,026	17%	483,746
Broward	106	313	270,647	38,131	12%	309,091
Palm Beach	196	399	182,411	25,045	12%	207,855
Hillsborough	148	251	161,154	23,103	13%	184,508
Orange	366	235	183,977	22,518	11%	206,730
Duval	99	196	140,634	15,903	10%	156,733
Pinellas	36	95	121,860	13,019	10%	134,974
Lee	20	26	78,021	12,397	14%	90,444
Polk	27	70	62,313	9,030	13%	71,413
Collier	153	45	41,569	7,577	15%	49,191
Manatee	3	34	57,176	6,280	10%	63,490
Osceola	66	75	38,087	5,725	13%	43,887
Escambia	18	20	47,272	5,557	11%	52,849
Seminole	28	48	47,762	5,150	10%	52,960
Volusia	25	62	50,699	4,959	9%	55,720
Pasco	52	39	46,804	4,769	9%	51,612
Sarasota	29	25	51,689	4,065	7%	55,779
Brevard	5	42	61,818	4,060	6%	65,920
St. Lucie	221	44	28,532	3,500	11%	32,076
Lake	45	29	45,129	3,206	7%	48,364
Martin	37	32	18,418	3,058	14%	21,508
Leon	14	79	40,237	2,884	7%	43,200
Alachua	2	18	53,332	2,531	5%	55,881
St. Johns	34	31	28,393	2,326	8%	30,750
Marion	164	20	32,193	2,259	7%	34,472
Clay	9	13	23,921	1,980	8%	25,914
Bay	2	24	15,787	1,852	10%	17,663
Santa Rosa	1	16	18,090	1,822	9%	19,928
Okaloosa	25	20	19,079	1,753	8%	20,852
Indian River	35	9	18,975	1,504	7%	20,488
Charlotte	5	10	17,225	1,382	7%	18,617
Hendry	1	11	5,412	1,347	20%	6,770
Columbia	3	33	7,845	1,181	13%	9,059
Hernando		3	13,303	1,110	8%	14,416
Desoto	9	19	6,478	1,055	14%	7,552
Putnam	3	6	8,742	926	10%	9,674
Suwannee		8	4,912	878	15%	5,798
Monroe	39	9	8,333	810	9%	9,152
Sumter	45	12	12,428	787	6%	13,227
Gadsden	1	17	7,132	779	10%	7,928
Jackson	2	12	6,592	769	10%	7,373
Citrus	7	8	13,245	766	5%	14,019
Walton		4	5,349	766	13%	6,119
Highlands	6	15	11,249	708	6%	11,972
Hardee		3	2,978	694	19%	3,675
Nassau	17	17	10,486	682	6%	11,185
Okeechobee	2	6	4,270	633	13%	4,909
Flagler	5	11	10,643	612	5%	11,266

COVID-19: All persons with tests reported

Data through Jul 17, 2020 verified as of Jul 18, 2020 at 09:25 AM

Data in this report are provisional and subject to change.

The table below includes persons with laboratory results that the Department of Health has received electronically or by mail/fax for Florida residents and non-Florida residents.

County	Awaiting testing	Inconclusive	Negative	Positive	Percent positive	Total tested
Hamilton	1	2	3,043	505	14%	3,550
Madison	1	18	3,638	431	11%	4,087
Unknown		21	3,682	400	10%	4,103
Levy		11	4,102	332	7%	4,445
Liberty		2	2,448	293	11%	2,743
Holmes		7	2,989	286	9%	3,282
Glades		1	626	264	30%	891
Wakulla	1	9	3,365	258	7%	3,632
Washington	3	1	2,432	251	9%	2,684
Baker	8		3,309	220	6%	3,529
Gilchrist		5	2,673	201	7%	2,879
Taylor		1	2,012	200	9%	2,213
Calhoun	3	7	1,380	199	13%	1,586
Bradford	1	3	3,243	185	5%	3,431
Dixie		1	1,715	160	9%	1,876
Union		1	2,687	141	5%	2,829
Gulf		4	2,490	135	5%	2,629
Jefferson	1	1	1,599	110	6%	1,710
Lafayette		2	663	71	10%	736
Franklin	1	2	1,922	52	3%	1,976
State-Call Center				1	100%	1
Total	2,320	3,533	2,594,419	337,569	11%	2,935,521

Data through Jul 17, 2020 verified as of Jul 18, 2020 at 09:25 AM

Data in this report are provisional and subject to change.

Reporting lab	Inconclusive	Negative	Positive	Percent positive	Total
QUEST DIAGNOSTICS - TAMPA	2,099	510,243	66,206	11%	578,548
LABORATORY CORPORATION OF AMERICA	497	437,606	61,166	12%	499,269
BIO REFERENCE LABORATORIES, INC	2,351	325,580	54,184	14%	382,115
GENETWORX	662	294,445	24,625	8%	319,732
REALTOX LABS LLC	977	133,690	17,895	12%	152,562
ADVENT HEALTH LAB	105	96,316	12,566	12%	108,987
NORTHWEST LABORATORY	81	103,982	3,266	3%	107,329
CURATIVE_LABS	1,112	74,647	2,554	3%	78,313
KORVALABS, INC	410	59,458	1,890	3%	61,758
MEDICAL DIAGNOSTIC LABORATORIES	367	53,157	6,732	11%	60,256
BIOCOLLECTIONS WORLDWIDE, INC	96	46,295	7,282	14%	53,673
MAYO CLINIC LABORATORIES	75	47,497	4,139	8%	51,711
BAYCARE LABORATORIES LLC	197	41,937	4,304	9%	46,438
QUEST DIAGNOSTICS NICHOLS INSTITUTE, INC.	132	41,562	4,744	10%	46,438
MEMORIAL REGIONAL HOSPITAL SOUTH	17	37,291	8,223	18%	45,531
ORLANDO REG MED CENTER CLINICAL LAB	334	34,367	4,047	10%	38,748
SACRED HEART HOSPITAL LABORATORY	2	35,077	3,460	9%	38,539
BPHL-JACKSONVILLE	10	30,674	5,651	16%	36,335
TAMPA GENERAL HOSPITAL	4	31,404	2,215	7%	33,623
TESTING MATTERS INC		29,458	3,900	12%	33,358
DIATHERIX LABORATORIES		29,348	3,522	11%	32,870
UF PATHLABS	33	31,844	977	3%	32,854
JACKSON MEMORIAL HOSPITAL CLINICAL LAB	79	23,405	5,103	18%	28,587
ARUP LABORATORIES		25,952	1,746	6%	27,698
VIRACOR-EUROFINS LABORATORIES		20,594	6,557	24%	27,151
BPHL-MIAMI	172	19,499	3,600	15%	23,271
SHANDS AT THE UNIVERSITY OF FLORIDA	28	18,906	820	4%	19,754
BPHL-TAMPA (SPECTRUM BLVD)	43	16,906	2,466	13%	19,415
AIT LABORATORIES		16,674	1,855	10%	18,529
LAKELAND REGIONAL MEDICAL CENTER	33	14,449	1,516	9%	15,998
ST VINCENT'S MEDICAL CENTER - RIVERSIDE	1	14,065	1,452	9%	15,518
WALGREENS	9	13,173	2,091	14%	15,273
CAPE CORAL HOSPITAL CLINICAL LABORATORY	_	12,646	2,268	15%	14,914
BROWARD GENERAL MEDICAL CENTER-CLINICAL LAB	2	11,464	1,439	11%	12,905
ELABNETWORK	1	11,509	1,015	8%	12,525
STATLAB_MOBILE	_	10,640	751	7%	11,391
BAPTIST HOSPITAL OF MIAMI CLINICAL LABORATORY	5	9,505	1,652	15%	11,162
SHANDS JACKSONVILLE MEDICAL CENTER INC	31	9,883	718	7%	10,632
CLEVELAND CLINIC HOSPITAL LAB	3	9,321	860	8%	10,184
FLORIDA HOSPITAL - TAMPA	5	9,037	789	8%	9,831
BAPTIST MEDICAL CENTER JACKSONVILLE	1	9,228	545	6%	9,774
NAPLES COMMUNITY HOSPITAL	11	8,748	907	9%	9,666
ADVENTHEALTH DAYTONA BEACH	15	8,956	581	6%	9,552
ST JOSEPHS HOSPITAL LABORATORY	6	7,681	905	11%	8,592
PALMETTO GENERAL HOSPITAL LAB	2	6,351	1,909	23%	8,262
LABCORP BURLINGTON (ELR)	2	7,467	237	3%	7,706
INTEGRATED REGIONAL LABORATORIES LLP		6,587	983	13%	7,570

Data through Jul 17, 2020 verified as of Jul 18, 2020 at 09:25 AM

Data in this report are provisional and subject to change.

Reporting lab	Inconclusive	Negative	Positive	Percent positive	Total
MOUNT SINAI MEDICAL CENTER	3	6,697	684	9%	7,384
MORTON PLANT HOSPITAL-ADLER INSTITUTE	7	6,611	517	7%	7,135
JFK MEDICAL CENTER LAB	1	5,970	1,104	16%	7,075
REAL DIAGNOSTICS	77	6,449	465	7%	6,991
SARASOTA MEMORIAL HOSPITAL MAIN LAB	12	6,149	537	8%	6,698
TALLAHASSEE MEMORIAL HOSPITAL	1	6,238	425	6%	6,664
SOUTH MIAMI HOSPITAL LAB	8	5,776	846	13%	6,630
SAINT MARY'S MEDICAL CENTER	8	5,566	851	13%	6,425
NORTH FLORIDA REGIONAL MEDICAL CENTER		5,848	464	7%	6,312
BRANDON REGIONAL HOSPITAL	_	5,178	925	15%	6,103
MEMORIAL REGIONAL HOSPITAL CLINICAL LABORATORY	6	5,545	413	7%	5,964
WELLINGTON REGIONAL MED CTR LAB	3	4,989	819	14%	5,811
FLORIDA HOSPITAL WATERMAN LABORATORY	10	5,258	380	7%	5,648
INDIAN RIVER MEDICAL CENTER LAB		5,358	270	5%	5,628
JUPITER MEDICAL CENTER LAB	12	4,690	709	13%	5,411
MILLENNIUM PHYSICIAN GROUP		4,499	894	17%	5,393
LARKIN COMMUNITY HOSPITAL	10	4,529	836	16%	5,375
ECCO LAB GROUP CO	138	4,090	1,022	19%	5,250
NICKLAUS CHILDREN'S HOSPITAL	10	4,477	675	13%	5,162
BAPTIST HOSPITAL OF MIAMI MOLECULAR DIAGNOSTICS	44	4,342	593	12%	4,979
UNIVERSITY OF MIAMI HOSPITAL	9	3,956	992	20%	4,957
DELRAY MEDICAL CENTER	2	4,224	552	12%	4,778
AEGIS SCIENCES CORPORATION	26	4,434	251	5%	4,711
ST ANTHONY'S HOSPITAL LAB	10	4,142	546	12%	4,698
HOMESTEAD HOSPITAL CLINICAL LABORATORY		3,736	941	20%	4,677
PANCARE OF FLORIDA INC		4,503	116	3%	4,619
MEMORIAL HOSPITAL JACKSONVILLE	8	3,686	875	19%	4,569
ARNOLD PALMER MEDICAL CENTER CLINICAL LAB		4,339	93	2%	4,432
WEST KENDALL BAPTIST HOSPITAL LABORATORY	2	3,494	783	18%	4,279
MAKO MEDICAL LABORATORIES	35	3,667	572	13%	4,274
WINTER HAVEN HOSPITAL CLINICAL LABORATORY	1	3,579	641	15%	4,221
ST JOSEPHS HOSPITAL SOUTH LABORATORY	3	3,551	519	13%	4,073
OSCEOLA REGIONAL MEDICAL CENTER	1	3,410	599	15%	4,010
MEASE COUNTRYSIDE LAB	_	3,536	355	9%	3,891
GOOD SAMARITAN MEDICAL CENTER LAB	1		631	16%	
	1	3,248			3,880
ORANGE PARK MEDICAL CENTER	4	2,977	725	20%	3,706
GULF COAST MEDICAL CENTER MICROLAB		2,756	928	25%	3,684
BAPTIST MEDICAL CENTER SOUTH	4	3,344	253	7%	3,597
QUEST DIAGNOSTICS NICHOLS INSTITUTE - SJC (ELR)	4	3,130	427	12%	3,561
LAWNWOOD REGIONAL MEDICAL CENTER	1	2,996	442	13%	3,439
NEW YORK STATE ELR - SUNRISE MEDICAL LABORATORIES		3,288	77	2%	3,365
FLORIDA HOSPITAL HEARTLAND MED CTR CLINICAL LAB	1	3,044	252	8%	3,297
WESTSIDE REGIONAL MED CTR	2	2,699	556	17%	3,257
MEMORIAL HOSPITAL WEST LABORATORY SERVICES	7	2,909	296	9%	3,212

Data through Jul 17, 2020 verified as of Jul 18, 2020 at 09:25 AM

Data in this report are provisional and subject to change.

Reporting lab	Inconclusive	Negative	Positive	Percent positive	Total
MANATEE MEMORIAL HOSPITAL		2,860	339	11%	3,199
WEST BOCA MEDICAL CENTER LAB		2,846	343	11%	3,189
HALIFAX MEDICAL CENTER LAB	3	2,743	412	13%	3,158
APPLIED INGENUITY DIAGNOSTICS LLC		2,987	165	5%	3,152
AVENTURA HOSPITAL LAB		2,324	806	26%	3,130
Lee Memorial Hospital		2,550	569	18%	3,119
HEALTH PARK MEDICAL CENTER CLINICAL LAB		2,475	621	20%	3,096
BAPTIST HOSPITAL LABORATORY	4	2,664	412	13%	3,080
MERCY HOSPITAL A CAMPUS OF PLANTATION GEN HOSP LAB	1	2,326	736	24%	3,063
FLORIDA HOSPITAL WESLEY CHAPEL	1	2,763	267	9%	3,031
CLEVELAND CLINIC MARTIN SOUTH HOSPITAL		2,768	253	8%	3,021
CORAL GABLES HOSPITAL CLINICAL LABORATORY		2,323	684	23%	3,007
PALM BEACH GARDENS MEDICAL CTR LAB		2,706	297	10%	3,003
NCH NORTH NAPLES HOSPITAL LAB	1	2,685	315	10%	3,001
BROWARD HEALTH NORTH CLINICAL LABORATORY		2,600	394	13%	2,994
WEST FLORIDA HOSPITAL LAB		2,391	603	20%	2,994
DOCTORS HOSPITAL	2	2,365	580	20%	2,947
LARGO MEDICAL CENTER		2,546	388	13%	2,934
CORAL SPRINGS MED CTR		2,649	271	9%	2,920
PALMS WEST HOSPITAL LAB	2	2,307	581	20%	2,890
BETHESDA HOSPITAL EAST	_	2,578	305	11%	2,883
NORTH SHORE MEDICAL CENTER		2,209	651	23%	2,860
OAK HILL HOSPITAL		2,606	249	9%	2,855
MOFFITT CANCER CENTER	5	2,790	26	1%	2,833
NORTHWEST MEDICAL CENTER	1	2,186	616	22%	2,803
DRS CLACK SPENCER WHITE & MCCORMACK PA D/B/A	1	2,338	383	14%	2,721
FLORIDA HOSPITAL ZEPHYRHILLS		2,505	176	7%	2,721
MARTIN HOSPITAL SOUTH LAB		2,503	90	3%	
FLORIDA HOSPITAL FLAGLER	2				2,594
BLAKE MEDICAL CENTER	2	2,360	139	6% 17%	2,501
FLORIDA MEDICAL CENTER - A CAMPUS OF NORTH SHORE	2	2,061 1,991	418 396	17%	2,479 2,389
Capital Regional Medical Ctr	2	1,992	397	17%	2,389
REGIONAL MEDCIAL CENTER BAYONET POINT	1	2,192	173	7%	2,366
NEMOURS CHILDRENS HOSPITAL	_	2,286	44	2%	2,330
QUEST DIAGNOSTICS - WEST HILLS	2	2,172	79	4%	2,253
FLORIDA HOSPITAL OF CARROLLWOOD		1,910	318	14%	2,228
MEDICAL CENTER OF TRINITY CLINICAL LABORATORY		1,868	326	15%	2,194
NORTHSIDE HOSPITAL AND HEART INSTITUTE		1,879	306	14%	2,185
PLANTATION GENERAL HOSPITAL		1,627	542	25%	2,169
BAYFRONT MEDICAL CENTER	7	1,595	557	26%	2,159
MORTON PLANT-MEASE		2,005	151	7%	2,156
ST JOSEPHS NORTH HOSPITAL LAB		1,891	237	11%	2,128
IMPERIAL POINT MEDICAL CENTER		1,891	198	9%	2,089
FLORIDA HOSPITAL DELAND		1,746	312	15%	2,058
OCALA REGIONAL MEDICAL CENTER		1,870	172	8%	2,042

Data through Jul 17, 2020 verified as of Jul 18, 2020 at 09:25 AM

Data in this report are provisional and subject to change.

Reporting lab	Inconclusive	Negative	Positive	Percent positive	Total
MARTIN MEMORIAL HEALTH SYSTEM LABORATORY		1,880	154	8%	2,034
LAKE CITY MEDICAL CENTER		1,590	410	21%	2,000
CARDIOTROPIC LABS		1,530	458	23%	1,988
BAPTIST MEDICAL CENTER - BEACHES		1,847	111	6%	1,958
DR. P. PHILLIPS HOSPITAL		1,853	34	2%	1,887
LAKEWOOD RANCH MEDICAL CENTER		1,707	165	9%	1,872
CENTRAL FLORIDA REGIONAL HOSPITAL		1,591	238	13%	1,829
WESTCHESTER HOSPITAL	12	1,502	283	16%	1,797
GULF COAST MEDICAL CENTER LAB		1,502	275	15%	1,777
SOUTH FLORIDA BAPTIST HOSPITAL MICRO	1	1,515	259	15%	1,775
ST LUCIE MEDICAL CENTER		1,474	282	16%	1,756
SOUTH LAKE HOSPITAL CLINICAL LAB		1,670	30	2%	1,700
POINCIANA MEDICAL CENTER		1,203	429	26%	1,632
FLORIDA HOSPITAL NORTH PINELLAS	5	1,449	112	7%	1,566
BAPTIST MEDICAL CENTER - NASSAU		1,461	70	5%	1,531
OPTEO LABORATORY		1,500	29	2%	1,529
MEMORIAL HOSPITAL- MIRAMAR	8	1,390	114	8%	1,512
UNIVERSITY HOSPITAL AND MEDICAL CENTER		1,140	366	24%	1,506
PHYSICIANS REGIONAL MEDICAL CENTER - PINE RIDGE RD		1,216	279	19%	1,495
QUEST DIAGNOSTICS	2	1,239	230	16%	1,471
LEESBURG REGIONAL MEDICAL CENTER		1,320	141	10%	1,461
MEMORIAL HOSPITAL MICRO		1,308	149	10%	1,457
LEE HEALTH COCONUT POINT CLINICAL LAB	1	1,171	267	19%	1,439
WEST PALM HOSPITAL LAB		1,229	202	14%	1,431
ST PETERSBURG GENERAL HOSPITAL		983	391	28%	1,374
WEST MARION COMMUINITY HOSPTIAL LAB		1,268	95	7%	1,363
MEASE DUNEDIN HOSPITAL	1	1,211	123	9%	1,335
SOUTH SEMINOLE HOSPITAL LABORATORY		1,292	41	3%	1,333
ST VINCENT'S MEDICAL CENTER - SOUTHSIDE		1,307	26	2%	1,333
HIALEAH HOSPITAL	3	968	350	26%	1,321
MEMORIAL HOSPITAL PEMBROKE	2	1,162	141	11%	1,305
OVIEDO MEDICAL CENTER		1,090	196	15%	1,286
CITRUS MEMORIAL HOSPITAL LABORATORY		1,251	32	2%	1,283
QUEST DIAGNOSTICS LENEXA	3	1,189	72	6%	1,264
FORT WALTON BEACH MEDICAL CENTER		1,117	143	11%	1,260
MEDCOMP SCIENCES LLC	21	875	352	28%	1,248
SUNPATH MEDICAL DIAGNOSTICS LABORATORY	4	1,088	133	11%	1,225
DOCTORS HOSPITAL OF SARASOTA CLINICAL LABORATORY		1,104	112	9%	1,216
BAPTIST NORTH EMERGENCY CENTER		854	359	30%	1,213
VISTA CLINICAL		743	459	38%	1,202
CLINICORE LABS		1,112	88	7%	1,200
FLORIDA HOSPITAL FISH MEMORIAL		975	204	17%	1,179
QUEST NEW ENGLAND	1	1,098	38	3%	1,137
PALMS OF PASADENA HOSPITAL		964	153	14%	1,117
LOWER KEYS MEDICAL CENTER		984	74	7%	1,058
QUEST DIAGNOSTICS - ATLANTA		857	154	15%	1,011
QUEST DIAGNOSTICS - MIRAMAR	6	289	709	71%	1,004
					_,

Data through Jul 17, 2020 verified as of Jul 18, 2020 at 09:25 AM

Data in this report are provisional and subject to change.

Reporting lab	Inconclusive	Negative	Positive	Percent positive	Total
RAULERSON HOSPITAL		843	157	16%	1,000
SOUTH BAY HOSPITAL MICRO		838	139	14%	977
LMHS		901	75	8%	976
CLEVELAND CLINIC TRADITION HOSPITAL		839	111	12%	950
PUTNAM COMMUNITY MEDICAL CENTER		844	99	10%	943
ORLANDO VA MEDICAL CENTER		853	85	9%	938
BARTOW REGIONAL MEDICAL CENTER	1	785	136	15%	922
UHEALTH CORAL GABLES/LENNAR MED CTR		848	72	8%	920
PHYSICIANS REGIONAL MEDICAL CENTER - COLLIER BLVD	1	743	161	18%	905
VIKOR SCIENTIFIC	2	601	290	32%	893
BMCT Molecular Diagnostics Subsection		711	177	20%	888
THE VILLAGES REGIONAL HOSPITAL		811	75	8%	886
TWIN CITIES HOSPITAL		809	61	7%	870
CLEVELAND CLINIC MARTIN NORTH HOSPITAL		745	120	14%	865
ADVENTHEALTH OCALA LABORATORY		688	124	15%	812
BETHESDA HOSPITAL WEST		745	59	7%	804
ST VINCENTS CLAY COUNTY		775	23	3%	798
FLORIDA HOSPITAL ORLANDO		745	52	7%	797
AMERICAN HEALTH ASSOCIATES	5	484	299	38%	788
SYNERGY LABORATORIES	2	722	51	7%	775
P4 CLINICAL, LLC	9	617	123	16%	749
LAKESIDE MEDICAL CENTER		483	264	35%	747
HIGHLANDS REGIONAL MEDICAL CENTER		658	73	10%	731
QUEST DIAGNOSTICS INFECTIOUS DISEASE INC		287	379	57%	666
GULF BREEZE HOSPITAL LAB	1	579	85	13%	665
ENGLEWOOD COMMUNITY HOSPITAL		615	46	7%	661
ANNE BATES LEACH EYE HOSPITAL/ ABLEH MICROBIOLOGY LABORATORY		631	18	3%	649
AVENTUS BIOLABS	1	379	254	40%	634
CAPSTONE HEALTHCARE		424	207	33%	631
VISTA CLINICAL DIAGNOSTICS		356	271	43%	627
ACCESSDX	5	337	258	43%	600
SACRED HEART-EMERALD COAST		497	90	15%	587
BAPTIST EMERGENCY CENTER OAKLEAF		474	86	15%	560
ACCESS MEDICAL LABORATORIES		224	311	58%	535
ORLANDO HEALTH		10	512	98%	522
EGLIN AIRFORCE BASE LAB		477	38	7%	515
MARINERS HOSPITAL		444	64	13%	508
LEON MEDICAL CENTERS LLC		377	110	23%	487
BAPTIST HEALTH EMERGENCY CENTER COUNTRY WALK		410	62	13%	472
LAB24 INC			468	100%	468
PATIENTS CHOICE LABORATORIES		176	286	62%	462
QUEST DIAGNOSTICS WOOD DALE		418	44	10%	462
BAPTIST EMERGENCY CENTER CLAY		407	52	11%	459
VAMC ORLANDO		296	154	34%	450
MARTIN MEMORIAL HEALTH SYSTEMS LABORATORY		407	33	8%	440
PANCARE OF FLORIDA, INC			435	100%	435
LEE MEMORIAL HOSPITAL LAB			416	100%	416

Data through Jul 17, 2020 verified as of Jul 18, 2020 at 09:25 AM

Data in this report are provisional and subject to change.

Reporting lab	Inconclusive	Negative	Positive	Percent positive	Total
NCH HEALTHCARE SYSTEM MICROBIOLOGY LAB		1	403	100%	404
QUEST	1	71	328	82%	400
QUEST DIAGNOSTICS - IRVING	6	215	158	42%	379
QUEST DIAGNOSTICS NICHOLS INSTITUTE	5	351	15	4%	371
UNIVERSITY OF MIAMI HOSPITAL & CLINICS	1	335	32	9%	368
BARDMOOR LABORATORY	1	321	45	12%	367
LABCORP RTP	1	39	319	89%	359
HEALTHQUEST ESOTERICS		64	294	82%	358
SOUTHEAST ALABAMA MEDICAL CENT		322	25	7%	347
AVERO DIAGNOSTICS - IRVING		308	36	10%	344
TAMPA COMMUNITY HOSPITAL		213	128	38%	341
JACKSON HOSPITAL LAB		310	27	8%	337
NIGHT LITE PEDIATRICS		196	140	42%	336
PATHNOSTICS		21	314	94%	335
NCH NORTHEAST		222	112	34%	334
NONE		185	146	44%	331
CLARITY LABS		267	49	16%	316
MEMORIAL PEMBROKE 24/7 CARE CENTER		235	78	25%	313
DAVITA LABS		284	26	8%	310
ADVANCE MEDICAL OF NAPLES			306	100%	306
BIOREFERENCE LABORATORIES		25	280	92%	305
APPLIED INGENUITY DIAGNOSTICS		273	26	9%	299
WALGREEN CO	1	264	31	10%	296
BIO COLLECTIONS INC	1	151	139	48%	291
PATIENTS FIRST - MAHAN DRIVE		161	117	42%	278
BOSTON HEART DIAGNOSTICS CORP		265	12	4%	277
DYNIX DIAGNOSTICS		187	87	32%	274
JACKSON HOSPITAL CLINICAL LABORATORY		221	45	17%	266
PWN HEALTH	1	109	156	59%	266
ECCOLAB GROUP	1	73	188	72%	262
NEW YORK STATE ELR - NORTH SHORE LONG ISLAND JEWISH HEALTH		243	18	7%	261
NEW YORK STATE ELR - LENCO MEDICAL LABORATORY		241	12	5%	253
PHYSICIANS STAT LAB		133	109	45%	242
LUMINUS DIAGNOSTICS		166	70	30%	236
UAB HIGHLANDS LABORATORY		232	1	0%	233
MARTIN MEMORIAL LABORATORY AT ST LUCIE WEST		197	32	14%	229
MAKO GENOMICS		218	11	5%	229
INFORM DIAGNOSTICS		223	2	1%	225
NEW YORK STATE ELR - DEPARTMENT OF CLINICAL LABS		219	4	2%	223
FLO-MEDILAB SERVICES		80	139	63%	219
UHEALTH DEERFIELD BEACH/UMSYLVESTER DEERFIELD BEACH LABORATORY	1	205	13	6%	219
GENESIS REFERENCE LABORATORIES		1	215	100%	216
MEDSCAN LABORATORY INC		136	73	35%	209
NEW YORK STATE ELR - NYU HOSPITALS CENTER CLINICAL LABORATORIES		198	10	5%	208
MINUTECLINIC LLC #3703		178	30	14%	208
THERADOC		150	56	27%	206
THEINBOO					

Data through Jul 17, 2020 verified as of Jul 18, 2020 at 09:25 AM

Data in this report are provisional and subject to change.

Reporting lab	Inconclusive	Negative	Positive	Percent positive	Total
LABCORP		18	185	91%	203
CORE DIAGNOSTIC LABORATORIES LLC		173	27	14%	200
MILLENNIUM PATHOLOGY			189	100%	189
LAB CORP	1	60	125	67%	186
HENDRY REGIONAL MEDICAL CENTER		2	174	99%	176
ST CLOUD REGIONAL MEDICAL CENTER		126	43	25%	169
Assurance Scientific Laboratories		138	28	17%	166
ASCEND CLINICAL		157	3	2%	160
BAPTIST MD ANDERSON CANCER CENTER		159			159
GENESIS MEDICAL LABORATORY MIAMI FL.		78	79	50%	157
PATIENT'S FIRST		3	154	98%	157
JAY HOSPITAL CLINICAL LABORATORY		126	30	19%	156
TENNESSEE DOH - NASHVILLE	1	137	13	9%	151
ORLANDO VETERANS AFFAIRS MEDICAL CENTER		32	119	79%	151
NORTH FLORIDA PEDIATRICS-TALLAHASSEE		136	14	9%	150
ORLANDO VAMC		79	68	46%	147
SANFORD REFERENCE LAB		145			145
PATHGROUP LABS LLC		90	55	38%	145
BIOCERNA LLC	2	97	43	30%	142
CURATIVE LABS		3	136	98%	139
UNKNOWN		8	130	94%	138
EXPRESS GENE MOLECULAR DIAGNOSTIC LABORATORY		2	132	99%	134
NCH HEALTHCARE BONITA		92	41	31%	133
SMA SPECIALITY MEDICAL LAB		53	80	60%	133
NEW YORK STATE ELR - NEW YORK PRESBYTERIAN HOSPITAL CUMC CLINICAL		119	13	10%	132
MEMPHIS PATHOLOGY LABORATORY	1	124	5	4%	130
BMHSI-AEL MICROBIOLOGY LABORATORY	2	102	23	18%	127
HOLMES REGIONAL MEDICAL CENTER		3	124	98%	127
ADVENTHEALTH LAB			126	100%	126
LABCORP TAMPA	1	16	109	87%	126
BAY PINES VAMC CLINICAL LABORATORY		2	122	98%	124
FLAGLER HOSPITAL	3	15	106	85%	124
FLORIDA HOSPITAL WAUCHULA		63	60	49%	123
SUNRISE MEDICAL LABORATORIES		88	33	27%	121
MILLENNIUM PATHOLOGY/MICROBIOLOGY LABORATORY			120	100%	120
UAB UNIVERSITY OF ALABAMA HOSPITAL LAB		116	3	3%	119
QUALITOX LABORATORIES		96	22	19%	118
FLORIDA LABORATORY ANALYSIS		27	90	77%	117
VAMC WEST PALM LAB			117	100%	117
LABTECH DIAGNOSTIC		83	34	29%	117
NEO GENOMICS - FORT MYERS		113	3	3%	116
ALLIED HEALTH FORT PIERCE		112			112
NEW YORK STATE ELR - MOUNT SINAI LABORATORY		102	8	7%	110
JAMES A. HALEY VETERANS MICRO LAB			110	100%	110
INTEGRATED REGIONAL LABORATORIES		99	11	10%	110
BUREAU OF CLINICAL LABORATORIES		90	18	17%	108
LEHIGH REGIONAL MEDICAL CENTER LAB		96	12	11%	108

Data through Jul 17, 2020 verified as of Jul 18, 2020 at 09:25 AM

Data in this report are provisional and subject to change.

Reporting lab	Inconclusive	Negative	Positive	Percent positive	Total
ASAP LAB LLC		90	17	16%	107
HOLY CROSS HOSPITAL LABORATORY			106	100%	106
AVECINA MEDICAL OAKLEAF		7	98	93%	105
NEW YORK STATE ELR - NEW YORK HOSPITAL LABORATORIES		98	5	5%	103
MILLENNIUM LAB SERVICES			101	100%	101
STEWARD REFERENCE LABORATORY			97	100%	97
PALM BEACH COUNTY HEALTH DEPT LAB		94	1	1%	95
IRL MARKET LAB		60	33	35%	93
DIAGNOSTIC SOLUTIONS		3	90	97%	93
ROSEN MEDICAL CENTER		86	7	8%	93
SPARROW HEALTHCARE		1	88	99%	89
CENTRA CARE			87	100%	87
GENETWORKX		15	71	83%	86
VETERANS AFFAIRS MEDICAL CENTER LAB			84	100%	84
MICROGEN DX		1	82	99%	83
AKESOGEN		78	3	4%	81
USAFSAM/PHE		23	58	72%	81
MEDICAL DIAGNOSTICS LABORATORIES,INC		16	62	79%	78
TEMPUS CLINICAL LABORATORY		63	11	15%	74
ADVENT HEALTH DAYTONA		1	73	99%	74
NEW YORK STATE ELR - ENZO CLINICAL LABS INC		72	1	1%	73
CURATIVE LABS INC		12	61	84%	73
NITE LITE PEDIATRICS		31	41	57%	72
MAYO CLINIC LABS - ROCHESTER MAIN CAMPUS		71	1	1%	72
NONA SCIENTIFIC			72	100%	72
ST JUDE CHILDREN'S RESEARCH HOSPITAL		66	6	8%	72
GESSLER CLINIC			71	100%	71
FLORIDA COMMUNITY HEALTH CENTERS INC			69	100%	69
UR MEDICINE LABS- CENTRAL LABORATORY		69			69
Highlands Regional Hospital		63	6	9%	69
FLORIDA HOSPITAL HEARTLAND MED CTR LAKE PLACID		52	15	22%	67
CENTRAL FLORIDA HEALTH CARE		46	21	31%	67
MOLECULAR INFECTIOUS DISEASES		64	2	3%	66
ACUTIS DIAGNOSTICS		55	10	15%	65
BAPTIST HEALTH SOUTH FLORIDA		3	60	95%	63
MEDARBOR DIAGNOSTICS		1	62	98%	63
QPS, LLC		61	1	2%	62
DAVITA LABORATORY SERVICES		48	14	23%	62
AEL- MEMPHIS		17	44	72%	61
MARTIN MEMORIAL MEDICAL CENTER LAB		12	49	80%	61
FAST TRACK URGENT CARE CENTER			60	100%	60
REAL DIAGNOSTIC	1	40	17	29%	58
AVERO DIAGNOSTICS		46	12	21%	58
HOLY CROSS HOSPITAL		1	57	98%	58
WUESTHOFF REF LABORATORY			57	100%	57
CENTRACARE		1	56	98%	57
CENTRACARE		_		3070	31

Data through Jul 17, 2020 verified as of Jul 18, 2020 at 09:25 AM

Data in this report are provisional and subject to change.

Reporting lab	Inconclusive	Negative	Positive	Percent positive	Total
GENE BY GENE			55	100%	55
FINLAY CLINICAL LABORATORY		24	30	56%	54
VAMC LAKE CITY		51	3	6%	54
INTERCOASTAL MEDICAL GROUP			54	100%	54
LABCORP BURLINGTON (LPP)		11	43	80%	54
AVECINA MEDICAL SOUTHSIDE		29	24	45%	53
BROWARD HEALTH MEDICAL CENTER		1	52	98%	53
SARASOTA CO. HEALTH DEPT # 58		40	11	22%	51
ORLANDO VA PALMS		2	48	96%	50
NEW YORK STATE ELR - WADSWORTH HEALTH CENTER		47	3	6%	50
LEON MEDICAL CENTER			49	100%	49
P4 DIAGNOSTIX LABORATORY NETWORK		1	48	98%	49
MILLENIUM PHYSICIANS GROUP			49	100%	49
ARTHREX MEDICAL CENTER		27	20	43%	47
SANTA ROSA MEDICAL CENTER			47	100%	47
H LEE MOFFITT CANCER CENTER MICRO		46			46
HOSPITAL FOR SPECIAL SURGERY		45	1	2%	46
BIOREFERENCE LABORATORY		1	44	98%	45
TOM LEE COMMUNITY HEALTH CENTER			45	100%	45
FULGENT DIAGNOSTICS	3	36	6	13%	45
HURLBURT FIELD CLINIC		23	20	47%	43
UNITED CLINICAL LABORATORY LLC			43	100%	43
BAYCARE LAB		1	40	98%	41
QUEST TAMPA (NEW YORK ELR)		32	9	22%	41
NEW YORK STATE ELR - EMPIRECITY LABORATORIES		35	5	13%	40
HEALTH FIRST-HOLMES REGIONAL			40	100%	40
C.W. BILL YOUNG VA MEDICAL CENTER		3	36	92%	39
EGLIN REGIONAL MEDICAL CENTER		4	35	90%	39
VHA PUBLIC HEALTH REFERENCE LABORATORY- PALO ALTO		27	12	31%	39
FISHERMENS HOSPITAL CLINICAL LAB		37	2	5%	39
NAVY HOSPITAL			38	100%	38
FLORIDA HOSPITAL NEW SMYRNA		4	33	89%	37
IRL		4	31	89%	35
ST. CLOUD MEDICAL GROUP		35			35
PROVIDENCE HOSPITAL LABORATORY		34	1	3%	35
MORTON PLANT HOSPITAL			35	100%	35
RCA LABORATORY SERVICES, LLC		6	29	83%	35
CLINICAL REFERENCE LABORATORY		30	4	12%	34
AMELIA URGENT CARE			34	100%	34
MAVERICK LABS			34	100%	34
VA MEDICAL CENTER		7	26	79%	33
NEW YORK STATE ELR - KALEIDA HEALTH CENTER FOR LABORATORY		29	4	12%	33
AVECINA MEDICAL JULINGTON		6	26	81%	32
SMA MEDICAL LABORATORY		8	24	75%	32
VAMC GAINESVILLE		2	30	94%	32
QUEST DIAGNOSTICS-VERO BEACH-37TH ST		31			31
DYNAMIC MEDICAL USA			31	100%	31

Data through Jul 17, 2020 verified as of Jul 18, 2020 at 09:25 AM

Data in this report are provisional and subject to change.

Reporting lab	Inconclusive	Negative	Positive	Percent positive	Total
BioReference Laboratories, Inc		21	10	32%	31
LAB CORP RTP	1	2	28	90%	31
FLORIDA CLINICAL LABORATORY-BIOREFERENCE LABORATORIES		2	29	94%	31
DESOTO MEMORIAL HOSPITAL LAB			31	100%	31
CAREMOUNT MEDICAL - PATHOLOGY		30			30
LAB CORP TAMPA			30	100%	30
DEPARTMENT OF VETERANS AFFAIRS JAMES A. HALEY VETERANS HOSPITAL			30	100%	30
MEDICAL DIAGNOSTIC LAB		1	29	97%	30
SOLARIS DIAGNOSTICS		2	27	93%	29
EAST MANATEE FAMILY	1		28	97%	29
NEW YORK STATE ELR - MONTEFIORE MEDICAL CENTER LABORATORIES - MOSES		23	6	21%	29
UNKNOWN - BAD FACILITY CODE		2	26	93%	28
BAYFRONT HEALTH BROOKSVILLE			28	100%	28
NAVAL HOSPITAL - JACKSONVILLE		1	26	96%	27
TRADITION MEDICAL CENTER LABORATORY		7	20	74%	27
FINLAY CLINICAL LABORATORY INC		26	1	4%	27
SOUTH LAKE HOSPITAL		1	26	96%	27
P4CLINICAL P4CLINICAL	3	1	23	85%	27
BAYCARE HEALTH SYSTEM		1	26	96%	27
MORTON PLANT HOSPITAL/LAB		1	25	96%	26
FAWCETT MEMORIAL HOSPITAL-LAB		1	25	96%	26
CDC		17	9	35%	26
INTERLAB		1	25	96%	26
INTEGRITY LABORATORIES			26	100%	26
ALL CHILDREN'S HOSPITAL LAB		1	25	96%	26
MID-FLORIDA PATHOLOGY		11	15	58%	26
AMERICAN PATHOLOGY PARTNERS		25	1	4%	26
CAPITAL REGIONAL MEDICAL CENTER		1	24	96%	25
SACRED HEART HOSPITAL ON THE GULF		10	15	60%	25
SUNCOAST LABS			25	100%	25
QUEST DIAGNOSTIC INC		2	23	92%	25
TAMPA GENERAL HOSPITAL CLINICAL LAB			25	100%	25
ADVENTHEALTH CENTRA CARE OVIEDO		5	19	79%	24
HUNTSVILLE HOSPITAL LABORATORY		18	6	25%	24
325TH MEDICAL GROUP			24	100%	24
ORLANDO REGIONAL MEDICAL CENTER		1	23	96%	24
REFUAH HEALTH CENTER LABORATORY		23			23
ST JOSEPHS CHILDRENS OUTREACH			23	100%	23
LABORATORY CORP OF AMERICA	1	4	18	78%	23
Quest Diag Unspecifd		4	19	83%	23
LABORATORY DYNAMICS		20	3	13%	23
QDX PATHOLOGY SERVICES		13	10	43%	23
ALLSOUTH URGENT CARE			23	100%	23
ACCU REFERENCE MEDICAL LAB			23	100%	23
LABFIRST - DEPARTMENT OF PATHOLOGY		23			23
ST VINCENT'S BIRMINGHAM LABORATORY		23			23

Data through Jul 17, 2020 verified as of Jul 18, 2020 at 09:25 AM

Data in this report are provisional and subject to change.

Reporting lab	Inconclusive	Negative	Positive	Percent positive	Total
ST. ANTHONY'S HOSPITAL			22	100%	22
MOBILE INFIRMARY MED CENTER PATH LAB		20	2	9%	22
JACKSON MEMORIAL HOSPITAL			21	100%	21
NEW YORK STATE ELR - NEWYORK-PRESBYTERIAN/QUEENS DIAGNOSTIC		20	1	5%	21
MIAMI BEACH COMMUNITY HEALTH CENTER			20	100%	20
BROWARD HEALTH CORAL SPRINGS EPIDEMIOLOGY DEPT			20	100%	20
QUEST DIAGNOSTICS INC.			20	100%	20
QUEST DIAGNOSTICS NICHOLS INSTITUTE- LPP		3	17	85%	20
MIAMI VAMC			20	100%	20
ST. CLOUD HOSPITAL		20			20
ST. MARY'S MEDICAL CENTER LAB			20	100%	20
CHILDREN'S HOSPITAL OF ALABAMA		20			20
LABCORP BIRMINGHAM		4	16	80%	20
GULF COAST MOLECULAR LABORATORIES		13	7	35%	20
MED HEALTH SERVICES		18	1	5%	19
HEALTH FIRST-PALM BAY			19	100%	19
SANFORD LABORATORIES		19			19
PRIVA PATH LABS			19	100%	19
NEW YORK STATE ELR - STONY BROOK UNIVERSITY MEDICAL CENTER		16	3	16%	19
NEW YORK STATE ELR - WHITE PLAINS HOSPTIAL CENTER LAB		19			19
INTEGRATED REGIONAL LABORATORIES - LARGO			19	100%	19
NEW PLANT CITY FAMILY CARE			19	100%	19
PATRICK AIR FORCE BASE		1	17	94%	18
KENDALL REGIONAL MEDICAL CENTER LAB			18	100%	18
LABORATORY SPECIALISTS OF MICHIGAN			18	100%	18
ADVENT HEALTH FISH MEMORIAL		2	16	89%	18
STONE WASH CLINICAL LABORATORIES		2	16	89%	18
PACIFIC ANALYTICS			18	100%	18
GRAVITY DIAGNOSTICS		11	6	35%	17
US BIOTEK LABORATORIES			17	100%	17
WATSON CLINIC LLP SOUTH			17	100%	17
CLEVELAND CLINIC FOUNDATION		9	8	47%	17
MIAMI VA HEALTHCARE SYSTEM			17	100%	17
NEW YORK STATE ELR - CATHOLIC HEALTH SYSTEM DEPT LABORATORY		17			17
AMERICAN RESEARCH LABS		1	16	94%	17
MACDILL AIRFORCE BASE MICRO		14	3	18%	17
CAPE CANAVERAL HOSPITAL			17	100%	17
POPLAR HEALTHCARE PLLC	1	10	5	31%	16
MY CLINICAL LAB			16	100%	16
NEW YORK STATE ELR - BROOKDALE UNIVERSITY HOSPITAL		16			16
TGH		1	15	94%	16
ARUP		4	12	75%	16
EXPERTUS LABORATORIES INC		8	8	50%	16
PARRISH MEDICAL CENTER		1	15	94%	16
VA		15	1	6%	16
MADISON CORE LABORATORIES		15	1	6%	16
SEBASTIAN RIVER MEDICAL CENTER		6	10	63%	16

Data through Jul 17, 2020 verified as of Jul 18, 2020 at 09:25 AM

Data in this report are provisional and subject to change.

Reporting lab	Inconclusive	Negative	Positive	Percent positive	Total
CITRUS MEMORIAL HEALTH SYSTEM LAB		1	14	93%	15
IPSUM DIAGNOSTICS			15	100%	15
LAB			15	100%	15
DIATHERIX		13	2	13%	15
FLORIDA DEPARTMENT OF HEALTH		10	5	33%	15
UNITED CLINICAL LABS			15	100%	15
NXGEN MDX		11	4	27%	15
PALO ALTO VA MEDICAL CENTER		1	14	93%	15
QUESTDIAGNOSTICS INCORPORATED		1	14	93%	15
CENTRA CARE CONWAY			15	100%	15
TIDE LABORATORIES		4	10	71%	14
DOCTORS MEMORIAL HOSPITAL		6	8	57%	14
LECONTE MEDICAL CENTER LAB		11	3	21%	14
QUEST DIAGNOSTICS INCORPORATED			14	100%	14
PHYSICIANS REGIONAL HEALTHCARE SYSTEM			14	100%	14
ASSOCIATED CLINICAL LABORATORIES		14			14
CORE DIAGNOSTIC LABORATORIES			14	100%	14
HEALTH CENTRAL HOSPITAL			14	100%	14
QUEST DIAGNOSTICS NICHOLS INSTITUTE - SJC (LPP)		10	4	29%	14
XERA MED RESEARCH			13	100%	13
MILLENNIUM PHYSICIAN GROUP LCC			13	100%	13
MEDCOMP SCIENCES			13	100%	13
UNIVERSITY HEALTH SYSTEM INC		13			13
GENPATH			13	100%	13
NEW YORK STATE ELR - UNIVERSITY HOSPITAL, STONY BROOK SOUTHAMPTON		13			13
NEW YORK STATE ELR - QUEST DIAGNOSTICS NICHOLS		12	1	8%	13
ALL CHILDREN'S HOSPITAL/LAB			13	100%	13
ST. JOSEPHS HOSPITAL			13	100%	13
USA HEALTH UNIVERSITY HOSPITAL CLINICAL LABORATORY		13			13
BROWARD DIALYSIS			12	100%	12
BAPTIST SOUTH MEDICAL CENTER		2	10	83%	12
PROTEUS MOLECULAR AND CLINICAL LAB		8	4	33%	12
LAB PLUS, LLC AT SAINT THOMAS WEST HOSPITAL		9	3	25%	12
FLORIDA DEPT OF HEALTH		4	8	67%	12
BIO-REFERENCE LABORATORIES			12	100%	12
TOTAL RENAL LABORATORIES INC		7	5	42%	12
WHITE WILSON MEDICAL CENTER CLINIC			12	100%	12
SEVEN RIVERS REGIONAL MEDICAL CENTER		1	11	92%	12
OUT OF STATE		12			12
ARCPOINT LABS OF TAMPA			12	100%	12
NEW YORK STATE ELR - LENOX HILL HOSPITAL		11	1	8%	12
SHORELINE PHYSICIAN GROUP			12	100%	12
ADVANCED URGENT CARE		10	2	17%	12
ST FRANCIS HOSPITAL		9	3	25%	12
NEW YORK STATE ELR - QUEST DIAGNOSTICS INCORPORATED		9	3	25%	12
DEPARTMENT OF VETERANS AFFAIRS MEDICAL CENTER			12	100%	12
BAYFRONT		10	2	17%	12

Data through Jul 17, 2020 verified as of Jul 18, 2020 at 09:25 AM

Data in this report are provisional and subject to change.

Reporting lab	Inconclusive	Negative	Positive	Percent positive	Total
NEW YORK STATE ELR - WILSON MEMORIAL REGIONAL MEDICAL CENTER		12			12
DOH		1	10	91%	11
SUNQUEST		2	9	82%	11
PARK WEST MEDICAL CENTER		10	1	9%	11
MOFFFITT CANCER CENTER		9	2	18%	11
INDIAN RIVER MEDICAL CENTER		11			11
AMERICAN ESOTERIC LABORATORIES			11	100%	11
FLORIDA COMMUNITY HEALTH CENTER OF ST. LUCIE			11	100%	11
VIERA HOSPITAL			11	100%	11
LAB INTERMARKET FACILITY LAB			11	100%	11
DELRAY MEDICAL CENTER LAB			11	100%	11
JACKSON HEALTH SYSTEM			11	100%	11
BAY MEDICAL CENTER SACRED HEART HEALTH SYSTEM			11	100%	11
GARCIA CLINICAL LABORATORY		1	10	91%	11
PALM BAY HOSPITAL		1	10	91%	11
LAKE BALDWIN CBOC		9	1	10%	10
GRAVITY DIAGNOSTICS, LLC		3	7	70%	10
MED ARBOR			10	100%	10
NEW YORK STATE ELR - ROCHESTER GENERAL HOSPITAL LABORATORY		9	1	10%	10
NEW JERSEY DEPARTMENT OF HEALTH COMMUNICABLE DISEASE SERVICE		3	7	70%	10
ESCAMBIA COMMUNITY CLINIC			10	100%	10
LABCORP INC		1	9	90%	10
DIAGNOSTIC LABORATORY OF OKLAHOMA		10			10
NEW YORK STATE ELR - WESTCHESTER MEDICAL CENTER		10			10
LABCORP - MIAMI		4	6	60%	10
PATHGROUP LABS			10	100%	10
BROWARD HEALTH CARE			10	100%	10
PARKWEST MEDICAL CENTER		9	1	10%	10
NORTH SHORE UNIVERSITY HOSPITAL LABORATORY		9			9
FULGENT GENETICS		4	5	56%	9
PREMIER MEDICAL LABORATORY SERVICES			9	100%	9
CORE LABORATORY		1	8	89%	9
VENICE REGIONAL MEDICAL CENTER			9	100%	9
UPMC CHAUTAUQUA AT WCA LABORATORY		9			9
UVMMC MICROBIOLOGY		9			9
SELECT REFERENCE LABORATORIES, LLC			9	100%	9
NIGHT LITE PEDIATRICS URGENT CARE			9	100%	9
LABCORP - CLEARWATER		3	6	67%	9
ST. JOSEPH HOSPITAL LAB			9	100%	9
CLARITY LAB SOLUTIONS		3	6	67%	9
QUEST INFECTIOUS DISEASE	1	4	4	44%	9
MICHIGAN DEPARTMENT OF HEALTH AND HUMAN SERVICES			9	100%	9
BAPTIST CLAY			9	100%	9
WESTPAC LABS			8	100%	8
ST JOSEPHS HOSPITAL			8	100%	8
HEALTH FIRST-VIERA HOSPITAL			8	100%	8
HEALTH HAOT VIEWATION HAL			_		

Data through Jul 17, 2020 verified as of Jul 18, 2020 at 09:25 AM

Data in this report are provisional and subject to change.

Reporting lab	Inconclusive	Negative	Positive	Percent positive	Tota
ST MARY'S MEDICAL CENTER		1	7	88%	8
GENEUS DIAGNOSTICS			8	100%	8
NORTH CAROLINA DEPARTMENT OF HEALTH & HUMAN SERVICES			8	100%	8
CBS LABORATORY		1	7	88%	8
CLINICAL RESEARCH SEQUENCING PLATFORM			8	100%	8
THE COMMONWEALTH OF MASSACHUSETTS			8	100%	8
EAST ALABAMA MEDICAL CENTER LABORATORY		6	2	25%	8
CAYUGA MEDICAL CENTER AT ITHACA		7	1	13%	8
CONSOLIDATED LAB SERVICES		8			8
MINUTE CLINIC INCORPORATE		7	1	13%	8
MOLECULAR TESTING LABS			8	100%	8
DEVANSH LAB WERKS INC		6	2	25%	8
MAYO CLINIC DEPT OF LAB MED PATHOLOGY			8	100%	8
JACKSON NORTH MEDICAL CENTER		1	7	88%	8
BAYCARE OUTREACH LABORATORY SERVICES		1	7	88%	8
UMHC/SYLVESTER AT KENDALL		1	7	88%	8
BIO REFERNCE LABORATORIES		3	5	63%	8
SMA LAB		3	4	57%	7
ADVENT HEALTH CENTRA CARE: WATERFORD LAKES			7	100%	7
NO NAME		5	2	29%	7
DOCTOR'S IN HOUSE LAB			7	100%	7
MACDILL AFB HOSPITAL		1	6	86%	7
BAYFRONT HEALTH SPRING HILL			7	100%	7
SYLVESTER AT PLANTATION LABORATORY		6	1	14%	7
NEW YORK STATE ELR - ERIE COUNTY MEDICAL CTR CLINICAL LABS		7			7
NORTH BAY HOSPITAL			7	100%	7
CENTRA CARE - SAND LAKE			7	100%	7
NEW YORK STATE ELR - JAMES J PETERS VA MEDICAL CENTER		5	2	29%	7
DYNAMIC DNA LAB			7	100%	7
SOUTHEAST ALABAMA MEDICAL CENTER			7	100%	7
WATSON CLINIC LLP MAIN			7	100%	7
NEW YORK STATE ELR - CATHOLIC HEALTH SERVICES REGIONAL LABORATORY		5	2	29%	7
LONGLEAF DIAGNOSTIC LABORATORIES		2	5	71%	7
CLINICAL PATHOLOGY LABORATORIES, INC.			7	100%	7
NORTHWELL HEALTH PLAINVIEW HOSPITAL LABORATORY		5	1	17%	6
GENESIS DIAGNOSTICS			6	100%	6
LEE COUNTY HEALTH DEPARTMENT		4	2	33%	6
ST JOSEPH HOSPITAL		5	1	17%	6
STATE LAB		1	5	83%	6
NEW YORK STATE ELR - LOURDES HOSPITAL INC		6			6
NEW YORK STATE ELR - GOOD SAMARITAN HOSPITAL LABORATORY		6			6
NEW YORK STATE ELR - JAMAICA HOSPITAL MEDICAL CENTER		6			6
POARCH BANC CREEK INDIANS TRIBAL HEALTH DEPARTMENT			6	100%	6
PRIDE DIAGNOSTICS		6			6
PHAROS HEALTH		1	5	83%	6
MEDICAL LABORATORY DIAGNOSTICS			6	100%	6
LEE MEMORIAL LAB GULF COAST			6	100%	6

Data through Jul 17, 2020 verified as of Jul 18, 2020 at 09:25 AM

Data in this report are provisional and subject to change.

Reporting lab	Inconclusive	Negative	Positive	Percent positive	Total
ADVENTHEALTH CENTRA CARE ORMOND BEACH			6	100%	6
FLORIDA DEPARTMENT OF HEALTH IN LAKE COUNTY		3	3	50%	6
VAMC			6	100%	6
NEW YORK STATE ELR - SARATOGA HOSPITAL LABORATORY		6			6
VENICE REGIONAL MEDICAL LAB SERVICES			6	100%	6
HEALTHLINK DIAGNOSTIC LABORATORIES		1	5	83%	6
AMERICAN HEALTH ASSOCIATES OF TAMPA			6	100%	6
ARCHBOLD MEMORIAL HOSPITAL/LAB		3	3	50%	6
PENSACOLA PEDIATRICS			6	100%	6
CLEVELAND CLINIC			6	100%	6
ST. JOSEPH'S HOSPITAL LAB			6	100%	6
ST CATHERINE OF SIENA HOSPITAL		6			6
PRATTVILLE BAPTIST HOSPITAL		5	1	17%	6
SACRED HEART HEALTH SYSTEM			6	100%	6
MICHIGAN DEPARTMENT OF COMMUNITY HEALTH		1	5	83%	6
ST VINCENTS MEDICAL CENTER RIVERSIDE NURSING			6	100%	6
ORMOND BEACH CENTRA CARE			6	100%	6
PERSONALIZED GENETIC TESTING			6	100%	6
WOLFSON CHILDREN'S HOSPITAL			6	100%	6
PATHOGENIUS LABORATORIES		2	4	67%	6
TRUE HEALTH DIAGNOSTICS		1	5	83%	6
CANTON-POTSDAM HOSPITAL LABORATORY		5			5
NEW YORK STATE ELR - HUDSON VALLEY HOSPITAL CENTER LABORATORY		4	1	20%	5
NEW YORK PRESBYTERIAN - ALLEN HOSPITAL		5			5
NEW YORK STATE ELR - VASSAR BROTHERS MEDICAL CENTER LABORATORY		5			5
WUESTHOFF MEDICAL CENTER-MELBOURNE			5	100%	5
UPMC HEALTH SYSTEM		4	1	20%	5
JFK MEDICAL CENTER NORTH LAB			5	100%	5
TAMIAMI LAB MILLENNIUM			5	100%	5
XRL SXF REF LAB		5			5
UNIVERSITY HOSPITAL - STONY BROOK EASTERN		5			5
CONNECTICUT DEPARTMENT OF HEALTH		4	1	20%	5
SOUTH SEMINOLE HOSPITAL		1	4	80%	5
PROMEDICA LABORITORIES		5			5
ST ELIZABETH MEDICAL CENTER LABORATORY		5			5
SPECIALITY LABORATORIES,INC		4	1	20%	5
BAY PINES VA		1	4	80%	5
PALM BEACH PATHOLOGY		4	1	20%	5
CHILDREN'S HOSPITAL OF PHILADELPHIA		5			5
BIOTECH			5	100%	5
HEALTH FIRST CAPE CANAVERAL HOSPITAL			5	100%	5
LABCORP BURLINGTON CYTO		4	1	20%	5
HUNTINGTON HOSPITAL LABORATORY		4	1	20%	5
NEW YORK STATE ELR - ST PETER'S BENDER LABORATORY		5			5
EMERGENCY PHYSICIANS MEDICAL CENTER			5	100%	5
DOH JACKSONVILLE CENTRAL LABORATORY		3	2	40%	5
Diatherix Laboratories, LLC		1	4	80%	5

Data through Jul 17, 2020 verified as of Jul 18, 2020 at 09:25 AM

Data in this report are provisional and subject to change.

Reporting lab	Inconclusive	Negative	Positive	Percent positive	Total
ARNOT OGDEN MEDICAL CENTER LABORATORY		5			5
FRANCES WARDE MEDICAL LABORATORY		2	3	60%	5
NEW YORK STATE ELR - BRONX LEBANON HOSPITAL-MEDICAL CENTER		4	1	20%	5
FLOWERS HOSPITAL		1	4	80%	5
AEL KNOXVILLE			5	100%	5
BAYFRONT HEALTH ER PINELLAS PARK		3	2	40%	5
BOCA RATON REGIONAL HOSPITAL LAB			5	100%	5
BROWARD COUNTY HEALTH DEPT.			5	100%	5
ST VINCENT'S EAST LABORATORY		5			5
ST ANTHONY NORTH			5	100%	5
COLORADO DEPARTMENT OF PUBLIC HEALTH AND ENVIRONMENT			4	100%	4
MERCY HOSPITAL MIAMI LAB			4	100%	4
LABCORP - NAPLES			4	100%	4
PEDIATRIC HEALTH CARE ALLIANCE			4	100%	4
THOMAS JEFFERSON UNIVERSITY HOSPITAL		4			4
ROCKLEDGE			4	100%	4
NEW YORK STATE ELR - BROOKLYN HOSPITAL CENTER DOWNTOWN CAMPUS		4			4
BAYONET POINT MEDICAL CENTER			4	100%	4
MISSOURI DEPARTMENT OF HEALTH AND SENIOR SERVICES			4	100%	4
DAVITA LABORATORY		4			4
LEHIGH VALLEY HOSPITAL		3	1	25%	4
LINCOLN MEDICAL AND MENTAL HEALTH CENTER		4			4
SUNCOAST COMMUNITY HEALTH CENTERS PEDIATRICS			4	100%	4
NORTHWEST FLORIDA COMMUNITY HOSPITAL		1	3	75%	4
NORTH OKALOOSA MEDICAL CENTER			4	100%	4
MINUTECLINIC DIAGNOSTIC OF RHODE ISLAND, LLC #729		4			4
BAYCARE LABORATORIES			4	100%	4
WUESTHOFF MEMORIAL HOSPITAL			4	100%	4
MAYO CLINIC LABS - ROCHESTER SUPERIOR DRIVE			4	100%	4
MEDLOGIC, LLC		1	3	75%	4
NEW YORK STATE ELR - SOUTHSIDE HOSPITAL NORTHWELL HEALTH LABORATORY		3	1	25%	4
THE CENTER FOR URGENT CARE		3	1	25%	4
BIOFIRE			4	100%	4
TRUGENX			4	100%	4
EXPRESS TESTING-ONE			4	100%	4
QUEST DIAGNOSTICS- MELBOURNE			4	100%	4
BOCA BIOLISTICS REFERENCE LABORATORY			4	100%	4
PRECISION LABS LLC		1	3	75%	4
DTR LABS		3	1	25%	4
STATEN ISLAND UNIVERSITY HOSPITAL-POUCH		4			4
INTERMARKET FACILITY			4	100%	4
SOUTHEAST FAMILY HEALTHCARE CENTER			4	100%	4
THE VILLAGES CLINICAL LAB		4			4
COMMUNITY HEALTH OF SOUTH FLORIDA			4	100%	4
OKLAHOMA STATE UNIVERSITY DIAGNOSTIC LAB			4	100%	4
BROOKWOOD BAPTIST MEDICAL CENTER		4			4
BOND CLINIC			4	100%	4
				== 3,0	

Data through Jul 17, 2020 verified as of Jul 18, 2020 at 09:25 AM

Data in this report are provisional and subject to change.

Reporting lab	Inconclusive	Negative	Positive	Percent positive	Total
DCH REGIONAL MEDICAL CENTER LABORATORY		4			4
LAKELAND REGIONAL HEALTH			4	100%	4
FINLAY C. LABORATORY		3	1	25%	4
MAGNOLIA DIAGNOSTIC			4	100%	4
BEAUMONT LABORATORY			3	100%	3
WAKEMED		1	2	67%	3
PALMS WEST HOSPITAL			3	100%	3
GENUS DIAGNOSTICS			3	100%	3
DOH-TAMPA BRANCH LABORATORY (MLK BLVD)			3	100%	3
Cleveland Clinic Laboratories		1	2	67%	3
CLINICORE			3	100%	3
NEW YORK STATE ELR - SAMARITAN HOSPITAL LABORATORY		3			3
PENNSYLVANIA DEPARTMENT OF HEALTH BUREAU OF LABORATORIES			3	100%	3
BARONESS ERLANGER HOSPITAL		3			3
JACKSON SOUTH COMMUNITY HOSPITAL LAB			3	100%	3
MOLECULAR DIAGNOSTICS			3	100%	3
FLORIDA MEDICAL CLINIC			3	100%	3
VA OUTPATIENT			3	100%	3
HEALTHMARK REGIONAL HOSPITAL LAB		1	2	67%	3
UNKNOWN LAB			3	100%	3
PUBLIC HEALTH LAB		3			3
WINTER HAVEN HOSPITAL			3	100%	3
BAPTIST MEDICAL CENTER EAST		2	1	33%	3
DOCTOR'S MEMORIAL HOSPITAL			3	100%	3
QUEST DIAGNOSTIC			3	100%	3
BAYCARE OUTREACH LABORATORY HOSPITAL			3	100%	3
RDX BIOSCIENCE,			3	100%	3
PECONIC BAY MEDICAL CENTER LABORATORY		2	1	33%	3
ST LUKES HOSPITAL LABORATORY		2	1	33%	3
MONTEFIORE NEW ROCHELLE HOSPITAL		3			3
KEY WEST URGENT CARE, INC		3			3
LAKE WALES MEDICAL CENTER INC			3	100%	3
NICHOLS INSTITUTE QUEST DIAGNOSTICS		2	1	33%	3
ACH			3	100%	3
METHODIST MEDICAL CENTER		2	1	33%	3
INDIAN RIVER CHD VERO BEACH		2	1	33%	3
NEW YORK STATE ELR - JACOBI MEDICAL CENTER		3			3
NEW YORK STATE ELR - LABORATORY ALLIANCE OF CENTRAL NEW		3			3
TIMBER RIDGE LABORATORY			3	100%	3
TYNDALL AFB			3	100%	3
EMERGENCY MEDICAL CENTER			3	100%	3
CENTRAL FLORIDA HEALTH CARE INC			3	100%	3
TAMPA GENERAL HOSPITAL LABORATORY			3	100%	3
BRANCH MEDICAL CLINIC			3	100%	3
VIRTUA VOORHEES HOSPITAL		3			3
ASCENSION ST. VINCENT'S PRIMARY CARE			3	100%	3
LABCORP DIAGNOSTICS-MIAMI		2	1	33%	3

Data through Jul 17, 2020 verified as of Jul 18, 2020 at 09:25 AM

Data in this report are provisional and subject to change.

Reporting lab	Inconclusive	Negative	Positive	Percent positive	Total
ILLINOIS DEPARTMENT OF PUBLIC HEALTH			3	100%	3
VIRGINIA DIVISION OF CONSOLIDATED LABORATORIES			3	100%	3
LEE MEMORIAL HEALTH PARK LAB			3	100%	3
LAKE CITY VETERANS HOSPITAL			3	100%	3
LABORATORY OF FLORIDA			3	100%	3
PINELLAS COUNTY HEALTH DEPARTMENT		2	1	33%	3
LAB CORP OF AMERICA		1	2	67%	3
MONTEFIORE ST LUKE'S CORNWALL HOSPITAL		2	1	33%	3
ABBOTT			3	100%	3
STATEN ISLAND UNIVERSITY HOSPITAL		3			3
JOE DIMAGGIO CHILDREN'S HOSPITAL		1	2	67%	3
FISHERMEN'S HOSPITAL			3	100%	3
FAMILY HEALTH CENTERS OF SWF LABS			3	100%	3
NORTH BROWARD HOSPITAL DISTRICT HEALTHCARE FOR THE HOMELESS			3	100%	3
SELECT LABORATORIES MARION COUNTY, LLC.			3	100%	3
FLORIDA CLINICAL LAB			3	100%	3
SHELBY COUNTY HEALTH CARE CORPORATION		1	2	67%	3
MAYO MEDICAL LABORATORIES		2	1	33%	3
SAMARITAN MEDICAL CENTER		3			3
AVELLINO LAB USA INC		3			3
GULF COAST MEDICAL GROUP			3	100%	3
OPTUM LABS LLC			3	100%	3
URGENT CARE TCMA			2	100%	2
BETH ISRAEL DEACONESS MEDICAL CENTER			2	100%	2
SSM HEALTH ST LOUIS MICROBIOLOGY LABORATORY		1	1	50%	2
INTERNAL MEDICINE ASSOCIATES-DUNELLON			2	100%	2
QUEENS HOSPITAL CENTER		2			2
MAILBOX DIAGNOSTICS		1	1	50%	2
QUEST DIAGNOSITCS INCORPORATED			2	100%	2
MHHS All Lab Subsection		2			2
PREMIER MEDICAL LABORATORY			2	100%	2
CENTRA CARE HUNTER'S CREEK			2	100%	2
ADVANCED MEDICAL CARE			2	100%	2
LEEESBURG REGIONAL MEDICAL CENTER		1	1	50%	2
NEW YORK STATE ELR - ORANGE REGIONAL MEDICAL CENTER LABORATORY		2			2
HOME ACCESS HEALTH			2	100%	2
GUTHRIE MEDICAL GROUP LABORATORIES		2			2
MARINER'S HOSPITAL			2	100%	2
NORTH FLORIDA/SOUTH GEORGA VETERANS HEALTH SYSTEM			2	100%	2
GENESIS LABORATORY MANAGEMENT			2	100%	2
OHIO DEPARTMENT OF HEALTH LABORATORY		2			2
IOWA DEPARTMENT OF PUBLIC HEALTH			2	100%	2
ADVENT HEALTH SEBRING			2	100%	2
NEW YORK STATE ELR - AUBURN COMMUNITY HOSPITAL		2			2
NORTHERN DUTCHESS HOSPITAL LABORATORY		2			2
OMNI			2	100%	2
WOODHULL MEDICAL AND MENTAL HEALTH CTR		2			2

Data through Jul 17, 2020 verified as of Jul 18, 2020 at 09:25 AM

Data in this report are provisional and subject to change.

Reporting lab	Inconclusive	Negative	Positive	Percent positive	Total
ALABAMA DEPARTMENT OF PUBLIC HEALTH			2	100%	2
X-GENE MOLECULAR LABS			2	100%	2
NOVANT HEALTH INPATIENT CARE			2	100%	2
KETTERING HEALTH			2	100%	2
CLINICAL PATHOLOGY LABS		1	1	50%	2
BIO-TECH CLINICAL LABORATORIES			2	100%	2
FLORIDA WOMAN CARE LABORATORY			2	100%	2
BAYFRONT HEALTH PUNTA GORDA			2	100%	2
VIRTUA MEMORIAL HOSPITAL BURLINGTON COUNTY			2	100%	2
GALEN BAYLOR EXTENSION		2			2
JOHN D. ARCHBOLD MEM. HOSPITAL			2	100%	2
CORAL GABLES HOSPITAL			2	100%	2
MAYO			2	100%	2
PPD			2	100%	2
SHELBY BAPTIST MEDICAL CENTER			2	100%	2
PREMIER LABORATORY SERVICES, LLC			2	100%	2
CALHOUN LIBERTY HOSPITAL			2	100%	2
QUEST DIAGNOSTICS-N ST PETERSBURG-5TH			2	100%	2
CELERION			2	100%	2
MEMORIAL SLOAN KETTERING CANCER CENTER		1	1	50%	2
UNIVERSITY HOSPITAL			2	100%	2
UNIVERSITY HOSPITAL OF BROOKLYN		2			2
WALGREENS #5317		2			2
CONNECTDX			2	100%	2
BAY CARE			2	100%	2
FLORIDA CLINICAL LABORATORY INC			2	100%	2
ALTRU DIAGNOSTICS INC			2	100%	2
ATLANTIS URGENT CARE			2	100%	2
SCDHEC BUREAU OF LABORATORIES			2	100%	2
SIGNATURE CARE PFLUGERVILLE			2	100%	2
ACHS		2			2
BIRMINGHAM VAMC		1	1	50%	2
NEW HAMPSHIRE DEPARTMENT OF HEALTH AND HUMAN SERVICES		1	1	50%	2
TREASURE COAST COMMUNITY HEALTH			2	100%	2
ERIE COUNTY MEDICAL CTR CLINICAL LABS		2			2
JACKSON LABORATORY OF GENOMIC MEDICINE		2			2
LABCORP - STUART		1	1	50%	2
CONEMAUGH MEMORIAL MEDICAL CENTER		2			2
NEW HAMPSHIRE PUBLIC HEALTH LABORATORIES		2			2
NAPHCARE, INC.			2	100%	2
AMERICAN FAMILY CARE- ORANGE BEACH			2	100%	2
FCHC (OB)-DARWIN SQUARE CTR.			2	100%	2
LABCORP RARITAN		2			2
DEACONESS HOSPITAL			2	100%	2
MARSHALL MEDICAL CENTER SOUTH LAB		2			2
Covance Central Laboratory			2	100%	2
SARASOTA MEMORIAL MEDICAL URGENT CARE CENTER			2	100%	2

Data through Jul 17, 2020 verified as of Jul 18, 2020 at 09:25 AM

Data in this report are provisional and subject to change.

Reporting lab	Inconclusive	Negative	Positive	Percent positive	Tota
NEWYORK-PRESBYTERIAN/ LAWRENCE HOSPITAL LABORATORY		2			2
OHIO STATE UNIVERSITY WEXNER MEDICAL CENTER			2	100%	2
LABCORP PHOENIX			2	100%	2
NEW YORK STATE ELR - LONG ISLAND JEWISH VALLEY STREAM		2			2
MONTANA PUBLIC HEALTH LAB			2	100%	2
COLLIER COUNTY HEALTH DEPT.			2	100%	2
JOHNSON CITY MEDICAL CENTER		1	1	50%	2
STATEN ISLAND UNIVERSITY HOSPITAL SEGUINE AVE		2			2
SOUTH GEORGIA MEDICAL CENTER			2	100%	2
PRECISION HEALTH SOLUTIONS LAB			2	100%	2
Cleveland Clinic Weston			2	100%	2
DORAL URGENT CARE			2	100%	2
KEY PRIMARY CASE			2	100%	2
OKLAHOMA STATE DEPARTMENT OF HEALTH-PUBLIC HEALTH LABORATORY			2	100%	2
ST. JOSEPH REGIONAL MEDICAL CENTER			2	100%	2
IRL MARKET LAB ALACHUA		1	1	50%	2
FLORIDA DEPARTMENT OF HEALTH IN HILLSBOROUGH COUNTY			2	100%	2
NEW YORK STATE DEPARTMENT OF HEALTH		1	1	50%	2
AVELLINO LAB USA, INC		2			2
ST. MARYS MEDICAL CENTER			2	100%	2
AHSE ROP		2			2
UC CORAL GABLES			2	100%	2
GEISINGER MEDICAL CENTER		2			2
LABCORP - OHIO			2	100%	2
DALE MEDICAL CENTER		2			2
AMMON LABS			2	100%	2
GEORGIA DEPARTMENT OF PUBLIC HEALTH			2	100%	2
AMEERAH LABS			2	100%	2
COVENIENT CARE MEDICAL CLINIC			2	100%	2
THE HEART HOSPITAL BAYLOR PLANO			1	100%	1
XPRESS WELLNESS URGENT CARE			1	100%	1
PROGENESIS INC			1	100%	1
TEN HEALTHCARE			1	100%	1
THE UNIVERSITY OF VERMONT MEDICAL CENTER		1			1
WATAUGA MEDICAL CENTER			1	100%	1
WELLNOW URGENT CARE		1			1
MAGNOLIA ADULT, LLC			1	100%	1
DOCS URGENT CARE			1	100%	1
KETTERING MEDICAL CENTER			1	100%	1
BERKSHIRE MEDICAL CENTER			1	100%	1
JEFFERSON COUNTY HEALTH DEPARTMENT-MONTICELLO		1			1
KENTUCKY CABINET FOR HEALTH AND FAMILY SERVICES			1	100%	1
SHANDS AT LAKE SHORE LAB			1	100%	1
AMD			1	100%	1
QUEST ELR		1			1
LABCORP - LADY LAKE			1	100%	1
SCIENCE CARE			1	100%	1

Data through Jul 17, 2020 verified as of Jul 18, 2020 at 09:25 AM

Data in this report are provisional and subject to change.

Reporting lab	Inconclusive	Negative	Positive	Percent positive	Total
RIVERVIEW REGIONAL MEDICAL CENTER		1			1
EXCEL URGENT CARE OF NJ			1	100%	1
LATE HOURS URGENT CARE			1	100%	1
TRUMAN MEDICAL CENTER - HOSPITAL HILL			1	100%	1
UTMB PATHOLOGY CLINICAL SERVICES LABORATORY			1	100%	1
UNIVERSITY OF MISSOURI HEALTH CARE			1	100%	1
VIRACOR			1	100%	1
TIEHH BIOTERRORISM RESPONSE LAB			1	100%	1
ROBERT WOOD JOHNSON HOSPITAL			1	100%	1
UNITED HEALTHCARE			1	100%	1
TANNER MEDICAL CENTER EAST AL		1			1
HANCOCK REGIONAL HOSPITAL		1			1
TALLAHASSEE MEMORIAL HOSPITAL/MICROBIOLOGY LAB			1	100%	1
CQUENTIA NGS, LLC			1	100%	1
TRINITAS REGIONAL MEDICAL CENTER			1	100%	1
UNITED CLINICAL LABORATORIES			1	100%	1
PHYSICIANS STAT			1	100%	1
DELAWARE DIAGNOSTICS LABS			1	100%	1
PEACHEALTH LABORATORIES		1			1
SOUTHEAST GEORGIA HEALTH SYSTEM			1	100%	1
BARDMOOR LABORATORY			1	100%	1
CATHOLIC HEALTH SYSTEM DEPT LABORATORY		1			1
PRORENATA LABS			1	100%	1
PIEDMONT HOSPITAL LAB			1	100%	1
CONEY ISLAND HOSPITAL		1			1
GIFFORD MEMORIAL HOSPITAL		1			1
FLORIDA WOMAN CARE LABORATORY LLC		1			1
HOUSTON HEALTH DEPARTMENT - BUREAU OF LABORATORY SERVICES			1	100%	1
HIGHLANDS MEDICAL CENTER		1			1
INTERMOUNTAIN CENTRAL LAB			1	100%	1
FLORIDA CLINICAL LABORATORY - BIOREFERENCE LABORATORIES			1	100%	1
LABCORP - ORLANDO		1			1
FLORIDA DEPARTMENT OF HEALTH PALM BEACH COUNTY			1	100%	1
ST FRANCIS			1	100%	1
CLEVELAND CLINIC OHIO LABORATORIES			1	100%	1
ADVENTIST HINSDALE HOSPITAL LABORATORY			1	100%	1
ST VINCENT'S CHILTON		1			1
BAYCARE ALLIANT HOSPITAL			1	100%	1
ACCESS HEALTH CARE PHYSICIANS			1	100%	1
AMERICAN MEDICAL LABORATORIES			1	100%	1
RIVIERA BEACH HEALTH CENTER LAB			1	100%	1
WILLIAM A HINTON STATE LABORATORY INSTITUTE			1	100%	1
TUFTS MEDICAL CENTER			1	100%	1
AFC URGENT CARE			1	100%	1
BLOUNT MEMORIAL HOSPITAL		1			1
RICHMOND UNIVERSITY MEDICAL CENTER			1	100%	1
SKY RIDGE MEDICAL CENTER - MICRO			1	100%	1

Data through Jul 17, 2020 verified as of Jul 18, 2020 at 09:25 AM

Data in this report are provisional and subject to change.

Reporting lab	Inconclusive	Negative	Positive	Percent positive	Tota
LABCORP KANSAS CITY			1	100%	1
RIVERSIDE METHODIST HOSPITAL LAB			1	100%	1
BAYCARE OUTREACH LAB			1	100%	1
AFFILIATED LABORATORIES INC			1	100%	1
BLOOD SYSTEMS LABORATORIES			1	100%	1
SHARP MEMORIAL HOSPITAL MICROBIOLOGY DEPT			1	100%	1
JOHNS HOPKINS MEDICAL LABS			1	100%	1
UT MEMPHIS UNIVERSITY HEALTH SERVICES			1	100%	1
VALLEY HOSPITAL MEDICAL CENTER		1			1
DALLAS MEDICAL CENTER			1	100%	1
FORT SANDERS REGIONAL LABORATORY		1			1
VIDANT MEDICAL CENTER			1	100%	1
CHATSWORTH ASSISTED LIVING COMMUNITY AT PGA NATIONAL			1	100%	1
WILMINGTON VA MEDICAL CENTER			1	100%	1
Viracor Eurofins			1	100%	1
VITAE DIAGNOSTICS			1	100%	1
TEXAS DEPARTMENT OF STATE HEALTH SERVICES			1	100%	1
FLORIDA HOSPITAL ALTAMONTE			1	100%	1
THOMAS LANGLEY			1	100%	1
UF KANAPAHA LAB BEAKER		1			1
UNIVERSITY OF FLORIDA			1	100%	1
COMPUNET CLINICAL LAB			1	100%	1
UNK			1	100%	1
UNIVERSITY OF KANSAS MEDICAL CENTER			1	100%	1
UNIVERSITY OF MIAMI			1	100%	1
COLORADO DEPARTMENT OF HEALTH LABORATORY SERVICES DIVISION			1	100%	1
MARION COUNTY HEALTH DEPARTMENT			1	100%	1
DHEC - S.C PUBLIC HEALTH LAB			1	100%	1
WEST VIRGINIA UNIVERSITY HOSPITALS			1	100%	1
AIM LABORATORIES			1	100%	1
MISSOURI DEPARTMENT OF HEALTH AND SENIOR SERVICES - STATE PH LAB		1			1
State Lab Unspecifd			1	100%	1
HOLY NAME MEDICAL CENTER		1			1
LEGACY LABORATORY			1	100%	1
LAKEWOOD RANCH ER 24/7			1	100%	1
VA GREATER LOS ANGELES HEALTH CARE SYSTEM			1	100%	1
VA HOSPITAL			1	100%	1
UNIVERSITY LAB			1	100%	1
COASTAL LABORATORIES			1	100%	1
VERMONT DEPARTMENT OF HEALTH LABORATORY		1			1
WESLEY CHAPEL INTERNAL MEDICINE AND PEDIATRICS			1	100%	1
HARDIN MEMORIAL HOSPITAL - HEARTLAND PATHOLOGY CONSULTANTS			1	100%	1
BMC/JACSONVILLE		1			1
BIODORON LABORATORIES			1	100%	1
HAWAII DEPARTMENT OF HEALTH LAB			1	100%	1
			4	4.000/	
NEW YORK CITY DEPARTMENT OF HEALTH			1	100%	1

Data through Jul 17, 2020 verified as of Jul 18, 2020 at 09:25 AM

Data in this report are provisional and subject to change.

Reporting lab	Inconclusive	Negative	Positive	Percent positive	Total
ST JOSEPHS CHILDRENS HOSPITAL OUTREACH			1	100%	1
THE CHILDREN'S HOSPITAL OF PHILADELPHIA		1			1
NORTH CAROLINA STATE LABORATORY OF PUBLIC HEALTH, SPECTRUM LAB NETWORK			1	100%	1
NORTH RIVER FAMILY HEALTH CENTER			1	100%	1
MARYLAND DEPARTMENT OF HEALTH AND MENTAL HYGIENE			1	100%	1
MD NOW URGENT CARE CENTER INC.			1	100%	1
HELIX DIAGNOSTICS			1	100%	1
WEST PACIFIC MEDICAL LABORATORY			1	100%	1
LABCORP - LEESBURG			1	100%	1
WASHINGTON STATE DEPARTMENT OF HEALTH PUBLIC HEALTH LABORATORIES			1	100%	1
WELLINGTON WEST 100176			1	100%	1
ST. JOSEPH'S HOSPITAL NORTH			1	100%	1
MARINA DEL REY HOSPITAL LAB			1	100%	1
MEDONE URGENT CARE			1	100%	1
MEDICAL CENTER ENTERPRISE			1	100%	1
SUNY UPSTATE MEDICAL UNIVERSITY			1	100%	1
NORTHSHORE UNIVERSITY HEALTHSYSTEM EVANSTON HOSPITAL LAB			1	100%	1
BOZEMAN HEALTH DEACONESS HOSPITAL		1			1
BAYCARE MEDICAL GROUP INC			1	100%	1
CAROMONT HEALTH			1	100%	1
REDITUS LABORATORIES			1	100%	1
SOUTHWEST REGIONAL PCR LABORATORY			1	100%	1
ST. MARY MEDICAL CENTER		1			1
ALLIANCE LABS @LRMC			1	100%	1
ST CHARLES HOSPITAL LABORATORY		1			1
BAY CARE LAB SERVICES/ST. ANTHONY'S HOSPITAL			1	100%	1
QUEST - HOUSTON LAB			1	100%	1
CBC LAB			1	100%	1
PEDIATRIC HEALTHCARE ALLIANCE			1	100%	1
ECLRS			1	100%	1
MEMORIAL HEALTH UNIVERSITY MEDICAL CENTER			1	100%	1
PERDIDO URGENT CARE			1	100%	1
PRISMA HEALTH TUOMEY LABORATORY			1	100%	1
UW HOSPITAL AND CLINICS			1	100%	1
DICKERT			1	100%	1
CAROLINAS HEALTHCARE SYSTEM LAB			1	100%	1
HEART OF FLORIDA HMA			1	100%	1
NEW YORK STATE ELR - NEW YORK PRESBYTERIAN-LOWER MANHATTAN		1			1
NORTHWEST FL COMM HOSP			1	100%	1
NORTHSIDE HOSPITAL DULUTH			1	100%	1
NEW YORK STATE ELR - MONTEFIORE MEDICAL CENTER LABORATORIES - WEILER			1	100%	1
JOHN HOPKINS MEDICAL LABORATORIES		1			1
JOHNS HOPKINS MEDICAL LABORATORIES			1	100%	1
SACRED HEART MEDICAL GROUP			1	100%	1
EDGAR PRICE FAMILY & CHILDREN HEALTHCARE CENTER			1	100%	1
			1	100%	1

Data through Jul 17, 2020 verified as of Jul 18, 2020 at 09:25 AM

Data in this report are provisional and subject to change.

Reporting lab	Inconclusive	Negative	Positive	Percent positive	Tota
SCIONLAB SERVICES LLC			1	100%	1
NEW YORK STATE ELR - NEW YORK CITY DEPARTMENT OF HEALTH & MENTAL		1			1
HARTFORD HOSPITAL ANCILLARY LAB		1			1
FLORIDA HOSPITAL KISSIMMEE			1	100%	1
PARKWAY REGIONAL MEDICAL CENTER LAB			1	100%	1
ONEIDA HEALTHCARE CENTER		1			1
OHIO DEPARTMENT OF HEALTH			1	100%	1
FLORIDA HEALTH CARE PLANS			1	100%	1
SMITH KLINE			1	100%	1
HIGHLANDS CLINICAL LABORATORY			1	100%	1
UC SAN DIEGO HEALTH			1	100%	1
LABCORP LAFAYETTE		1			1
LEGACY LABORATORY SERVICES			1	100%	1
LOYOLA UNIVERSITY MEDICAL CENTER LABORATORY			1	100%	1
LABCORP HOUSTON			1	100%	1
VRL EUROFINS			1	100%	1
US LABORATORIES			1	100%	1
LEESBURG FAMILY MEDICINE		1			1
SPRING HILL REGIONAL HOSPITAL			1	100%	1
MONTANA DEPARTMENT OF PUBLIC HEALTH & HUMAN SERVICES			1	100%	1
ST. LUCIE COUNTY HEALTH DEPARTMENT		1			1
SPARROW CENTRAL LAB			1	100%	1
DSI LABORATORIES-NAPLES-7TH			1	100%	1
ST. LUKE'S HOSPITAL - BETHLEHEM CAMPUS		1			1
SUNY AT STONY BROOK			1	100%	1
LABCORP - HOLLYWOOD			1	100%	1
SONIC REFERENCE LABORATORY			1	100%	1
MINUTECLINIC DIAGNOSTIC OF TEXAS, LLC		1			1
MEDSTAR HARBOR HOSPITAL			1	100%	1
LABCORP-PORT ST.LUCIE		1			1
MANATEE PEDIATRICS			1	100%	1
MEDICAL CLINIC OF HOUSTON			1	100%	1
MEMORIAL HERMANN CONSOLIDATED LABORATORY SERVICES			1	100%	1
BEAUMONT HOSPITAL, GROSSE POINTE			1	100%	1
BEAUFORT MEMORIAL			1	100%	1
SANFORD REGIONAL HOSPITAL WORTHINGTON		1			1
SENTARA NORFOLK GENERAL HOSPITAL CENTRAL LAB			1	100%	1
CHARLOTTE CHD PORT CHARLOTTE		1			1
YORK HOSPITAL - LABORATORY			1	100%	1
DOCTORS CLINICAL LABORATORY, INC			1	100%	1
FLORIDA HOSPITAL			1	100%	1
BAYFRONT HEALTH PORT CHARLOTTE			1	100%	1
NORTH NAPLES HOSPITAL RESPIRATORY THERAPY DEPARTMENT			1	100%	1
JRS LABORATORY			1	100%	1
LAKEVIEW REGIONAL HOSPITAL			1	100%	1
COMMONWEALTH OF MASSACHUSETTS			1	100%	1
ONSLOW MEMORIAL HOSPITAL LABORATORY		1			1

Data through Jul 17, 2020 verified as of Jul 18, 2020 at 09:25 AM

Data in this report are provisional and subject to change.

Reporting lab	Inconclusive	Negative	Positive	Percent positive	Tota
STANLY REGIONAL MEDICAL CENTER			1	100%	1
NAVAL BRANCH MEDICAL CLINIC			1	100%	1
MONROE COUNTY HOSPITAL		1			1
BAPTIST HEALTH MEDICAL CENTER			1	100%	1
MINUTECLINIC DIAGNOSTIC			1	100%	1
CFCH - FROSTPROOF			1	100%	1
MIDMICHIGAN MEDICAL CENTER			1	100%	1
DUKE HEALTH REGIONAL HOSPITAL			1	100%	1
MONTEFIORE NYACK HOSPITAL AFFILIATED LABORATORY		1			1
MUNSON MEDICAL CENTER			1	100%	1
CENTRA CARE - WATERFORD LAKES			1	100%	1
HEALTH NETWORK LABORATORIES		1			1
TIMPANOGOS REGIONAL HOSPITAL			1	100%	1
TAMIAMI LAB MILLENIUM			1	100%	1
TAMPA		1			1
FALMOUTH BY THE SEA			1	100%	1
CALIFORNIA PUBLIC HEALTH LABORATORY			1	100%	1
CELEBRATION HOSPITAL			1	100%	1
UAB			1	100%	1
Mt Sinai Aventura			1	100%	1
MHS LAB		1			1
URGENT CARE WEST CLINIC			1	100%	1
WARD MEMORIAL HOSPITAL		1			1
ACCESS HEALTH CARE			1	100%	1
Lourdes Hospital			1	100%	1
AZALEA HEALTH			1	100%	1
KANSAS DEPARTMENT OF HEALTH			1	100%	1
QUEST DIAGNOSTIC INC TECHINICAL			1	100%	1
BAPTIST ER TOWN CTR			1	100%	1
QUEST DIAGNOSTICS-OCALA-SE 3RD		1			1
ALVERNO CLINICAL LABORATORIES			1	100%	1
REMISE OCCUPATIONAL HEALTH SOLUTIONS INC			1	100%	1
APS-SUMMIT CARE PHARMACY, LLC DBA OMNICARE		1			1
SANFORD SOUTH UNIVERSITY		1			1
REGIONAL MEDICAL LABORATORY			1	100%	1
UK HEALTHCARE			1	100%	1
ACCESSLAB		1			1
ARNOLD PALMER HOSPITAL LABORATORY			1	100%	1
UCLA HEALTHCARE CLINICAL LABS			1	100%	1
LABCORP-CRYSTAL RIVER			1	100%	1
NAVAL HOSPITAL OF JACKSONVILLE			1	100%	1
NORTHERN WESTCHESTER HOSPITAL LABORATORY		1			1
NOT GIVEN			1	100%	1
GRAND VIEW HOSPITAL			1	100%	1
NEW YORK STATE ELR - BELLEVUE HOSPITAL CENTER DEPARTMENT		1			1
NEW YORK STATE ELR - GLENS FALLS HOSPITAL DEPARTMENT OF PATHOLOGY		1			1
NORTH BROWARD MEDICAL CENTER			1	100%	1

Data through Jul 17, 2020 verified as of Jul 18, 2020 at 09:25 AM

Data in this report are provisional and subject to change.

Reporting lab	Inconclusive	Negative	Positive	Percent positive	Total
LAB CORP PHOENIX			1	100%	1
GENETRAIT LABORATORIES			1	100%	1
BAYCARE MEDICAL GROUP			1	100%	1
WOLFSON (USE BAPTIST)			1	100%	1
PEDIATRIC ASSOCIATES - JACKSONVILLE			1	100%	1
MALABAR/ADVENT CENTRA CARE			1	100%	1
PHELPS HOSPITAL LABORATORY		1			1
INTERMOUNTAIN MEDICAL CENTER			1	100%	1
KEYS MEDICAL GROUP			1	100%	1
HEALTH FIRST IBM-UX			1	100%	1
MID FLORIDA CLINICAL LABORATORY			1	100%	1
INDIAN RIVER CLINICAL LABORATORY, INC.		1			1
Total	10,661	3,246,327	420,156	11%	3,677,144